

### **2024-25 SCHEDULE**

Overall: 4-0 | SEC: 0-0 Home: 3-0 | Away: 1-0 | Neutral: 0-0 23-24 NET Ranking: 55 | Streak: W-4

#### NOVEMBER (4-0)

4	Lipscomb	Win	102-50
8	Austin Peay	Win	93-37
14	at South Florida	Win	62-49
17	Butler	Win	81-52
20	Hampton	6:30 p.m.	SEC Network+
22	Samford	6:30 p.m.	SEC Network+
26	vs. Arizona^	3:30 p.m.	TruTV
27	vs. Cal/Michigan State^	1/3:30 p.m.	TruTV

#### DECEMBER (0-0)

1	Appalachian State	2 p.m.	SEC Network+
4	at Miami <sup>#</sup>	4 p.m.	ACC Network
14	Evansville	2 p.m.	SEC Network+
19	at Dayton	6 p.m.	ESPN+
21	West Georgia	11 a.m.	SEC Network+
<u>29</u>	Alabama A&M	11 a.m.	SEC Network

#### JANUARY (0-0)

2	Georgia*	6:30 p.m.	SEC Network+
5	Kentucky*	2 p.m.	SEC Network+
9	at Ole Miss*	6:30 p.m.	SEC Network+
11	at LSU*	6 p.m.	SEC Network
19	Tennessee*	2 p.m.	SEC Network+
23	Arkansas*	6:30 p.m.	SEC Network+
26	at Alabama*	1 p.m.	SEC Network
30	at Florida*	6 p.m.	SEC Network+

#### FEBRUARY (0-0) Ole Miss\* SEC Network+ 2 2 p.m. 6 at Texas\* 8 p.m. SEC Network SEC Network 13 Mississippi State\* 8 p.m. 16 at Auburn\* SEC Network 3 p.m. 20 at Oklahoma\* 6 p.m. SEC Network+ South Carolina\* SEC Network+ 23 2 p.m. 27 Texas A&M\* 6:30 p.m. SEC Network+ MARCH (0-0) 2 at Missouri\* 2 p.m. SEC Network+ 6-9 SEC Tournament TBD TBD

All times Central • Home games in bold • Neutral games in italics

\*SEC game • ^Acrisure Classic (Palm Springs, Calif.) • #SEC/ACC Challenge • %SEC Tournament Rankinas: AP/Coaches • All aames times and dates are subject to change

## GAME 5



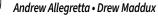


#### WEDNESDAY, NOV. 20 6:30 p.m. CT

NASHVILLE, TENN. Memorial Gymnasium (14,316)



**SEC NETWORK+** 



**94.9 THE FAN** Vanderbilt Athletics App • Jake Lyman

#### **STARTING FIVE**

>> The Dores head into Wednesday's contest at 4-0 on the year. Vandy is coming off an 81-52 win over Butler this past Sunday at Memorial Gym. Freshman Mikayla Blakes and sophomore Khamil Pierre each recorded 20-plus points in the same game for the second time this season in the win over the Bulldogs. Blakes scored a personal-best 29 points, while Pierre registered 24 points.

>> Vanderbilt is 27-5 at Memorial Gym vs. nonconference foes under Shea Ralph. The Commodores have won 14 straight home games against nonconference teams, a streak that dates back to the 2022-23 campaign. In total, Vandy is 36-13 against non-SEC schools in the Ralph era.

>> The Commodores and the Lady Pirates will meet for just the second time on the hardwood. The last time the two schools played one another was on Nov. 29, 1998, in Memorial Gym, where Vanderbilt picked up a 116-46 victory. The 116 points scored against Hampton that night are the third-most Vanderbilt has scored in a game, while the 70-point win is the second-largest margin of victory in program history.

>> Vandy is in the midst of one of its busiest stretches of the season as the Commodores are playing six games over 13 days to close out November. Wednesday's contest marks the third game in that stretch. Vanderbilt previously won at South Florida (62-49) on Nov. 14 and defeated Butler (81-52) on Nov. 17. The Dores still have a home game against Samford (Nov. 22) before heading to Palm Springs, California, to play in the Acrisure Classic, where they will take on Arizona (Nov. 26) in the first game and then California or Michigan State (Nov. 27) in the next round.

>> Vanderbilt enters Wednesday's games at a perfect 4-0. The Commodores are among 66 undefeated teams remaining in NCAA Division I. Vandy is seeking to open a third-straight season at 5-0, a feat that has never been accomplished in program history.



#### **TEAM COMPARISON**

4-0	<b>Overall Record</b>	1-2
84.5	Points Per Game	57.7
47.0	Opp. Per Game	60.7
46.9	Field Goal Pct.	37.3
32.7	Opp. Field Goal Pct.	42.1
32.5	3-Point Pct.	17.4
24.7	Opp. 3-Point Pct.	26.5
73.2	Free Throw Pct.	65.1
44.8	Rebounds Per Game	36.0
+12.8	<b>Rebounding Margin</b>	+0.3
14.0	Assists Per Game	12.0
14.3	Turnovers Per Game	22.0
12.5	Steals Per Game	10.0
2.8	Blocks Per Game	3.7

## **SERIES HISTORY**

Games: 1		
Vanderbilt Seri	Vanderbilt Series Record: 1-0	
Games in Nash	ville:	1-0
Games in Ham	Games in Hampton, Va.: 0-0	
Neutral Site Ga	imes:	0-0
First Meeting:	Nov. 29, 1998, in Vanderb	Nashville ilt, 116-46
Last Meeting:		Same
Last Vandy Wir	1:	Same
Last Home Win: Sa		Same
Last Road Win: Never		Never
Last Neutral W	in:	Never
Last Home Los	is:	Never
Last Road Loss:		Never
Last Neutral Lo	Last Neutral Loss: Neve	
Current Vander	rbilt Streak:	W-1

## ALL-TIME SERIES

Date	Location	Vandy Result	Score
11/29/98	Nashville	Win	116-46



MIKAYLA BLAKES G • 5-8 • Fr. Somerset, N.J. Rutgers Prep HS Points • 21.0 FG% • 50.0 Boards • 3.0 Assists • 2.3 Steals • 2.5



#### PROJ START



GREENE G • 5-8 • So.

Boards • 3.8

Assists • 2.3

Steals • 3.0

JANE NWABA G • 5-10 • Gr. Carlson, Calif. Pepperdine Points • 7.0 FG% • 48.0 Boards • 4.0 Assists • 2.8

Steals • 1.3



JORDYN OLIVER G•5-10•Gr. Prosper, Texas Duke•Baylor Points • 3.0 FG% • 31.3 Boards • 5.3 Assists • 3.3 Steals • 1.0



KHAMIL PIERRE F • 6-2 • So. Phoenix, Ariz. Phoenix, -Points • 19.8 FG% • 59.6 Boards • 10.5 Assists • 1.0 Steals • 2.5

## VANDERBILT WBB QUICK FACTS

HOME ARENA: MEMORIAL GYMNASIUM (14,316) 2023-24 RECORD: 23-10 2023-24 SEC RECORD: 9-7 POSTSEASON: 1-1 (NCAA FIRST ROUND) LETTERWINNERS RETURNING/LOST: 9/4 STARTERS RETURNING/LOST: 5/1 NEWCOMERS: 4

#### THE UNIVERSITY

LOCATION: NASHVILLE, TENN. AFFILIATION: NCAA DIVISION I CONFERENCE: SOUTHEASTERN (SEC) MASCOT: COMMODORES COLORS: BLACK & GOLD CHANCELLOR: DANIEL DIERMEIER DIRECTOR OF ATHLETICS: CANDICE STOREY LEE FACULTY ATHLETICS REP: TRACE WILGUS

#### **PROGRAM HISTORY**

ALL-TIME RECORD: 888-544 (.619) ALL-TIME SEC RECORD: 265-273 (.493) ALL-TIME SEC TOURNAMENT RECORD: 49-38 (.563) SEC TOURNAMENT TITLES: 6 ('93, '95, '02, '04, '07, '09) NCAA TOURNAMENT APPEARANCES: 28 NCAA TOURNAMENT RECORD: 40-28 (.588) LAST NCAA TOURNAMENT APPEARANCE: 2024 LAST POSTSEASON APPEARANCE: 2024 (NCAA)

#### SOCIAL MEDIA

FACEBOOK: /VANDYWBB INSTAGRAM: @VANDYWBB X/TWITTER: @VANDYWBB WEBSITE: VUCOMMODORES.COM

V

## DORE NOTES

#### **GAME COVERAGE**

Wednesday's contest against Hampton will stream live on SEC Network+ via the Watch ESPN app, with Andrew Allegretta and Drew Maddux calling the action. Fans can listen to Jake Lyman locally on 94.9 The Fan and on the Vanderbilt Commodores app outside of Nashville.

#### **GAMEDAY INFORMATION**

Click the link here for the latest gameday information on entrance, construction, parking, and ticketing information at Memorial Gymnasium.

#### **BLAKES NAME SEC FRESHMAN OF THE WEEK**

Mikayla Blakes earned the first SEC weekly honor of her career, as she was named the SEC Freshman of the Week on Tuesday. The Somerset, New Jersey, native led all SEC freshmen in scoring during the week, putting up 22.5 points per game in a pair of Commodore wins. She is the first Commodore to be named SEC Freshman of the Week since Khamil Pierre, who captured the award a school-record five times during the 2023-24 campaign. Blakes becomes the fifth player to win the conference's weekly freshman honor under head coach Shea Ralph, joining Pierre, Ryanne Allen, Iyana Moore, and Sacha Washington.

#### **PIERRE'S STREAK**

Sophomore Khamil Pierre enters Wednesday's game on a seven-game double-digit scoring streak dating back to last season. It is the longest double-digit scoring streak of her career, as the 6-2 forward is averaging 16.6 points per game during the stretch.

#### **ELITE DEFENSE**

The Dores have been locking up teams and cleaning up the glass with high efficiency this season. Vanderbilt ranks 11th in the nation in points allowed at 47.0 points per game. The Commodores have held foes to 52 or fewer points in all four of their games this season. Vandy's 22.3 turnovers per game rank 22nd-best in all of NCAA Division I, while their +11.0 turnover margin is 17th nationally. Vanderbilt is also holding teams to the 27th-lowest field goal percentage in the nation at 32.7 percent.

#### **BLAKES' BIG NIGHT**

Freshman Mikayla Blakes dropped a career-high 29 points in Sunday's 81-52 home win against Butler. Her 29-point performance vs. the Bulldogs is tied for the fifth-most points scored in a game by a Vanderbilt freshman. She matches with Kady Schrann (vs. LSU, Jan. 29, 2012), Barbara Brackman (vs. Duke, March 13, 1982), and Harriet Brumfield (at Delta State, Feb. 20, 1982, and vs. Northwestern, Nov. 27, 1981).

#### **STILL PICKING UP VOTES IN THE AP POLL**

The Dores earned 14 votes in this week's Associate Press Top 25 Poll. It marks their third-straight appearance in the AP poll this season.

#### **DOUBLE-DOUBLE MACHINE**

Khamil Pierre ranks second in NCAA Division I this season with three double-doubles. She is one of 13 players to collect three or more double-doubles this season. Pierre is also among seven players in all of NCAA Division I who have posted a double-double in all but one game their team has played this season.

#### **HISTORIC START**

Freshman Mikayla Blakes has scored 15-plus points and collected at least two steals in each of her first four games to begin her Vanderbilt career. She is the first Dore since at least 2009-10 to open their Vandy career with four-straight games with 15-plus points and two-plus steals.

#### **PUTTING UP BIG NUMBERS**

Khamil Pierre has been one of the nation's most elite scorers and rebounders in the early stages of the 2024-25 campaign. The Phoenix, Arizona, native is one of eight NCAA Division I players who are currently averaging over 19.0 points and 10.5 rebounds per game.

#### **PIERRE'S DOUBLE-DOUBLE STREAK**

Khamil Pierre opened the 2024-25 season posting a double-double in three-straight games. She became the first Commodore since Koi Love in 2020-21 to open a season collecting three-straight double-doubles.

#### **GREENE MAKING THE MOST OF HER FIRST START**

Sophomore Madison Greene shined in her first career start at Vanderbilt in the 62-49 win at South Florida. The guard was inserted into the lineup with senior Iyana Moore battling back spasms and turned in a season-high 15 points. Greene hit a career-best five 3-point field goals against the Bulldogs. She is the first Commodore to hit five 3-pointers in a game since Justine Pissott against Dayton on Dec. 20, 2023.

 $\nabla$ 

## ROSTER BREAKDOWN

## CLASS

GRADUATE (3): Leilani Kapinus, Jane Nwaba, Jordyn Oliver SENIOR (2): Iyana Moore, Sacha Washington JUNIOR (2): Jada Brown, Justine Pissott SOPHOMORE (4): Madison Greene, Aga Makurat, Aiyana Mitchell, Khamil Pierre

FRESHMAN (2): Mikayla Blakes, Trinity Wilson

## POSITION

FORWARD (6): Aiyana Mitchell, Jane Nwaba, Khamil Pierre, Justine Pissott, Sacha Washington, **Trinity Wilson** 

GUARD (8): Mikayla Blakes, Jada Brown, Madison Greene, Leilani Kapinus, Aga Makurat, Iyana Moore, Jordyn Oliver, Justine Pissott

## HOME STATE/COUNTRY

NEW JERSEY (2): Mikayla Blakes, Justine Pissott WISCONSIN (2): Leilani Kapinus, Iyana Moore CALIFORNIA (1): Jane Nwaba GEORGIA (1): Sacha Washington ARIZONA (1): Khamil Pierre ARKANSAS (1): Jada Brown COLORADO (1): Aiyana Mitchell MINNESOTA (1): Trinity Wilson OHIO (1): Madison Greene POLAND (1): Aga Makurat TEXAS (1): Jordyn Oliver

# COACHES & STAFF

HEAD COACH: SHEA RALPH · 4TH SEASON ASSOCIATE HEAD COACH: TOM GARRICK · 4TH SEASON ASSISTANT COACH: ASHLEY EARLEY . 4TH SEASON ASSISTANT COACH: KEVIN DEMILLE . 4TH SEASON AST. COACH/AST. DIR. OF OPS: ERIC MUNDINGER · 3RD SEASON CHIEF OF STAFF/EXECUTIVE DIR. OF OPS: CHRIS BRANN · 4TH SEASON TERNALOPS/ON-CAMPUSRECRUITING COORD: KOKO NELSON · 4TH SEASON DIR OF STUDENT-ATHLETE SUCCESS & COMMUNITY RELATIONS: KYLA IRWIN · 4TH SEASON DIR. OF STRENGTH & CONDITIONING: JENA READY . 1ST SEASON SENIOR ASSO. ATHLETIC TRAINER: ALLISON SHEPHERD · 4TH SEASON DIR. OF CREATIVE CONTENT: LEAH DUSTERHOFT · 4TH SEASON SPECIAL PROJECTS & ATHLETIC CULTURE: YVONNE HAWKINS · 1ST SEASON DIR. OF PLAYER ENGAGEMENT & INFLUENCE: AUDREY MONTGOMERY · 1ST SEASON VIDEO COORDINATOR: JT OREM · 1ST SEASON

SPORTS INFORMATION DIRECTOR: CHRIS CASKEY . 2ND SEASON





FRONT ROW (L-R) MADISON GREENE, LEILANI KAPINUS, JORDYN OLIVER, IYANA MOORE, JADA BROWN, MIKAYLA BLAKES BACK ROW (L-R) SACHA WÁSHINGTON, KHAMIĹ PIERRE, AGA MAKURAT, AIYANA MIŤCHELL, JUSTIŃE PISSOTT, TRÍNITY WILSON, JANE NWAB

#### 2 **024-25 ROSTER**

No.	Name	POS	HT	YR	EXP	Hometown (Previous School)
1	Mikayla Blakes	G	5-8	Fr.	HS	Somerset, N.J. (Rutgers Prep)
2	Jada Brown	G	5-8	Jr.	2V	Bentonville, Ark. (Bentonville HS)
4	Madison Greene	G	5-6	So.	1V	Columbus, Ohio (Pickerington Central HS)
5	Leilani Kapinus	G	5-10	Gr.	TR	Madison, Wis. (Penn State)
10	Jane Nwaba	F	5-10	Gr.	TR	Carson, Calif. (Pepperdine)
11	Jordyn Oliver	G	5-10	Gr.	1V	Prosper, Texas (Duke)
12	Khamil Pierre	F	6-2	So.	1V	Phoenix, Ariz. (Perry HS)
13	Justine Pissott	G/F	6-4	Jr.	1V	Toms River, N.J. (Tennessee)
14	Aiyana Mitchell	F	6-4	So.	1V	Colorado Springs, Colo. (Fountain-Fort Carson HS
23	Iyana Moore	G	5-8	Sr.	2V	Milwaukee, Wis. (Blackman HS)
24	Aga Makurat	G	6-2	So.	1V	Sierakowice, Poland (Sopocka Akademia Tenisowa
30	Trinity Wilson	F	6-3	Fr.	HS	Lakeville, Minn. (Lakeville North HS)
35	Sacha Washington	F	6-2	Sr.	3V	Lawrenceville, Ga. (Collins Hill HS)

## COACHING STAFF

HEAD COACH: Shea Ralph - 4th Season - UConn '01 ASSOCIATE HEAD COACH: Tom Garrick - 4th Season - Rhode Island '88 ASSISTANT COACH: Ashley Earley - 4th Season - Vanderbilt '05 ASSISTANT COACH: Kevin DeMille - 4th Season - UConn '13 ASSISTANT COACH/AST. DIRECTOR OF OPERATIONS: Eric Mundinger - 3rd Season - Memphis '20

## PRONUNCIATION

JADA BROWN: (Jay-Duh) LEILANI KAPINUS: (LAY-lawn-EE, Cap-n-IS) AGA MAKURAT: (Ah-gah, Mock-ew-Rah) AIYANA MITCHELL: (Eye-on-Uh) IYANA MOORE: (Eye-on-Uh) JANE NWABA: (Wah-Buh) KHAMIL PIERRE: (KAH-Meel, Pea-Air) JUSTINE PISSOTT: (Jus-TEEN, Pih-SOT) SACHA WASHINGTON: (Sah-SHUH)

## SEC STANDINGS (AS OF NOV. 18, 2024)

Team	Record	SEC	Streak
24/22 Alabama	6-0	0-0	W-6
7/7 LSU	5-0	0-0	W-5
15/16 Kentucky	5-0	0-0	W-5
1/1 South Carolina	4-0	0-0	W-42
Vanderbilt (RV/)	4-0	0-0	W-4
Tennessee (RV/RV)	4-0	0-0	W-4
Mississippi State (/RV)	) 4-0	0-0	W-4
4/4 Texas	3-0	0-0	W-3
9/9 Oklahoma	3-0	0-0	W-3
Auburn (/RV)	3-0	0-0	W-3
17/20 Ole Miss	3-1	0-0	W-3
Florida	3-1	0-0	L-1
Arkansas	3-2	0-0	L-1
Georgia	3-2	0-0	L-2
Missouri	3-2	0-0	W-2
Texas A&M	3-2	0-0	W-1

	-	
$\sim$		

Associated F as of N	
1) South Carolina* (31)	14) Duke
2) UConn	15) Kentucky*
3) Southern Cal	16) North Carolina
4) Texas*	17) Ole Miss*
5) UCLA	18) Baylor
6) Notre Dame	19) TCU
7) LSU*	20) NC State
8) Iowa State	21) Nebraska
9) Oklahoma*	22) Illinois
10) Kansas State	23) Oregon
11) Maryland	24) Alabama*
12) Ohio State	25) Louisville
13) West Virginia	*Vanderbilt Opponent
Received Votes: Iowa, Michig	jan, Michigan State.*,

Vanderbilt, Stanford, Florida State, Miami (Fla.)\* South Dakota St., Tennessee\*, Richmond

#### USA Today/WBCA Coaches Top 25 as of Nov. 19

1) South Carolina* (28)	14) Duke
2) UConn (1)	15) North Carolina
3) Southern Cal (1)	16) Kentucky
4) Texas*	17) Baylor
5) Notre Dame	18) NC State
6) UCLA	19) Nebraska
7) LSU*	20) Ole Miss*
8) Iowa State	21) Alabama*
9) Oklahoma*	22) Louisville
10) Kansas State	23) Illinois
11) Ohio State	24) TCU
12) West Virginia	25) Oregon
13) Maryland	*Vanderbilt Opponent
Dessional Veters James Terrar	Flavida Ctata

V

## **TV/RADIO ROSTER**



Mikayla Blakes G // 5-8 // Fr.

Somerset, N.J. Rutgers Prep HS



**Jada Brown** G // 5-8 // Jr. Bentonville, Ark. Bentonville HS



A Madison Greene G // 5-6 // So. Columbus, Ohio Pickerington Central HS



5 Leilani Kapinus G // 5-10 // Gr. Madison, Wis. Penn State



F // 5-10 // Gr. Carlson, Calif. Pepperdine Palisades Charter HS



**11** Jordyn Oliver G // 5-10 // Gr. Prosper, Texas Duke // Baylor Prosper HS



F // 6-2 // So.

Phoenix, Ariz. Perry HS



Justine Pissott G/F // 6-4 // Jr.

Toms River, N.J. Tennessee Red Bank Catholic HS



F // 6-4 // So. Colorado Springs, Colo.

Fountain-Fort Carson HS





G // 5-8 // Sr. Milwaukee, Wis. Blackman HS



24 AGA Makurat G // 6-2 // So. Sierakowice, Poland Sopocka Akademia Tenisowa



**30** Trinity Wilson F // 6-3 // Fr. Lakeville, Minn. Lakeville North HS



**35** Sacha Washington F // 6-2 // Sr. Lawrenceville, Ga. Lawrenceville HS

## **COACHING STAFF**



Shea Ralph Head Coach 4th Season

V



Tom Garrick Associate Head Coach 4th Season



Ashley Earley Assistant Coach 4th Season



Kevin DeMille Assistant Coach 4th Season



Eric Mundinger Assistant Coach 3rd Season

V

TOP GAMES

GAME 5 • vs. HAMPTON

## **PLAYER QUICK NOTES**

	22
R	perB

## G • 5-8 • Fr. • Somerset, N.J. (Rutgers Prep HS) Undeclared

**1 · MIKAYLA BLAKES** 



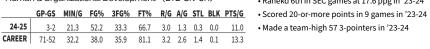
 $\mathbb{V}$ 

DERBILT

	G • 5-8 • Fr. • Somerset, N.J. (Rutgers Prep HS) Undeclared	• First Dore to score double-digit points in all 4 games	24-25 SEASON	CAREER
		to begin her Vandy career since at least 2009-10 • Her 29 pts vs. Butler ties her for the 5th-most	PTS 29, Butler (11/17/24)	PTS 29, Butler (11/17/24)
Star Carlo	GP-GS         MIN/G         FG%         3FG%         FT%         R/G         A/G         STL         BLK         PTS/G           24-25         4-4         27.0         50.0         35.7         80.0         3.0         2.3         2.5         0.3         21.0	points scored by a Vandy freshman	<b>REB</b> 5, Lipscomb (11/4/24)	REB 5, Lipscomb (11/4/24)
perbi	24-25         4-4         27.0         50.0         35.7         80.0         3.0         2.3         2.5         0.3         21.0           CAREER         4-4         27.0         50.0         35.7         80.0         3.0         2.3         2.5         0.3         21.0	• Had 23 pts, 5 reb, 5 ast, 2 stl in her first collegiate game vs. Lipscomb	<b>AST</b> 5, Lipscomb (11/4/24)	<b>AST</b> 5, Lipscomb (11/4/24)
	2 · JADA BROWN	• Scored 4 pts in 13 min. vs. Lipscomb in the	TOP GAMES	
	G•5-8•Jr.•Bentonville, Ark. (Bentonville HS)	2024-25 season opener • Two-time SEC Winter Academic Honor Roll	24-25 SEASON	CAREER
	Human & Organizational Development • (Jay-Duh)	Made 22 career starts, all in '22-23	PTS 4, Lipscomb (11/4/24)	<b>PTS</b> 12, vs. NC State (11/24/22)
	GP-GS MIN/G FG% 3FG% FT% R/G A/G STL BLK PTS/G	Scored career-high 12 points	<b>REB</b> 2, Austin Peay (11/8/24)	<b>REB</b> 4 (4x), Last: Radford (12/31/22)
ANDERBI	24-25         4-0         6.6         25.0         0.0         1.000         1.0         0.5         0.5         0.0         1.0           CAREER         53-22         14.9         27.6         27.9         81.8         0.9         0.6         0.4         0.0         2.8	vs. No. 13/11 NC State (11/24/22)	<b>AST</b> 1 (2x), Last: Butler (11/17/24)	<b>AST</b> 5, Tarleton State (11/15/22)
	4 • MADISON GREENE	• Leads the team in points off the bench at 13.5 ppg	TOP GAMES	
50	G • 5-6 • So. • Columbus, Ohio (Pickerington Central HS)	<ul> <li>Made her first career start at South Fla. (11/14) and scored a season-high 15 points with a</li> </ul>	24-25 SEASON	CAREER
	Medicine, Health & Society	career-best 5 3-pt FG made	PTS 15, at South Fla. (11/14/24)	<b>PTS</b> 17, La. Tech (12/3/23)
	GP-GS MIN/G FG% 3FG% FT% R/G A/G STL BLK PTS/G	<ul> <li>Scored 14 pts and set career-highs in FGM</li> </ul>	REB 5, Lipscomb (11/4/24)	<b>REB</b> 5, Lipscomb (11/4/24)
	24-25         4-2         29.0         45.2         50.0         1.000         3.8         2.3         3.0         0.3         10.5           CAREER         15-2         22.2         43.3         40.0         85.7         21.         1.5         1.8         0.1         7.9	(6), Reb (5), Ast (4), Stl (6), and minutes played (28) vs. Lipscomb in the season opener	<b>AST</b> 4, Lipscomb (11/4/24)	<b>AST</b> 4 (2x), Last: Lipscomb (11/4/24)
	5 • LEILANI KAPINUS	• Made her Vanderbilt debut on Nov. 8 vs. Austin Peay	TOP GAMES	
9.91	G • 5-10 • Gr. • Madison, Wis. (Penn State)	• Two-Time All-Big Ten Honorable Mention (23, '24)	24-25 SEASON	CAREER
	Human Development Studies • (LAY-lawn-EE, Cap-N-IS)	Her 228 steals at Penn State ranks 11th in school history	<b>PTS</b> 7, Austin Peay (11/8/24)	<b>PTS</b> 25, vs. Saint Francis (12/17/23)
	GP-GS MIN/G FG% 3FG% FT% R/G A/G STL BLK PTS/G	• Collected 1,029 pts, 610 reb, and 210 ast at PSU	<b>REB</b> 6, Austin Peay (11/8/24)	<b>REB</b> 15, vs. George Mason (3/21/24)
VANDERBI	24-25         3-0         17.4         38.5         0.0         1.000         2.0         1.0         1.3         1.0         3.7           CAREER         98-94         27.0         48.2         27.7         66.0         6.3         2.2         2.4         1.1         10.6	• Ranked 2nd in the Big Ten in steals (72) and steals per game (2.06) in '23-24	<b>AST</b> 2, Butler (11/17/24)	<b>AST</b> 5, Tarleton State (11/15/22)
	10 · JANE NWABA	<ul> <li>Scored a season-high 9 pts vs. Austin Peay (Nov. 8) and Butler (Nov. 17)</li> </ul>	TOP GAMES	
215	G • 5-10 • Gr. • Carlson, Calif. (Pepperdine)	All-WCC Honorable Mention ('24)	24-25 SEASON	CAREER
	Medicine, Health & Society • (Wah-BUH)	Collected 11 career double-doubles, with nine	<b>PTS</b> 9 (2x), Last: Butler (11/17/24)	PTS 22, San Francisco (2/1/24)
	GP-GS MIN/G FG% 3FG% FT% R/G A/G STL BLK PTS/G	coming during '23-24	<b>REB</b> 6, Lipscomb (11/4/24)	<b>REB</b> 12 (3x), Last: at LMU (1/27/24)
VANDERBILT	24-25         4-4         23.0         48.0         42.9         1.000         4.0         1.8         1.3         0.8         7.0           CAREER         109-68         24.2         41.9         24.2         59.9         5.3         1.8         1.0         0.4         7.4	<ul> <li>Averaged 10.0 pts, 6.9 reb, 2.6 ast, &amp; 1.1 stl over her final two seasons at Pepperdine</li> </ul>	<b>AST</b> 3, Lipscomb (11/4/24)	<b>AST</b> 8, at San Francisco (1/11/24)
	11 · JORDYN OLIVER	Started a career-high 23 games in 23-24	TOP GAMES	
2.5	G • 5-10 • Gr. • Carlson, Calif. (Baylor • Duke)	• Appeared in 117 collegiate games with 37 starts	24-25 SEASON	CAREER
	Leadership & Organizational Performance	Shot 70% from the field or better in 10 games in 23-24	PTS 4 (2x), Last at South Fla. (11/14/24)	<b>PTS</b> 15 (2x), Last: WKU (11/15/23)
A A A A A A A A A A A A A A A A A A A	GP-GS MIN/G FG% 3FG% FT% R/G A/G STL BLK PTS/G	• Played 2 seasons at Baylor then 1 year at Duke	<b>REB</b> 7 (2x), Last at South Fla. (11/14/24)	<b>REB</b> 11 (2x), Last: vs. UNI (11/25/23)
VANDERBILT	24-25         4-4         26.1         31.3         0.0         1.000         5.3         3.3         1.0         0.0         3.0           CAREER         117-37         17.3         49.8         23.1         50.0         3.4         2.3         0.8         0.3         4.0         4.0	ESPN 5-Star Recruit & McDonald's All-American in '19	<b>AST</b> 6, Butler (11/17/24)	<b>AST</b> 10, Northwestern St. (12/18/20)
	12 • KHAMIL PIERRE	Collected three double-doubles this season	TOP GAMES	
918	F • 6-2 • So. • Phoenix, Ariz. (Perry HS)	Ranks second in NCAA in double-doubles (3)	24-25 SEASON	CAREER
	Undeclared • (KAH-Meel, Pea-Air)	<ul> <li>One of 8 NCAA D-I players to average at least</li> </ul>	PTS 25, Lipscomb (11/4/24)	<b>PTS</b> 28, at Georgia (2/11/24)
	GP-GS MIN/G FG% 3FG% FT% R/G A/G STL BLK PTS/G	19.0 ppg and 10.5 rpg this season	<b>REB</b> 14, Lipscomb (11/4/24)	REB 15, vs. Florida (3/7/24)
TAN PRBILT	24-25         4-4         23.2         59.6         0.0         68.8         10.5         1.0         2.5         0.0         19.8           CAREER         37-15         19.6         45.1         18.2         66.9         5.9         0.7         1.2         0.4         10.1	<ul> <li>Second on the team in scoring at 19.8 ppg</li> <li>SEC Freshman of the Week Program Record Five Times</li> </ul>	<b>AST</b> 3, Butler (11/17/24)	<b>AST</b> 3(3x), Last: Butler (11/17/24)
	<b>13 · JUSTINE PISSOTT</b>	Made season debut vs. Butler (Nov. 17)	TOP GAMES	
99	G/F • 6-4 • Jr. • Toms River, N.J. (Tennessee)	• Appeared in 33 games and made 28 starts in	24-25 SEASON	CAREER
	Human & Organizational Development • (Pih-SOT)	her first season at Vanderbilt in '23-24	<b>PTS</b> 4, Butler (11/17/24)	<b>PTS</b> 17, Dayton (12/20/23)
	GP-GS MIN/G FG% 3FG% FT% R/G A/G STL BLK PTS/G	• Second on the team with 52 made 3-pointers	<b>REB</b> 6, Butler (11/17/24)	<b>REB</b> 6 (3x), Last: Butler (11/17/24)
di la constante de	<b>24-25</b> 1-0 14.4 25.0 0.0 1.000 6.0 0.0 0.0 0.0 4.0	• Registered double-digit points in eight games	AST	
ANDERBILT	CAREER         61-28         14.8         34.9         33.9         80.0         1.7         0.6         0.2         0.3         4.6	Played one seasons at Tennessee		<b>AST</b> 4 (2x), Last: at UT Martin (11/9/23)
	14 • AIYANA MITCHELL	• Averaging 5.3 ppg and 4.0 rpg in four games in '24-25	TOP GAMES	
292	F•6-4•So.•Colorado Springs, Colo. (Fountain-Carson HS) Undeclared • (EYE-ON-UH)	<ul> <li>Scored a career-high 8 pts vs. Lipscomb in the season opener</li> </ul>	24-25 SEASON	CAREER
	GP-GSNIN/GFG%3FG%FT%R/GA/GSTLBLKPTS/G	Comes into Wed. pulling down a career-high 5 reb.	<b>PTS</b> 8, Lipscomb (11/4/24)	<b>PTS</b> 8, Lipscomb (11/4/24)
		in back-to-back games	<b>REB</b> 5 (2x), Last: Butler (11/17/24)	<b>REB</b> 5, at South Florida (11/14/24)
VANDERBILT	24-25         4-0         13.7         56.3          37.5         4.0         0.3         0.3         0.3         5.3           CAREER         19-0         6.0         55.6          41.7         1.4         0.1         0.1         0.3         1.8	Appeared in 15 games as a true freshman	<b>AST</b> 1, Butler (11/17/24)	AST
	23 • IYANA MOORE	• Third on the team in scoring at 11.0 ppg	TOP GAMES	
	G • 5-8 • Sr. • Milwaukee, Wis. (Blackman HS)	• All-SEC Second Team ('24)	24-25 SEASON	CAREER
	Human & Organizational Development • (EYE-ON-UH)	• Ranekd 6th in SEC games at 17.6 ppg in '23-24	PTS 16, Austin Peay (11/8/24)	<b>PTS</b> 37, at Kentucky (1/11/24)
	GP-GS MIN/G FG% 3FG% FT% R/G A/G STL BLK PTS/G	Scored 20-or-more points in 9 games in '23-24		

• SEC Freshman of the Week - Nov. 19

• First Dore to score double-digit points in all 4 games



- Ranekd 6th in SEC games at 17.6 ppg in '23-24



**REB** 9, at Missouri (2/29/24)

AST 8, at Kentucky (1/11/24)

REB 6, Lipscomb (11/4/24)

AST 3, Austin Peay (11/8/24)

CAREER

V

TOP GAMES

PTS 6, Austin Peay (11/8/24)

AST 2, Austin Peay (11/8/24)

REB 4 (2x), Austin Peay (11/8/24)

24-25 SEASON

GAME 5 • vs. HAMPTON

PTS 18 (2x), Last: at South Carolina (1/28/24)

**REB** 7, at South Carolina (1/28/24)

AST 3 (2x), Last: at Kentucky (1/11/24)

## PLAYER QUICK NOTES



#### 24 · AGA MAKURAT G+6-2+So.+Sierakowice, Poland (Sopocka Akademia Tenisowa)

i iairia	i a oig	anizatio		cvciop	a nene	. (~	1 00				
	GP-GS	MIN/G	FG%	3FG%	FT%	R/G	A/G	STL	BLK	PTS/G	
24-25	4-0	14.3	22.7	23.5		2.5	0.8	0.3	0.5	3.5	
CAREER	37-3	14.2	32.5	30.8	78.6	1.6	0.6	0.3	0.4	3.8	



CAREER	37-3	14.2	32.5	30.8	78.6	1.6	0.6	0.3	0.4	3.8	Led the Commodores in scoring twice in '23-24
	• TR			_	_		ille	No	rth	HS)	• Pulled down 5 reb and scored 2 pts in her debut vs. Lipscomb (11/4/24)
Undeo					-					-	<ul> <li>Ranked the fifth-best player in Minnesota according to PrepGirlsHoops.com</li> </ul>
	GP-GS	MIN/G	FG%	3FG%	FT%	R/G	A/G	STL	BLK	PTS/G	Selected to Minnesota All-Star Basketball Game
24-25	3-0	6.1	37.5		0.0	3.3	0.3			2.0	
CADEED	3-0	6.1	37.5		0.0	2.2	0.3			2.0	<ul> <li>Collected over 1,000 pts and 1,000 reb during</li> </ul>



	3 • Fr. lared						ille	Nort	:h H	IS)	Pulled down 5 reb and scored 2 pts in her debut vs. Lipscomb (11/4/24)     Ranked the fifth-best player in Minnesota		P GAMES 5 SEASON 4, Austin Peay (11/8/24)	CARE PTS	<b>ER</b> 4, Austin Peay (11/8/24)
	GP-GS	MIN/G	FG%	3FG%	FT%	R/G	A/G	STL E	BLK I	PTS/G	according to PrepGirlsHoops.com		, , , , , ,		5 (2x), Last: APSU (11/8/24)
24-25	3-0	6.1	37.5		0.0	3.3	0.3			2.0	<ul> <li>Selected to Minnesota All-Star Basketball Game</li> </ul>	REB			
CAREER	3-0	6.1	37.5		0.0	3.3	0.3			2.0	<ul> <li>Collected over 1,000 pts and 1,000 reb during her prep career</li> </ul>	AST	1, Lipscomb (11/4/24)	AST	1, Lipscomb (11/4/24)
F•6-	2 • SR 2 • Sr. 1 & Orga	• Law	renc	eville	, Ga.	(Col	lins			)	<ul> <li>Cheryl Miller Award Preseason Watchlist</li> <li>Appeared in 99 games and made 72 starts in three seasons at Vanderbilt</li> </ul>	24-2	P GAMES 5 SEASON	CARE	
	GP-GS	MIN/G	FG%	3FG%	FT%	R/G	A/G	STL E	BLK I	PTS/G	<ul> <li>Led the team with 8 double-doubles in '23-24</li> </ul>	PTS		PTS	33, vs. La. Tech (12/03/22)
24-25											• Led Vandy with 7.9 rpg in '23-24	REB		REB	17, Fairfield (11/12/23)
CAREER	99-72	24.9	.487	.000	.639	7.3	1.1	1.0	1.1	10.2	• Led the Dores in scoring seven times in '23-24	AST		AST	7, Fairfield (11/12/23
нс	CUE			ЪЦ										EER A	

Appeared in 37 games and made three starts

Shot 32.2% from behind the arc in '23-24

• Vanderbilt was 3-0 in games she started

at Vanderbilt

(-DAU)

• Made 29 3-pointers in '23-24



	RALPH	COACHIN	IG CAR	EER AT VAI	NDERBILT
HC SHEARALPH	<b>SEASON</b>	OVERALL	SEC	SEC FINISH	POSTSEASON
Fourth Season • UConn '01 7-Time NCAA National Champion • 2000 NCAA Tournament MOP	2021-22	16-19	4-12	T-12th	WNIT Sweet 16
55-48 overall record through three seasons at Vanderbilt	2022-23	12-19	3-13	12th	
5	2023-24	23-10	9-7	6th	NCAA 1st Rd
<ul> <li>Guided Vanderbilt to its first NCAA Tournament bid since the 2014 NCAA Tournament in 2023-24 and posted the Dores' first NCAA Tournament victory since 2013</li> </ul>	2024-25	4-0	0-0		
<ul> <li>Posted the largest win improvement from one season to next in school history during the 2023-24 season, as Vandy's 23 victories marked an 11-win improvement from 2022-23</li> </ul>	TOTAL	55-48	16-32		1 NCAA, 1 WNIT
Guided Vandy to a school record six SEC road wins in '23-'24					

Five players have earned All-SEC honors under Ralph

# DORE NOTES

c

#### WINNING BIG

Vanderbilt posted a 102-50 (+52) win over Lipscomb in the 2024-25 season opener on Nov. 4, then went on to collect a 93-37 (+56) victory against Austin Peay on Nov. 8. It marked the first time since the 1992-93 season that the Dores posted two consecutive 50-plus-point wins. The last time it occurred was when Vandy collected a 66-point win over Oral Roberts (124-58) on Jan. 14, 1993, then posted a 64-point victory over Mississippi State (108-44) on Jan. 17, 1993, with both games taking place at Memorial Gym.

#### SEASON-OPENING DOUBLE-DOUBLE FOR KHAMIL

Khamil Pierre got her sophomore campaign started in a big way, as the 6-2 forward scored 25 points and pulled down 14 rebounds in the season-opening win over Lipscomb. It was the first time that a Commodore posted a double-double in a season opener since Koi Love's 24-point, 10-rebound performance at Little Rock in the first game of the 2020-21 season. It is Pierre's fifth career double-double, while she extended her double-digit scoring streak to four games dating back to last season.

#### A REMARKABLE DEBUT

Freshman Mikayla Blakes put on a spectacular showing in her Vanderbilt debut this past Monday, as she recorded 23 points, five assists, and five rebounds to go along with a pair of steals. She is the first Commodore to score 23 or more points in their debut game since Rebekah Dahlman's 23-point outing in her debut on Nov. 11, 2013, against Appalachian State.

#### **GREENE'S RETURN**

Madison Greene had a standout return to the court after missing the final 22 games last season. Greene recorded 14 points in 28 minutes off the bench in the season opener vs. Lipscomb on Nov. 4. She also established new career highs in steals (6), assists (4), and field goals made (6) in her return against the Bisons.

#### **100-POINT BREAKOUT**

Vanderbilt scored 100-plus points in a game for the first time since putting up 106 points in a 106-55 win at Tennessee State on Nov. 25, 2019. It was the first time under head coach Shea Ralph that the Commodores have tallied 100 or more points in a game. It was also the first time that Vandy scored 100-plus points at Memorial Gym since they knocked off Ouinnipiac, 111-53, on Nov. 26, 2010. It is also the 47th time that Vanderbilt women's basketball has scored 100 or more points in a game in program history.

#### **RETURNING FIRE POWER**

V

Vanderbilt returns 78.4 percent of its scoring from last season as the Commodores bring back nine players from the 2023-24 roster. The group of returnees includes five players who started 10 or more games for the Dores a year ago, four of which started for Vandy during last year's NCAA Tournament run.

## 2024-25 OVERALL STATS

Game Records					Score by Periods						
Record	Overall	Home	Away	Neutral	Team	1st	2nd	3rd	4th	ОТ	тот
ALL GAMES	4-0	3-0	1-0	0-0	Vanderbilt	01	85	96	66	0	338
CONFERENCE	0-0	0-0	0-0	0-0	Validerbiic	91				0	
NON-CONFERENCE	4-0	3-0	1-0	0-0	Opponents	56	41	45	46	0	188

#### **Team Box Score**

No	Disver				Tota	I	3-Poir	nt	F-Th	row		Reb	ounds	;								
NO.	Player	GP-GS	MIN	AVG	FG-FGA	FG%	3FG-3FGA	3FG%	FT-FTA	FT%	OFF	DEF	тот	AVG	PF	DQ	Α	то	BLK	STL	PTS	AVG
1	BLAKES, Mikayla	4-4	107:59	27.0	29-58	.500	10-28	.357	16-20	.800	5	7	12	3.0	7	0	9	10	1	10	84	21.0
12	PIERRE, Khamil	4-4	92:48	23.2	34-57	.596	0-2	.000	11-16	.688	13	29	42	10.5	8	0	4	6	0	10	79	19.8
23	MOORE, Iyana	3-2	63:46	21.3	12-23	.522	3-9	.333	6-9	.667	4	5	9	3.0	6	0	4	3	0	1	33	11.0
4	GREENE, Madison	4-2	116:10	29.0	14-31	.452	6-12	.500	8-8	1.000	3	12	15	3.8	8	0	9	14	1	12	42	10.5
10	NWABA, Jane	4-4	91:54	23.0	12-25	.480	3-7	.429	1-1	1.000	6	10	16	4.0	6	0	7	4	3	5	28	7.0
14	MITCHELL, Aiyana	4-0	54:49	13.7	9-16	.563	0-0	.000	3-8	.375	10	6	16	4.0	3	0	1	3	1	1	21	5.3
13	PISSOTT, Justine	1-0	14:22	14.4	1-4	.250	0-2	.000	2-2	1.000	2	4	6	6.0	2	0	0	1	0	0	4	4.0
5	KAPINUS, Leilani	3-0	52:13	17.4	5-13	.385	0-2	.000	1-1	1.000	2	4	6	2.0	4	0	3	5	3	4	11	3.7
24	MAKURAT, Aga	4-0	57:02	14.3	5-22	.227	4-17	.235	0-0	.000	2	8	10	2.5	3	0	3	3	2	1	14	3.5
11	OLIVER, Jordyn	4-4	104:13	26.1	5-16	.313	0-0	.000	2-2	1.000	10	11	21	5.3	5	0	13	5	0	4	12	3.0
30	WILSON, Trinity	3-0	18:11	6.1	3-8	.375	0-0	.000	0-2	.000	4	6	10	3.3	2	0	1	1	0	0	6	2.0
2	BROWN, Jada	4-0	26:34	6.6	1-4	.250	0-1	.000	2-2	1.000	3	1	4	1.0	5	0	2	0	0	2	4	1.0
Теа	m										4	8	12					2				
Tot	al	4	800		130-277	.469	26-80	.325	52-71	.732	68	111	179	44.8	59	0	56	57	11	50	338	84.5
Ор	ponents	4	800		71-217	.327	21-85	.247	25-45	.556	43	85	128	32.0	72	0	37	101	12	29	188	47.0

## **Team Statistics**

	VU	OPP
Scoring	338	188
Points per game	84.5	47.0
Scoring margin	+37.5	-
Field goals-att	130-277	71-217
Field goal pct	.469	.327
3 point fg-att	26-80	21-85
3-point FG pct	.325	.247
3-pt FG made per game	6.5	5.3
Free throws-att	52-71	25-45
Free throw pct	.732	.556
F-Throws made per game	13.0	6.3
Rebounds	179	128
Rebounds per game	44.8	32.0
Rebounding margin	+12.8	-
Assists	56	37
Assists per game	14.0	9.3
Turnovers	57	101
Turnovers per game	14.3	25.3
Turnover margin	+11.0	-
Assist/turnover ratio	1.0	0.4
Steals	50	29
Steals per game	12.5	7.3
Blocks	11	12
Blocks per game	2.8	3.0
Winning streak	4	-
Home win streak	3	-
Attendance	10240	2606
Home games-Avg/Game	3-3413	1-2606
Neutral site-Avg/Game	-	0-0

## **Team Results**

Date	Opponent		Score	Att.
11/04/2024	Lipscomb	W	102-50	5282
11/08/2024	Austin Peay	W	93-37	2343
11/14/2024	at South Fla.	W	62-49	2606
11/17/2024	Butler	W	81-52	2615

 $\mathbb{V}$ 

## 2023-24 SEC STATS

Game Records					Score by Periods						
Record	Overall	Home	Away	Neutral	Team	1st	2nd	3rd	4th	ОТ	тот
ALL GAMES	9-7	3-5	6-2	0-0		225				0	
CONFERENCE	9-7	3-5	6-2	0-0	Vanderbilt	225	249	296	275	0	1045
NON-CONFERENCE	0-0	0-0	0-0	0-0	Opponents	240	230	302	284	0	1056

#### Team Box Score

No	Diawar				Tota	I	3-Poir	nt	F-Thre	ow		Rebo	ounds	;								
NO.	Player	GP-GS	MIN	AVG	FG-FGA	FG%	3FG-3FGA	3FG%	FT-FTA	FT%	OFF	DEF	тот	AVG	PF	DQ	Α	то	BLK	STL	PTS	AVG
23	MOORE, Iyana	16-16	603:39	37.7	89-214	.416	35-96	.365	69-75	.920	11	50	61	3.8	41	0	47	47	2	22	282	17.6
12	PIERRE, Khamil	16-7	355:20	22.2	60-147	.408	2-9	.222	45-61	.738	30	69	99	6.2	45	1	13	29	5	18	167	10.4
35	WASHINGTON, Sacha	16-16	462:13	28.9	63-138	.457	0-0	.000	34-50	.680	51	62	113	7.1	46	3	15	42	18	17	160	10.0
3	CAMBRIDGE, Jordyn	16-16	559:44	35.0	55-191	.288	17-83	.205	30-43	.698	17	58	75	4.7	48	3	71	48	4	43	157	9.8
13	PISSOTT, Justine	16-14	354:25	22.2	39-101	.386	29-71	.408	0-0	.000	5	35	40	2.5	24	1	8	23	9	7	107	6.7
11	OLIVER, Jordyn	16-10	420:05	26.3	31-56	.554	0-1	.000	6-9	.667	25	46	71	4.4	28	0	43	23	3	18	68	4.3
24	MAKURAT, Aga	16-0	206:52	12.9	17-54	.315	12-42	.286	3-4	.750	7	17	24	1.5	9	0	7	16	5	5	49	3.1
5	ALLEN, Ryanne	15-0	83:25	5.6	9-21	.429	8-19	.421	3-5	.600	1	7	8	0.5	9	0	0	4	1	2	29	1.9
14	MITCHELL, Aiyana	6-0	31:16	5.2	4-5	.800	0-0	.000	1-2	.500	2	2	4	0.7	6	0	0	1	3	0	9	1.5
2	BROWN, Jada	9-0	60:29	6.7	2-9	.222	2-7	.286	4-6	.667	1	1	2	0.2	7	0	2	2	0	1	10	1.1
21	LACHANCE, Bella	13-1	62:31	4.8	2-4	.500	0-1	.000	3-4	.750	0	6	6	0.5	6	0	4	1	0	2	7	0.5
Теа	im										35	36	71					8				
Tot	al	16	3200		371-940	.395	105-329	.319	198-259	.764	185	389	574	35.9	269	8	210	244	50	135	1045	65.3
Ор	ponents	16	3200		392-929	.422	85-287	.296	187-257	.728	178	395	573	35.8	261	6	192	248	51	120	1056	66.0

## **Team Statistics**

 $\mathbb{V}$ 

	VU	OPP
Scoring	1045	1056
Points per game	65.3	66.0
Scoring margin	-0.7	-
Field goals-att	371-940	392-929
Field goal pct	.395	.422
3 point fg-att	105-329	85-287
3-point FG pct	.319	.296
3-pt FG made per game	6.6	5.3
Free throws-att	198-259	187-257
Free throw pct	.764	.728
F-Throws made per game	12.4	11.7
Rebounds	574	573
Rebounds per game	35.9	35.8
Rebounding margin	+0.1	-
Assists	210	192
Assists per game	13.1	12.0
Turnovers	244	248
Turnovers per game	15.3	15.5
Turnover margin	+0.3	-
Assist/turnover ratio	0.9	0.8
Steals	135	120
Steals per game	8.4	7.5
Blocks	50	51
Blocks per game	3.1	3.2
Winning streak	3	-
Home win streak	1	-
Attendance	29660	48852
Home games-Avg/Game	8-3708	8-6107
Neutral site-Avg/Game	-	0-0

Team Results				
Date	Opponent		Score	Att.
01/04/2024	at Mississippi St.	W	71-66	4261
01/07/2024	Florida	W	63-57	4737
01/11/2024	at Kentucky	W	95-73	3339
01/14/2024	Missouri	L	63-65	2560
01/18/2024	Auburn	W	53-50	1848
01/21/2024	at Tennessee	L	64-73	9088
01/28/2024	at South Carolina	L	74-91	18000
02/01/2024	Ole Miss	L	61-67	2106
02/05/2024	Alabama	L	66-74	2057
02/08/2024	LSU	L	62-85	6354
02/11/2024	at Georgia	W	61-55	3187
02/15/2024	at Texas A&M	W	49-45	3067
02/18/2024	Tennessee	L	61-86	6259
02/25/2024	at Arkansas	W	62-53	3839
02/29/2024	at Missouri	W	68-61	4071
03/03/2024	Georgia	W	72-55	3739

 $\mathbb{V}$ 

## **STATISTICAL RANKINGS**

		NKING	
<u>Statistic</u>	VCAA D-1	SEC	Value
<u>Assist/Turnover Ratio (353 ranked)</u>	95	12	0.98
Assists Per Game (353 ranked)	146	12	14.0
Bench Points Per Game (353 ranked)	152	10	22.3
Blocks Per Game (352 ranked)	208	15	2.8
Field Goal Percentage (353 ranked)	46	7	46.9
Field Goal Percentage Defense (353 ranked)	27	7	32.7
Fouls Per Game (353 ranked)	46	6	14.8
Free Throw Attempts Per Game (353 ranked)	164	13	17.75
Free Throw Percentage (353 ranked)	104	7	73.2
Free Throws Made Per Game (353 ranked)	135	13	13.00
Rebound Margin (353 ranked)	27	8	12.8
Rebounds (Defensive) Per Game (353 ranked)	90	10	27.8
Rebounds (Offensive) Per Game (353 ranked)	23	6	17.0
Rebounds Per Game (349 ranked)	31	8	44.75
Scoring Defense (353 ranked)	11	4	47.0
Scoring Margin (349 ranked)	16	6	37.5
Scoring Offense (353 ranked)	31	8	84.5
Steals Per Game (353 ranked)	40	5	12.5
Three Point Attempts Per Game (353 ranked)	174	9	20.0
Three Point Percentage (353 ranked)	141	10	32.5
Three Point Percentage Defense (353 ranked)	65	3	24.7
Three Pointers Per Game (353 ranked)	148	9	6.5
Turnover Margin (353 ranked)	17	5	11.00
Turnovers Forced Per Game (353 ranked)	22	4	25.25
Turnovers Per Game (353 ranked)	67	8	14.3
Winning Percentage (317 ranked)	1	1	100.0

RANKINGS

	RANKINGS			
Individual	NCAA D-1	SEC	Value	
Mikayla Blakes				
Field Goal Attempts	93	10	58	
Field Goal Percentage	172	18	50.0	
Field Goals Made	53	11	29	
Free Throw Attempts	149	11	20	
Free Throw Percentage	208	12	80.0	
Points Scored	36	7	84	
Points Per Game	31	5	21.0	
Steals	131	11	10	
Steals Per Game	134	11	2.50	
Three Point Attempts	65	9	28	
Three Point Percentage	219	12	35.7	
Three Pointers Made	85	7	10	
Three Pointers Per Game	93	7	2.50	
Khamil Pierre				
Double Doubles	2	2	3	
Field Goal Attempts	108	12	57	
Field Goal Percentage	56	6	59.6	
Field Goals	20	5	34	
Points Scored	49	9	79	
Points Per Game	46	6	19.8	
Rebounds	41	8	42	
Defensive Rebounds Per Game	29	6	7.3	
Rebounds Per Game	41	8	10.5	
Steals	131	11	10	
Steals Per Game	134	11	2.50	
Madison Greene				
Steals	52	3	12	
Steals Per Game	38	2	3.00	
Leilani Kapinus				
Blocks Per Game	238	20	1.00	
Jordyn Oliver				
Assist/Turnover Ratio	83	7	2.60	
		-		

#### SEC PLAYER OF THE WEEK

SEC PLATER OF	
Week Player	Week Player
11-12 Raegen Beers, OU	
<b>SEC FRESHMAN</b>	NOF THE WEE
Week Player	Week Player
11-12 Clara Silva, UK	-
11-19 Mikayla Blakes, VU	
11-15 Mikayla Dlakes, VO	

## LEADERS & MISCELLANEOUS STATS

**Leading Scorer - Season** Mikayla Blakes - 21.0 ppg

**Leader in FG% - Season** Khamil Pierre - 59.6% (34-57)

Leader in FT% - Season Madison Greene - 1.000% (8-8)

Leader in 3-P FG% - Season Madison Greene - 50.0% (6-12)

**Leader in 3-P FGM - Season** Mikayla Blakes - 10 3PFGM

Leading Rebounder - Season Khamil Pierre - 10.5 rpg

Leader in Assists - Season Jordyn Oliver - 3.3 apg

Leader in Blocks - Season Leilani Kapinus - 0.8 bpg

**Leader in Steals - Season** Madison Greene - 3.0

**2O-Pt Scoring Games** Mikayla Blakes - 2 Khamil Pierre - 2

**30-Pt Scoring Games** 

Ind. High Points - Game Mikayla Blakes - 29 pts vs. Butler (11/17/24)

**Ind. High Rebounds - Game** Khamil Pierre - 14 reb vs. Lipscomb (11/4/24)

**Ind. High FTM - Game** Mikayla Blakes - 7 FTM vs. Butler (11/17/24)

**Ind. High 3-Pt FGM - Game** Madison Greene - 5 3PM at South Florida (11/14/24)

Ind. High Assists - Game 6 - Jordyn Oliver vs. Butler (11/17/24)

Ind. High Blocks - Game 2 - Kapinus/Makurat/Nwaba vs. Austin Peay (11/8/24)

Ind. High Steals - Game 5 - Madison Greene vs. Lipscomb (11/4/24)

Largest Margin of Victory 56 pts - 97-37 vs. Austin Peay (11/8/24)

#### Largest Halftime Lead 28 pts - 53-25 vs. Lipscomb (11/4/24)

GAME 5 • vs. HAMPTON

Largest Halftime Deficit

Largest Vandy Lead 56 pts - 93-37

vs. Austin Peay (11/8/24) Largest Vandy Deficit 4 pts - 4-0

vs. Austin Peay (11/8/24)

Longest Scoring Run 24-0 vs. Austin Peay (11/8/24)

Longest Opp. Scoring Run 10-0 - at South Florida (11/14/24)

Largest 1st Half Deficit in a Win 4 pts - 4-0 vs. Austin Peay (11/8/24) Largest 2nd Half Deficit in a Win

## **SCORING HIGH-LOW QUARTERS**

Most 1st Quarter Points Scored 31, vs. Lipscomb - 11.4.24

Most 1st Quarter Points Scored (SEC Games)

Fewest 1st Quarter Points Scored 17, vs. Butler - 11.17.24

Fewest 1st Quarter Points Scored (SEC Games)

Most 2nd Quarter Points Scored 28, vs. Austin Peay - 11.8.24

Most 2nd Quarter Points Scored (SEC Games)

Fewest 2nd Quarter Points Scored 15, at South Florida - 11.14.24

Fewest 2nd Quarter Points Scored (SEC Games)

Most 3rd Quarter Points Scored 28, vs. Lipscomb - 11.4.24

Most 3rd Quarter Points Scored (SEC Games)

Fewest 3rd Quarter Points Scored 20, at South Florida - 11.14.24

Fewest 3rd Quarter Points Scored (SEC Games)

Most 4th Quarter Points Scored 22, vs. Butler - 11.17.24

<u>Most 4th Quarter Points Scored (SEC Games)</u>

Fewest 4th Quarter Points Scored 8, at South Florida - 11.14.24

Fewest 4th Quarter Points Scored (SEC Games)

Most 1st Quarter Points Allowed 17, at South Florida - 11.14.24

Most 1st Quarter Points Allowed (SEC Games)

Fewest 1st Quarter Points Allowed 8, vs. Butler - 11.17.24

Fewest 1st Quarter Points Allowed (SEC Games)

Most 2nd Quarter Points Allowed 12, vs. Butler - 11.17.24

Most 2nd Quarter Points Allowed (SEC Games)

Fewest 2nd Quarter Points Allowed 9, at South Florida - 11.14.24

Fewest 2nd Quarter Points Allowed (SEC Games)

Most 3rd Quarter Points Allowed 16, vs. Butler - 11.17.24

Most 3rd Quarter Points Allowed (SEC Games)

Fewest 3rd Quarter Points Allowed 4, vs. Austin Peay - 11.8.24

Fewest 3rd Quarter Points Allowed (SEC Games)

Most 4th Quarter Points Allowed 16, vs. Butler - 11.17.24

Most 4th Quarter Points Allowed (SEC Games)

Fewest 4th Quarter Points Allowed 7, vs. Austin Peay - 11.8.24

Fewest 4th Quarter Points Allowed (SEC Games)

V

VANDERBILT WOMEN'S BASKETBALL GAME NOTES

## **DORE NOTES**

#### EXPERIENCED ROSTER

Vanderbilt is one of the most experienced teams in the SEC this season, as they have four players who have played in 90-plus games during their college career. That list includes Jordyn Oliver (114), Jane Nwaba (106), Sacha Washington (99), and Leilani KAPINUS (95). The Commodores are one of four SEC teams that have four or more players who have played in 90 more collegiate games.

#### WATCH OUT FOR WASHINGTON

Senior Sacha Washington was among 20 players named to the 2025 Cheryl Miller Award preseason watchlist, which goes to the nation's top small forward. Washington is the first Commodore to be considered for the Miller Award. The Lawrenceville, Georgia, native had a career year in 2023-24, as she averaged a personal-best 12.1 points and 7.9 rebounds per game. She shot 52.6 percent from the floor, had a team-best 44 blocks, and started in all 33 contests. The 6-2 forward scored double-digits in 18 games, which included a career-high 33 points against Louisiana Tech. She pulled down 10 or more rebounds in 10 contests and had nine double-doubles last season.

#### **MOORE PRODUCTION**

Senior Iyana Moore comes into Friday riding an nine-game double-digit scoring streak. The guard averaged a team-high 14.2 points per game a year ago. Her 17.6 points per game in SEC games ranked sixth in the conference last year. Her career-high 37-point performance at Kentucky was the most points scored by a player in an SEC contest last season.

## 2024-25 GAME-BY-GAME STARTERS

Team	G	G	G	F	F	Result
Lipscomb	Blakes	Moore	Nwaba	Oliver	Pierre	W, 102-50
Austin Peay	Blakes	Moore	Nwaba	Oliver	Pierre	Ŵ, 93-37
at South Florida	Blakes	Greene	Nwaba	Oliver	Pierre	W, 62-49
Butler	Blakes	Greene	Nwaba	Oliver	Pierre	W, 81-52
LINEUP RECORDS						
Blakes/Moore/Nwal	<u>ba/Oliver/Pier</u>	re				2-0
Blakes/Greene/Nwaba/Oliver/Pierre 2-0				2-0		

## **STAT SUPERLATIVES**

#### MOST GAMES PLAYED 117, JORDYN OLIVER\*

MOST GAMES PLAYED AT VANDY 99, SACHA WASHINGTON

MOST GAMES STARTED 94, LEILANI KAPINUS\*

MOST GAMES STARTED AT VANDY 76, SACHA WASHINGTON

#### MOST CONSECUTIVE GAMES PLAYED 37, AGA MAKURAT/KHAMIL PIERRE

MOST CONSECUTIVE GAMES STARTED 13, KHAMIL PIERRE

#### GAMES W/ DOUBLE-DIGIT POINTS

	2024-25	CAREER	
KHAMIL PIERRE	4	18	
MIKAYLA BLAKES	4	4	
MADISON GREENE	3	6	
IYANA MOORE	2	45	
LEILANI KAPINUS*		59	
SACHA WASHINGTON		50	
JANE NWABA*		36	
JORDYN OLIVER*		10	
JUSTINE PISSOTT*		8	
AGA MAKURAT		3	
JADA BROWN		2	

## GAMES W/ DOUBLE-DIGIT REBOUNDS

	2024-25	CAREER	
KHAMIL PIERRE	3	7	
SACHA WASHINGTON		27	
LEILANI KAPINUS*		14	
JANE NWABA*		14	
JORDYN OLIVER*		3	

#### DOUBLE-DOUBLES

2024-25	CAREER	
3	7	
	22	
	12	
	11	
	3	
	<u>2024-25</u> 3   	12

#### 20-POINT GAMES

	2024-25 (	CAREER	
KHAMIL PIERRE	2	3	
MIKAYLA BLAKES	2	2	
IYANA MOORE		13	
SACHA WASHINGTON		6	
LEILANI KAPINUS*		6	
JANE NWABA*		1	

#### 30-POINT GAMES

	2024-25 CAREER
IYANA MOORE	2
SACHA WASHINGTON	1

#### CURRENT DOUBLE-DIGIT SCORING STREAK 7, KHAMIL PIERRE

CONSECUTIVE GAMES W/ MADE 3-POINTER 4, MIKAYLA BLAKES

V

CONSECUTIVE GAMES W/ AN ASSIST 9, JORDYN OLIVER

CONSECUTIVE GAMES W/ A BLOCK

CONSECUTIVE GAMES W/ A STEAL 4, MIKAYLA BLAKES/MADISON GREENE

\* STARTED COLLEGIATE CAREER AT ANOTHER SCHOOL

#### VANDERBILT WOMEN'S BASKETBALL GAME NOTES

GAME 5 • vs. HAMPTON

## **DORE NOTES**

## ONE OF THE SEC'S BEST

Senior Sacha Washington, 2024-25 season, is one of two SEC players who have collected over 1,000 points, 700 rebounds, and 100 blocks in their career, joined by Ole Miss' Madison Scott. Washington became the 41st Commodore to score 1,000 career points during Vanderbilt's NCAA Tournament run last season. She comes into the year having amassed 1,008 points, 720 rebounds, 108 blocks, and 105 assists in 99 career games.

## A TANGIBLE IMPROVEMENT

 $\mathbb{V}$ 

Vanderbilt's 23 wins this season marks an 11-win improvement from last year's win total of 12. It was tied for the largest improvement in win total from year-toyear in program history, matching the 1983-84 team.

## SEC PROJECTIONS

Vanderbilt will be out to prove the preseason prognosticators wrong this year once again. The Commodores were selected to finish 10th in the SEC Preseason Media Poll and 12th in the SEC Coaches Poll. Vandy has finished better than projected in the preseason polls each year under head coach Shea Ralph. Last season, the Dores were picked to finish 13th in the preseason coaches poll and 14th in the preseason media poll, then went 9-7 in SEC games last season to finish in sixth place.



## **RECORDS AT A GLANCE**

## Points

Game .	1.	41 • Ciaja Harbison vs. Texas A&M, 1.29.23
		41 • Chantelle Anderson at Mississippi State, 2.8.01
	6.	37 • Iyana Moore at Kentucky, 1.11.24
	9.	35 • Five Times, Last: Chantelle Anderson at Tenn., 2.27.03
	2024-25	29 • Mikayla Blakes vs. Butler, 11.17.24
Season	1.	855 • Wendy Scholtens, 1989-90
	10.	612 • Sheri Sam, 1995-96
	2024-25	85 • Mikayla Blakes
Career	1.	2,604 • Chantelle Anderson, 2000-03
	10.	1,618 • Jasmine Lister, 2011-14
	Active	1,008 • Sacha Washington, 2022-present

## **Field Goals Made**

1.	19 • Chantelle Anderson at Portland State, 12.23.00
9.	15 • 8 Times, Last: Sacha Washington vs. La. Tech, 12.3.23
2024-25	12 • Khamil Pierre vs. Lipscomb, 11.4.24
1.	309 • Wendy Scholtens, 1989-90
10.	241 • Aljeanette Bramlett, 1981-82
2024-25	34 • Khamil Pierre
1.	1,020 • Chantelle Anderson, 2000-03
10.	625 • Sheri Sam, 1992-96
Active	403 • Sacha Washington, 2022-present
	9. 2024-25 1. 10. 2024-25 1. 10.

## **Field Goals Attempted**

	FIEIG	900	als Attempted	Game
	Game	1.	31 • Eva Lemeh at Georgia, 2.16.81	Game
		10.	24 • Christina Foggie vs. Georgia, 1.26.12	
		2024-25	18 • Mikayla Blakes vs. Butler, 11.17.24	Seaso
	Season	1.	571 • Barbara Brackman, 1981-82	Seaso
		10.	463 • Donna Atkinson, 1983-84	
		2024-25	58 • Mikayla Blakes	Caraa
	Career	1.	1,655 • Wendy Scholtens, 1988-91	Caree
		10.	1,301 • Carla Thomas, 2004-2007	
		Active	824 • Sacha Washington, 2022-present	

## **Field Goal Percentage**

Game	1.	1.000 • 4 Times, Last: Hannah Tuomi, 10-10 vs. UF, 2.24.10			
(Min. 10 FGM)	9.	.917 • 3 Times, Last: Ashley Earley, 11-12 at Tenn., 2.13.05			
	2024-25	5 .706 (12-17) • Khamil Pierre vs. Lipscomb, 11.4.24			
Season	1.	.723 (292-404) • Chantelle Anderson, 2000-01			
(Min. 150 FGM)	10.	.602 (103-171) • Nicole Jules, 2005-06			
	2024-25	5 .596 (34-57) • Khamil Pierre			
Career	1.	.651 (1,020-1,568) • Chantelle Anderson, 2000-03			
(Min. 400 FGM)	10.	.543 (706-1,301) • Carla Thomas, 2004-07			
	Active	.487 (403-824) • Sacha Washington, 2022-present			
3-Pointers Made					
3-P0	πτε	ers made			

Game	1.	9 • Iyana Moore, vs. Alabama State, 12.28.21
	5.	7 • 11 Times, Last: Marnelle Garraud at Arkansas, 1.16.23
	2024-25	5 • Madison Greene at South Florida, 11.14.24
Season	1.	95 • Caroline Williams, 2005-06
	10.	80 • Christina Wirth, 2008-09
	2024-25	10 • Mikayla Blakes
Career	1.	276 • Christina Foggie, 2011-14
	10.	171 • Rhonda Blades, 1992-95
	Active	139 • Iyana Moore, 2022-present

### **3-Pointers Attempted**

V

Game	1.	17 • Christina Foggie vs. Virginia, 11.23.12	As
		17 • Christina Foggie vs. Maryland, 3.28.09	Game
	10.	13 • 12 Times, Last: Marnelle Garraud, vs. Georgia, 2.5.23	
	2024-25	9 • Mikayla Blakes vs. Butler, 11.17.24	
Season	1.	225 • Merideth Marsh, 2009-10	Season
	10.	241 • Aljeanette Bramlett, 1981-82	
	2024-25	28 • Mikayla Blakes	
Career	1.	735 • Christina Foggie, 2011-14	Career
	10.	456 • Michelle Palmisano, 1995-97	
	Active	387 • Iyana Moore, 2022-present	

# **3-Point Percentage**

3-201		Percentage
Game	1.	1.000 • Seven Times, Last: Erin Whalen (5-5) at Ala. 1.21.18
(Min. 5 3PM)	2024-25	.625 (5-8) • Madison Greene at South Florida, 11.14.24
Season	1.	.505 (48-95) • Caroline Williams, 2004-05
(Min. 40 3PA)	10.	.446 (37-83) • Christa Reed, 2016-17
	2024-25	.500 (6-12) • Madison Greene
Career	1.	.465 (238-512) • Caroline Williams, 2004-07
(Min. 100 3PM)	10.	.394 (145-368) • Donna Harris, 1990-94
	Active	.359 (139-387) • Iyana Moore, 2022-present
Free 1	Γhr	ows Made
Game	1.	18 • Ashley McElhiney vs. LSU, 2.15.01
		18 • Wendy Scholtens at Tenn. Tech, 1.11.89
	6.	14 • 5 Times, Last: Chantelle Anderson vs. North Carolina, 3.23.02
	2024-25	7 • Mikayla Blakes vs. Butler, 11.17.24
Season	2024-25 1.	7 • Mikayla Blakes vs. Butler, 11.17.24 236 • Wendy Scholtens, 1989-90
Season		2
Season	1.	236 • Wendy Scholtens, 1989-90
Season	1. 10.	236 • Wendy Scholtens, 1989-90 133 • Tiffany Clarke, 2012-13
Season Career	1. 10.	236 • Wendy Scholtens, 1989-90 133 • Tiffany Clarke, 2012-13 133 • Harriet Brumfield, 1981-82
	1. 10. 2024-25	236 • Wendy Scholtens, 1989-90 133 • Tiffany Clarke, 2012-13 133 • Harriet Brumfield, 1981-82 16 • Mikayla Blakes
	1. 10. 2024-25 1.	236 • Wendy Scholtens, 1989-90 133 • Tiffany Clarke, 2012-13 133 • Harriet Brumfield, 1981-82 <i>16 • Mikayla Blakes</i> 681 • Wendy Scholtens, 1988-91
Career	1. 10. 2024-25 1. 10. Active	236 • Wendy Scholtens, 1989-90 133 • Tiffany Clarke, 2012-13 133 • Harriet Brumfield, 1981-82 16 • Mikayla Blakes 681 • Wendy Scholtens, 1988-91 298 • Ashley McElhiney, 2000-03 202 • Sacha Washington, 2022-present
Career	1. 10. 2024-25 1. 10. Active	236 • Wendy Scholtens, 1989-90 133 • Tiffany Clarke, 2012-13 133 • Harriet Brumfield, 1981-82 <i>16 • Mikayla Blakes</i> 681 • Wendy Scholtens, 1988-91 298 • Ashley McElhiney, 2000-03
Career	1. 10. 2024-25 1. 10. Active	236 • Wendy Scholtens, 1989-90 133 • Tiffany Clarke, 2012-13 133 • Harriet Brumfield, 1981-82 16 • Mikayla Blakes 681 • Wendy Scholtens, 1988-91 298 • Ashley McElhiney, 2000-03 202 • Sacha Washington, 2022-present DWS Attempted
Career	1. 10. 2024-25 1. 10. Active <b>Chre</b> 1. 6.	236 • Wendy Scholtens, 1989-90 133 • Tiffany Clarke, 2012-13 133 • Harriet Brumfield, 1981-82 16 • Mikayla Blakes 681 • Wendy Scholtens, 1988-91 298 • Ashley McElhiney, 2000-03 202 • Sacha Washington, 2022-present <b>DWS Attempted</b> 19 • Ashley McElhiney vs. LSU, 2.15.01
Career	1. 10. 2024-25 1. 10. Active <b>Chre</b> 1. 6.	236 • Wendy Scholtens, 1989-90 133 • Tiffany Clarke, 2012-13 133 • Harriet Brumfield, 1981-82 16 • Mikayla Blakes 681 • Wendy Scholtens, 1988-91 298 • Ashley McElhiney, 2000-03 202 • Sacha Washington, 2022-present <b>DWS Attempted</b> 19 • Ashley McElhiney vs. LSU, 2.15.01 16 • 6 Times, Last: Sacha Washington vs. Fairfield, 11.12.23

:	Season	1.	264 • Wendy Scholtens, 1989-90
		10.	190 • Christina Foggie, 2013-14
		2024-25	20 • Mikayla Blakes
	Career	1.	785 • Wendy Scholtens, 1988-91
		10.	413 • Dee Davis, 2004-07
		Active	316 • Sacha Washington, 2022-present

#### **Free Throw Percentage**

Game	1.	1.000 • 19 Times, Last: Iyana Moore (10-10) vs Ga., 3.3.24
(Min. 10 FTM)	2024-25	1.000 (6-6) • Madison Greene vs. Austin Peay, 11.8.24
Season	1.	.938 (61-65) • Christa Reed, 2017-18
	10.	.870 (47-54) • Bella LaChance, 2022-23
	2024-25	1.000 (8-8) • Madison Greene
Career	1.	.868 (681-785) • Wendy Scholtens, 1988-91
(Min. 169 FTM)	5.	.817 (179-219) • Iyana Moore, 2022-present
	10.	.789 (195-247) • Julie Powell, 1991-94
	Active	.811 (185-228) • Iyana Moore, 2022-present
Debe		

# Game 1. 22.

Game	1.	22 • Wendy Scholtens vs. Lipscomb, 1.9.90
		22 • Wendy Scholtens vs. Wright State, 12.9.89
		22 • Barbara Brackman vs. Union, 1.4.83
	10.	19 • 6 Times, Last: Jennifer Holmes vs. Florida, 2.25.99
	2024-25	14 • Khamil Pierre vs. Lipscomb, 11.4.24
Season	1.	389 • Wendy Scholtens, 1989-90
	10.	283 • Barbara Brackman, 1981-82
	2024-25	42 • Khamil Pierre
Career	1.	1,272 • Wendy Scholtens, 1988-91
	10.	822 • Chantelle Anderson, 2000-03
	Active	720 • Sacha Washington, 2022-present

## Assists

9919	LS	
	1.	17 • Ashley McElhiney at Louisville, 1.2.03
	7.	13 • 5 Times, Last: Jasmine Lister vs. Tenn., 2.9.12
	2024-25	6 • Jordyn Oliver vs. Butler, 11.17.24
n	1.	262 • Cathy Bender, 1981-82
	10.	168 • Jasmine Lister, 2012-13
	2024-25	13 • Jordyn Oliver
r	1.	730 • Dee Davis, 2004-07
	10.	438 • Jordyn Cambridge, 2018-24
	Active	184 • Iyana Moore, 2022-present

#### Steals

Game	1.	11 • Eva Lemeh vs. Murray State, 12.14.80
	6.	8 • 7 Times, Last: Jordyn Cambridge vs. Radford, 12.31.23
	2024-25	6 • Madison Greene vs. Lipscomb, 11.4.24
Season	1.	129 • Jordyn Cambridge, 2021-22
	10.	87 • Karen Booker, 1989-90
		87 • Jade Huntington, 1989-90
	2024-25	12 • Madison Greene
Career	1.	351 • Jordyn Cambridge, 2018-24
	10.	221 • Jennifer Risper, 2006-09
	Active	103 • Sacha Washington, 2022-present

#### **Blocked Shots**

Game	1.	10 • Angela Gorsica vs. Wingate, 12.28.95
		10 • Heidi Gillingham vs. Middle Tennessee, 1.30.92
	4.	8 • 15 Times, Last: Angela Gorsica vs. DePaul, 2.19.97
	2024-25	2 • L. Kapinus/A. Makurat/J. Nwaba vs. Austin Peay, 11.8.24
Season	1.	309 • Wendy Scholtens, 1989-90
	10.	241 • Aljeanette Bramlett, 1981-82
	2024-25	3 • Leliani Kapnus/Aga Makurat
Career	1.	413 • Heidi Gillingham, 1991-94
	10.	112 • Harriet Brumfield, 1982-85
	Active	108 • Sacha Washinaton, 2022-present

#### **Points Per Game**

Season	1.	25.2 (855) • Wendy Scholtens, 1989-90
	10.	19.7 (671) • Harriet Brumfield, 1981-82
	2024-25	5 21.0 (84) • Mikayla Blakes
Career	1.	21.3 (122) • Wendy Scholtens, 1988-91
(Min. 100 GP)	10.	12.8 (119) • Karen Booker, 1984-87
	Active	13.3 (71) • Iyana Moore, 2022-present
-	_	

#### Games Played Career 1. 137 • Jessica Mo

eer	1.	137 • Jessica Mooney, 2007-10	
		137 • Chantelle Anderson, 2000-03	
	10.	132 • Six times, Last: Tiffany Clarke, 2010-13	
	Active	99 • Sacha Washington, 2022-present	
· · · · · ·		Diamad	

### **Minutes Played**

Game	1.	50 • Karen McGinn vs. Auburn, 12.13.78
		50 • Ann Morrow vs. Auburn, 12.13.78
	9.	46 • Chavonne Hammond vs. Kansas, 3.18.00
		46 • Ashley Smith vs. George Washington, 12.22.98
	2024-25	37 • Madison Greene at South Florida, 11.14.24
Season	1.	1,298 • Ashley McElhiney, 2001-02
	10.	1,179 • Zuzi Klimesova, 2000-01
	2024-25	116 • Madison Greene
	1.	4,626 • Jasmine Lister, 2011-14
	10.	3,779 • Christina Werth, 2006-09
	Active	2,465 • Sacha Washington, 2022-present

 $\mathbb{V}$ 

## THE LAST TIME WHEN...

#### SCORING

Less than 40 pts	31 • East Tennessee St. • Johnson City, Tenn. • 12.01.22
40-49 pts	49 • Texas A&M • College Station, Texas • 02.15.24
Less than 50 pts & Won	49 • Texas A&M • College Station, Texas • 02.15.24
90-99 pts	93 • Austin Peay • Nashville, Tenn. • 11.08.24
100+ pts (regulation)	102 • Lipscomb • Memorial Gym • 11.4.24
100+ pts	102 • Lipscomb • Memorial Gym • 11.4.24

#### **OPPONENT SCORING**

Less than 40 pts	37 • Austin Peay • Nashville, Tenn. • 11.08.24
40-49 pts	49 • South Florida • Tampa, Fla. • 11.14.24
Less than 50 pts & Won	44 • East Tennessee St. • Johnson City, Tenn. • 12.01.22
90-99 pts	91 • South Carolina • Columbia, S.C. • 01.28.24
100+ pts (regulation)	106 • South Carolina • Nashville, Tenn. • 01.14.21
100+ pts	106 • South Carolina • Nashville, Tenn. • 01.14.21

#### FIELD GOAL PERCENTAGE

20.0%-29.9%	27.9% (19-68) • Florida • Gainesville, Fla. • 1.22.23
30.0%-39.9%	38.2% (26-68) • South Florida • Tampa, Fla. • 11.14.24
30.0%-39.9% & Won	38.2% (26-68) • South Florida • Tampa, Fla. • 11.14.24
50.0%-59.9%	50.9% (29-57) • Butler • Nashville, Tenn. • 11.17.24
60.0% or higher	69.2% (36-52) • Air Force • Nashville, Tenn. • 11.30.15

#### **OPPONENT FIELD GOAL PERCENTAGE**

20.0%-29.9%	28.8% (15-52) • Austin Peay • Nashville, Tenn. • 11.8.24
20.0%-29.9% & won	27.4% (17-62) • East Tenn. St. • Johnson City, Tenn. • 12.1.22
30.0%-39.9%	38.3% (18-47) • Butler • Nashville, Tenn. • 11.17.24
30.0%-39.9% & won	39.0% (23-59) • NC State • Raleigh, N.C. • 11.29.23
50.0%-59.9%	52.5% (31-59) • Tennessee • Nashville, Tenn. • 2.18.24
60.0% or higher	66.7% (28-42) • Georgia • Nashville, Tenn. • 2.5.23

#### FREE THROW PERCENTAGE

Less than 50.0%	37.5% (3-8) • South Florida • Tampa, Fla. • 11.14.24
90.0%-99.9%	92.3% (12-13) • South Carolina • Columbia, S.C. • 1.28.24
1.000%	10-10 • Mississippi St. • Starkville, Miss. • 1.4.24
1.000% w/ 10 or more	makes 10-10 • Mississippi St. • Starkville, Miss. • 1.4.24

#### OPPONENT FREE THROW PERCENTAGE

Less than 50.0%	28.6% (4-14) • Austin Peay • Nashville, Tenn. • 11.08.24
90.0%-99.9%	91.3% (21-23) • Kansas • Lawrence, Kan. • 12.2.24
1.000%	3-3 • South Florida • Tampa, Fla. • 11.14.24
1.000% w/ 10 or more makes	12-12 • Texas A&M • College Station, Texas • 2.10.22

#### BASKETS MADE

40+ field goals made	43 • Lipscomb • Memorial Gym • 11.4.24
10-14 3-point field goals ma	de 10 • Radford • Nashville, Tenn. • 12.31.23
15+ 3-point field goals made	e 17 • Alabama State • Nashville, Tenn. • 12.28.21
Did not make a 3-pointer	0-9 • Butler • Indianapolis • 12.7.23
Made 20+ free throws	23 (23-30) • Austin Peay • Nashville, Tenn. • 11.08.24
Made less than five free thre	ows 3 (3-8) • South Florida • Tampa, Fla. • 11.14.24
Made 5-10 free throws	8 (8-11) • Tennessee • Nashville, Tenn. • 2.18.24

#### **OPPONENT BASKETS MADE**

40+ field goals made	42 • South Carolina • Nashville, Tenn. • 1.14.21
10-14 3-point field goals made	12 • Western Kentucky • Nashville, Tenn. • 11.16.23
15+ 3-point field goals made	16 • Alabama • Tuscaloosa, Ala. • 2.16.23
Did not make a 3-pointer	0-8 • Ole Miss • Nashville, Tenn. • 2.20.22
Made 20+ free throws	20 (20-24) • Ole Miss • Nashville, Tenn. • 2.1.24
Made less than five free throws	3 (3-3) • South Florida • Tampa, Fla. • 11.14.24
Made 5-10 free throws	8 (8-11) • Butler • Nashville, Tenn. • 11.17.24

#### REBOUNDS

10–20 rebounds	20 • Georgia • Nashville, Tenn. • 2.5.23
50+ rebounds	55 • Austin Peay • Nashville, Tenn. • 11.08.24
20+ rebound margin	+27 • Austin Peay • Nashville, Tenn. • 11.08.24

#### **OPPONENT REBOUNDS**

V

20-30 rebounds	25 • Butler • Nashville, Tenn. • 11.17.24
50+ rebounds	50 • NC State • Raleigh, N.C. • 11.29.23
20+ rebound margin	+22 • LSU • Nashville, Tenn. • 2.8.24

STEALS	
0-5 steals	3 • South Carolina • Columbia, S.C. • 1.28.24
10-15 steals	10 • Austin Peay • Nashville, Tenn. • 11.08.24
16-19 steals	17 • Butler • Nashville, Tenn. • 11.17.24
20+ steals	25 • UCLA • Boston, Mass. • 11.26.95

#### OPPONENT STEALS

0-5 steals	5 • South Florida • Tampa, Fla. • 11.14.24
10-15 steals	12 • Butler • Nashville, Tenn. • 11.17.24
15-19 steals	17 • Florida • Nashville, Tenn. • 1.7.24
20+ steals	22 • UCLA • Boston, Mass. • 11.26.95

#### ASSISTS

0-9 assists	6 • South Florida • Tampa, Fla. • 11.14.24
15-19 assists	18 • Butler • Nashville, Tenn. • 11.17.24
20-25 assists	22 • Radford • Nashville • 12.31.23
25-30 assists	29 • Kentucky • Lexington, Ky. • 1.11.24

#### **OPPONENT ASSISTS**

0-9 assists	6 • Austin Peay • Nashville, Tenn. • 11.08.24
15-19 assists	13 • South Florida • Tampa, Fla. • 11.14.24
20-25 assists	20 • South Carolina • Columbia, S.C. • 1.28.24

#### TURNOVERS

5-10 turnovers	8 • Tennessee • Nashville, Tenn. • 2.18.24
20-24 turnovers	21 • Butler • Nashville, Tenn. • 11.17.24
25-29 turnovers	25 • Florida • Nashville, Tenn. • 1.7.24
30-40 turnovers	37 • UCLA • Boston, Mass. • 11.26.95

#### **OPPONENT TURNOVERS**

5-10 turnovers	6 • South Carolina • Columbia, S.C. • 1.28.24
20-24 turnovers	23 • South Florida • Tampa, Fla. • 11.14.24
25-29 turnovers	25 • Austin Peay • Nashville, Tenn. • 11.08.24
30-40 turnovers	30 • Butler • Nashville, Tenn. • 11.17.24

#### **BLOCKED SHOTS**

O Blocks	0 • South Florida • Tampa, Fla. • 11.14.24
5-9 blocked shots	8 • Austin Peay • Nashville, Tenn. • 11.08.24

#### OPPONENT BLOCKED SHOTS

O Blocks	O • Butler • Nashville, Tenn. • 11.17.2			
5-9 blocked shots	8 • South Florida • Tampa, Fla. • 11.14.24			
10+ blocked shots	14 • South Carolina • Nashville, Tenn. • 1.19.23			

#### MARGIN OF VICTORY

Triple-overtime win	NEVER OCCURRED
Double-overtime win	at Florida (106-98) • Gainesville, Fla. • 2.6.11
Single-overtime win	vs. Lipscomb (72-71) • Nashville, Tenn. • 12.18.22
	56 • Austin Peay (93-37) • Nashville, Tenn. • 11.08.24
Back-to-back 50+ points	52 • Lipscomb (102-50) • Memorial Gym • 11.04.24
50+ points	56 • Austin Peay (93-37) • Nashville, Tenn. • 11.08.24
40-49 points	46 • Alabama State • Nashville, Tenn. • 11.20.23
30-39 points	32 • FDU (73-41) • Nashville, Tenn. • 12.29.23
	56 • Austin Peay (93-37) • Nashville, Tenn. • 11.08.24
Back-to-back 20+ points	52 • Lipscomb (102-50) • Memorial Gym • 11.04.24
20-30 points	29 • Butler • Nashville, Tenn. • 11.17.24
2 points	vs. UT Martin (70-68) • Martin, Tenn. • 11.9.23
1 point	vs. Lipscomb (72-71) • Nashville, Tenn. • 12.18.22

#### **OPPONENT MARGIN OF VICTORY**

1 point	vs. Florida (53-52) • Greenville, S.C. • 3.3.22
2 points	vs. Missouri (65-63) • Nashville, Tenn. • 1.14.24
20-30 points	25 • Tennessee • Nashville, Tenn. • 2.18.24
Back-to-back 20+ points	25 • LSU (88-63) • Baton Rouge, La. • 1.1.23
	21 • Ole Miss (74-53) • Oxford, Miss. • 1.5.23
30–39 points	37 • Alabama (98-61) • Tuscaloosa, Ala. • 1.26.20
40-49 points	48 • South Carolina (96-48) • Nashville, Tenn. • 1.19.23
50+ points	55 • South Carolina () • Columbia, S.C. • 01.24.22
Single-overtime win	Alabama (77-71) • Nashville, Tenn. • 2.6.22
Double-overtime win	Auburn (96-93) • Auburn, Ala. • 1.20.90
Triple-overtime win	NEVER OCCURRED

 $\mathbb{V}$ 

## LAST TIME...

A DORE SCORED 30 OR MORE PTS Ivana Moore • 37 Pts at Kentucky • 111 24

AN OPP. SCORED 30 OR MORE PTS Aliyah Matharu, Florida • 35 Pts • 3.7.24

A DORE COLLECTED 15 OR MORE REBS Sacha Washington • 15 Reb vs. Columbia • 3.20.24

AN OPP. COLLECTED 15 OR MORE REBS Angel Reese, LSU • 16 Reb • 2.8.24

A DORE COLLECTED 10 OR MORE AST Jordyn Cambridge • 12 Ast at Kentucky • 1.11.24

AN OPP. COLLECTED 10 OR MORE AST Alexis Morris, LSU • 12 Ast • 1.1.23

A DORE HAD FIVE OR MORE STL Madison Greene • 6 Stl vs. Lipscomb • 11.4.24

AN OPP. COLLECTED FIVE OR MORE STL Mama Dembele, Missouri • 5 Stl • 2.29.24

A DORE HAD FIVE OR MORE BLK Sacha Washington • 6 Blk vs. Dayton • 12.20.23

AN OPP. COLLECTED FIVE OR MORE BLK L'or Mputu, South Florida • 6 Blk • 11 .14.24

A DORE MADE 10 OR MORE FG Khamil Pierre • 12 FGM vs. Lipscomb • 11.4.24

AN OPP. MADE 10 OR MORE FG Alivah Matharu, Florida • 14 FGM • 3.7.24

A DORE ATTEMPTED 20 OR MORE FG Jordyn Cambridge • 20 FGA vs. Tennessee • 2.18.24

AN OPP. ATTEMPTED 20 OR MORE FG Aliyah Matharu, Florida • 25 FGA • 3.7.24

A DORE MADE 10 OR MORE FREE THROWS Iyana Moore • 11 FTM vs. Georgia • 3.3.24

AN OPP. MADE 10 OR MORE FREE THROWS Diamond Battles, Georgia • 10 FTM • 2.5.23

A DORE MADE 5 OR MORE 3-PT FG Madison Greene • 5 3PT FGM at South Florida • 11.17.14

AN OPP. MADE 5 OR MORE 3-PT FG Caroline Strande, Butler • 6 3PT FGM • 11.17.24

VANDY HAD 5 OR PLAYERS IN DBL FIGURES Five Players • vs. Kennesaw State • 11.6.23

AN OPP. HAD 5 OR PLAYERS IN DBL FIGURES LSU • Five Players • 2.8.24

VANDY PLAYER HAD A DOUBLE-DOUBLE Khamil Pierre • 17 pt/10 reb vs. South Florida • 11.14.24

AN OPP. HAD A DOUBLE-DOUBLE Javyn Nicholson, Georgia • 15 pts, 11 reb • 2.11.24

VANDY HAD 2 PLAYERS POST A DBL-DBL vs. Florida • 3.7.24 Khamil Pierre • 16 pts, 15 reb

Sacha Washington • 10 pts, 11 reb AN OPP. HAD 2 PLAYERS POST A DBL-DBL

LSU • 2.8.24 Angel Reese • 15 pts, 16 reb Aneesha Morrow • 13 pts, 10 reb

VANDY HAD 3 PLAYERS POST A DBL-DBL

vs. Western Kentucky • 11.15.23 Sacha Washington • 18 pts, 10 reb Jordyn Oliver • 15 pts, 10 reb Jordyn Cambridge • 11 pts, 13 reb

V

VANDY PLAYER HAD A TRIPLE-DOUBLE Jordyn Cambridge • vs. Texas A&M • 3.2.23 15 reb, 13 pts, 10 ast

ALL VANDY PLAYERS THAT PLAYED SCORED 10 players vs. Lipscomb • 11.4.24

**RECORD WHEN...** 

VANDERBILT WOMEN'S BASKETBALL GAME NOTES

GAME 5 • vs. HAMPTON

2024-25 OVERALL	4-0
AT HOME	3-0
ON THE ROAD	1-0
NEUTRAL GAMES	0-0
IN OVERTIME	0-0
IN DOUBLE OVERTIME	0-0
AFTER A WIN	3-0
AFTER A LOSS	0-0
	4-0
	-0 0-0
	0-0
LEADING AFTER 1ST QUARTER	4-0
TRAILING AFTER 1ST QUARTER	0-0
TIED SCORE AFTER 1ST QUARTER	0-0
OUTSCORING OPP. IN 2ND HALF	4-0
OUTSCORED BY OPP. IN 2ND HALF	0-0
SCORING SAME PTS IN 2ND HALF	0-0
LEADING WITH 5 MIN. REMAINING	4-0
TRAILING WITH 5 MIN. REMAINING	0-0
TIED WITH 5 MIN. REMAINING	0-0
SCORING FEWER THAN 50 POINTS	0-0
SCORING 50-59 POINTS	0-0
SCORING 60-69 POINTS	1-0
SCORING 70-79 POINTS	0-0
SCORING 80-89 POINTS	1-0
SCORING 90-99 POINTS	1-0
SCORING 100+ POINTS	1-O
	<u> </u>
ALLOWING 39-OR-FEWER POINTS	
ALLOWING 40-49 POINTS	1-0
ALLOWING 50-59 POINTS	2-0
ALLOWING 60-69 POINTS	0-0
ALLOWING 70-79 POINTS	0-0
ALLOWING 80-89 POINTS	0-0
ALLOWING 90-OR-MORE POINTS	0-0
GAME DECIDED BY 1-POINT	0-0
GAME DECIDED BY 2-3 POINTS	0-0
GAME DECIDED BY 4-5 POINTS	0-0
GAME DECIDED BY 6-9 POINTS	0-0
GAME DECIDED BY 10-19 POINTS	1-O
GAME DECIDED BY 20-29 POINTS	1-0
GAME DECIDED BY 30+ POINTS	2-0
HIGHER FIELD GOAL PERCENTAGE	4-0
LOWER FIELD GOAL PERCENTAGE	0-0
SAME FIELD GOAL PERCENTAGE	0-0
SHOOTING LESS THAN 30%	0-0
SHOOTING 30-39%	1-0
SHOOTING 40-49%	1-0
SHOOTING 50+%	2-0
OPP. SHOOTING LESS 30%	2-0
OPP. SHOOTING 20-39%	2-0
OPP. SHOOTING 40-49%	0-0
OPP. SHOOTING 50+%	0-0
MORE MADE 3-PT THAN OPP.	2-0
FEWER MADE 3-PT THAN OPP.	1-0
SAME 3-PT MAKES AS OPP.	1-0
MAKING FEWER THAN FIVE 3-PT FG	0-0
MAKING BETWEEN 5-9 3-PT FG	4-0
MAKING 10+ 3-PT FG	0-0
ALLOWING FEWER THAN 5 3-PT FG	3-0
ALLOWING BETWEEN 5-9 3-PT FG	1-O
ALLOWING 10+ 3-PT FG	0-0
MAKING MORE FREE THROWS	3-0
MAKING FEWER FREE THROWS	0-0
MAKING SAME FREE THROWS	1-0
MAKING FEWER THEN 10 FREE THROWS	1-0
MAKING 10-19 FREE THROWS	2-0
MAKING 20+ FREE THROWS	<u> </u>

4.0		
4-0	OPP. MAKES 0-10 FREE THROWS	2-0
3-0	OPP. MAKES 10-19 FREE THROWS	2-0
1-0	OPP. MAKES 20+ FREE THROWS	0-0
0-0	OUTREBOUNDING OPP.	3-0
0-0	OUTREBOUNDED BY OPP.	1-O
0-0	SAME TOTAL OF REBOUNDS	0-0
3-0	FEWER THAN 10 ASSISTS	1-O
0-0	10-19 ASSISTS	3-0
4-0	20+ ASSISTS	0-0
0-0	NO BLOCKS	0-0
0-0	1-4 BLOCKS	2-0
4-0	5+ BLOCKS	2-0
0-0	COMMITTING FEWER TURNOVERS	4-0
0-0	COMMITTING MORE TURNOVERS	0-0
4-0	COMMITTING SAME TURNOVERS	0-0
0-0	FORCING FEWER THAN 10 TURNOVERS	0-0
0-0	FORCING 10-19 TURNOVERS	0-0
4-0	FORCING 20+ TURNOVERS	4-0
0-0	IN DAY GAMES	2-0
0-0	IN NIGHT GAMES	2-0
0-0	ON SUNDAY	1-O
0-0	ON MONDAY	1-O
1-0	ON TUESDAY	0-0
0-0	ON WEDNESDAY	0-0
1-0	ON THURSDAY	1-O
1-0	ON FRIDAY	1-O
1-0	ON SATURDAY	0-0
1-0	IN NOVEMBER	4-0
1-0	IN DECEMBER	0-0
2-0	IN JANUARY	0-0
0-0	IN FEBRUARY	0-0
0-0	IN MARCH	0-0
0-0	VS. SEC	0-0
0-0	VS. SEC AT MEMORIAL GYM	0-0
0-0	VS. SEC ON THE ROAD	0-0
0-0	VS. RANKED OPPONENTS	0-0
0-0	WINNING THE OPENING TIP	3-0
0-0	LOSING THE OPENING TIP	<u>1-0</u>
1-0	WEARING WHITE	2-0
1-0	WEARING GOLD	1-O
2-0	WEARING BLACK	1-O
4-0	WEARING GRAY	0-0
0-0	WEARING PLAY4KAY JERSEY	0-0
0-0		

V

## 2024-25 GAME LEADERS

OPPONENT	DATE	SCORE	W/L	POINTS	REBOUNDS	ASSISTS	STEALS	BLOCKS
Lipscomb	11-04-24	102-50	W	Pierre (25)	Pierre (14)	Blakes (5)	Greene (6)	Mitchell (1)
Austin Peay	11-08-24	93-37	W	Blakes/Moore (16)	Pierre (10)	Greene/Moore (3)	Blakes (3)	Kapinus/Makurat/Nwaba (2)
at South Florida	11-14-24	62-49	W	Pierre (17)	Pierre (10)	Oliver (3)	Blakes/Oliver (2)	
Butler	11-17-24	81-52	W	Blakes (29)	Pierre (8)	Oliver (6)	Pierre (4)	Kapinus/Nwaba (1)
Hampton	11-20-24							
Samford	11-22-24							
vs. Arizona	11-26-24							
vs. Cal/Mich. State	11-27-24							
Appalachian State	12-01-24							
at Miami (Fla.)	12-04-24							
Evansville	12-14-24							
at Dayton	12-19-24							
West Georgia	12-21-24							
Alabama A&M	12-29-24							
Georgia	01-02-25							
Kentucky	01-05-25							
at Ole Miss	01-09-25							
at LSU	01-13-25							
Tennessee	01-19-25							
Arkansas	01-23-25							
at Alabama	01-26-25							
at Florida	01-30-25							
Ole Miss	02-02-25							
at Texas	02-06-25							
Mississippi State	02-13-25							
at Auburn	02-16-25							
at Oklahoma	02-20-25							
South Carolina	02-23-25							
Texas A&M	02-27-25							
at Missouri	03-02-25							

POINTS		REBOUNDS		ASSISTS		STEALS		BLOCKS	
Mikayla Blakes	2 (2-0)	Khamil Pierre	4 (4-0)	Jordyn Oliver	2 (2-0)	Mikayla Blakes	2 (2-0)	Lelilani Kapinus	2 (2-0)
Khamil Pierre	2 (2-0)			Mikayla Blakes	1 (1-0)	Madison Greene	1 (1-0)	Jane Nwaba	2 (2-0)
Iyana Moore	1 (1-0)			Madison Greene	1 (1-0)	Jordyn Oliver	1 (1-0)	Aiyana Mitchell	1 (1-0)
				Iyana Moore	1 (1-0)	Khamil Pierre	1 (1-0)	Aga Makurat	1 (1-0)

## 2024-25 GAME HIGHS & LOWS

Points	102	vs. Lipscomb (11/4/24)
FG Made	43	vs. Lipscomb (11/4/24)
FG Attempts	81	vs. Lipscomb (11/4/24)
3-Pt FG Made	8	vs. Butler (11/17/24)
3-PT FG Attempts	28	at South Florida (11/14/24)
FT Made	23	vs. Austin Peay (11/8/24)
FT Attempts	30	vs. Austin Peay (11/8/24)
Rebounds	55	vs. Austin Peay (11/8/24)
Assists	18	vs. Butler (11/17/24)
Steals	17	vs. Butler (11/17/24)
Blocks	8	vs. Austin Peay (11/8/24)
Turnovers	21	vs. Butler (11/17/24)
Fouls	17	vs. Lipscomb (11/4/24)

## LOWS

Points	62	at South Florida (11/14/24)
FG Made	26	at South Florida (11/14/24)
FG Attempts	57	vs. Butler (11/17/24)
3-Pt FG Made	5	vs. Lipscomb (11/4/24)
3-PT FG Attempts	17	vs. Lipscomb (11/4/24)
		vs. Austin Peay (11/8/24)
FT Made	3	at South Florida (11/14/24)
FT Attempts	8	at South Florida (11/14/24)
Rebounds	33	vs. Butler (11/17/24)
Assists	6	at South Florida (11/14/24)
Steals	8	at South Florida (11/14/24)
Blocks	0	at South Florida (11/14/24)
Turnovers	12	vs. Lipscomb (11/4/24)
		vs. Austin Peay (11/8/24)
		at South Florida (11/14/24)
Fouls	11	at South Florida (11/14/24)

 $\mathbb{V}$ 

## **VANDERBILT STATS**

## **BENCH PRODUCTION**

Game	VU-OPP	Diff.	Top Bench Scorer
Lipscomb	31-25	+6	Madison Greene, 14
Austin Peay	35-12	+23	Madison Greene, 13
at South Fla.	6-32	-26	Makurat/Mitchell/Moore, 2
Butler	17-18	-1	Aiyana Mitchell, 6

SPECIAL1	<b>TY STAT</b>	S	2nd	
Game	Paint	Off TO	Chance	Fastbreak
Lipscomb	70-22	22-8	23-8	27-3
Austin Peay	42-20	33-10	20-4	24-1
at South Fla.	28-24	19-12	12-7	3-4
Butler	30-20	41-13	10-7	14-7
Total	170-86	115-43	65-26	68-15
AVG.	42.5-21.5	28.8-10.8	16.3-6.5	17.0-3.8



## 2024-25 GAME COMPARISON

ZUZ	- <b>E</b> č	GA																	
Opponent	1st	2nd	3rd	4th	Final	Mar	Total FG	FG Pct	3-Pointers	3FG Pct	Free Throws	FT Pct	Rebs	Mar	Ast	TOver	Block	Steal	Fouls
Lipscomb	<b>31</b> -15	22-10	28-14	<b>21</b> -11	<b>102</b> -50	+52	43-81/17-61	.531/.279	5-17/6-35	.294/.171	11-14/ <b>10-17</b>	.786/.588	54/32	+22	17/6	12/23	1/2	15/2	15/17
Austin Peay	24-16	<b>28</b> -10	26-4	15-7	93- <b>37</b>	+56	32-71/ <b>15</b> -52	.451/.288	6-17/3-14	.353/.214	23-30/4-14	.767/ <b>.286</b>	<b>55</b> /28	+27	15/6	<b>12</b> /25	8/2	10/6	<b>27</b> /15
at South Florida	19-17	<b>15</b> -9	20-11	8-12	<b>62</b> -49	+13	<b>26</b> -68/ <b>21</b> -57	<b>.382</b> /.368	7- <b>28</b> /4-18	<b>.250</b> /.222	3-8/3-3	.375/1.000	37/43	-6	6/13	12/23	0/8	8/5	11/14
Butler	17-8	20- <b>12</b>	22- <b>16</b>	22- <b>16</b>	81- <b>52</b>	+19	29- <b>57</b> /18- <b>47</b>	.509/ <b>.383</b>	<b>8</b> -18/ <b>8</b> -18	.444/.444	15-19/8-11	.789/.727	33/ <b>25</b>	+8	<b>18</b> /12	21/30	2/ <b>0</b>	17/12	16/16
Hampton																			
Samford																			
vs. Arizona																			
vs. Cal/Michigan	St.																		
Appalachian Sta	te																		
at Miami																			
Evansville																			
at Dayton																			
West Georgia																			
Alabama A&M																			
Georgia																			
Kentucky																			
at Ole Miss																			
at LSU																			
Tennessee																			
Arkansas																			
at Alabama																			
at Florida																			
Ole Miss																			
at Texas																			
Mississippi State	!																		
at Auburn																			
at Oklahoma																			
South Carolina																			
Texas A&M																			
at Missouri																			
SEASON TOTAL	91-56	85-41	96-45	66-46	338-188	+150	130-277/71-217	.469/.327	26-80/21-85	.325/.247	52-71/25-45	.732/.556	179/128	+51	56/37	57/101	11/12	50/29	59/72
SEASON AVG	22.8-14.0	21.3-10.3	24.0-11.3	16.5-11.5	84.5-47.0	+37.5	37.5-76.0/16.0-56.7		6.5-20.0/5.3-21.3		13.0-17.8/6.3-11.3		44.8/32.0	+12.8	14.0/9.3	14.3/25.3	2.8/3.0	12.5/7.3	14.8/18.0

SEASON HIGH | SEASON LOW

V

## **2024-25 GAME-BY-GAME STATS**

				Total		3-Pointe	ers	Free throws		Rebounds										
Opponent	Date	Score		FG-FGA	РСТ	3FG-3FGA	РСТ	FT-FTA	РСТ	OFF	DEF	тот	AVG	PF	Α	то	BLK	STL	PTS	AVG
Lipscomb	11/04/2024	102-50	W	43-81	.531	5-17	.294	11-14	.786	22	32	54	54.0	17	17	12	1	15	102	102.0
Austin Peay	11/08/2024	93-37	W	32-71	.451	6-17	.353	23-30	.767	21	34	55	54.5	15	15	12	8	10	93	97.5
at South Fla.	11/14/2024	62-49	W	26-68	.382	7-28	.250	3-8	.375	12	25	37	48.7	11	6	12	0	8	62	85.7
Butler	11/17/2024	81-52	W	29-57	.509	8-18	.444	15-19	.789	13	20	33	44.8	16	18	21	2	17	81	84.5
Total		338		130-277	.469	26-80	.325	52-71	.732	68	111	179	44.8	59	56	57	11	50	338	84.5
Opponents		188		71-217	.327	21-85	.247	25-45	.556	43	85	128	32.0	72	37	101	12	29	188	47.0

#### Vanderbilt Averages

 $\mathbb{V}$ 

Games Played	Points/ game	FG Pct	3FG Pct	FT Pct	Rebounds/ game	Assists/ game	Turnovers/ game	Assist/Turnover ratio	Steals/ game	Blocks/ game
4	84.5	46.9	32.5	73.2	44.8	14.0	14.3	1.0	12.5	2.8



## THE SHEA RALPH FILE

#### Head Coach Vanderbilt (2021-Current)

- 55-48 overall record in four seasons at Vanderbilt

- Guided Vanderbilt to its first NCAA Tournament bid since the 2014 NCAA Tournament in 2023-24 and posted the Dores' first NCAA Tournament victory since 2013
- Posted the largest win improvement from one season to next in school history during the 2023-24 season, as Vandy's 23 victories marked an 11-win improvement from 2022-23
- Led Vanderbilt to its first postseason bid since the 2013-14 campaign with an appearance in the 2022 WNIT in her debut season in 2021-22

- Guided Vandy to a school record six SEC road wins in '23-'24

- Five players have earned All-SEC honors under Ralph

#### Assistant Coach

UConn (2008-2021) - 462-22 in 13 seasons as an assistant coach at UConn - Won Six NCAA National Championships - 12 Final Four Appearances - 16 Conference Titles - Coached 21 WNBA Draft Picks, 9 top-5 picks, three No. 1 picks

#### Assistant Coach

Pittsburgh (2003-2008) - 86-66 in five seasons as an assistant coach at Pittsburgh - 2008 Sweet 16 Appearance - Two NCAA Tournament Appearances (2007 & 08) - 2006 WNIT Final Four

#### Player

UConn (1996-2001) - Drafted by Utah Starzz in 2001 WNBA Draft - Scored 1,678 career points, Ranks 8th in UConn history - Won 2000 NCAA National Championship - 2000 NCAA Women's Final Four MVP - 2000 Big East Player of the Year - 2000 All-American

- 2000 Sports Illustrated Women's College Player of the Year
- Honda Award Winner

# SHEA RALPH HEAD COACH FOURTH SEASON UConn - '01

Shea Ralph was named the sixth head coach in Vanderbilt women's basketball history on April 13, 2021. The 2024-25 campaign marks her fourth season leading the Commodores.

Ralph orchestrated one of the biggest turnarounds in program history during the 2023-24 season, as the Commodores went from being projected last in the SEC preseason polls to earning the program's first bid into the NCAA Tournament in 10 seasons.

Vanderbilt went 23-10 in Year 3 under Ralph's direction, as the Commodores made their first appearance in the NCAA Tournament since the 2013-14 campaign. The 23 wins marked an 11-win improvement from a season ago, which is the second-largest win improvement from one season to the next in program history.

The Commodores went out and proved the preseason prognosticators wrong in 2023-24, as Vandy finished sixth in the SEC after being picked 13th in the Preseason SEC Coaches Poll and 14th in the Preseason SEC Media Poll. The Dores went 9-7 in SEC play and won a program-record six road SEC games. The nine SEC wins were the most for Vanderbilt since the 2012-13 campaign. The Commodores earned the No. 6 seed in the 2024 SEC Women's Basketball Tournament, which was the program's highest seed at the SEC Tournament since 2011.

Vanderbilt's at-large bid into the 2024 NCAA



Tournament marked the second time in her three seasons that Ralph has led the Commodores to the postseason.

A total of three Commodores earned All-SEC honors in Year 3 under Ralph. Iyana Moore made her first appearance on the All-SEC second team, while Jordyn Cambridge was named to the All-SEC defensive team for a school-record third time. Khamil Pierre was named to the All-SEC freshman team, making her the third Commodore to earn a spot on the team under Ralph, joining Moore and Sacha Washington. Pierre also was named SEC Freshman of the Week a program record five times during the season.

Vanderbilt's hard-nosed and gritty approach helped the Commodores become one of the elite defensive teams in the SEC, as Vandy ranked third in steals per game at 10.2 steals. The Dores' 315 steals during the 2023-24 campaign are the third-most in a season in program history.

Vanderbilt was hit hard with a plethora of preseason injuries to begin the 2022-23 campaign. Coach Ralph was able to rally the Commodores and record a second-straight double-digit win season, marking the first time in six years that Vandy has posted back-to-back double-digit win campaigns.

During the 2022-23 campaign, Ralph guided Vanderbilt to a winning record inside Memorial Gymnasium for the 38th time in the last 40 seasons. The Commodores won nine games at Memorial Gym, which included victories over Texas A&M, Arkansas, and Kentucky.

Ralph was key in the development of Ciaja Harbison, who transferred into the program for her graduate season and become one of the most prolific scorers in the SEC. Harbison earned second team All-SEC honors after averaging 19.6 points per game and shot 40.6% from the field. The only player in the SEC to score 40 points in a game this season, Harbison had three outings with 30-plus points among the 23 times she has scored in double figures while recording the

V

highest scoring average of her collegiate career. Harbison has led the Commodores in scoring 16 times, assists on 20 occasions and steals in 15 games. Harbison tied a school record with 41 points and added five steals in a January win over Texas A&M

In her inaugural season, Ralph led Vanderbilt to its first postseason appearance since 2014. The Commodores reached the third round of the Women's National Invitation Tournament, their longest postseason run since 2013. Vanderbilt also recorded its first SEC Tournament victory in six years when it defeated Texas A&M 85-69 on March 2, 2022.



In all, Ralph accrued the third-most wins of any women's basketball coach in a debut season. That included a 63-59 victory against No. 15 Florida in Memorial Gymnasium on Feb. 24, 2022, the program's first win against a ranked opponent since 2020.

Ralph wasted no time helping individual student-athletes realize their full potential. Jordyn Cambridge, Iyana Moore and Sacha Washington earned All-SEC accolades during the 2021-22 campaign. Cambridge recorded the program's first postseason triple-double during the SEC Tournament, while she and Moore contributed to a program-record 17 3-pointers against Alabama State on Dec. 28, 2021.

A seven-time national champion as a student-athlete or coach, Ralph arrived at Vanderbilt after spending the previous 13 seasons as an assistant coach alongside Geno Auriemma at the University of Connecticut. While serving as a coach at her alma mater, Ralph helped guide the Huskies to 12 Final Four appearances and six national championships, including a record four consecutive titles from 2013-16.

Ralph was an instrumental figure in recruiting and player development with the Huskies. She mentored standouts like Paige Bueckers, who in 2020-21 became the first freshman to sweep the major national player-of-the-year awards:

# RALPH'S CAREER RECORD

RALP	<b>N S CAREE</b>				
SEASON	TEAM	OVERALL	CONF.	CONF. FINISH	POSTSEASON
1996-97	UConn (Player)	33-1	18-0	1st	Elite Eight
1997-98	UConn (Player)	34-3	17-1	1st	Elite Eight
1998-99	UConn (Player)	29-5	17-1	T-1st	Sweet 16
1999-00	UConn (Player)	36-1	18-0	T-1st	NCAA Champions
2000-01	UConn (Player)	32-3	17-1	1st	Final Four
2003-04	Pittsburgh (AC)	6-20	2-14	13th	
2004-05	Pittsburgh (AC)	13-15	5-11	10th	
2005-06	Pittsburgh (AC)	22-11	9-7	T-6th	WNIT Final Four
2006-07	Pittsburgh (AC)	24-9	10-6	T-5th	NCAA 2nd Rd
2007-08	Pittsburgh (AC)	24-11	10-6	T-5th	Sweet 16
2008-09	UConn (AC)	39-0	16-0	1st	NCAA Champions
2009-10	UConn (AC)	39-0	16-0	1st	NCAA Champions
2010-11	UConn (AC)	36-2	16-0	1st	Final Four
2011-12	UConn (AC)	33-5	13-3	T-2nd	Final Four
2012-13	UConn (AC)	35-4	14-2	2nd	NCAA Champions
2013-14	UConn (AC)	40-0	18-0	1st	NCAA Champions
2014-15	UConn (AC)	38-1	18-0	1st	NCAA Champions
2015-16	UConn (AC)	38-0	18-0	1st	NCAA Champions
2016-17	UConn (AC)	36-1	16-0	1st	Final Four
2017-18	UConn (AC)	36-1	16-0	1st	Final Four
2018-19	UConn (AC)	35-3	16-0	1st	Final Four
2019-20	UConn (AC)	29-3	16-0	1st	Tournament Canceled
2020-21	UConn (AC)	28-2	18-0	1st	Final Four
2021-22	Vanderbilt (HC)	16-19	4-12	T-12th	WNIT Sweet 16
2022-23	Vanderbilt (HC)	12-19	3-13	12th	
2023-24	Vanderbilt (HC)	23-10	9-7	6th	NCAA 1st Rd
2024-25	Vanderbilt (HC)	4-0	0-0		
	AT \ / A		- 40 ( - 20)	Thursday	

## AT VANDERBILT: 55-48 (.529) - Three Seasons TOTAL: 770-149 (.838) - 26 Seasons

7- NCAA National Titles ('00, '09, '10, '13, '14, '15, '16)

14 - NCAA Final Fours ('00, '01, '09, '10, '11, '12, '13, '14, '15, '16, '17, '18, '19) 16 - NCAA Elite Eights ('97, '98, '00, '01, '09, '10, '11, '12, '13, '14, '15, '16, '17, '18, '19) 18 - NCAA Sweet 16 Appearances | 16 - Conference Regular Season Championships

the Naismith Trophy, Associated Press Player of the Year, USBWA National Player of the Year, Lieberman Award and Wooden Award.

In all, Ralph worked with 21 WNBA draft picks at UConn, including nine top-five picks and three No. 1 overall selections: Tina Charles, Maya Moore and Breanna Stewart.


Prior to returning to UConn as an assistant, Ralph spent five seasons at the University of Pittsburgh from 2003-08. She was instrumental in a period of unprecedented success, helping the Panthers improve from single-digit victories to at least 22 victories in each of her final three seasons. Pitt also reached the Sweet 16 for the first time in program history in 2008.

As one of the most celebrated student-athletes in women's basketball history, Ralph ranks eighth in UConn's storied record book with 1,678 points. She also ranks among the program's all-time top 10 in career assists (456), steals (252) and field goal percentage (57.9). Ralph graduated from Connecticut in 2001 with a degree in exercise physiology.

In leading UConn to a national championship in 2000, Ralph was named an All-American and Big East Player of the Year. She was selected at the most valuable player in the 2000 NCAA Women's Final Four. She also won the Honda Award, presented to the premier female student-athlete in 12 collegiate sports, and the "Sports Illustrated for Women" Player of the Year.

Ralph was selected by the Utah Starzz in the 2001 WNBA Draft, but was unable to pursue a professional career due to a knee injury.

Ralph and her husband, Tom Garrick, have one daughter, Maysen. Currently a member of the Vanderbilt coaching staff, Garrick served as head coach of the UMass-Lowell women's basketball program from 2018-21 and previously served as a Vanderbilt assistant from 2009-15.



 $\mathbb{X}$ 

GAME 5 • vs. HAMPTON

@mikaylablakes

d @mikaylablakes

@mikaylablakes



1 MIKAYLA BLAKES

## G // 5-8 // Fr. // Somerset, N.J. (Rutgers Prep HS)

#### SEASON HIGHS

Points // 29, Butler (11/17/24) FG Made // 9 (2x), Last: Butler (11/17/24) FG Attempts // 18 (2x), Last: Butler (11/17/24) 3-Pt Made // 4, Butler (11/17/24) 3-Pt Attempt // 9, Butler (11/17/24) FT Made // 7, Butler (11/17/24) FT Attempt // 8, Butler (11/17/24) Rebounds // 5, Lipscomb (11/4/24) Assists // 5, Lipscomb (11/4/24) Steals // 3 (2x), Last: Butler (11/17/24) Blocks // 1, Austin Peay (11/8/24) Minutes // 36, Butler (11/17/24)

# CAREER HIGHS Points // 29, Butler (11/17/24)

FG Made // 9 (2x), Last: Butler (11/17/24) FG Attempts // 18 (2x), Last: Butler (11/17/24) 3-Pt Made // 4, Butler (11/17/24) 3-Pt Attempt // 9, Butler (11/17/24) FT Made // 7, Butler (11/17/24) FT Attempt // 8, Butler (11/17/24) Rebounds // 5, Lipscomb (11/4/24) Assists // 5, Lipscomb (11/4/24) Steals // 3 (2x), Last: Butler (11/17/24) Blocks // 1, Austin Peay (11/8/24) Minutes // 36, Butler (11/17/24)

 $\nabla$ 

SEC Freshman of the Week - Nov. 19

• First Dore to score double-digit points in all 4 games to begin her Vandy career since at least 2009-10

• Her 29 pts vs. Butler ties her for the 5th-most points scored by a Vandy freshman

• Had 23 pts, 5 reb, 5 ast, 2 stl in her first collegiate game vs. Lipscomb

Ranked No. 8 nationally in the Class of 2024 by HoopGurlz/espnW

Highest-ranked prospect to sign with Vanderbilt under Coach Ralph

SUPERLATIVES	24-25	CAREER	SUPERLATIVES	24-25	CAREER
10+ POINTS	4	4	3+ STEALS	2	2
15+ POINTS	4	4	2+ BLOCKS		
20+ POINTS	2	2	DOUBLE-DOUBLES		
30+ POINTS			LED VANDY IN PTS	2	2
MADE 3+ 3-PT FG	1	1	LED VANDY IN REB		
	'		LED VANDY IN AST	1	1
10+ REBS			LED VANDY IN STL	1	1
3+ ASSISTS	1	1	LED VANDY IN BLK		

## GAME-BY-GAME

						G		E-R	Y-G											
DATE	OPPONENT	GS	MIN	FGM/A	FG%	3FG/A	3P%	FTM/A	FG%	OFF	DEF	тот	AVG	PF	AST	т/о	BLK	STL	PTS	AVG
11.4.24	LIPSCOMB	*	25:31	9-18	.500	2-7	.286	3-3	1.000	2	3	5	5.0	2	5	0	0	2	23	23.0
<u>11.8.24</u>	AUSTIN PEAY	*	15:31	5-8	.625	2-4	.500	4-5	.800	2	1	3	4.0	1	1	2	1	З	16	19.5
<u>11.14.24</u>	AT SOUTH FLORIDA	4 *	31:24	6-14	.429	2-8	.250	2-4	.500	0	2	2	3.3	1	1	5	0	2	16	18.3
<u>11.17.24</u>	BUTLER	*	35:34	9-18	.500	4-9	.444	7-8	.875	1	1	2	3.0	3	2	3	0	З	29	21.0
<u>11.20.24</u>	HAMPTON																			
<u>11.22.24</u>	SAMFORD																			
<u>11.26.24</u>	VS. ARIZONA																			
<u>11.27.24</u>	VS. CAL/MICH. ST.																			
<u>12.4.24</u>	APPALACHIAN ST.																			
<u>12.14.24</u>	EVANSVILLE																			
<u>12.19.24</u>	AT DAYTON																			
<u>12.21.24</u>	WEST GEORGIA																			
<u>12.29.24</u>	ALABAMA A&M																			
1.2.25	GEORGIA																			
1.5.25	KENTUCKY																			
1.9.25	AT OLE MISS																			
1.13.25	AT LSU																			
1.19.25	TENNESSEE																			
1.23.25	ARKANSAS																			
1.26.25	AT ALABAMA																			
<u>1.30.25</u>	AT FLORIDA																			
2.2.25	OLE MISS																			
2.6.25	AT TEXAS																			
2.13.25	MISSISSIPPI STATE																			
2.16.25	AT AUBURN																			
2.20.25	AT OKLAHOMA																			
2.23.25	SOUTH CAROLINA																			
2.27.25	TEXAS A&M																			
3.2.25	AT MISSOURI																			
TOTAL		4	107:59	29-58	.500	10-28	.357	16-20	.800	5	7	12	3.0	7	9	10	1	10	84	21.0

YEAR	GP	GS	MIN	AVG	FG	FGA	РСТ	3FG	3FGA	3PCT	FT	FTA	PCT	OFF	DEF	TOT	AVG	PF	FO	AST	то	BLK	STL	PTS	AVG
2024-25	4	4	108	27.0	29	58	.500	10	28	.357	16	20	.800	5	7	12	3.0	7	0	9	10	1	10	84	21.0
CAREER	4	4	108	27.0	29	58	.500	10	28	.357	16	20	.800	5	7	12	3.0	7	0	9	10	1	10	84	21.0

@\_jadabrown
 @brownjadaa
 @jadabrown\_\_



# 2 JADA BROWN

## G // 5-8 // Jr. // Bentonville, Ark. (Bentonville HS)

**SEASON HIGHS** 

Points // 4, Lipscomb (11/4/24) FG Made // 1, Lipscomb (11/4/24) FG Attempts // 2, Lipscomb (11/4/24) 3-Pt Made // --3-Pt Attempt // 1, Austin Peay (11/8/24) FT Made // 2, Lipscomb (11/4/24) FT Attempt // 2, Lipscomb (11/4/24) Rebounds // 2, Austin Peay (11/8/24) Assists // 1 (2x), Butler (11/17/24) Steals // 2, Austin Peay (11/8/24) Blocks // --Minutes // 13, Lipscomb (11/4/24)

## CAREER HIGHS

Points // 12, vs. NC State (11/24/22) FG Made // 4, vs. NC State (11/24/22) FG Attempts // 12, Samford (11/10/22) 3-Pt Made // 4, vs. NC State (11/24/22) 3-Pt Attempt // 8, at LSU (01/01/23) FT Made // 2 (2x), Last: at Texas A&M (02/15/24) FT Attempt // 2 (4x), Last: at Texas A&M (02/15/24) Rebounds // 4 (4x), Last: at Texas A&M (02/15/24) Rebounds // 4 (4x), Last Radford (12/31/23) Assists // 5, Tarleton State (11/15/22) Steals // 2 (4x), Last: Austin Peay (11/8/24) Blocks // 1 (2x), Last: Florida (01/22/23) Minutes // 42, Lipscomb (12/18/22)

 $\nabla$ 

Scored 4 pts in 13 min. vs. Lipscomb in the 2024-25 season opener
Played in 53 career games with 22 starts at Vanderbilt

 Scored career-best 12 pts vs. NC State after 4-of-4 from 3-pt range on 11.24.22

• SEC Winter Academic Honor Roll ('24)

V

Majoring in Human & Organizational Development

SUPERLATIVES	24-25	CAREER	SUPERLATIVES	24-25	CAREER
10+ POINTS		2	3+ STEALS		
15+ POINTS			2+ BLOCKS		
20+ POINTS			DOUBLE-DOUBLES		
30+ POINTS			LED VANDY IN PTS		
MADE 3+ 3-PT FG		3	LED VANDY IN REB		
10+ REBS			LED VANDY IN AST		1
			LED VANDY IN STL		
3+ ASSISTS		1	LED VANDY IN BLK		

## **GAME-BY-GAME**

11.4.24       LIPSCOMB       12:44       1-2       .500       0-0       000       2-2       1000       1       0       1       10       3       0       0       0       0         118.24       AUSTIN PEAY       08:06       0-1       0.00       0-0       0.00       1       1       2       15       2       1       0       0       2         114.24       AT SOUTH FLORIDA       0149       0-0       0.00       0-0       0.00       1       0       1       0						1E	AN	Y-G	E-B	AM	G						
118.24       AUSTIN PEAY       08:06       0-1       .000       0-1       .000       <	AST T/O BLK STL PTS AVG	PF AST	PF	AVG	тот	DEF	OFF	FG%	FTM/A	3P%	3FG/A	FG%	FGM/A	MIN	GS	OPPONENT	DATE
11:424 AT SOUTH FLORIDA 01:49 0-0 000 0-0 000 0-0 000 0 0 0 0 0 10 0 0 0	0 0 0 0 4 4.0	3 0	3	1.0	1	0	1	1.000	2-2	.000	0-0	.500	1-2	12:44		LIPSCOMB	11.4.24
111724       BUTLER       03:55       0-1       0.00       0-0       0.00       1       0       1       0       0       0         112024       HAMPTON       11204       HAMPTON       1       0       1       0       0       0       0         112024       SAMFORD       11264       VS. ARIZONA       1       0       1       0 </td <td>1 0 0 2 0 2.0</td> <td>2 1</td> <td>2</td> <td>1.5</td> <td>2</td> <td>1</td> <td>1</td> <td>.000</td> <td>0-0</td> <td>.000</td> <td>0-1</td> <td>.000</td> <td>0-1</td> <td>08:06</td> <td></td> <td>AUSTIN PEAY</td> <td><u>11.8.24</u></td>	1 0 0 2 0 2.0	2 1	2	1.5	2	1	1	.000	0-0	.000	0-1	.000	0-1	08:06		AUSTIN PEAY	<u>11.8.24</u>
1120.24       HAMPTON         1122.24       SAMFORD         1126.24       VS. ARIZONA         1127.24       VS. CAL/MICH. ST.         124.24       APPALACHIAN ST.         121.42.4       EVANSVILLE         12.19.24       AT DAYTON         12.12.24       WEST GEORGIA         12.29.24       ALABAMA ASM         12.21.24       WEST GEORGIA         12.22.25       GEORGIA         12.22.5       KENTUCKY         19.25       AT OLE MISS         113.25       AT LSU         113.25       AT LORDIN         2.26       OLE MISS         2.125       AT ALBAMA         130.25       AT FLORIDA         2.225       OLE MISS         2.1325       MISSISSIPPI STATE         2.1325       MISSISSIPI STATE         2.1325       SOUTH CAROLINA         2.2225	0 0 0 0 1.3	0 0	0	1.0	0	0	0	.000	0-0	.000	0-0	.000	0-0	01:49	IDA	AT SOUTH FLORIDA	<u>11.14.24</u>
1122.24       SAMFORD         1126.24       VS. ARIZONA         1127.24       VS. CAL/MICH. ST.         124.24       APPALACHIAN ST.         124.24       EVANSVILLE         1219.24       AT DAYTON         12.2124       WEST GEORGIA         12.2124       WEST GEORGIA         12.2124       WEST GEORGIA         12.2124       ALABAMA A&M         12.225       GEORGIA         12.226       GEORGIA         12.227       ALABAMA A&M         13.25       K ENTUCKY         13.25       AT LUS         119.25       TENNESSEE         123.25       ARKANSAS         123.25       AT LABAMA         130.25       AT FLORIDA         22.25       OLE MISS         2.25       AT LABAMA         130.25       AT TEXAS         2.1325       MISSISSIPPI STATE         2.225       OLE MISS         2.225       AT AUBURN         2.2025       AT OLEINA	1 0 0 0 0 1.0	0 1	0	1.0	1	0	1	.000	0-0	.000	0-0	.000	0-1	03:55		BUTLER	<u>11.17.24</u>
112624       VS. ARIZONA         112724       VS. CAL/MICH.ST.         12.4.24       APPALACHIAN ST.         12.14.24       EVANSVILLE         12.19.24       AT DAYTON         12.21.24       WEST GEORGIA         12.21.24       WEST GEORGIA         12.22.24       WEST GEORGIA         12.25       GEORGIA         12.25       GEORGIA         12.25       AT DUE MISS         13.25       KENTUCKY         19.25       TENNESSEE         13.25       AT ALBAMA         13.25.25       AT ELORIDA         22.25       OLE MISS         213.25       MISSISSIPPI STATE         213.25       MISSISSIPI STATE         213.25       AT OLUVIN         22.25       AT OLUVIN         22.25       AT OLUVIN         22.25       AT OLUVIN																HAMPTON	<u>11.20.24</u>
112724       VS. CAL/MICH. ST.         124.24       APPALACHIAN ST.         121.424       EVANSVILLE         121.924       AT DAYTON         12.2124       WEST GEORGIA         12.2124       WEST GEORGIA         12.2124       WEST GEORGIA         12.2125       GEORGIA         12.2126       JABAMA ASM         12.2127       WEST GEORGIA         12.2128       AT DALTON         12.2129       ALABAMA ASM         12.2126       GEORGIA         12.2127       WEST GEORGIA         12.2128       AT DALTON         12.2129       ALABAMA ASM         13.25       AT OLE MISS         113.25       AT LSU         113.25       AT LSU         113.25       AT LSU         113.25       AT NISSESEE         126.25       AT ALABAMA         130.25       AT FLORIDA         22.25       OLE MISS         26.25       AT EXAS         213.25       MISSISSIPPI STATE         216.25       AT AUBURN         220.25       AT AUBURN         220.25       AT OLINA         227.25       TEXASASM																SAMFORD	<u>11.22.24</u>
12.4.24       APPALACHIAN ST.         12.19.24       AT DAYTON         12.21.24       WEST GEORGIA         12.29.24       ALABAMA A&M         12.29.24       ALABAMA A&M         12.25       GEORGIA         12.25       GEORGIA         13.25       KENTUCKY         19.25       AT OLE MISS         113.25       AT LSU         113.25       TENNESSEE         12.325       AFKANSAS         126.25       AT ALABAMA         13.025       AT FLORIDA         22.25       OLE MISS         213.25       AT EXAS         213.25       AT EXAS         213.25       AT ALABAMA         22.25       OLE MISS         23.25       SUPI STATE         23.25       SUPI STATE         23.25       SUPI CACOLINA         22.25       TEXAS A&M         23.25       SUPI HARONA         22.25       TEXAS A&M         32.25       AT MISSOURI																VS. ARIZONA	<u>11.26.24</u>
12.14.24       EVANSVILLE         12.19.24       AT DAYTON         12.21.24       WEST GEORGIA         12.29.24       ALABAMA A&M         12.29.24       ALABAMA A&M         12.25       GEORGIA         12.25       GEORGIA         15.25       KENTUCKY         19.25       AT OLE MISS         113.25       AT LSU         119.25       TENNESSEE         123.25       ARKANSAS         126.25       AT ALABAMA         130.25       AT FLORIDA         22.25       OLE MISS         26.25       AT TEXAS         213.25       MISSISSIPPI STATE         216.25       AT AUBURN         22.02.5       AT OKLAHOMA         22.25       SOUTH CAROLINA         22.25       TEXAS &         32.25       AT MISSOURI															ST.	VS. CAL/MICH. ST.	<u>11.27.24</u>
12:9:24       AT DAYTON         12:21:24       WEST GEORGIA         12:29:24       ALABAMA A&M         12:25       GEORGIA         1:2:25       KENTUCKY         19:25       AT OLE MISS         113:25       AT OLE MISS         113:25       AT OLE MISS         113:25       AT NUE MISS         113:25       AT NUE MISS         113:25       AT ALBAMA         12:25       OLE MISS         12:25       OLE MISS         12:25       OLE MISS         12:25       OLE MISS         2:25       OLE MISS         2:25       OLE MISS         2:25       OLE MISS         2:26:25       AT TEXAS         2:13:25       MISSISIPPI STATE         2:16:25       AT AUBURN         2:20:25       AT AUBURN         2:20:25       AT OKLAHOMA         2:27:25       TEXAS A&M         3:225       AT MISSOURI															ST.	APPALACHIAN ST.	12.4.24
12.21.24       WEST GEORGIA         12.29.24       ALABAMA A&M         12.25       GEORGIA         12.25       GEORGIA         15.25       KENTUCKY         19.25       AT OLE MISS         113.25       TENNESSEE         123.25       ARKANSAS         124.25       OLE MISS         132.25       ARKANSAS         123.25       ARKANSAS         123.25       ARKANSAS         123.25       OLE MISS         123.25       AT LABAMA         130.25       AT FLORIDA         22.25       OLE MISS         26.25       AT TEXAS         213.25       MISSISSIPPI STATE         216.25       AT OKLAHOMA         22.2025       AT OKLAHOMA         22.2125       TEXAS A&M         32.25       AT MISSOURI																EVANSVILLE	<u>12.14.24</u>
12.29.24 ALABAMA A&M         12.25 GEORGIA         15.25 KENTUCKY         19.25 AT OLE MISS         113.25 AT LSU         113.25 TENNESSEE         123.25 ARKANSAS         126.25 AT ALABAMA         130.25 AT FLORIDA         22.25 OLE MISS         26.25 AT TEXAS         213.25 MISSISIPPI STATE         216.25 AT AUBURN         220.25 AT OKLAHOMA         220.25 SOUTH CAROLINA         22.25 TEXAS A&M         32.25 AT MISSOURI																AT DAYTON	12.19.24
12.25       GEORGIA         15.25       KENTUCKY         19.25       AT OLE MISS         113.25       AT LSU         119.25       TENNESSEE         123.25       ARKANSAS         126.25       AT ALABAMA         130.25       AT FLORIDA         22.25       OLE MISS         2.6.25       AT TEXAS         213.25       MISSISSIPPI STATE         216.25       AT AUBURN         220.25       AT OKLAHOMA         2.235       SOUTH CAROLINA         2.2725       TEXAS A&M         3.2.25       AT MISSOURI																WEST GEORGIA	12.21.24
15.25       KENTUCKY         19.25       AT OLE MISS         113.25       AT LSU         119.25       TENNESSEE         123.25       ARKANSAS         126.25       AT ALABAMA         130.25       AT FLORIDA         2.2.25       OLE MISS         2.6.25       AT TEXAS         2.13.25       MISSISSIPPI STATE         2.16.25       AT AUBURN         2.20.25       SOUTH CAROLINA         2.27.25       TEXAS A&M         3.2.25       AT MISSOURI																ALABAMA A&M	12.29.24
19.25       AT OLE MISS         113.25       AT LSU         119.25       TENNESSEE         1.23.25       ARKANSAS         126.25       AT ALABAMA         130.25       AT FLORIDA         2.2.25       OLE MISS         2.6.25       AT TEXAS         2.13.25       MISSISSIPPI STATE         2.16.25       AT AUBURN         2.20.25       SOUTH CAROLINA         2.27.25       TEXAS A&M         3.2.25       AT MISSOURI																GEORGIA	1.2.25
113.25       AT LSU         119.25       TENNESSEE         123.25       ARKANSAS         126.25       AT ALABAMA         130.25       AT FLORIDA         2.2.25       OLE MISS         2.6.25       AT TEXAS         2.13.25       MISSISSIPPI STATE         2.16.25       AT AUBURN         2.20.25       SOUTH CAROLINA         2.27.25       TEXAS A&M         3.2.25       AT MISSOURI																KENTUCKY	1.5.25
119.25       TENNESSEE         123.25       ARKANSAS         126.25       AT ALABAMA         1.30.25       AT FLORIDA         2.2.25       OLE MISS         2.6.25       AT TEXAS         2.13.25       MISSISSIPPI STATE         2.16.25       AT ALBURN         2.20.25       AT OKLAHOMA         2.2.25       SOUTH CAROLINA         2.2.725       TEXAS A&M         3.2.25       AT MISSOURI																AT OLE MISS	1.9.25
123.25       ARKANSAS         126.25       AT ALABAMA         1.30.25       AT FLORIDA         2.2.25       OLE MISS         2.6.25       AT TEXAS         2.13.25       MISSISSIPPI STATE         2.16.25       AT ALBURN         2.20.25       AT OKLAHOMA         2.2.25       SOUTH CAROLINA         2.2.725       TEXAS A&M         3.2.25       AT MISSOURI																AT LSU	1.13.25
126.25       AT ALABAMA         1.30.25       AT FLORIDA         2.2.25       OLE MISS         2.6.25       AT TEXAS         2.13.25       MISSISSIPPI STATE         2.16.25       AT AUBURN         2.20.25       AT OKLAHOMA         2.23.25       SOUTH CAROLINA         2.27.25       TEXAS A&M         3.2.25       AT MISSOURI																TENNESSEE	1.19.25
130.25       AT FLORIDA         2.2.25       OLE MISS         2.6.25       AT TEXAS         2.13.25       MISSISSIPPI STATE         2.13.25       AT AUBURN         2.20.25       AT OKLAHOMA         2.23.25       SOUTH CAROLINA         2.27.25       TEXAS A&M         3.2.25       AT MISSOURI																ARKANSAS	1.23.25
2.2.25       OLE MISS         2.6.25       AT TEXAS         2.13.25       MISSISSIPPI STATE         2.16.25       AT AUBURN         2.20.25       AT OKLAHOMA         2.23.25       SOUTH CAROLINA         2.27.25       TEXAS A&M         3.2.25       AT MISSOURI																AT ALABAMA	1.26.25
2.6.25       AT TEXAS         2.13.25       MISSISSIPPI STATE         2.16.25       AT AUBURN         2.20.25       AT OKLAHOMA         2.23.25       SOUTH CAROLINA         2.27.25       TEXAS A&M         3.2.25       AT MISSOURI																AT FLORIDA	1.30.25
2.13.25       MISSISSIPPI STATE         2.16.25       AT AUBURN         2.20.25       AT OKLAHOMA         2.23.25       SOUTH CAROLINA         2.27.25       TEXAS A&M         3.2.25       AT MISSOURI																OLE MISS	2.2.25
2.16.25       AT AUBURN         2.20.25       AT OKLAHOMA         2.23.25       SOUTH CAROLINA         2.27.25       TEXAS A&M         3.2.25       AT MISSOURI																AT TEXAS	2.6.25
2.20.25       AT OKLAHOMA         2.23.25       SOUTH CAROLINA         2.27.25       TEXAS A&M         3.2.25       AT MISSOURI															ATE	MISSISSIPPI STATE	2.13.25
2.23.25         SOUTH CAROLINA           2.27.25         TEXAS A&M           3.2.25         AT MISSOURI																AT AUBURN	2.16.25
2.27.25 TEXAS A&M 3.2.25 AT MISSOURI																AT OKLAHOMA	2.20.25
3.2.25 AT MISSOURI															NA	SOUTH CAROLINA	2.23.25
																TEXAS A&M	2.27.25
																AT MISSOURI	3.2.25
101AL 0 26:34 1-4 .250 0-1 .000 2-2 1.000 3 1 4 1.0 5 2 0 0 2	2 0 0 2 4 1.0	52	5	1.0	4	1	3	1.000	2-2	.000	0-1	.250	1-4	26:34	0		TOTAL

YEAR	GP	GS	MIN	AVG	FG	FGA	РСТ	3FG	3FGA	3PCT	FT	FTA	РСТ	OFF	DEF	тот	AVG	PF	FO	AST	то	BLK	STL	PTS	AVG
2022-23	30	22	637	21.3	44	150	.293	32	105	.305	12	14	.857	13	19	32	1.1	35	0	24	44	1	14	132	4.4
2023-24	18	0	123	6.8	3	19	.158	2	15	.133	4	6	.667	2	9	11	0.6	12	0	7	6	0	2	12	0.7
2024-25	4	0	27	6.6	1	4	.250	0	1	.000	2	2	1.000	3	1	4	1.0	5	0	2	0	0	2	4	1.0
CAREER	53	22	792	14.9	48	174	.276	34	122	.279	18	22	.818	18	29	47	0.9	52	0	33	50	1	18	148	2.8

@mad1son\_04
 @Mad1son\_04



## G // 5-6 // So. // Columbus, Ohio (Pickerington Central HS)

MADISON GREENE

#### **SEASON HIGHS**

Points // 15, at South Florida (11/14/24) FG Made // 6, Lipscomb (11/4/24) FG Attempts // 10 (2x), Last: Austin Peay (11/8/24) 3-Pt Made // 5, at South Florida (11/14/24) 3-Pt Attempt // 8, at South Florida (11/14/24) FT Made // 6, Austin Peay (11/8/24) FT Attempt // 6, Austin Peay (11/8/24) Rebounds // 5, Lipscomb (11/4/24) Assists // 4, Lipscomb (11/4/24) Steals // 6, Lipscomb (11/4/24) Blocks // 1, Austin Peay (11/8/24) Minutes // 37, at South Florida (11/14/24)

#### **CAREER HIGHS**

Points // 17, Louisiana Tech (12/03/23) FG Made // 6 (2x), Last: Lipscomb (11/4/24) FG Attempts // 13, Louisiana Tech (12/03/23) 3-Pt Made // 5, at South Florida (11/14/24) 3-Pt Attempt // 8, at South Florida (11/14/24) FT Made // 6, Austin Peay (11/8/24) FT Attempt // 6, Austin Peay (11/8/24) Rebounds // 5, Lipscomb (11/4/24) Assists // 4 (2x), Last: Lipscomb (11/4/24) Steals // 6, Lipscomb (11/4/24) Blocks // 1, Austin Peay (11/8/24) Minutes // 37, at South Florida (11/14/24)

<ul> <li>Leads the team in points off the bench at 13.5 ppg</li> </ul>
<ul> <li>Made her first career start at South Fla. (11/14) and scored a season-high 15 points with a career-best 5 3-pt FG made</li> </ul>
•Scored 14 pts and set career-bighs in EGM (6) Reb (5) Ast (4) Stl (6)

and vs. Lipscomb in the season opener

Scored a career-high 17 points vs. Louisiana Tech on 12.03.23

Majoring in Medicine, Health & Society

	SUPERLATIVES	24-25	CAREER	SUPERLATIVES	24-25	CAREER
	10+ POINTS	З	6	3+ STEALS	2	З
	15+ POINTS	1	2	2+ BLOCKS		
	20+ POINTS			DOUBLE-DOUBLES		
,	30+ POINTS			LED VANDY IN PTS		
	MADE 3+ 3-PT FG	1	2	LED VANDY IN REB		
		'	~	LED VANDY IN AST		
	10+ REBS			LED VANDY IN STL	1	1
	3+ ASSISTS	2	З	LED VANDY IN BLK		

## **GAME-BY-GAME**

						G	AM	E-B	Y-G											
DATE	OPPONENT	GS	MIN	FGM/A	FG%	3FG/A	3P%	FTM/A	FG%	OFF	DEF	тот	AVG	PF	AST	T/O	BLK	STL	PTS	AVG
11.4.24	LIPSCOMB		28:25	6-10	.600	0-1	.000	2-2	1.000	0	5	5	5.0	2	4	4	0	6	14	14.0
11.8.24	AUSTIN PEAY		30:15	3-10	.300	1-1	1.000	6-6	1.000	1	З	4	4.5	2	З	2	1	2	13	13.5
<u>11.14.24</u>	AT SOUTH FLORIDA	*	37:10	5-9	.556	5-8	.625	0-0	.000	2	2	4	4.3	1	1	3	0	1	15	14.0
<u>11.17.24</u>	BUTLER	*	20:20	0-2	.000	0-2	.000	0-0	.000	0	2	2	3.8	3	1	5	0	З	0	10.5
<u>11.20.24</u>	HAMPTON																			
<u>11.22.24</u>	SAMFORD																			
<u>11.26.24</u>	VS. ARIZONA																			
<u>11.27.24</u>	VS. CAL/MICH. ST.																			
<u>12.4.24</u>	APPALACHIAN ST.																			
<u>12.14.24</u>	EVANSVILLE																			
<u>12.19.24</u>	AT DAYTON																			
<u>12.21.24</u>	WEST GEORGIA																			
<u>12.29.24</u>	ALABAMA A&M																			
1.2.25	GEORGIA																			
1.5.25	KENTUCKY																			
<u>1.9.25</u>	AT OLE MISS																			
<u>1.13.25</u>	AT LSU																			
<u>1.19.25</u>	TENNESSEE																			
<u>1.23.25</u>	ARKANSAS																			
<u>1.26.25</u>	AT ALABAMA																			
<u>1.30.25</u>	AT FLORIDA																			
<u>2.2.25</u>	OLE MISS																			
<u>2.6.25</u>	AT TEXAS																			
<u>2.13.25</u>	MISSISSIPPI STATE																			
2.16.25	AT AUBURN																			
2.20.25	AT OKLAHOMA																			
2.23.25	SOUTH CAROLINA																			
2.27.25	TEXAS A&M																			
<u>3.2.25</u>	AT MISSOURI																			
TOTAL		2	116:10	14-31	.452	6-12	.500	8-8	1.000	3	12	15	3.8	8	9	14	1	12	42	10.5

## **CAREER STATS**

YEAR	GΡ	GS	MIN	AVG	FG	FGA	РСТ	3FG	3FGA	3PCT	FT	FTA	РСТ	OFF	DEF	тот	AVG	PF	FO	AST	то	BLK	STL	PTS	AVG
2023-24	11	0	217	19.7	31	73	.425	10	28	.357	4	6	.667	5	11	16	1.5	22	0	13	14	0	15	76	6.9
2024-25	4	2	116	29.0	14	31	.452	6	12	.500	8	8	1.000	3	12	15	3.8	8	0	9	14	1	12	42	10.5
CAREER	15	2	333	22.2	45	104	.433	16	40	.400	12	14	.857	8	23	31	2.	30	0	22	28	1	27	118	7.9

 $\nabla$ 



5 LEILANI KAPINUS

@leilani\_kapinus
 @leilani\_kapinus
 @leilani\_kapinus

## G // 5-10 // Gr. // Madison, Wis. (Penn State)

**SEASON HIGHS** 

Points // 7, Austin Peay (11/8/24) FG Made // 3, Austin Peay (11/8/24) FG Attempts // 8, Austin Peay (11/8/24) 3-Pt Made // --3-Pt Attempt // 1 (2x), Last: at South Florida (11/14/24) FT Made // 1, Austin Peay (11/8/24) FT Attempt // 1, Austin Peay (11/8/24) Rebounds // 6, Austin Peay (11/8/24) Assists // 2, Butler (11/17/24) Steals // 3, Butler (11/17/24) Blocks // 2, Austin Peay (11/8/24) Minutes // 21, Austin Peay (11/8/24)

## **CAREER HIGHS**

Points // 25, vs. Saint Francis (Pa.) (12/17/23) FG Made // 10, Navy (11/10/23) FG Attempts // 18, at Rutgers (02/13/22) 3-Pt Made // 3 (2x), Last: vs. Iowa (03/08/24) 3-Pt Attempt // 6, vs. Iowa (03/08/24) FT Made // 9, vs. Rutgers (03/02/22) FT Attempt // 12, at Iowa (01/14/23) Rebounds // 15, George Mason (03/21/24) Assists // 6, Michigan State (02/25/23) Steals // 9, Fairfield (11/11/22) Blocks // 5, vs. Mississippi State (03/28/24) Minutes // 41, at Rutgers (01/26/23)

Made her Vanderbilt debut on Nov. 8 vs. Austin Peay and scored 7 pts
Comes to Vanderbilt after a being a three-year starter at Penn State

 Scored 1,029 points, pulled down 610 rebounds, and dished out 210 assists in three seasons with the Nittany Lions

 Ranks ninth in Penn State history in steals per game (2.4) and blocks per game (1.1)

Two-Time All-Big Ten Honorable Mention ('23, '24)

#### SUPERLATIVES 24-25 CAREER SUPERLATIVES 24-25 CAREER 10+ POINTS 3+ STEALS 1 1 - -2 2+ BLOCKS 15+ POINTS 1 1 - -- -DOUBLE-DOUBLES 20+ POINTS - -- -LED VANDY IN PTS - -30+ POINTS - -LED VANDY IN REB MADE 3+ 3-PT FG \_ \_ З LED VANDY IN AST - -10+ REBS \_ \_ - -LED VANDY IN STL - -3+ ASSISTS - -1 LED VANDY IN BLK 1 1

GAME-BY-GAME

						G	AMI	2-B	Y-G											
DATE	OPPONENT	GS	MIN	FGM/A	FG%	3FG/A	3P%	FTM/A	FG%	OFF	DEF	тот	AVG	PF	AST	T/O	BLK	STL	PTS	AVG
<u>11.4.24</u>	LIPSCOMB						DN	P - INJU	JRY											
<u>11.8.24</u>	AUSTIN PEAY		21:15	3-8	.375	O-1	.000	1-1	1.000	2	4	6	6.0	1	1	2	2	1	7	7.0
<u>11.14.24</u>	AT SOUTH FLORIDA	4	10:59	0-2	.000	O-1	.000	0-0	.000	0	0	0	3.0	2	0	1	0	0	0	3.5
<u>11.17.24</u>	BUTLER		19:58	2-3	.667	0-0	.000	0-0	.000	0	0	0	2.0	1	2	2	1	З	4	3.7
<u>11.20.24</u>	HAMPTON																			
<u>11.22.24</u>	SAMFORD																			
<u>11.26.24</u>	VS. ARIZONA																			
11.27.24	VS. CAL/MICH. ST.																			
12.4.24	APPALACHIAN ST.																			
<u>12.14.24</u>	EVANSVILLE																			
<u>12.19.24</u>	AT DAYTON																			
<u>12.21.24</u>	WEST GEORGIA																			
<u>12.29.24</u>	ALABAMA A&M																			
1.2.25	GEORGIA																			
1.5.25	KENTUCKY																			
1.9.25	AT OLE MISS																			
1.13.25	AT LSU																			
1.19.25	TENNESSEE																			
1.23.25	ARKANSAS																			
1.26.25	AT ALABAMA																			
1.30.25	AT FLORIDA																			
2.2.25	OLE MISS																			
2.6.25	AT TEXAS																			
2.13.25	MISSISSIPPI STATE																			
2.16.25	AT AUBURN																			
2.20.25	AT OKLAHOMA																			
2.23.25	SOUTH CAROLINA																			
2.27.25	TEXAS A&M																			
3.2.25	AT MISSOURI																			
TOTAL		0	52:13	5-13	.385	0-2	.000	1-1	1.000	2	4	6	2.0	4	3	5	3	4	11	3.7

CAREER STATS 3FG 3FGA 3PCT FT FTA PCT OFF DEF TOT AVG YEAR GP GS MIN AVG FG FGA РСТ PF FO TO BLK STL PTS AVG AST 2020-21\* MISSED SEASON DUE TO INJURY <u>2021-22\*</u> 29 29 25.7 278 9.6 104 242 430 56 232 <u>85</u>.671 746 13 57 45 120 165 5.7 85 46 74 33 59 2022-22\* 31 31 930 86 129 .667 30.0 126 288 .438 10 54 .185 53 208 6.7 98 90 111 31 97 348 11.2 155 7 2023-24\* 35 34 921 .641 45 403 26.3 156 269 .580 25 61 .410 66 103 43 194 237 6.8 105 6 74 89 72 11.5 3 .000 2024-25 0 52 17.4 5 13 385 0 2 1.000 2 4 6 2.0 4 0 3 5 3 4 1 3.7 1 1 CAREER 98 94 2650 27.0 482 173 210 318 .660 143 473 292 232 1040 391 812 48 .277 616 6.3 15 213 279 112 10.6

\* at Penn State

V



	<b>10</b> G // 5-10 // Gr. // 0	JAN NWA	ABA	<ul> <li>Ø @jane11nwa</li> <li>Ø @jane11nwa</li> <li>X @janenwaba</li> </ul>	ba
	SEASON HIGHS			R HIGHS	
- YO	Points // 9 (2x), Last: Butler (1) FG Made // 4, Austin Peay (11/	8/24)	FG Made // 8,	San Francisco (02/01/24) San Francisco (02/01/24)	
VANDERBILT	FG Attempts // 10, Austin Peay 3-Pt Made // 3, Butler (11/17/2		-	// 18, Pacific (02/22/24) 3 (2x), Last: Butler (11/17/24)	
10 /	<b>3-Pt Attempt</b> // 3, Butler (11/1	-		// 7, at Saint Mary's (01/07/23)	
	FT Made // 1, Austin Peay (11/3	8/24)	FT Made // 8,	Gonzaga (12/29/22)	
	FT Attempt // 1, Austin Peay (1			12, Cal State LA (12/29/23)	
	Rebounds // 6, Lipscomb (11/-			12 (3x), Last: at LMU (01/27/24)	
	Assists // 3, Lipscomb (11/4/24			t San Francisco (02/01/24)	
	<b>Steals</b> // 2, Austin Peay (11/8/2			al State LA (12/29/23)	
	Blocks // 2, Austin Peay (11/8/	-		k), Last: Austin Peay (11/8/24)	
*	Minutes // 26, Butler (11/17/24	1)	Minutes // 40	(2x), Last: Gonzaga (02/24/24)	
<ul> <li>Scored a season-high 9 pts vs. Austin Peay (</li> </ul>	Nov. 8) and Butler (Nov. 17)	SUPERLATIVES	24-25 CAREER	SUPERLATIVES 24-25	CAREER
<ul> <li>Played four seasons at Pepperdine</li> </ul>		10+ POINTS	36	3+ STEALS	8
All-WCC Honorable Mention ('24)		15+ POINTS	9	2+ BLOCKS 1 DOUBLE-DOUBLES	9 11
Collected 11 career double-doubles, with nine	coming during '23-24	20+ POINTS	1	LED VANDY IN PTS	
		30+ POINTS			

VANDERBILT WOMEN'S BASKETBALL GAME NOTES

GAME 5 • vs. HAMPTON

\_ \_

- -

- -

1

- -

- -

- -

1

• Averaged 10.0 pts, 6.9 reb, 2.6 ast, & 1.1 stl over the last two seasons

• 19 double-digit scoring games in '23-24 led the Waves

• Appeared in 108 collegiate games with 66 starts

## **GAME-BY-GAME**

10+ REBS

3+ ASSISTS

MADE 3+ 3-PT FG

2

14

31

1

\_ \_

1

LED VANDY IN REB

LED VANDY IN AST

LED VANDY IN STL

LED VANDY IN BLK

								E-D	T-G											
DATE	OPPONENT	GS	MIN	FGM/A	FG%	3FG/A	3P%	FTM/A	FG%	OFF	DEF	тот	AVG	PF	AST	т/о	BLK	STL	PTS	AVG
11.4.24	LIPSCOMB	*	22:39	3-4	.750	0-0	.000	0-0	.000	1	5	6	6.0	2	3	1	0	1	6	6.0
11.8.24	AUSTIN PEAY	*	20:30	4-10	.400	0-2	.000	1-1	1.000	3	0	3	4.5	1	2	0	2	2	9	7.5
<u>11.14.24</u>	AT SOUTH FLORID	A *	22:54	2-7	.286	0-2	.000	0-0	.000	0	З	3	4.0	1	1	1	0	1	4	6.3
<u>11.17.24</u>	BUTLER	*	25:51	3-4	.750	3-3	1.000	0-0	.000	2	2	4	4.0	2	1	2	1	1	9	7.0
<u>11.20.24</u>	HAMPTON																			
<u>11.22.24</u>	SAMFORD																			
<u>11.26.24</u>	VS. ARIZONA																			
<u>11.27.24</u>	VS. CAL/MICH. ST.																			
<u>12.4.24</u>	APPALACHIAN ST.																			
<u>12.14.24</u>	EVANSVILLE																			
<u>12.19.24</u>	AT DAYTON																			
12.21.24	WEST GEORGIA																			
12.29.24	I ALABAMA A&M																			
1.2.25	GEORGIA																			
1.5.25	KENTUCKY																			
1.9.25	AT OLE MISS																			
1.13.25	AT LSU																			
1.19.25	TENNESSEE																			
1.23.25	ARKANSAS																			
1.26.25	AT ALABAMA																			
1.30.25	AT FLORIDA																			
2.2.25	OLE MISS																			
2.6.25	AT TEXAS																			
2.13.25	MISSISSIPPI STATE	Ξ																		
2.16.25	AT AUBURN																			
2.20.25	AT OKLAHOMA																			
	SOUTH CAROLINA																			
2.27.25	TEXAS A&M																			
3.2.25	AT MISSOURI																			
TOTAL		4	91:54	12-25	.480	3-7	.429	1-1	1.000	6	10	16	4.0	6	7	4	3	5	28	7.0

## **CAREER STATS**

YEAR	GP	GS	MIN	AVG	FG	FGA	РСТ	3FG	3FGA	3PCT	FT	FTA	PCT	OFF	DEF	тот	AVG	PF	FO	AST	то	BLK	STL	PTS	AVG
2020-21	* 23	1	335	14.6	35	76	.461	0	3	.000	10	25	.400	35	42	77	3.3	27	0	12	24	5	19	80	3.5
2021-22	* 23	4	364	15.8	45	100	.450	5	24	.208	17	23	.739	26	51	77	3.3	51	4	21	27	10	16	112	4.9
2022-22	* 29	29	920	31.7	95	244	.389	18	69	.261	61	94	.649	79	98	177	6.1	76	2	70	65	10	28	269	9.3
2023-24	* 30	30	930	31.0	131	314	.417	12	54	.222	47	84	.560	79	149	228	7.6	74	1	84	122	19	39	321	10.7
2024-25	4	4	92	23.0	12	25	.480	3	7	.429	1	1	1.000	6	10	16	4.0	6	0	7	4	3	5	28	7.0
CAREER	109	68	2641	24.2	318	759	.419	38	157	.242	136	227	.599	225	350	575	5.3	234	7	194	242	47	107	810	7.4

\* at Pepperdine





ര

GAME 5 • vs. HAMPTON

@jordynoliver11

J @jordynoliver11

🕅 @jordynoliver11

24-25 CAREER

- -

- -

- -

- -

1

2

1

\_ \_

6

З

З

2

6

12

6

5

## G // 5-10 // Gr. // Prosper, Texas (Baylor • Duke)

**Points** // 4 (2x), Last: at South Florida (11/14/24) FG Made // 2, at South Florida (11/14/24) FG Attempts // 7, at South Florida (11/14/24) FT Made // 2, Austin Peay (11/8/24) FT Attempt // 2, Austin Peay (11/8/24) Rebounds // 7 (2x), Last: at South Florida (11/14/24) Steals // 2 (2x), Last: Butler (11/17/24)

## **CAREER HIGHS**

24-25 CAREER

10

2

- -

- -

- -

З

45

- -

- -

- -

\_ \_

\_ \_

2

Points // 15 (2x), Last: Western Kentucky (11/15/23) FG Made // 7, Western Kentucky (11/15/23) FG Attempts // 11, vs. Jackson State (03/21/21) **3-Pt Made //** 1 (3x), Last: Northern Iowa (11/25/23) **3-Pt Attempt** // 2 (2x), Last: at Kansas (01/15/20) FT Made // 4, Grambling State (11/08/19) FT Attempt // 6, Grambling State (11/08/19) **Rebounds** // 11 (2x), Last: Northern Iowa (11/25/23) Assists // 10, Northwestern State (12/18/20) Steals // 4 (2x), Last: at Mississippi State (01/04/24) Blocks // 3, TCU (01/26/21) Minutes // 34 (2x), Last: Dayton (12/30/23)

SUPERLATIVES

DOUBLE-DOUBLES

LED VANDY IN PTS

LED VANDY IN REB

LED VANDY IN AST

LED VANDY IN STL

LED VANDY IN BLK

3+ STEALS

2+ BLOCKS

<ul> <li>Started a career-high 23 games in her first season at Vanderbilt</li> </ul>	SUPERLATIVES
• Appeared in 117 collegiate games with 37 starts	10+ POINTS
	15+ POINTS
<ul> <li>Shot 70% from the field or better in 10 games in '23-24</li> </ul>	20+ POINTS
<ul> <li>Averaged a career-best 5.3 pts &amp; 4.9 reb per game in '23-24</li> </ul>	30+ POINTS
<ul> <li>Played two years at Baylor ('19-21) then one season at Duke ('22-23)</li> </ul>	MADE 3+ 3-PT FG

Played two years at Baylor ('19-21) then one season at Duke ('22-23)

• ESPN 5-Star Recruit & McDonald's All-American ('19)

SEC First-Year Academic Honor Roll ('24)

## GAME-BV-GAME

10+ REBS

3+ ASSISTS

								E-D	I-G											
DATE	OPPONENT	GS	MIN	FGM/A	FG%	3FG/A	3P%	FTM/A	FG%	OFF	DEF	тот	AVG	PF	AST	т/о	BLK	STL	PTS	AVG
11.4.24	LIPSCOMB	*	19:02	1-2	.500	0-0	.000	0-0	.000	З	1	4	4.0	1	2	2	0	0	2	2.0
11.8.24	AUSTIN PEAY	*	23:00	1-4	.250	0-0	.000	2-2	1.000	2	5	7	5.5	1	2	1	0	0	4	3.0
11.14.24	AT SOUTH FLORID	4 *	29:24	2-7	.286	0-0	.000	0-0	.000	4	З	7	6.0	1	3	1	0	2	4	3.3
<u>11.17.24</u>	BUTLER	*	32:48	1-3	.333	0-0	.000	0-0	.000	1	2	З	5.3	2	6	1	0	2	2	3.0
<u>11.20.24</u>	HAMPTON																			
<u>11.22.24</u>	SAMFORD																			
<u>11.26.24</u>	VS. ARIZONA																			
<u>11.27.24</u>	VS. CAL/MICH. ST.																			
<u>12.4.24</u>	APPALACHIAN ST.																			
<u>12.14.24</u>	EVANSVILLE																			
<u>12.19.24</u>	AT DAYTON																			
<u>12.21.24</u>	WEST GEORGIA																			
<u>12.29.24</u>	ALABAMA A&M																			
1.2.25	GEORGIA																			
1.5.25	KENTUCKY																			
1.9.25	AT OLE MISS																			
1.13.25	AT LSU																			
1.19.25	TENNESSEE																			
1.23.25	ARKANSAS																			
1.26.25	AT ALABAMA																			
<u>1.30.25</u>	AT FLORIDA																			
2.2.25	OLE MISS																			
2.6.25	AT TEXAS																			
2.13.25	MISSISSIPPI STATE																			
2.16.25	AT AUBURN																			
<u>2.20.25</u>	AT OKLAHOMA																			
2.23.25	SOUTH CAROLINA																			
2.27.25	TEXAS A&M																			
3.2.25	AT MISSOURI																			
TOTAL		4	104:13	5-16	.313	0-0	.000	2-2	1.000	10	11	21	5.3	5	13	5	0	4	12	3.0

#### CAREER STATS YEAR GP GS MIN AVG 2019-20\* 23 0 220 9.6 3FG 3FGA 3PCT FT FTA PCT OFF DEF TOT AVG FG FGA РСТ PF FO то BLK STL PTS AVG AST 25 62 .403 13 31 .419 33 38 1.719 0 54 26 9 9 65 2.8 2020-21\* 25 27 .593 19 2<u>79</u> 11.2 0 .000 19 100 3 42 80 525 0 62 2.5 0 50 19 8 4.0 16 37 2021-22^ MISSED SEASON DUE TO INJURY 2022-23^ 33 7 571 17.3 56 121 .463 000 28 0 38 9 31 124 0 12 32 .375 89 116 3.5 63 3.8 27 2023-24 32 23 852 58 26.6 76 131 .580 2 .500 26 .615 100 158 4.9 42 0 92 47 9 33 169 5.3 1 2024-25 4 4 104 26.1 0 2 1.000 10 5 16 313 0 .000 11 21 5.3 5 0 13 5 0 4 12 3.0 470 CAREER 117 37 2027 17.3 59 118 .500 125 270 35 96 204 410 .498 13 .231 395 113 0 272 135 3 3.4 4.0

\*at Baylor ^at Duke





V



## F // 6-2 // So. // Phoenix, Ariz. (Perry HS)

### **SEASON HIGHS**

**Points** // 25, Lipscomb (11/4/24) FG Made // 12, Lipscomb (11/4/24) FG Attempts // 17, Lipscomb (11/4/24) 3-Pt Made // --**3-Pt Attempt** // 1 (2x), Last: Butler (11/17/24) FT Made // 6, Butler (11/17/24) FT Attempt // 8, Butler (11/17/24) **Rebounds** // 14, Lipscomb (11/4/24) Assists // 3, Butler (11/17/24) Steals // 5, Lipscomb (11/4/24) Blocks // --Minutes // 28, at South Florida (11/14/24)

**Points** // 28, at Georgia (02/11/24) **FG Made** // 12 (2x), Last: Lipscomb (11/4/24) **FG Attempts** // 17, Lipscomb (11/4/24) **3-Pt Made //** 1 (2x), Last: at Texas A&M (02/15/24) **3-Pt Attempt** // 1 (11x), Last: Butler (11/17/24) FT Made // 9, LSU (02/08/24) FT Attempt // 10, LSU (02/08/24) **Rebounds** // 15, vs. Florida (03/07/24) Assists // 3 (2x), Last: Radford (12/31/23) Steals // 5, Lipscomb (11/4/24) Blocks // 2 (4x), Last: vs. Florida (03/07/24) Minutes // 34 (2x), Last: vs. Florida (03/07/24)

 $\nabla$ 

**CAREER HIGHS** 

<ul> <li>Comes into Wednesday on a seven-game double-digit scoring streak</li> </ul>	SUPERLATIVES	24-25	CAREER	SUPERLATIVES	24-25	CAREER
• One of eight NCAA Division I players to average over 19.0 ppg & 10.5 rpg	10+ POINTS	4	18	3+ STEALS	2	6
<ul> <li>Leads the team in rebounds (10.5 rpg) and is second in scoring (19.8 ppg)</li> </ul>	15+ POINTS	З	8	2+ BLOCKS		4
	20+ POINTS	2	З	DOUBLE-DOUBLES	3	7
<ul> <li>Ranks second in NCAA Division I in double-doubles with three</li> </ul>	30+ POINTS			LED VANDY IN PTS	2	6
<ul> <li>SEC Freshman of the Week Program Record Five Times in '23-24</li> </ul>	MADE 3+ 3-PT FG			LED VANDY IN REB LED VANDY IN AST	4	12
• Made 11 starts as a true freshman & started the last 10 games of '23-24	10+ REBS	З	7	LED VANDY IN AST	1	4
• All-SEC Freshman Team ('24)	3+ ASSISTS	1	3	LED VANDY IN BLK		7

## GAME-BV-GAME

						G	AIMI	E-B	Y-G		1 -									
DATE	OPPONENT	GS	MIN	FGM/A	FG%	3FG/A	3P%	FTM/A	FG%	OFF	DEF	тот	AVG	PF	AST	T/O	BLK	STL	PTS	AVG
11.4.24	LIPSCOMB	*	23:39	12-17	.706	0-0	.000	1-1	1.000	6	8	14	14.0	4	1	2	0	5	25	25.0
11.8.24	AUSTIN PEAY	*	18:11	5-9	.556	0-0	.000	3-5	.600	З	7	10	12.0	0	0	2	0	0	13	19.0
<u>11.14.24</u>	AT SOUTH FLORIDA	*	27:40	8-16	.500	O-1	.000	1-2	.500	2	8	10	11.3	2	0	1	0	1	17	18.3
<u>11.17.24</u>	BUTLER	*	23:18	9-15	.600	O-1	.000	6-8	.750	2	6	8	10.5	2	3	1	0	4	24	19.8
<u>11.20.24</u>	HAMPTON																			
<u>11.22.24</u>	SAMFORD																			
<u>11.26.24</u>	VS. ARIZONA																			
<u>11.27.24</u>	VS. CAL/MICH. ST.																			
<u>12.4.24</u>	APPALACHIAN ST.																			
<u>12.14.24</u>	EVANSVILLE																			
<u>12.19.24</u>	AT DAYTON																			
<u>12.21.24</u>	WEST GEORGIA																			
<u>12.29.24</u>	ALABAMA A&M																			
1.2.25	GEORGIA																			
<u>1.5.25</u>	KENTUCKY																			
<u>1.9.25</u>	AT OLE MISS																			
1.13.25	AT LSU																			
1.19.25	TENNESSEE																			
1.23.25	ARKANSAS																			
1.26.25	AT ALABAMA																			
<u>1.30.25</u>	AT FLORIDA																			
2.2.25	OLE MISS																			
2.6.25	AT TEXAS																			
2.13.25	MISSISSIPPI STATE																			
2.16.25	AT AUBURN																			
<u>2.20.25</u>	AT OKLAHOMA																			
2.23.25	SOUTH CAROLINA																			
2.27.25	TEXAS A&M																			
3.2.25	AT MISSOURI																			
TOTAL		4	92:48	34-57	.596	0-2	.000	11-16	.688	13	29	42	10.5	8	4	6	0	10	79	19.8

YEAR	GP	GS	MIN	AVG	FG	FGA	PCT	3FG	3FGA	3PCT	FT	FTA	PCT	OFF	DEF	TOT	AVG	PF	FO	AST	то	BLK	STL	PTS	AVG
2023-24	33	11	634	19.2	112	267	.419	2	9	.222	68	102	.667	63	112	175	5.3	86	2	22	55	15	33	294	8.9
2024-25	4	4	93	23.2	34	57	.596	0	2	.000	11	16	.688	13	29	42	10.5	8	0	4	6	0	10	79	19.8
CAREER	37	15	727	19.6	146	324	.451	2	11	.182	79	118	.669	76	141	217	5.9	94	2	26	61	15	43	373	10.1



# 13 JUSTINE PISSOTT

@justinepissott
 @j.ussssyyy
 @justinepissott

## G/F // 6-4 // Jr. // Toms River, N.J. (Tennessee)

**SEASON HIGHS** 

Points // 4, Butler (11/17/24) FG Made // 1, Butler (11/17/24) FG Attempts // 4, Butler (11/17/24) 3-Pt Made // --3-Pt Attempt // 2, Butler (11/17/24) FT Made // 2, Butler (11/17/24) FT Attempt // 2, Butler (11/17/24) Rebounds // 6, Butler (11/17/24) Assists // --Steals // --Blocks // --Minutes // 14, Butler (11/17/24) Points // 17, Dayton (12/20/23) FG Made // 6, Dayton (12/20/23) FG Attempts // 13, Radford (12/31/23) 3-Pt Made // 5, Dayton (12/20/23) 3-Pt Attempt // 8, Georgia (03/03/24) FT Made // 3, vs. Alabama State (11/20/23) FT Attempt // 3, vs. Alabama State (11/20/23) Rebounds // 6 (3x), Last: Butler (11/17/24) Assists // 4 (2x), Last: at UT Martin (11/09/23) Steals // 2 (2x), Last: at Missouri (02/29/24) Blocks // 3, at UT Martin (11/09/23) Minutes // 33 (2x), Last: Georgia (03/03/24)

 $\nabla$ 

**CAREER HIGHS** 

# Made her 2024-25 debut vs. Butler on Nov. 17 and scored 4 pts Appeared in 33 games and made 28 starts in her first season at Vanderbilt in '23-24

Registered double-digit points in eight games

• Averaged 1.6 3-pt FGM per game in '23-24

• Played one seasons at Tennessee

Majoring in Human & Organizational Development

#### SUPERLATIVES 24-25 CAREER SUPERLATIVES 24-25 CAREER 10+ POINTS - -7 3+ STEALS - -- -2+ BLOCKS 2 15+ POINTS - -- -2 DOUBLE-DOUBLES - -- -20+ POINTS - -- -LED VANDY IN PTS - -- -30+ POINTS - -LED VANDY IN REB - -MADE 3+ 3-PT FG \_ \_ 10 I ED VANDY IN AST - -- -10+ REBS \_ \_ - -LED VANDY IN STL - -- -3+ ASSISTS - -З LED VANDY IN BLK \_ \_ 5


## **GAME-BY-GAME**

_	-																			
DATE	OPPONENT	GS	MIN	FGM/A	A FG%	3FG/A			A FG%			тот	AVG	PF	AST	т/о	BLK	STL	PTS	AVG
11.4.24	LIPSCOMB								CHES D		-									
11.8.24	AUSTIN PEAY								CHES D		-									
11.14.24	AT SOUTH FLORIDA	4							CHES D	ECISIO	NC									
11.17.24	BUTLER		14:22	1-4	.250	0-2	.000	2-2	1.000	2	4	6	6.0	2	0	1	0	0	4	4.0
	HAMPTON																			
	SAMFORD																			
<u>11.26.24</u>	VS. ARIZONA																			
<u>11.27.24</u>	VS. CAL/MICH. ST.																			
12.4.24	APPALACHIAN ST.																			
<u>12.14.24</u>	EVANSVILLE																			
<u>12.19.24</u>	AT DAYTON																			
<u>12.21.24</u>	WEST GEORGIA																			
12.29.24	ALABAMA A&M																			
1.2.25	GEORGIA																			
1.5.25	KENTUCKY																			
1.9.25	AT OLE MISS																			
1.13.25	AT LSU																			
1.19.25	TENNESSEE																			
1.23.25	ARKANSAS																			
1.26.25	AT ALABAMA																			
1.30.25	AT FLORIDA																			
2.2.25	OLE MISS																			
2.6.25	AT TEXAS																			
2.13.25	MISSISSIPPI STATE																			
2.16.25	AT AUBURN																			
2.20.25	AT OKLAHOMA																			
2.23.25	SOUTH CAROLINA																			
2.27.25	TEXAS A&M																			
3.2.25	AT MISSOURI																			
TOTAL		0	14:22	1-4	.250	0-2	.000	2-2	1.000	2	4	6	6.0	2	0	1	0	0	4	4.0

#### **CAREER STATS**

YEAR	GP	GS	MIN	AVG	FG	FGA	РСТ	3FG	3FGA	3PCT	FT	FTA	РСТ	OFF	DEF	TOT	AVG	PF	FO	AST	то	BLK	STL	PTS	AVG
2022-23*	27	0	189	7.0	20	60	.333	12	46	.261	2	2	1.000	6	20	26	1.0	20	0	10	12	4	1	54	2.0
2023-24	33	28	698	21.2	80	225	.356	52	141	.369	12	16	.750	14	57	71	2.2	54	1	25	40	17	10	224	6.8
2024-25	1	0	14	14.4	1	4	.250	0	2	.000	2	2	1.000	2	4	6	6.0	2	0	0	1	0	0	4	4.0
CAREER	61	28	902	14.8	101	289	.349	64	189	.339	16	20	.800	22	81	103	1.7	76	1	35	53	21	11	282	4.6

\*at Tennessee



14 AIYANA MITCHELL

@AiyanaMitchell7

d @aiyanamitchell2

aiyanajm22 @

## F // 6-4 // So. // Colorado Springs, Colo. (Fountain-Fort Carson HS)

## **SEASON HIGHS**

Points // 8, Lipscomb (11/4/24) FG Made // 3 2(x), Last: Butler (11/17/24) FG Attempts // 5, Butler (11/17/24) 3-Pt Made // --3-Pt Attempt // --FT Made // 2, Lipscomb (11/4/24) FT Attempt // 5, Lipscomb (11/4/24) Rebounds // 5 (2x), Last: Butler (11/17/24) Assists // 1, Butler (11/17/24) Steals // 1, at South Florida (11/14/24) Blocks // 1, Lipscomb (11/4/24) Minutes // 16, Austin Peay (11/8/24)

## CAREER HIGHS

Points // 8, Lipscomb (11/4/24) FG Made // 3 2(x), Last: Butler (11/17/24) FG Attempts // 5, Butler (11/17/24) 3-Pt Made // --3-Pt Attempt // --FT Made // 2, Lipscomb (11/4/24) FT Attempt // 5, Lipscomb (11/4/24) Rebounds // 5 (2x), Last: Butler (11/17/24) Assists // 1, Butler (11/17/24) Steals // 1, at South Florida (11/14/24) Blocks // 1 (5x), Last: Lipscomb (11/4/24) Minutes // 16, Austin Peay (11/8/24)

 $\nabla$ 

Averaging 5.3 ppg and 4.0 rpg in four games in '24-25

Scored a career-high 8 pts vs. Lipscomb in the '24-25 season opener

Comes into Wed. pulling down a career-high 5 reb. in back-to-back games

• Appeared in 15 games as a true freshman

Fourth player in program history from Colorado

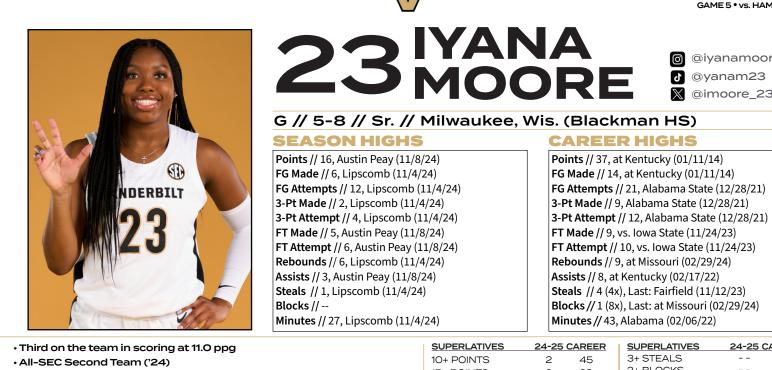
• SEC First -Year Academic Honor Roll ( '24)

SUPERLATIVES	24-25 (	CAREER	SUPERLATIVES	24-25	CAREER
10+ POINTS			3+ STEALS		
15+ POINTS			2+ BLOCKS		
20+ POINTS			DOUBLE-DOUBLES		
30+ POINTS			LED VANDY IN PTS		
MADE 3+ 3-PT FG			LED VANDY IN REB		
10+ REBS			LED VANDY IN AST		
			LED VANDY IN STL		
3+ ASSISTS			LED VANDY IN BLK	1	4
			A CONTRACTOR OF		

## **GAME-BY-GAME**

							AIMI	E-B	T-G											
DATE	OPPONENT	GS	MIN	FGM/A	FG%	3FG/A	3P%	FTM/A	FG%	OFF	DEF	тот	AVG	PF	AST	T/O	BLK	STL	PTS	AVG
<u>11.4.24</u>	LIPSCOMB		11:58	3-4	.750	0-0	.000	2-5	.400	1	1	2	2.0	0	0	0	1	0	8	8.0
<u>11.8.24</u>	AUSTIN PEAY		16:19	2-4	.500	0-0	.000	1-2	.500	2	2	4	3.0	2	0	0	0	0	5	6.5
<u>11.14.24</u>	AT SOUTH FLORIDA	4	12:20	1-3	.333	0-0	.000	0-0	.000	З	2	5	3.7	1	0	0	0	1	2	5.0
<u>11.17.24</u>	BUTLER		14:11	3-5	.600	0-0	.000	0-1	.000	4	1	5	4.0	0	1	З	0	0	6	5.3
<u>11.20.24</u>	HAMPTON																			
11.22.24	SAMFORD																			
<u>11.26.24</u>	VS. ARIZONA																			
11.27.24	VS. CAL/MICH. ST.																			
12.4.24	APPALACHIAN ST.																			
12.14.24	EVANSVILLE																			
12.19.24	AT DAYTON																			
<u>12.21.24</u>	WEST GEORGIA																			
12.29.24	ALABAMA A&M																			
1.2.25	GEORGIA																			
1.5.25	KENTUCKY																			
1.9.25	AT OLE MISS																			
1.13.25	AT LSU																			
1.19.25	TENNESSEE																			
1.23.25	ARKANSAS																			
1.26.25	AT ALABAMA																			
1.30.25	AT FLORIDA																			
2.2.25	OLE MISS																			
2.6.25	AT TEXAS																			
2.13.25	MISSISSIPPI STATE																			
2.16.25	AT AUBURN																			
2.20.25	AT OKLAHOMA																			
2.23.25	SOUTH CAROLINA																			
2.27.25	TEXAS A&M																			
3.2.25	AT MISSOURI																			
TOTAL		0	54:49	9-16	.563	0-0	.000	3-8	.375	10	6	16	4.0	3	1	3	1	1	21	5.3

YEAR C	GΡ	GS	MIN	AVG	FG	FGA	PCT	3FG	3FGA	3PCT	FT	FTA	PCT	OFF	DEF	TOT	AVG	PF	FO	AST	то	BLK	STL	PTS	AVG
2023-24	15	0	58	3.9	6	11	.545	0	0	.000	2	4	.500	4	7	11	0.7	10	0	0	3	4	0	14	0.9
2024-25	4	0	55	13.7	9	16	.563	0	0	.000	3	8	.375	10	6	16	4.0	3	0	1	3	1	1	21	5.3
CAREER	19	0	113	6.0	15	27	.556	0	0	.000	5	12	.417	14	13	27	1.4	13	0	1	6	5	1	35	1.8



Scored 20 or more points in 9 games in '23-24

• Led the team at 14.2 ppg in '23-24

• Her 17.6 ppg in SEC games ranked 6th in the conference

• Needs 56 more points to score 1,000 career points

Majoring in Human & Organizational Development

SUPERLATIVES	24-25	CAREER	SUPERLATIVES	24-25	CAREER
10+ POINTS	2	45	3+ STEALS		12
15+ POINTS	2	29	2+ BLOCKS		
20+ POINTS		13	DOUBLE-DOUBLES		
30+ POINTS		2	LED VANDY IN PTS	1	30
MADE 3+ 3-PT FG		21	LED VANDY IN REB		
10+ REBS			LED VANDY IN AST	1	13
		~~	LED VANDY IN STL		9
3+ ASSISTS	-1	32	LED VANDY IN BLK		4

VANDERBILT WOMEN'S BASKETBALL GAME NOTES

Ø

GAME 5 • vs. HAMPTON

@iyanamoore\_

ð @yanam23 X @imoore 23

## **GAME-BV-GAME**

								E-D	I-G											
DATE	OPPONENT	GS	MIN	FGM/A	FG%	3FG/A	3P%	FTM/A	FG%	OFF	DEF	TOT	AVG	PF	AST	T/O	BLK	STL	PTS	AVG
11.4.24	LIPSCOMB	*	27:18	6-12	.500	2-4	.500	1-1	1.000	З	З	6	6.0	1	1	1	0	1	15	15.0
11.8.24	AUSTIN PEAY	*	24:23	5-8	.625	1-3	.333	5-6	.833	1	2	З	4.5	3	3	2	0	0	16	15.5
11.14.24	AT SOUTH FLORIDA		12:04	1-3	.333	0-2	.000	0-2	.000	0	0	0	3.0	2	0	0	0	0	2	11.O
11.17.24	BUTLER						DN	P-COACH	HES DEC	CISION										
11.20.24	HAMPTON																			
11.22.24	SAMFORD																			
11.26.24	VS.ARIZONA																			
11.27.24	VS. CAL/MICH. ST.																			
12.4.24	APPALACHIAN ST.																			
12.14.24	EVANSVILLE																			
12.19.24	AT DAYTON																			
12.21.24	WESTGEORGIA																			
12.29.24	ALABAMA A&M																			
1.2.25	GEORGIA																			
1.5.25	KENTUCKY																			
1.9.25	AT OLE MISS																			
1.13.25	ATLSU																			
1.19.25	TENNESSEE																			
1.23.25	ARKANSAS																			
1.26.25	ATALABAMA																			
1.30.25	AT FLORIDA																			
2.2.25	OLE MISS																			
2.6.25	ATTEXAS																			
2.13.25	MISSISSIPPI STATE																			
2.16.25	ATAUBURN																			
2.20.25	ATOKLAHOMA																			
2.23.25	SOUTH CAROLINA																			
2.27.25	TEXAS A&M																			
3.2.25	AT MISSOURI																			
TOTAL		2	63:46	12-23	.522	3-9	.333	6-9	.667	4	5	9	3.0	6	4	з	0	1	33	11.O

#### **CAREER STATS**

20																								
GP	GS	MIN	AVG	FG	FGA	РСТ	3FG	3FGA	3PCT	FT	FTA	РСТ	OFF	DEF	тот	AVG	PF	FO	AST	то	BLK	STL	PTS	AVG
35	17	1136	32.5	148	396	.374	79	207	.382	69	86	.802	32	71	103	2.9	67	1	89	99	6	55	444	12.7
									MI	SSED	SEA:	SON D	UE TO	D INJU	JRY									
33	33	1089	33.0	151	399	.378	57	171	.333	110	133	.827	32	83	115	3.5	81	0	91	83	3	45	469	14.2
3	2	64	21.3	12	23	.522	3	9	.333	6	9	.667	4	5	9	3.0	6	0	4	3	0	1	33	11.0
71	52	2289	32.2	311	818	.380	139	387	.359	185	228	.811	68	159	227	3.2	154	1	184	185	9	101	946	13.3
	35 33 3	35 17 33 33 3 2	35       17       1136         33       33       1089         3       2       64	35       17       1136       32.5         33       33       1089       33.0         3       2       64       21.3	35         17         1136         32.5         148           33         33         1089         33.0         151           3         2         64         21.3         12	35       17       1136       32.5       148       396         33       33       1089       33.0       151       399         3       2       64       21.3       12       23	35         17         1136         32.5         148         396         .374           33         33         1089         33.0         151         399         .378           3         2         64         21.3         12         23         .522	35         17         1136         32.5         148         396         .374         79           33         33         1089         33.0         151         399         .378         57           3         2         64         21.3         12         23         .522         3	35       17       1136       32.5       148       396       .374       79       207         33       33       1089       33.0       151       399       .378       57       171         3       2       64       21.3       12       23       .522       3       9	35       17       1136       32.5       148       396       .374       79       207       .382         33       33       1089       33.0       151       399       .378       57       171       .333         3       2       64       21.3       12       23       .522       3       9       .333	35       17       1136       32.5       148       396       .374       79       207       .382       69         MISSEE         33       33       1089       33.0       151       399       .378       57       171       .333       110         3       2       64       21.3       12       23       .522       3       9       .333       6	35       17       1136       32.5       148       396       .374       79       207       .382       69       86         MISSED SEA         33       33       1089       33.0       151       399       .378       57       171       .333       110       133         3       2       64       21.3       12       23       .522       3       9       .333       6       9	35       17       1136       32.5       148       396       .374       79       207       .382       69       86       .802         MISSED SEASON D         33       33       1089       33.0       151       399       .378       57       171       .333       110       133       .827         3       2       64       21.3       12       23       .522       3       9       .333       6       9       .667	35       17       1136       32.5       148       396       .374       79       207       .382       69       86       .802       32         MISSED SEASON DUE TO         33       33       1089       33.0       151       399       .378       57       171       .333       110       133       .827       32         3       2       64       21.3       12       23       .522       3       9       .333       6       9       .667       4	35       17       1136       32.5       148       396       .374       79       207       .382       69       86       .802       32       71         MISSED SEASON DUE TO INJU         33       33       1089       33.0       151       399       .378       57       171       .333       110       133       .827       32       83         3       2       64       21.3       12       23       .522       3       9       .333       6       9       .667       4       5	35       17       1136       32.5       148       396       .374       79       207       .382       69       86       .802       32       71       103         MISSED SEASON DUE TO INJURY         33       33       1089       33.0       151       399       .378       57       171       .333       110       133       .827       32       83       115         3       2       64       21.3       12       23       .522       3       9       .333       6       9       .667       4       5       9	35       17       1136       32.5       148       396       .374       79       207       .382       69       86       .802       32       71       103       2.9         MISSED SEASON DUE TO INJURY         33       33       1089       33.0       151       399       .378       57       171       .333       110       133       .827       32       83       115       3.5         3       2       64       21.3       12       23       .522       3       9       .333       6       9       .667       4       5       9       3.0	35       17       1136       32.5       148       396       .374       79       207       .382       69       86       .802       32       71       103       2.9       67         MISSED SEASON DUE TO INJURY         33       33       1089       33.0       151       399       .378       57       171       .333       110       133       .827       32       83       115       3.5       81         3       2       64       21.3       12       23       .522       3       9       .333       6       9       .667       4       5       9       3.0       6	35       17       1136       32.5       148       396       .374       79       207       .382       69       86       .802       32       71       103       2.9       67       1         MISSED SEASON DUE TO INJURY         33       33       1089       33.0       151       399       .378       57       171       .333       110       133       .827       32       83       115       3.5       81       0         3       2       64       21.3       12       23       .522       3       9       .333       6       9       .667       4       5       9       3.0       6       0	35       17       1136       32.5       148       396       .374       79       207       .382       69       86       .802       32       71       103       2.9       67       1       89         MISSED SEASON DUE TO INJURY         33       33       1089       33.0       151       399       .378       57       171       .333       110       133       .827       32       83       115       3.5       81       0       91         3       2       64       21.3       12       23       .522       3       9       .333       6       9       .667       4       5       9       3.0       6       0       4	35       17       1136       32.5       148       396       .374       79       207       .382       69       86       .802       32       71       103       2.9       67       1       89       99         MISSED SEASON DUE TO INJURY         33       33       1089       33.0       151       399       .378       57       171       .333       110       133       .827       32       83       115       3.5       81       0       91       83         3       2       64       21.3       12       23       .522       3       9       .333       6       9       .667       4       5       9       3.0       6       0       4       3	35       17       1136       32.5       148       396       .374       79       207       .382       69       86       .802       32       71       103       2.9       67       1       89       99       6         MISSED SEASON DUE TO INJURY         33       33       1089       33.0       151       399       .378       57       171       .333       110       133       .827       32       83       115       3.5       81       0       91       83       3         3       2       64       21.3       12       23       .522       3       9       .333       6       9       .667       4       5       9       3.0       6       0       4       3       0	35       17       1136       32.5       148       396       .374       79       207       .382       69       86       .802       32       71       103       2.9       67       1       89       99       6       55         MISSED SEASON DUE TO INJURY         33       33       1089       33.0       151       399       .378       57       171       .333       110       133       .827       32       83       115       3.5       81       0       91       83       3       45         3       2       64       21.3       12       23       .522       3       9       .333       6       9       .667       4       5       9       3.0       6       0       4       3       0       1	35       17       1136       32.5       148       396       .374       79       207       .382       69       86       .802       32       71       103       2.9       67       1       89       99       6       55       444         MISSED SEASON DUE TO INJURY         33       33       1089       33.0       151       399       .378       57       171       .333       110       133       .827       32       83       115       3.5       81       0       91       83       3       45       469         3       2       64       21.3       12       23       .522       3       9       .333       6       9       .667       4       5       9       3.0       6       0       4       3       0       1       33

 $\nabla$ 

🖸 @a.makurat24





## G // 6-3 // So. // Sierakowice, Poland (Sopocka Akademia Tenisowa)

#### **SEASON HIGHS**

Points // 6, Austin Peay (11/8/24) FG Made // 2, Austin Peay (11/8/24) FG Attempts // 8, Lipscomb (11/4/24) 3-Pt Made // 2, Austin Peay (11/8/24) 3-Pt Attempt // 6, at South Florida (11/14/24) FT Made // --FT Attempt // --Rebounds // 4 (2x), Last: Austin Peay (11/8/24) Assists // 2, Austin Peay (11/8/24) Steals // 1, Butler (11/17/24) Blocks // 2, Austin Peay (11/8/24) Minutes // 18, Lipscomb (11/4/24)

#### **CAREER HIGHS**

Points // 18 (2x), Last: at South Carolina (01/28/24) FG Made // 6, at South Carolina (01/28/24) FG Attempts // 9 (3x), Last: at South Carolina (01/28/24) 3-Pt Made // 5, Western Kentucky (11/15/23) 3-Pt Attempt // 7 (2x), Last: at South Carolina (01/28/24) FT Made // 3, Western Kentucky (11/15/23) FT Attempt // 4, Western Kentucky (11/15/23) Rebounds // 7. at South Carolina (01/28/24) Assists // 3 (2x), Last: at Kentucky (01/11/24) Steals // 2, Kennesaw State (11/06/23) Blocks // 3, Florida (01/07/24) Minutes // 24, at South Carolina (01/28/24)

 $\nabla$ 

<ul> <li>Appeared in 3</li> </ul>	37 games and	l made three	starts at \	/anderbilt

• Made 29 3-pointers in '23-24

V

Shot 32.2% from behind the arc in '23-24

• Vanderbilt was 3-0 in games she started

Led the Commodores in scoring twice in '23-24

Majoring in Human & Organizational Development

SUPERLATIVES	24-25 0	CAREER	SUPERLATIVES	24-25	CAREER
10+ POINTS		3	3+ STEALS		
15+ POINTS		2	2+ BLOCKS	1	4
20+ POINTS			DOUBLE-DOUBLES		
30+ POINTS			LED VANDY IN PTS		2
MADE 3+ 3-PT FG		3	LED VANDY IN REB		1
		3	LED VANDY IN AST		
10+ REBS			LED VANDY IN STL		
3+ ASSISTS		2	LED VANDY IN BLK		4

#### **GAME-BY-GAME**

						G	AIMI	E-B	r-G											
DATE	OPPONENT	GS	MIN	FGM/A	FG%	3FG/A	3P%	FTM/A	FG%	OFF	DEF	тот	AVG	PF	AST	T/O	BLK	STL	PTS	AVG
<u>11.4.24</u>	LIPSCOMB		18:13	1-8	.125	1-5	.200	0-0	.000	1	З	4	4.0	1	0	1	0	0	3	3.0
<u>11.8.24</u>	AUSTIN PEAY		17:21	2-5	.400	2-5	.400	0-0	.000	0	4	4	4.0	1	2	1	2	0	6	4.5
<u>11.14.24</u>	AT SOUTH FLORIDA	4	14:16	1-7	.143	0-6	.000	0-0	.000	1	1	2	3.3	0	0	0	0	0	2	3.7
<u>11.17.24</u>	BUTLER		07:12	1-2	.500	1-1	1.000	0-0	.000	0	0	0	2.5	1	1	1	0	1	3	3.5
<u>11.20.24</u>	HAMPTON																			
<u>11.22.24</u>	SAMFORD																			
<u>11.26.24</u>	VS. ARIZONA																			
<u>11.27.24</u>	VS. CAL/MICH. ST.																			
<u>12.4.24</u>	APPALACHIAN ST.																			
<u>12.14.24</u>	EVANSVILLE																			
<u>12.19.24</u>	AT DAYTON																			
<u>12.21.24</u>	WEST GEORGIA																			
<u>12.29.24</u>	ALABAMA A&M																			
1.2.25	GEORGIA																			
1.5.25	KENTUCKY																			
1.9.25	AT OLE MISS																			
1.13.25	AT LSU																			
<u>1.19.25</u>	TENNESSEE																			
1.23.25	ARKANSAS																			
1.26.25	AT ALABAMA																			
1.30.25	AT FLORIDA																			
2.2.25	OLE MISS																			
2.6.25	AT TEXAS																			
2.13.25	MISSISSIPPI STATE																			
2.16.25	AT AUBURN																			
2.20.25	AT OKLAHOMA																			
2.23.25	SOUTH CAROLINA																			
2.27.25	TEXAS A&M																			
3.2.25	AT MISSOURI																			
TOTAL		0	57:02	5-22	.227	4-17	.235	0-0	.000	2	8	10	2.5	3	з	з	2	1	14	3.5

YEAR	GP	GS	MIN	AVG	FG	FGA	PCT	3FG	3FGA	3PCT	FT	FTA	PCT	OFF	DEF	TOT	AVG	PF	FO	AST	то	BLK	STL	PTS	AVG
2023-24	33	3	469	14.2	44	129	.341	29	90	.322	11	14	.786	12	37	49	1.5	29	0	19	32	13	10	128	3.9
2024-25	4	0	57	14.3	5	22	.227	4	17	.235	0	0	.000	2	8	10	2.5	3	0	3	3	2	1	14	3.5
CAREER	37	3	526	14.2	49	151	.325	33	107	.308	11	14	.786	14	45	59	1.6	32	0	22	35	15	11	142	3.8

24-25 CAREER

- -

- -

- -

- -

- -

- -

 $\nabla$ 



V

# 30 TRINITY @ @trinity.wilsonn @ @trinitywilson\_bts @ TrinityWilson30

## F // 6-3 // Fr. // Lakeville, Minn. (Lakeville North HS)

#### **CAREER HIGHS**

Points // 4, Austin Peay (11/8/24) FG Made // 2, Austin Peay (11/8/24) FG Attempts // 4 (2x), Last: Austin Peay (11/8/24) 3-Pt Made // --3-Pt Attempt // --FT Made // --FT Attempt // 2, Austin Peay (11/8/24) Rebounds // 5 (2x), Last: Austin Peay (11/8/24) Assists // 1, Lipscomb (11/4/24) Steals // --Blocks // --Minutes // 11, Lipscomb (11/4/24) Points // 4, Austin Peay (11/8/24) FG Made // 2, Austin Peay (11/8/24) FG Attempts // 4 (2x), Last: Austin Peay (11/8/24) 3-Pt Made // --FT Made // --FT Attempt // 2, Austin Peay (11/8/24) Rebounds // 5 (2x), Last: Austin Peay (11/8/24) Assists // 1, Lipscomb (11/4/24) Steals // --Blocks // --Minutes // 11, Lipscomb (11/4/24)

• Pulled down 5 reb and scored 2 pts in her debut vs. Lipscomb (11/4/24)	SUPERLATIVES	24-25 CAREER	SUPERLATIVES 2
Ranked the fifth-best player in Minnesota according to	10+ POINTS		3+ STEALS
PrepGirlsHoops.com	15+ POINTS		2+ BLOCKS
<ul> <li>Selected to Minnesota All-Star Basketball Game</li> </ul>	20+ POINTS		DOUBLE-DOUBLES
Collected over 1,000 pts and 1,000 reb during her prep career	30+ POINTS		LED VANDY IN PTS
All-state honorable mention ('23)	MADE 3+ 3-PT FG		LED VANDY IN REB
All-State honorable mention (23)	10+ REBS		LED VANDY IN AST
	3+ ASSISTS		LED VANDY IN STL
	01 A001010		LED VANDY IN BLK

**SEASON HIGHS** 

## **GAME-BY-GAME**

Date     Opponent     GS     MIN     FGM/A     SPG/A     SPG/A <th< th=""><th></th><th></th><th></th><th></th><th></th><th></th><th>G</th><th>AMI</th><th>E-B</th><th>Y-G</th><th>AN</th><th>1 =</th><th></th><th></th><th></th><th></th><th></th><th></th><th></th><th></th><th></th></th<>							G	AMI	E-B	Y-G	AN	1 =									
118.24       AUSTIN PEAY       05:09       2-4       500       0-0       000       2       3       5       5.0       1       0       0       0       4       3.0         11.14.24       AT SOUTH FLORIDA       DNP - COACHES DECISION         11.1724       BUTLER       02:31       0-0       000       0-0       0.00       0       0.33       0       0       0       0       0       2.0         11.22.24       SAMFORD       112:224       SAMFORD       1       1.2       2.0       1.2       2.0       1.2       2.0       1.2       2.0       1.2       2.0       1.2       2.0       1.2       2.0       1.2       2.0       1.2       2.0       1.2       2.0       1.2       2.0       1.2       1.2       2.0       1.2       1.2       2.0       1.2       1.2       1.2       1.2       2.0       1.2 <t< td=""><td>DATE</td><td>OPPONENT</td><td>GS</td><td>MIN</td><td>FGM/A</td><td>FG%</td><td>зFG/А</td><td>3P%</td><td>FTM/A</td><td>FG%</td><td>OFF</td><td>DEF</td><td>тот</td><td>AVG</td><td>PF</td><td>AST</td><td>T/O</td><td>BLK</td><td>STL</td><td>PTS</td><td>AVG</td></t<>	DATE	OPPONENT	GS	MIN	FGM/A	FG%	зFG/А	3P%	FTM/A	FG%	OFF	DEF	тот	AVG	PF	AST	T/O	BLK	STL	PTS	AVG
111424       AT SOUTH FLORIDA       DNP - COACHES DECISION         111724       BUTLER       02:31       0 - 0       0.00       0 - 0       0.00       0	11.4.24	LIPSCOMB		10:31	1-4	250	0-0	.000	0-0	.000	2	З	5	5.0	1	1	1	0	0	2	2.0
111724       BUTLER       02:31       0-0       000       0-0       0.00       0       0.00	<u>11.8.24</u>	AUSTIN PEAY		05:09	2-4	.500	0-0	.000	0-2	.000	2	З	5	5.0	1	0	0	0	0	4	3.0
1120.24       HAMPTON         1122.24       SAMEORD         1122.24       SAMEORD         1122.24       SARZONA         112.224       VS. ARIZONA         112.224       VS. ARIZONA         112.224       VS. CAL/MICH. ST.         12.424       APPALACHIAN ST.         12.124       VEXT GEORGIA         12.124       WEST GEORGIA         12.224       ALABAMA A&M         12.225       GEORGIA         12.226       GEORGIA         12.25       GEORGIA         12.25       KENTUCKY         1925       AT OLE MISS         11325       AT LSU         11325       AT LAU         11325       AT LABAMA         13225       AT LABAMA	<u>11.14.24</u>	AT SOUTH FLORIDA	4					DN	- COA	CHES D	ECISI	ON									
112224       SAMFORD         112224       VS. ARIZONA         112724       VS. CAL/MICH.ST.         12424       APPALACHIAN ST.         121424       EVANSVILLE         121924       AT DAYTON         122124       WEST GEORGIA         122324       ALABAMA A&M         12325       GEORGIA         12326       GEORGIA         12327       ALABAMA A&M         12328       ALABAMA A&M         12325       KENTUCKY         1925       AT OLE MISS         1325       AT LSU         11925       TENNESSEE         12325       ARKANSAS         12626       AT ALABAMA         13025       AT ELORIDA         2225       OLE MISS         2625       AT ELORIDA         2225       OLE MISS         2625       AT TEXAS         21325       MISSISSIPPI STATE         21625       AT AUBURN         22025       AT OKLAHOMA         22025       AT OKLAHOMA         22325       SOUTH CAROLINA         22325       TEXASAM         3225       AT MISSOURI	<u>11.17.24</u>	BUTLER		02:31	0-0	.000	0-0	.000	0-0	.000	0	0	0	3.3	0	0	0	0	0	0	2.0
11.26.24       VS. ARIZONA         11.27.24       VS. CAL/MICH. ST.         12.4.24       APPALACHIAN ST.         12.14.24       EVANSVILLE         12.19.24       AT DAYTON         12.21.24       WEST GEORGIA         12.29.24       ALABAMA ASM         12.29.24       ALABAMA ASM         12.29.24       ALABAMA ASM         12.29.24       ALABAMA ASM         12.29.25       AEORGIA         12.29.24       ALABAMA ASM         12.29.25       ALABAMA ASM         12.29.26       ALABAMA ASM         12.29.25       AT LOLE MISS         13.25       AT LSU         119.25       TENNESSEE         12.325       ATKANSAS         12.22.5       AT ALABAMA         13.02.5       AT LABAMA         13.02.5       AT FLORIDA         22.25       OLE MISS         26.25       AT MERSH         213.25       MISSISSIPPI STATE         216.26       AT AUBURN         22.025       AT OKLAHOMA         22.025       AT OKLAHOMA         22.275       TEXASAM         32.25       AT MISSOURI	<u>11.20.24</u>	HAMPTON																			
11.27.24       VS. CAL/MICH.ST.         12.4.24       APPALACHIAN ST.         12.14.24       EVANSVILLE         12.19.24       AT DAYTON         12.21.24       WEST GEORGIA         12.225       GEORGIA         12.25       GEORGIA         15.25       KENTUCKY         19.25       AT OLE MISS         113.25       AT LSU         119.25       TENNESSEE         12.225       OLE MISS         12.25       AT ALBAMA         13.25       AT KANSAS         12.25       OLE MISS         13.25       AT ALBAMA         13.25       AT ALABAMA         13.25       AT ALABAMA         13.25       AT ALABAMA         13.25       OLE MISS         2.225       OLE MISS         2.225       OLE MISS         2.325       MISSISSIPPI STATE         2.13.25       MISSISSIPPI STATE         2.13.25       AT AUBURN         2.20.25       AT OKLAHOMA         2.23.25       SOUTH CAROLINA         2.23.25       SOUTH CAROLINA         2.23.25       AT MISSOURI <td>11.22.24</td> <td>SAMFORD</td> <td></td>	11.22.24	SAMFORD																			
12.4.24       APPALACHIAN ST.         12.14.24       EVANSVILLE         12.19.24       AT DAYTON         12.21.24       WEST GEORGIA         12.22.24       ALABAMA A&M         12.25       GEORGIA         12.25       GEORGIA         12.25       GEORGIA         13.25       AT LSU         113.25       AT LSU         113.25       AT KANSAS         12.26.25       AT ALABAMA         13.025       AT FLORIDA         2.22.25       OLE MISS         2.13.25       MISSISSIPPI STATE         2.13.25       MISSISSIPPI STATE         2.16.25       AT AUBURN         2.20.25       AT OKLAHOMA         2.22.25       SUM CANCLINA         2.22.25       TEXAS A&M         3.2.25       AT MISSOURI	<u>11.26.24</u>	VS. ARIZONA																			
12:14:24       EVANSVILLE         12:19:24       AT DAYTON         12:21:24       WEST GEORGIA         12:29:24       ALABAMA A&M         12:25       GEORGIA         12:25       GEORGIA         15:25       KENTUCKY         19:25       AT OLE MISS         113:25       AT LSU         119:25       TENNESSEE         12:25:26       ARKANSAS         12:25:27       AT ALABAMA         13:25       AT ELORIDA         2:225       OLE MISS         2:325       MISSISPIPI STATE         2:13:25       MISSISPIPI STATE         2:13:25       AT AUBURN         2:20:25       AT AUBURN         2:20:25       AT AUBURN         2:20:25       TEXAS A&M         3:2:25       TMISSOURI	<u>11.27.24</u>	VS. CAL/MICH. ST.																			
12:19:24       AT DAYTON         12:21:24       WEST GEORGIA         12:29:24       ALABAMA A&M         12:25       GEORGIA         12:25       SEORGIA         15:25       KENTUCKY         19:25       AT OLE MISS         113:25       AT LSU         119:25       TENNESSEE         12:25:25       ARKANSAS         12:25:25       AT LABAMA         13:25:37       AT LABAMA         13:25:47       AT LABAMA         13:25:5       AT KANSAS         12:25:25       AT KANSAS         12:25:25       AT LABAMA         13:25:47       FLORIDA         2:26:25       AT TEXAS         2:13:25       MISSISIPPI STATE         2:13:25       MISSISIPPI STATE         2:16:25       AT AUBURN         2:20:25       TA VLAHOMA         2:23:25       SOUTH CAROLINA         2:23:25       TEXAS A&M         3:2:25       AT MISSOURI	12.4.24	APPALACHIAN ST.																			
12:21:24       WEST GEORGIA         12:25       GEORGIA         12:25       GEORGIA         15:25       KENTUCKY         19:25       AT OLE MISS         113:25       AT LSU         113:25       AT LSU         113:25       AT KLSU         12:3:25       ARKANSAS         12:25:25       AT ALABAMA         13:0:25       AT FLORIDA         2:2:25       OLE MISS         2:6:25       AT TEXAS         2:13:25       MISSISSIPPI STATE         2:16:25       AT AUBURN         2:2:25       SUTH CAROLINA         2:2:25       TEXAS ASM         2:2:25       TEXAS ASM         3:2:25       AT MISSOURI	12.14.24	EVANSVILLE																			
12.29.24       ALABAMA A&M         12.25       GEORGIA         15.25       KENTUCKY         19.25       AT OLE MISS         113.25       AT LSU         113.25       TENNESSEE         123.25       ARKANSAS         126.25       AT ALABAMA         130.25       AT FLORIDA         22.25       OLE MISS         2.6.25       AT TEXAS         2.13.25       MISSISSIPPI STATE         2.16.25       AT AUBURN         2.20.25       AT OKLAHOMA         2.23.25       SOUTH CAROLINA         2.23.25       TEXAS A&M         3.2.25       AT MISSOURI	<u>12.19.24</u>	AT DAYTON																			
12.25       GEORGIA         15.25       KENTUCKY         19.25       AT OLE MISS         113.25       AT LSU         113.25       TENNESSEE         123.25       ARKANSAS         126.25       AT ALABAMA         130.25       AT FLORIDA         2.2.25       OLE MISS         2.6.25       AT TEXAS         2.13.25       MISSISSIPPI STATE         2.13.25       MISSISSIPPI STATE         2.2025       AT AUBURN         2.2025       AT OLE MISA         2.225       SOUTH CAROLINA         2.23.25       SOUTH CAROLINA         2.2725       TEXAS A&M         3.2.25       AT MISSOURI	12.21.24	WEST GEORGIA																			
15.25       KENTUCKY         19.25       AT OLE MISS         113.25       AT LSU         113.25       AT LSU         119.25       TENNESSEE         1.23.25       ARKANSAS         1.26.25       AT ALABAMA         1.30.25       AT FLORIDA         2.2.25       OLE MISS         2.6.25       AT TEXAS         2.13.25       MISSISSIPPI STATE         2.16.25       AT AUBURN         2.20.25       AT OKLAHOMA         2.23.25       SOUTH CAROLINA         2.27.25       TEXAS A&M         3.2.25       AT MISSOURI		ALABAMA A&M																			
19.25       AT OLE MISS         113.25       AT LSU         119.25       TENNESSEE         123.25       ARKANSAS         126.25       AT ALABAMA         130.25       AT FLORIDA         2.2.25       OLE MISS         2.6.25       AT TEXAS         2.13.25       MISSISSIPPI STATE         2.16.25       AT AUBURN         2.20.25       AT OLE MIA         2.20.25       SOUTH CAROLINA         2.27.25       TEXAS A&M         3.2.25       AT MISSOURI		GEORGIA																			
113.25       AT LSU         119.25       TENNESSEE         123.25       ARKANSAS         126.25       AT ALABAMA         130.25       AT FLORIDA         22.25       OLE MISS         26.25       AT EXAS         213.25       MISSISSIPPI STATE         213.25       MISSISSIPPI STATE         216.25       AT AUBURN         2.20.25       SOUTH CAROLINA         2.27.25       TEXAS A&M         3.2.25       AT MISSOURI	1.5.25	KENTUCKY																			
119.25       TENNESSEE         123.25       ARKANSAS         126.25       AT ALABAMA         1.30.25       AT FLORIDA         2.2.25       OLE MISS         2.6.25       AT TEXAS         2.13.25       MISSISSIPPI STATE         2.16.25       AT AUBURN         2.2025       AT OKLAHOMA         2.2.25       SOUTH CAROLINA         2.2.25       TEXAS A&M         3.2.25       AT MISSOURI		AT OLE MISS																			
123.25       ARKANSAS         126.25       AT ALABAMA         130.25       AT FLORIDA         2.225       OLE MISS         2.6.25       AT TEXAS         2.13.25       MISSISSIPPI STATE         2.16.25       AT ALBAMA         2.25.5       SOUTH CAROLINA         2.27.25       TEXAS A&M         3.2.25       AT MISSOURI																					
126.25       AT ALABAMA         130.25       AT FLORIDA         22.25       OLE MISS         2.6.25       AT TEXAS         2.13.25       MISSISSIPPI STATE         2.16.25       AT AUBURN         2.20.25       AT OKLAHOMA         2.23.25       SOUTH CAROLINA         2.27.25       TEXAS A&M         3.2.25       AT MISSOURI	1.19.25	TENNESSEE																			
1.30.25       AT FLORIDA         2.2.25       OLE MISS         2.6.25       AT TEXAS         2.13.25       MISSISSIPPI STATE         2.13.25       AT AUBURN         2.20.25       AT OKLAHOMA         2.23.25       SOUTH CAROLINA         2.27.25       TEXAS A&M         3.2.25       AT MISSOURI	1.23.25	ARKANSAS																			
2.2.25OLE MISS2.6.25AT TEXAS2.13.25MISSISSIPPI STATE2.16.25AT AUBURN2.20.25AT OKLAHOMA2.23.25SOUTH CAROLINA2.27.25TEXAS A&M3.2.25AT MISSOURI																					
2.6.25AT TEXAS2.13.25MISSISSIPPI STATE2.16.25AT AUBURN2.20.25AT OKLAHOMA2.23.25SOUTH CAROLINA2.27.25TEXAS A&M3.2.25AT MISSOURI		AT FLORIDA																			
2.13.25       MISSISSIPPI STATE         2.16.25       AT AUBURN         2.20.25       AT OKLAHOMA         2.23.25       SOUTH CAROLINA         2.27.25       TEXAS A&M         3.2.25       AT MISSOURI	2.2.25	OLE MISS																			
2:16:25       AT AUBURN         2:20:25       AT OKLAHOMA         2:23:25       SOUTH CAROLINA         2:27:25       TEXAS A&M         3:2:25       AT MISSOURI	2.6.25	AT TEXAS																			
2.20.25       AT OKLAHOMA         2.23.25       SOUTH CAROLINA         2.27.25       TEXAS A&M         3.2.25       AT MISSOURI																					
2.23.25       SOUTH CAROLINA         2.27.25       TEXAS A&M         3.2.25       AT MISSOURI	2.16.25	AT AUBURN																			
2.27.25 TEXAS A&M 3.2.25 AT MISSOURI																					
3.2.25 AT MISSOURI	2.23.25	SOUTH CAROLINA																			
	2.27.25	TEXAS A&M																			
TOTAL 0 18:11 3-8 .375 0-0 .000 0-2 .000 4 6 10 3.3 2 1 1 0 0 6 2.0		AT MISSOURI																			
	TOTAL		0	18:11	3-8	.375	0-0	.000	0-2	.000	4	6	10	3.3	2	1	1	0	0	6	2.0

										_															
YEAR	GP	GS	MIN	AVG	FG	FGA	РСТ	3FG	3FGA	3PCT	FT	FTA	РСТ	OFF	DEF	TOT	AVG	PF	FO	AST	то	BLK	STL	PTS	AVG
2024-25	2	0	16	7.8	3	8	.375	0	0	.000	0	2	.000	4	6	10	5.0	2	0	1	1	0	0	6	3.0
CAREER	3	0	18	6.1	3	8	.375	0	0	.000	0	2	.000	4	6	10	3.3	2	0	1	1	0	0	6	2.0





### 355886HA Washington @sacha\_washington @sacha\_washington @sacha\_washington @sacha\_washington

## F // 6-2 // Sr. // Lawrenceville, Ga. (Collins Hill HS)

SEASON HIGHS

Points // --FG Made // --FG Attempts // --3-Pt Made // --3-Pt Attempt // --FT Made // --FT Attempt // --Rebounds // --Assists // --Steals // --Blocks // -- CAREER HIGHS
Points // 33, Louisiana Tech (12/03/23)
FG Made // 15, Louisiana Tech (12/03/23)
FG Attempts // 20, Louisiana Tech (12/03/23)
3-Pt Made // -3-Pt Attempt // 1, Lipscomb (12/18/22)
FT Made // 10, Fairfield (11/12/23)
FT Attempt // 16, Fairfield (11/12/23)
Rebounds // 17, Fairfield (11/12/23)
Assists // 7, Fairfield (11/12/23)
Steals // 8, Louisiana Tech (12/03/23)
Blocks // 6, Dayton (12/20/23)
Minutes // 40, vs. Florida (03/07/24)

 $\nabla$ 

Preseason Cheryl Miller Award Watch List ('25)

• Appeared in 99 games and made 72 starts in three seasons at Vanderbilt

• Averaged a career-best 12.1 ppg as a junior

• Led the team with 8 double-doubles in '23-24

• Led Vandy with 7.9 rpg in '23-24

V

• All-SEC freshman team ('22)

SUPERLATIVES	24-25	CAREER	SUPERLATIVES	24-25	CAREER
10+ POINTS		48	3+ STEALS		9
15+ POINTS		20	2+ BLOCKS		28
20+ POINTS		6	DOUBLE-DOUBLES	5	22
30+ POINTS		1	LED VANDY IN PTS		13
MADE 3+ 3-PT FG			LED VANDY IN REB		53
		0.4	LED VANDY IN AST		5
10+ REBS		24	LED VANDY IN STL		5
3+ ASSISTS		8	LED VANDY IN BLK		54

## **GAME-BY-GAME**

DATE	OPPONENT	GS	MIN	FGM/A	A FG%	3FG/A	3P%	FTM/A	FG%	OFF	DEF	тот	AVG	PF	AST	т/о	BLK	STL	PTS	AVG
11.4.24	LIPSCOMB						DN	- INJUF	۲Y											
11.8.24	AUSTIN PEAY						DNI	- INJUF	۲Y											
11.14.24	AT SOUTH FLORIDA	4					DNI	- INJUF	۲Y											
11.17.24	BUTLER						DNI	- INJUF	۲Y											
<u>11.20.24</u>	HAMPTON																			
11.22.24	SAMFORD																			
<u>11.26.24</u>	VS. ARIZONA																			
11.27.24	VS. CAL/MICH. ST.																			
12.4.24	APPALACHIAN ST.																			
12.14.24	EVANSVILLE																			
12.19.24	AT DAYTON																			
12.21.24	WEST GEORGIA																			
12.29.24	ALABAMA A&M																			
1.2.25	GEORGIA																			
1.5.25	KENTUCKY																			
1.9.25	AT OLE MISS																			
1.13.25	AT LSU																			
1.19.25	TENNESSEE																			
1.23.25	ARKANSAS																			
1.26.25	AT ALABAMA																			
1.30.25	AT FLORIDA																			
2.2.25	OLE MISS																			
2.6.25	AT TEXAS																			
2.13.25	MISSISSIPPI STATE																			
2.16.25	AT AUBURN																			
2.20.25	AT OKLAHOMA																			
2.23.25	SOUTH CAROLINA																			
2.27.25	TEXAS A&M																			
3.2.25	AT MISSOURI																			
TOTAL		0	00.00	0-0	.000	0-0	.000	0-0	.000	0	0	0	0.0	0	0	0	0	0	0	0.0

YEAR	GP	GS	MIN	AVG	FG	FGA	PCT	3FG	3FGA	3PCT	FT	FTA	РСТ	OFF	DEF	TOT	AVG	PF	FO	AST	то	BLK	STL	PTS	AVG
2021-22	35	8	708	20.2	104	224	.464	0	0	.000	58	85	.682	113	117	230	6.6	87	2	26	57	19	26	266	7.6
2022-23	31	31	798	25.7	136	294	.463	0	1	.000	72	114	.632	91	137	228	7.4	87	5	35	67	45	25	344	11.1
2023-24	33	33	959	29.1	163	310	.526	0	0	.000	72	117	.615	118	144	26 2	7.9	91	4	44	90	44	52	398	12.1
2024-25																									
CAREER	99	72	2465	24.9	403	828	.487	0	1	.000	202	316	.639	322	398	720	7.3	265	11	105	214	108	103	1008	10.2

## **GAME RECAPS**

#### **GAME 1** Vanderbilt vs. Lipscomb

	1	2	3	4	TOTAL
ւ	15	10	14	11	50
$\mathbb{V}$	31	22	28	21	102

DATE Nov. 4, 2024 SITE Memorial Gymnasium (Nashville, Tenn.)

#### TIPOFF 11:00 a.m. END 12:48 p.m. ELAPSED 1:48 ATTENDANCE 5,282

#### **DORES DOMINATE BISONS**

NASHVILLE, Tenn. - The Vanderbilt women's basketball team began the 2024-25 campaign in a big way, as the Commodores blitzed Lipscomb, 102-50, in Monday's season oper

Vanderbilt scored 100-plus points for the first time under head coach Shea Ralph in the season-opening victory over the Bisons. The last time the Dores registered 100 or more points came on Nov. 25, 2019, when Vandy posted a 106-55 win at Tennessee State.

The Commodores move to 1-0 on the year, while Lipscomb falls to 0-1. With the win, Vanderbilt improves to 4-0 in season openers under Ralph. She becomes the first Vandy women's basketball coach to win four-straight season openers to begin their career.

Sophomore Khamil Pierre registered her fifth career double-double in the season opener. The 6-2 forward scored a team-high 25 points and pulled down a team-best 14 rebounds in 24 minutes of action. The Phoenix, Arizona, native went 12-of-17 from the field and added five steals to her stat line. Pierre is the first Dore to record a double-double in the season opener since Koi Love's 19-point, 12-rebound effort against East Tennessee State in the first game of the 2020-21 campaign.

Pierre was one of four Vanderbilt players to register double-digit points against Lipscomb. Freshman Mikayla Blakes tallied 23 points in her Vanderbilt debut. Meanwhile, senior lyana Moore added 15 points to extend her double-digit scoring streak to eight games, and sophomore Madison Greene collected 14 points off the bench in her first game with the Commodores since her season-ending knee injury against Lipscomb last year.

The Commodores used its size advantage against Lipscomb throughout the game, as Vandy scored 70 points in the paint, which allowed the Dores to shoot 53.1 percent from the field. Defensively, Vanderbilt held LU to 27.9 percent from the field and forced its Music City counterpart into 23 turnovers.

#### BOX SCORE

				FG	3P	FT	Re	DOL	nds	Fo	uls	TP	40	то	от	Blo	ICKS	46		Shooti	ng By P	eriod
NO.	Name		Min	M-A	M-A	M-A	OR	DR	тот	PF	FD	IP	AS	10	51	BS	BA	+/-		1 <sup>st</sup> FG%	6-16	37.59
1	Claira McGowan	G	20:55	3-8	0-2	2-4	3	1	4	2	5	8	1	2	2	0	0	-24		3PT%	3-10	30.0
3	Molly Heard	G	13:07	4-10	1-4	0-0	3	1	4	2	0	9	0	1	1	0	1	-21		FT%	0-0	0
14	Ainhoa Cea	G	20:48	1-3	0-1	1-2	2	1	3	1	2	3	1	6	0	0	0	-31	l k	and FG%	3-14	21.4
21	Bella Vinson	G	21:38	1-7	1-5	0-0	2	1	3	1	0	3	2	2	0	0	0	-37		3PT%	2-10	20.0
23	Jalyn Holcomb	G	22:13	0-7	0-7	2-2	0	2	2	2	2	2	1	2	1	0	0	-40		FT%	2.4	50
32	Taylor Bowen		18:40	0-4	0-4	0-0	1	3	4	1	1	0	0	0	0	0	0	-21		and FG%	6-19	31.6
0	Olivia Vandergriff		19:38	0-2	0-2	0-0	1	2	3	2	0	0	1	1	0	0	0	-16	I ľ	3PT%	0-10	0.0
2	Elena Bertrand		25:49	6-11	2-3	2-5	0	2	2	1	5	16	0	4	2	0	0	-29		FT%	2-4	50
22	Addison Melton		21:52	2-9	2-7	2-2	1	1	2	2	1	8	0	1	0	1	0	-27		ath FG%	2-12	16.7
31	Isabella Pitta		15:20	0-0	0-0	1-2	1	1	2	1	1	1	0	1	0	1	0	-14	Iſ	3PT%	1.5	20.0
Tear	n						1	2	3			0		3						FT%	6-9	66.7
													6	23	6							
	lis			17-61	6-35	10-17	15	17	32	15	17	50	٥	23	D	2	1	-52		GM FG%	17-61	27.9
Tota	lis			17-61	6-35	10-17	15	17	32	15	17	50						-52 ONE		GM FG% 3PT% FT%	17-61 6-35 10-17	17.
Tota						10-17	15	17	32	15	17	50								3PT% FT%	6-35	17.1
Tota	als erbilt - 102			cord: 1-	0							_	T	schri	ical	Fou	ls::N	ONE		3PT% FT% Dead	6-35 10-17 Ball Reb	
Tota (and	erbilt - 102					10-17 FT	Re	bou	32 nds		uls	TP	T		ical	Fou				3PT% FT% Dead	6-35 10-17	17.1 58.8 bunds: 4
Tota (and		F	Re	cord: 1-	0 3P	FT	Re	bou	nds	Fo	uls	_	T	schri	ical	Fou	ls::N	ONE		3PT% FT% Dead	6-35 10-17 Ball Reb	17.1 58.8 bunds: 4
Tota /and	erbilt - 102 Name	F	Re	FG M-A	0 3P M-A	FT N-A	Re	bou	nds TOT	Fo	uls FD	тр	AS	TO	sT	Ble BS 0	Is::N ocks BA	•/•		3PT% FT% Dead Shooti 1 <sup>st</sup> FG%	6-35 10-17 Ball Reb ng By P 14-26	17.1 58.8 bunds: eriod 53.8 28.6
Yand NO.	erbilt - 102 Name Jane Nwaba Khamil Pierre	F	Re Min 22:39 23:39	FG M-A 3-4 12-17	0 3P M-A 0-0 0-0	FT M-A 0-0 1-1	Re on 1 6	bou DR 5 8	nds TOT 6 14	Fo PF 2 4	uls FD 0 2	6 25	T AS	TO 1 2	ST 5	Ble BS 0	IS:N	+/- 28 36		3PT% FT% Dead Shooti 1 <sup>at</sup> FG% 3PT% FT%	6-35 10-17 Ball Reb ng By P 14-26 2-7 1-2	17.1 58.8 bunds:- eriod 53.8 28.6 50
/and/ NO. 10 12 1	erbilt - 102 Name Jane Nwaba Khamil Pierre Mikayla Blakes	F	Re Min 22:39 23:39 25:31	FG M-A 3-4 12-17 9-18	0 3P M-A 0-0 0-0 2-7	FT N-A 0-0 1-1 3-3	Re on 1 6 2	bou DR 5	nds ToT 6 14 5	Fo PF	uls FD 0 2 5	<b>TP</b> 6 25 23	AS 3 1 5	TO 1 2 0	<b>ST</b> 1 5 2	Ble BS 0 0	Is:N books BA 0 0 0	+/- 28 36 40		3PT% FT% Dead Shooti 1 <sup>st</sup> FG% 3PT% FT% 2 <sup>nd</sup> FG%	6-35 10-17 Ball Reb 14-26 2-7 1-2 9-19	17.1 58.8 bunds: eriod 53.8 28.6 50 47.4
/and/ NO. 10 12 1 11	erbilt - 102 Name Jane Nwaba Khamil Pierre Mikayla Blakes Jordyn Oliver	F	Re Min 22:39 23:39 25:31 19:02	FG M-A 3-4 12-17	0 3P M-A 0-0 0-0	FT M-A 0-0 1-1	Re on 1 6	bou DR 5 8	nds TOT 6 14	Fo PF 2 4 2	uls FD 0 2	6 25	T AS	TO 1 2	ST 5	Ble BS 0	IS:N	+/- 28 36		3PT% FT% Dead Shooti 1 <sup>44</sup> FG% 3PT% FT% 2 <sup>nd</sup> FG% 3PT%	6-35 10-17 Ball Reb 14-26 2-7 1-2 9-19 1-4	17.1 58.8 bunds: 53.8 28.6 50 47.4 25.0
/and/ NO. 10 12 1	erbilt - 102 Name Jane Nwaba Khamil Pierre Mikayla Blakes	F G G	Re 22:39 23:39 25:31 19:02 27:18	cord: 1- FG M-A 3-4 12-17 9-18 1-2	0 3P M-A 0-0 0-0 2-7 0-0	FT M-A 0-0 1-1 3-3 0-0	Re on 1 6 2 3	bou pR 5 8 3	nds ToT 6 14 5 4	Fo pr 2 4 2 1	uls FD 0 2 5 0	6 25 23 2	AS 3 1 5	TO 1 2 0	st 1 5 2 0	Bla 85 0 0 0 0	Is::N BA 0 0 0 0	+/- 28 36 40 22 34		3PT% FT% Dead Shooti 1 <sup>41</sup> FG% 3PT% FT% 2 <sup>nd</sup> FG% 3PT% FT%	6-35 10-17 Ball Reb 14-26 2-7 1-2 9-19 1-4 3-3	17.1 58.8 bunds: 53.8 28.6 50 47.4 25.0 100
Vande NO. 10 12 1 11 23	erbilt - 102 Name Jane Nwaba Khamil Pierre Mikayla Blakes Jordyn Oliver Iyana Moore Madison Greene	F G G	Re Min 22:39 23:39 25:31 19:02	cord: 1- FG M-A 3-4 12-17 9-18 1-2 6-12	0 3P M-A 0-0 0-0 2-7 0-0 2-4	FT M-A 0-0 1-1 3-3 0-0 1-1	Re on 1 6 2 3 3	bou 5 8 3 1 3	nds TOT 6 14 5 4 6	Fo PF 2 4 2 1	UIS FD 0 2 5 0 2	6 25 23 2 15	AS 3 1 5 2 1	TO 1 2 0 2	<b>ST</b> 1 5 2 0	Fou 88 0 0 0	0 0 0 0 0 0	+/- 28 36 40 22		3PT% FT% Dead Shootii 1 <sup>41</sup> FG% 3PT% FT% 2 <sup>nd</sup> FG% 3 <sup>141</sup> FG%	6-35 10-17 Ball Reb 14-26 2-7 1-2 9-19 1-4 3-3 11-13	17.1 58.8 bunds: 53.8 28.6 50 47.4 25.0 100 84.6
7and NO. 10 12 1 11 23 4	erbilt - 102 Name Jane Nwaba Khamil Pierre Mikayla Blakes Jordyn Oliver Iyana Moore Madison Greene Ayana Michel	F G G	Re 22:39 23:39 25:31 19:02 27:18 28:25	cord: 1- FG M-A 3-4 12-17 9-18 1-2 6-12 6-10	0 3P M-A 0-0 2-7 0-0 2-4 0-1	FT M-A 0-0 1-1 3-3 0-0 1-1 2-2	Re on 1 6 2 3 3 0	bou 5 8 3 1 3 5	nds TOT 6 14 5 4 6 5	Fo PF 2 4 2 1 1 2	US FD 0 2 5 0 2 2	TP 6 25 23 2 15 14	AS 3 1 5 2 1 4	TO 1 2 1 4	st 1 5 2 0 1 6 0	Ble 85 0 0 0 0 0	0 0 0 0 0 0 0	+/- 28 36 40 22 34 36		3P7% F7% Dead Shooti 1 <sup>44</sup> FG% 3P7% F7% 2 <sup>nd</sup> FG% 3P7% F7% 3 <sup>nd</sup> FG% 3P7%	6-35 10-17 Ball Reb 14-26 2-7 1-2 9-19 1-4 3-3 11-13 2-3	17.1 58.8 bunds: 53.8 28.6 50 47.4 25.0 100 84.6 66.7
7and NO. 10 12 11 23 4 14	erbilt - 102 Name Jane Nwaba Khamil Pierre Mikayla Blakes Jordyn Oliver Iyana Moore Madison Greene	F G G	Re 22:39 23:39 25:31 19:02 27:18 28:25 11:58	cord: 1- FG M-A 3-4 12-17 9-18 1-2 6-12 6-10 3-4	0 3P M-A 0-0 0-0 2-7 0-0 2-4 0-1 0-0	FT M-A 0-0 1-1 3-3 0-0 1-1 2-2 2-5	Re on 1 6 2 3 3 0 1	bou 5 8 3 1 3 5 1	nds ToT 6 14 5 4 6 5 2	Fo pr 2 4 2 1 1 2 0	UIS FD 0 2 5 0 2 2 3	FP 6 25 23 2 15 14 8	AS 3 1 5 2 1 4	TO 1 2 1 4	ST 1 5 2 0 1 6	Bit es 0 0 0 0 0 1	0 0 0 0 0 0 0 0 0 0 0	+/- 28 36 40 22 34 36 14		3P7% FT% Dead Shooti 1 <sup>41</sup> FG% 3P7% FT% 2 <sup>44</sup> FG% 3P7% FT% 3 <sup>44</sup> FG% 3P7% FT%	6-35 10-17 Ball Reb 14-26 2-7 1-2 9-19 1-4 3-3 11-13 2-3 4-5	17.1 58.8 bunds: - 53.8 28.6 50 47.4 25.0 100 84.6 66.7 80
7and NO. 10 12 1 11 23 4 14 30	erbilt - 102 Name Jane Nwaba Khamil Pierre Mikayla Biakes Jordyn Oliver Iyana Moore Madison Greene Ajyana Michel Trinity Wison	F G G	Re 22:39 23:39 25:31 19:02 27:18 28:25 11:58 10:31	Cord: 1- FG 3-4 12-17 9-18 1-2 6-12 6-10 3-4 1-4	0 3P M-A 0-0 0-0 2-7 0-0 2-4 0-1 0-0 0-0 0-0	FT 0-0 1-1 3-3 0-0 1-1 2-2 2-5 0-0	Re 0R 2 3 3 0 1 2	bou 5 8 3 1 3 5 1 3 5 1 3	nds ToT 6 14 5 4 6 5 2 5	Fo PF 2 4 2 1 1 2 0 1	uls FD 0 2 5 0 2 2 3 0	TP 6 25 23 2 15 14 8 2	AS 3 1 5 2 1 4 0 1	TO 1 2 1 4	ST 1 5 2 0 1 6 0 0	Bit 85 0 0 0 0 0 1 0	0 0 0 0 0 0 0 0 0 0 0 0 0 0 0 0 0 0	+/- 28 36 40 22 34 36 14 17		3P7% F7% Dead Shooti 1 <sup>44</sup> FG% 3P7% F7% 2 <sup>nd</sup> FG% 3P7% F7% 3 <sup>nd</sup> FG% 3P7%	6-35 10-17 Ball Reb 14-26 2-7 1-2 9-19 1-4 3-3 11-13 2-3	17.1 58.8 bunds: 53.8 28.6 50 47.4 25.0 100 84.6 66.7

	BISONS	VANDY	Points from	BISONS	VANDY	Period	by	Dari	nd S	cor	ina
		52 (4 <sup>th</sup> 0:30)		8	22			2nd			
Best Scoring Run	5(1 <sup>st</sup> 7:53)	10(1st 2:32)	Paint	22	70						
Lead Changes		0	Second Chance	8	23	BISONS	15	10	14	11	50
Times Tied		1	Fast Breaks	3	27	VANDY	21	22	20	01	100
Time with Lead	00:00	39:41	Bench	25	31	VANDT	31	22	20	21	102

#### INDIVIDUAL LEADERS

Point

Rebo

Assis

Steal

Bloc



ts	Khamil Pierre - 25 pts Mikayla Blakes - 23 pts	Elena Bertrand - 16 pts Molly Heard - 9 pts
ounds	Khamil Pierre - 14 reb I. Moore/J. Nwaba - 6 reb	Three tied with 4 reb Three tied with 3 reb
sts	Mikayla Blakes - 5 ast Madison Greene - 4 ast	Bella Vinson - 2 ast Four tied with 1 ast
ls	Madison Greene - 6 stl Khamil Pierre - 5 stl	Elena Bertrand - 2 stl Claira McGowan - 2 stl
ks	Aiyana Mitchell - 1 blk	A. Melton/I. Pitta - 1 blk

V

#### **GAME 2** Vanderbilt vs. Austin Peay

	1	2	3	4	TOTAL
\$	16	10	4	7	37
$\mathbb{V}$	24	28	26	15	93

DATE Nov. 8, 2024 SITE Memorial Gymnasium (Nashville, Tenn.)

TIPOFF 6:30 p.m. END 8:31 p.m. ELAPSED 2:01 ATTENDANCE 2,343

#### **DORES RUN AWAY FROM GOVERNORS**

NASHVILLE, Tenn. - The Vanderbilt women's basketball rolled to a second-straight victory to open the 2024-25 season, as the Commodores collected a 93-37 win over Austin Peay Friday night at Memorial Gvm.

Sophomore Khamil Pierre posted her second-consecutive double-double to begin her 2024-25 campaign, as she scored 13 points and pulled down 10 rebounds against the Governors. Pierre becomes the first Dore since Koi Love in 2020-21 to start a season with two-straight double-doubles. It was also Pierre's sixth career double-double at Vandy.

The win moves Vanderbilt to 2-0 on the year, while Austin Peay falls to 0-2. It marks the second-straight season that the Dores have won the first two games of a season. The Commodores also improve to 26-5 against nonconference foes at Memorial Gym under head coach Shea Ralph. Vandy moved to 18-1 all-time against APSU, as the Dores have won 18-straight games against the Govs.

Pierre led a quartet of double-digit scorers for the Commodores in Friday's victory. She was joined by senior lyana Moore and freshman Mikayla Blakes, who each scored a game-high 16 points. Moore's 16-point effort extended her double-digit scoring streak to nine games dating back to last season. Sophomore Madison Greene registered a team-best 13 points off the bench in a career-high 30 minutes of action. Greene and Moore each dished out a game-best three assists, while Blakes paced the Vandy with three steals.

Vanderbilt used a 24-0 run that started at the 1:46 mark of the second quarter and ended with 6:27 left to play in the third to put the Govs away for good. The Commodores scored the final 11 points of the second quarter, then registered the first 13 points of the third stanza.

Vanderbilt's extended run turned a 15-point lead into a 39-point advantage for the Dores.

The Vandy defense locked up Austin Peay over the final two frames, as the Commodores allowed 11 points over the final 20 minutes of play. Vanderbilt held APSU to four points in the third quarter. That marks the lowest point total allowed by the Commodores in a stanza since last season's contest at Butler, where Vandy held the Bulldogs to four second-quarter points.

The Dores shot 45.1 percent from the floor Friday while holding the Governors to a 28.8 field goal percentage. Vanderbilt scored 42 points in the paint and forced Austin Peay into 25 turnovers that turned into 33 points.

#### BOX SCORE

lusti	n Peay - 37		Re	cord: 0-	2																
				FG	3P	FT	Re	bou	inds	Fo	uls	тп	40	то	от	Blo	icks	+/-	Shootin	ng By Pe	eriod
NO.	Name		Min	M-A	M-A	M-A	OR	DR	тот	PF	FD		АЗ	10	31	BS	BA	+1*	1 <sup>st</sup> FG%	7-16	43.8%
20	Sa'Mya Wyatt	F	23:16	4-7	0-0	0-2	1	0	1	3	1	8	0	3	2	0	1	-32	3PT%	1-2	50.0%
34	Jenny Ntambwe	F	16:31	0-3	0-0	1-2	2	1	3	2	1	1	0	0	0	0	2	-28	FT%	1-2	50%
2	Nariyah Simmons	G	18:17	2-4	1-1	0-0	0	0	0	2	1	5	1	1	0	0	0	-30	2 <sup>nd</sup> FG%	4-10	40.0%
5	Abby Cater	G	23:18	4-7	0-1	0-0	1	2	3	3	1	8	0	1	2	0	0	-30	3PT%	2-4	50.0%
10	La'Nya Foster	G	21:47	1-6	1-2	0-0	0	4	4	3	2	3	1	7	1	2	0	-25	FT%	0.2	0%
3	Anala Nelson		18:48	0-3	0-1	0-2	0	1	1	2	1	0	0	3	0	0	0	-43	3rd FG%	1-14	7.1%
4	Anovia Sheals		27:53	3-13	0-4	1-4	0	5	5	3	3	7	2	6	0	0	3	-33	3PT%	0-6	0.0%
0	Nisea Burrell		18:30	0-3	0-0	2-4	1	2	3	4	4	2	2	1	1	0	2	-19	FT%	2-6	33.3%
22	Jeanine Brandsma		12:47	0-1	0-0	0-0	1	1	2	4	0	0	0	0	0	0	0	-22	4th FG%	3-12	25.0%
15	Briana Rivera		16:08	1-4	1-4	0-0	0	0	0	1	0	3	0	0	0	0	0	-16	3PT%	0.2	0.0%
21	Rose Azmoudeh		02:45	0-1	0-1	0-0	0	0	0	0	1	0	0	0	0	0	0	-2	FT%	1.4	25%
Tear	n						2	4	6			0		3					GM FG%	15-52	28.8%
Tota	ls			15-52	3-14	4-14	8	20	28	27	15	37	6	25	6	2	8	-56	3PT%	3-14	21.4%
														aaba	lool	Eer	الأسعاد	IONE	FT%	4.14	28.6%

			FG	3P	FT	Re	bou	unds	Fo	uls	70	AS	70		Blo	ocks		Shooti	ng By Pe	eriod
NO.	Name	Min	M-A	M-A	M-A	OR	DR	тот	PF	FD	IP	AS	10	51	BS	BA	+/-	1 <sup>st</sup> FG%	7-15	46.7%
10	Jane Nwaba F	20:30	4-10	0-2	1-1	3	0	3	1	2	9	2	0	2	2	1	40	3PT%	1-4	25.0%
12	Khamil Pierre F	18:11	5-9	0-0	3-5	3	7	10	0	4	13	0	2	0	0	0	41	FT%	9-12	759
1	Mikayla Blakes G		5-8	2-4	4-5	2	1	3	1	6	16	1	2	3	1	0	28	2nd FG%	11-17	64.79
11	Jordyn Oliver G	22:60	1-4	0-0	2-2	2	5	7	1	2	4	2	1	0	0	0	38	3PT%	2.4	50.09
23	Iyana Moore G	24:23	5-8	1-3	5-6	1	2	3	3	3	16	3	2	0	0	0	40	FT%	4-4	100%
4	Madison Greene	30:15	3-10	1-1	6-6	1	3	4	2	5	13	3	2	2	1	1	37	3 <sup>rd</sup> FG%	8-20	40.0%
14	Aiyana Mitchell	16:19		0-0	1-2	2	2	4	2	2	5	0	0	0	0	0	13	- 3PT%	2.5	40.0%
24	Aga Makurat	17:21	2-5	2-5	0-0	0	4	4	1	0	6	2	1	0	2	0	17	FT%	8-10	80%
5	Leilani Kapinus	21:15	3-8	0-1	1-1	2	4	6	1	1	7	1	2	1	2	0	21	4th FG%	6-19	31.6%
2	Jada Brown	08:06	0-1	0-1	0-0	1	1	2	2	1	0	1	0	2	0	0	2	3PT%	1.4	25.0%
30	Trinity Wilson	05:09	2-4	0-0	0-2	2	3	5	1	1	4	0	0	0	0	0	3	FT%	2-4	50%
Tear	n					2	2	4			0		0					GM FG%	32-71	45.1%
Tot	de .		32-71	6-17	23-30	21	34	55	15	27	93	15	12	10	8	2	56	201%	6.17	25.20

	APSU	VANDY									
	AFOU	TANDI	Points from	<b>APSII</b>	VANDY	Perior	d have	Deri	ad C	aar	ma
Biggest lead	4 (1 <sup>st</sup> 9.00)	56 (4 <sup>th</sup> 1:33)	Turnovers	10	33						
							1st	2nd	3rd	4th	101
Best Scoring Run	4(1 <sup>st</sup> 9:00)	24(3 <sup>rd</sup> 6:27)	Paint	20	42			10		-	37
Lead Changes		1	Second Chance	4	20	APSU	16	10	4	1	37
Times Tied		0	Fast Breaks	1	24	VANDY	24	20	20	16	02
Time with Lead	01:08	38:21	Bench	12	35	VARDT	24	20	20	10	55

#### INDIVIDUAL LEADERS

Points

Rebounds

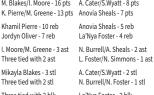
Assists

Steals

Blocks



Khamil Pierre - 10 reh Jordyn Oliver - 7 reb I. Moore/M. Greene - 3 ast Three tied with 2 ast Mikayla Blakes - 3 stl Three tied with 2 stl



**GAME 3** Vanderbilt at South Florida

	1	2	3	4	TOTAL	
$\mathbb{V}$	19	15	15 20 8		62	
5	17	9	11	12	49	

DATE Nov. 14, 2024 SITE Yuengling Center (Tampa, Fla.)

TIPOFF 6:00 p.m. END 7:44 p.m. ELAPSED 1:44 ATTENDANCE 2,606

#### **DORES DORES REIN IN BULLS**

TAMPA, Fla. - The Vanderbilt women's basketball team continued to play stellar defense in the early stages of the 2024-25 season, as the Commodores locked up South Florida on Thursday night to pick up a 62-49 win on the road.

The Dores forced the Bulls into 23 turnovers that turned into 19 points for Vanderbilt. Vandy limited USF to 36.8 percent from the floor, as the Dores did not allow a 3-point field goal over the final two quarters of play. Vanderbilt held South Florida to 12 or fewer points in the second and fourth quarters, marking the seventh time Vandy has accomplished the feat in 12 quarters this season

The win moves the Commodores to 3-0 on the year, while South Florida falls to an even 2-2. Vandy has now won its first three games of the year in back-to-back seasons

Sophomore Khamil Pierre registered her third-straight double-double to lead a trio of double-digit scorers for Vanderbilt. The 6-2 forward tallied a game-high 17 points and 10 rebounds in the win. She becomes the first Dore since Koi Love in 2020-21 to begin a season with three consecutive double-doubles. Pierre joins Fresno State's Mia Jacobs as the only two NCAA Division I players to post three double-doubles this season.

Freshman Mikayla Blakes scored double-digit points for the third game in a row to start her Vanderbilt career, as the Somerset, New Jersey, native tallied 16 points. Sophomore Madison Greene, who made her first career start at Vanderbilt on Thursday, drilled a career-best five 3-point field goals en route to a 15-point performance in a career-high 37 minutes of action.

As a team, Vanderbilt shot 38.2 percent from the floor against South Florida. Despite being outrebounded 43-37, the Commodores were still able to outscore the Bulls in the paint. 28-24, and held a 12-7 edge in second-chance points.

## BOX SCORE

_	erom - va		FG	3P	FT	Re	hou	inds	Fo	uls	1	1		1	Blo	cks		Shoot	ína By P	eriod
NO	Name	Min	MA	MA	M.A	08	DB	TOT		FD	TP	AS	то	ST	85	BA	+/-	at FO%	9.18	50.0%
10	Jane Nwaba F	22:54	2.7	0.2	0-0	0	3	3	1	1	4	1	1	1	0	2	19	3PT%	1.7	14 3%
12	Khamil Pierre F	27:40	8-16	0-1	1.2	2	8	10	2	3	17	0	1	1	0	3	19	ET%	0.0	0%
1	Mikavla Blakes G	31-24	6-14	2.8	2.4	0	2	2	1	6	16	1	5	2	0	0	21	and EGS.	6.16	37.5%
4	Madison Greene G	37:10	5-9	5.8	0-0	2	2	4	1	2	15	1	3	1	0	0	13	301%	2.9	22.2%
11	Jordyn Oliver G	29:24	2.7	0-0	0-0	4	3	7	1	0	4	3	1	2	0	1	18	FT%	1-3	33.3%
5	Leilani Kapinus	10:59	0.2	0-1	0-0	0	0	0	2	0	0	0	1	0	0	1	-10	and FG%	8-18	44.4%
14	Aivana Mitchell	12:20	1-3	0-0	0-0	3	2	5	1	1	2	0	0	1	0	1	-6	301%	3.7	42.9%
24	Aga Makurat	14:16	1.7	0-6	0-0	1	1	2	0	0	2	0	0	0	0	0	-6	ET%	1.2	50%
2	Jada Brown	01:49	0-0	0-0	0-0	0	0	0	0	0	0	0	0	0	0	0	-6	th EGS.	3.16	18.8%
23	lyana Moore	12:04	1-3	0.2	0-2	0	0	0	2	1	2	0	0	0	0	0	3	3PT%	1-5	20.0%
Tear	n					0	4	4			0		0					ET%	1.3	33.3%
Tota	ls		26-68	7.28	3-8	12	25	37	11	14	62	6	12	8	0	8	13	GM EGS.	26.68	38.2%
				-	_	-	-			-			[ech	nica	Fou	de: N	IONE	3PT%	7.28	25.0%
																		FT%	3-8	37.5%
																		Dead	Ball Reb	ounds: 3, 0
South	1 Fla 49	Rec	cord: 2-2																	
			FG	3P	FT			inds		uls	ΤР	AS	то	ST		icks	+/-	Shoot	ing By P	eriod
NO.	Name	Min	M-A	M-A	M-A		DR	тот	P#	FD		AO	-		BS	BA		1 <sup>st</sup> FG%	7-18	38.9%
21	L'or Mputu F	26:52	2-6	0-0	0-0	2	4	6	4	3	4	0	6	0	6	0	-17	3PT%	3-6	50.0%
55	Carla Brito F	28:35	2-5	0-2	0-0	2	7	9	1	2	4	1	4	0	0	0	-14	FT%	0-0	0%
3	Sammie Puisis G	27:33	3-10	1-5	0-0	1	4	5	0	2	7	0	2	1	0	0	-19	2 <sup>nd</sup> FG%	4-15	26.7%
4	Mama Dembele G	34:09	0-6	0-1	0-0	1	2	3	3	0	0	5	2	1	0	0	-9	3PT%	1-7	14.3%
23	Romi Levy G	05:59	1-3	0-1	0-0	0	2	2	0	0	2	0	1	0	0	0	-4	FT%	0-0	0%
5	Vittoria Blasigh	31:16	6-11	3-6	0-0	1	4	5	2	1	15	2	2	0	0	0	-4	3rd FG%	5-14	35.7%
14	Ines Piper	18:39	4-9	0-0	1-1	3	2	5	3	1	9	2	4	1	0	0	0	3PT%	0-3	0.0%
24	Raina Tomasicka	12:27	1-4	0-2	2.2	0	0	0	0	2	4	2	0	0	0	0	6	FT%	1-1	100%
10	Janette Aarnio	05:51	0-0	0-0	0-0	0	1	1	0	0	0	1	1	2	0	0	-4	4th FG%	5-10	50.0%
12	Amy Thompson	02:45	0-1	0-1		0				0	0	0		0	0	0	-5	3PT%	0.2	0.0%
8	Fatou Diakite	05:53	2-2	0-0	0-0	0	1	1	0	0	4	0	0	0	2	0	5	FT%	2.2	100%
Tear						1	5	6			0		0					GM FG%	21-57	36.8%
Tota	ls		21-57	4-18	3-3	11	32	43	14	11	49	13	23	5	8	0	-13	3PT%	4-18	22.2%
												1	[ech	nica	Fou	ls::N	IONE	FT%	3-3	100.0%
			_															Dead	Ball Reb	ounds: 0, 0
_	VAN	USF	- IP	oints	from		V/	IN II	SF	D.		d by	Desis							
Bigg	est lead 23 (4 <sup>th</sup> 3:38) 0	(1 <sup>st</sup> 10:		urnov		-	1		12	1		st 2								
Best	Scoring Run 10(3rd 9:45)	10(4 <sup>th</sup> 0:		aint			2		24	H	- 1	151 21	_	-						
Lear	Changes 0			econo	1 Ch	nor			7	V,	AN	19 1	5 2	0 1	8 6	2				
	s Tied 1			ast R					4	$\vdash$	-	-	-	+	+	-				
	with Lead 38:11	00:00		ench	-uits		6		4 32	U	SF	17 !	9 1	1 1	2 4	9				
olik	30.11	-0.00		until I			1.5	/ .	~	L	_	_	_	_		_				

			Points from		USF						
ggest lead	00.00	0.049140.000	Turnovers			Peri	od b	y Pe	riod	Scc	oring
				19	12		1st	2nd	3rd	4th	TOT
est Scoring Run	10(3 <sup>rd</sup> 9:45)	10(4 <sup>th</sup> 0:00)	Paint	28	24	VAN	-		-		
ad Changes	(	)	Second Chance	12	7	VAN	19	15	20	8	62
mes Tied		1	Fast Breaks	3	4	USF	47	~			49
me with Lead	38:11	00:00	Bench	6	32	USP	17	э		12	49

#### INDIVIDUAL LEADERS

Points

Rebounds

Assists

Steals

Blocks

$\mathbf{\nabla}$	Er?
Khamil Pierre - 17 pts Mikayla Blakes - 16 pts	Vittoria Blasigh - 15 pts Ines Piper - 9 pts
Khamil Pierre - 10 reb Jordyn Oliver - 7 reb	Carla Brito - 9 reb L'or Mputu - 6 reb
Jordyn Oliver - 3 ast Three tied with 1 ast	Mama Dembele - 5 ast Three tied with 2 ast

Janette Aarnio - 2 stl

Three tied with 1 stl

V

No Blocks

per - 9 pts rito - 9 reb utu - 6 reb )embele - 5 ast ied with 2 ast A. Cater/S.Wyatt - 2 stl N. Burrell/N. Foster - 1 stl L'or Mputu - 6 blk Fatou Diakite - 2 blk

Three tied with 2 blk La'Nva Foster - 2 blk M. Blakes/M. Greene - 1 blk

VANDERBILT WOMEN'S BASKETBALL GAME NOTES

GAME 5 • vs. HAMPTON

## **GAME RECAPS**

#### **GAME 4** Vanderbilt vs. Butler

	1	2	3	4	TOTAL
8	8	12	16	16	52
$\mathbb{V}$	17	20	22	22	81

DATE Nov. 17, 2024 SITE Memorial Gymnasium (Nashville, Tenn.)

#### **TIPOFF** 2:00 p.m. **END** 3:45 p.m. **ELAPSED** 1:45 **ATTENDANCE** 2,615

#### **DORES CAGE BULLDOGS**

NASHVILLE, Tenn. – The duo of freshman Mikayla Blakes and sophomore Khamil Pierre sparked the Vanderbilt women's basketball team to an 81-52 win over Butler on Sunday to kick off a three-game homestand at Memorial Gymnasium.

The Commodore underclassmen outscored Butler by a point, as they combined to register 53 points against the Bulldogs. Blakes registered a career-high 29 points in Sunday's win, while Pierre chipped in 24 points. They are the first set of Vandy women's basketball players to score 20 points in a game since Jan. 7, 2024, when Jordyn Cambridge (24 points) and lyana Moore (20 points) accomplished the feat against Florida at Memorial Gym.

The win improves Vanderbilt to 4-0 on the year, as the Dores handed the Bulldogs, who are now 3-1, their first loss of the 2024-25 campaign.

Blakes' 29-point performance against Butler is tied for the fifth-most points scored by a Vanderbilt freshman in a game. She matches with Kady Schrann (vs. LSU, Jan. 29, 2012), Barbara Brackman (vs. Duke, March 13, 1982), and Harriet Brumfield (at Delta State, Feb. 20, 1982, and vs. Northwestem, Nov. 27, 1981). Blakes also extends her double-digit scoring streak to four games to open her Vanderbilt career.

Pierre had a 24-point performance to extend her double-digit scoring streak to seven games dating back to last season. The 6-2 forward pulled down a game-high eight rebounds, bringing her three-game double-double streak to an end. It is the third time in Pierre's collegiate career that she has scored 20 or more points in a game. She also collected a gamebest four steals against the Bulldogs.

The Commodores shot 50.9 percent from the field on Sunday while limiting Butler to a 38.3 percent success rate from the floor. The Dores hit a season-high eight 3-pointers in the win and held a 33-25 edge on the glass. Vandy forced Butler into 30 turnovers, which turned into 41 points for the Commodores.

#### **BOX SCORE**

lutie	r - 52		Re	cord: 3-															_			
				FG	3P	FT		boun		Fo		TP	AS	то	ет		icks	46			ng By Pi	eriod
NO.	Name		Min	M-A	M-A	M-A	OR	DR 1	тот	PF	FD		ма	10	31	BS	BA		1 <sup>st</sup>	FG%	2-8	25.
24	Cristen Carter	F		2-4	0-0	1-2	2	1	3	3	2	5	0	1	0	0	0	-19		3PT%	1-2	50.0
1	Karsyn Norman	G	14:31	0-4	0-2	0-0	0	0	0	0	0	0	0	3	0	0	0	-18		FT%	3-4	7
2	Riley Makalusky	G	20:28	0-1	0-0	2-2	1	1	2	3	2	2	0	3	2	0	0	-28	2nd	FG%	5-13	38.
11	Kilyn McGuff	G	25:42	2.7	0-3	1-2	2	2	4	1	3	5	1	5	2	0	0	-27		3PT%	2.6	33.
21	Caroline Strande	G	32:23	8-13	6-7	0-0	0	3	3	0	2	22	1	3	2	0	1	-16		FT%	0.0	
12	Lily Carmody		15:36	2-6	0-1	1-1	0		0	3	3	5	1	6	4	0	0	-19	3rd	FG%	5-13	38.
3	Ari Wiggins		19:34	3-4	1-1	1-2	0	0	0	1	1	8	4	3	0	0	0	-6	r.	SPT%	2.5	40.0
32	Sydney Jaynes		13:17	0-1	0-0	0-0	1	1	2	2	0	0	1	3	0	0	0	-15		FT%	4-5	8
14	Jocelyn Land		14:12	0-4	0-2	2-2	1	0	1	0	1	2	2	1	1	0	0	5	ath	EG%	6.13	46
10	Lily Zeinstra		17:34	1-3	1-2	0-0	0	0	0	2	1	3	2	0	1	0	1	-7		SPT%	3.5	60.
31	Lilly Stoddard		09:09	0-0	0-0	0-0	0	3	3	1	1	0	0	0	0	0	0	5		FT%	1.2	- 9
Tear	n						2	5	7			0		2					OM	EG%	18.47	38.
Tota	ls			18-47	8-18	8-11	9	16	25	16	16	52	12	30	12	0	2	-29		3PT%	8.18	44 .
								-	-	-			т	aaka	lool	Ees	le:N	ONE		ET%	8.11	72.
				FG	3P	FT	Re	bou	nds	Fo	ouls	тр	۵S	то	ST	BI	ocks	46		Shootin	ng By Pi	eriod
NO.	Name		Min	M-A	M-A	M-A	OR	DR	тот	PF	FD	IP IP	AS	10	51	BS	BA	+/-	1 <sup>st</sup>	FG%	6-12	50.0
10	Jane Nwaba	F		3-4	3-3	0-0	2	2	4	2		9	1	2	1	1	0	11		3PT%	1-3	33.
12	Khamil Pierre	F	23:18	9-15	0-1	6-8	2	6	8	2	- 4	24	3	1	4	0	0	11	1	FT%	4-4	10
1	Mikayla Blakes	G	35:34	9-18	4-9	7-8	1	1	2	3	6	29	2	3	3	0	0	22	2nd	FG%	8-17	47.
4	Madison Greene	G	20:20	0-2	0-2	0-0	0	2	2	3	1	0	1	5	3	0	0	23		3PT%	2.5	40.0
11	Jordyn Oliver	G		1-3	0-0	0-0	1	2	3	2	1	2	6	1	2	0	0	19		FT%	2-3	66.
13	Justine Pissott		14:22	1-4	0-2	2-2	2	4	6	2		4	0	1	0	0	0	15	3rd	FG%	7.11	63.
14	Aiyana Mitchell		14:11	3-5	0-0	0-1	4	1	5	0	1	6	1	3	0	0	0	19	1	3PT%	2.4	50.0
5	Leilani Kapinus		19:58	2-3	0-0	0-0	0	0	0	1	0	4	2	2	3	1	0	21	1	FT%	6-8	7
24	Aga Makurat		07:12	1-2	1-1	0-0	0	0	0	1	0	3	1	1	1	0	0	10	4 <sup>th</sup>	FG%	8-17	47.
2	Jada Brown		03:55	0-1	0-0	0-0	1	0	1	0		0	1	0	0	0	0	-5	Ľ	3PT%	3-6	50.0
30	Trinity Wilson		02:31	0-0	0-0	0-0	0	0	0	0	0	0	0	0	0	0	0	-1		FT%	3-4	7
Tear							0	2	2			0		2					GM	FG%	29-57	50.5
Tota	ls	_	_	29-57	8-18	15-19	13	20	33	16	5 16	81	18	21	17	2	0	29		3PT%	8-18	- 44./
													т	echr	nical	Fou	ls::N	ONE		FT%	15-19	78.5
																			_	Dead	Ball Reb:	ounds:
	BU	TLER	VAND	Y F	Points	from	-	BUT	ED	hra	INITY	2 n							_			
Biaa	jest lead 0.(1 <sup>st</sup>	10:00) 3	5 (A <sup>th</sup> 2	-65	Furnor		_	1:			41	41	Pe					oring				
																		Hb Ti				

55	0 (1 10.00)		Turnovers	13	41			1st	2nd	3rd	4th	TOT
Best Scoring Run	7(3rd 3:40)	12(3rd 8:25)	Paint	20	30	l t	BUTLER	0	40	40	10	52
Lead Changes		0	Second Chance	7	10	Ľ	BUILER	8	12	10	10	52
Times Tied		1	Fast Breaks	7	14	11	VANDY	17	20	22	22	01
Time with Lead	00:00	37:08	Bench	18	17		VANDT		20	22	22	01

#### INDIVIDUAL LEADERS

V	7	•	

Points	Mikayla Blakes - 29 pts Khamil Pierre - 24 pts	Elena Bertrand - 16 pts Molly Heard - 9 pts
Rebounds	Khamil Pierre - 8 reb Justine Pissott - 6 reb	Three tied with 4 reb Three tied with 3 reb
Assists	Jordyn Oliver - 6 ast Khamil Pierre - 3 ast	Bella Vinson - 2 ast Four tied with 1 ast
Steals	Khamil Pierre - 4 stl Three tied with 3 stl	Elena Bertrand - 2 stl Claira McGowan - 2 stl
Blocks	L. Kapinus/J. Nwaba - 1 blk	No Blocks

 $\mathbb{V}$ 

 $\mathbb{V}$ 

GAME 5 • vs. HAMPTON