2010-11 GAMENOTES

Vanderbilt Athletic Communications 2601 Jess Neely Drive Nashville, TN 37212 Basketball SID: Andy Boggs Phone: (615) 343-1847 Email: Andy.Boggs@Vanderbilt.edu Website: VUCommodores.com

2010-11 BASKETBALL SCHEDULE

Date	Opponent	Site	Time		
- November -					
3	Alabama-Huntsville#	Memorial Gym	W, 69-53		
8	Southern Indiana#	Memorial Gym	W, 77-40		
12	Presbyterian	Memorial Gym	W, 88-47		
2010 Pu	erto Rico Tip Off				
18	Nebraska (ESPNU)	San Juan, P.R.	W, 59-49		
19	West Virginia	San Juan, P.R.	L, 71-74		
21	North Carolina	San Juan, P.R.	W, 72-65		
24	Grambling State	Memorial Gym	W, 92-59		
27	Appalachian State	Memorial Gym	W, 86-73		
		ember -			
1	Western Kentucky (CSS)	Memorial Gym	W, 82-62		
4	Belmont (CSS)	Memorial Gym	W, 85-76		
8	Missouri (ESPNU)	Columbia, Mo.	L, 82-85 (OT)		
18	SE Louisiana	Memorial Gym	W, 85-52		
21	MTSU (CSS)	Murfreesboro, Tenn.	W, 72-53		
29	Marquette (ESPN2)	Memorial Gym	W, 77-76		
	- Ja	nuary -			
2	Davidson	Memorial Gym	W, 80-52		
8	South Carolina* (ESPN2)	Columbia, S.C.	4 p.m.		
12	Georgia* (SEC Network)	Memorial Gym	7 p.m.		
15	Tennessee* (ESPN)	Knoxville, Tenn.	11 a.m.		
19	Ole Miss* (CSS)	Memorial Gym	8 p.m.		
22	Saint Mary's	Memorial Gym	1 p.m.		
27	Miss. State* (ESPN/ESPN2)	Starkville, Miss.	6 p.m.		
29	Arkansas* (FSN)	Memorial Gym	5 p.m.		
	- Fel	bruary -			
1	Florida* (ESPN)	Gainesville, Fla.	8 p.m.		
5	South Carolina* (SEC Network)	Memorial Gym	12:30 p.m.		
10	Alabama* (ESPN/ESPN2)	Memorial Gym	8 p.m.		
12	Kentucky* (CBS)	Memorial Gym	12 p.m.		
16	Georgia* (ESPNU)	Athens, Ga.	6 p.m.		
19	Auburn* (SEC Network)	Auburn, Ala.	3 p.m.		
22	Tennessee* (ESPN)	Memorial Gym	8 p.m.		
26	LSU* (SEC Network)	Baton Rouge, La.	12:30 p.m.		
- March -					
1	Kentucky* (ESPN)	Lexington, Ky.	8 p.m.		
5	Florida* (ESPN)	Memorial Gym	5 p.m.		
10-13	SEC Tournament	Atlanta, Ga.	TBA		
Notes:	#) Exhibition; CSS - Comcast/ C	harter Sports Southeast;	FSN - Fox Sports		
Net; Da	tes and times are subject to cha	ange. All times Central.			



GAME AT A GLANCE

#22/24 Vanderbilt (11-2) vs. South Carolina (9-4) Saturday * January 8, 2011 * 4 p.m. CT Colonial Life Arena (18,000) - Columbia, S.C. ESPN2

Series Info: The all-time series is tied at 23. South Carolina leads 11-10 in games played in Columbia.

Last Meeting: South Carolina defeated Vanderbilt, 77-73, on March 6, 2010, in Nashville.

Head Coaches: Kevin Stallings is in his 12th year at Vanderbilt (224-139) and his 18th overall (346-202). Darrin Horn in his 3rd year at South Carolina (45-30) and 8th year overall (156-78). Radio: Vanderbilt Sports Network from IMG College (WRQQ - 97.1 FM);

radio: vanderbiit Sports Network from ING College (VVRUU - 97.1 FM); vucommodores.com

Play-by-Play: Joe Fisher (13th year)	Color: Tim Thompson (10th year)
TV: ESPN2	
Play-by-Play: Brad Nessler	Color: Jimmy Dykes

Vanderbilt Opens SEC Play At South Carolina

The Vanderbilt Commodores open their 77th season of SEC competition when they travel to South Carolina to take on the Gamecocks at 4 p.m. CT in Columbia. The game can be heard on the Vanderbilt Sports Network from IMG College and vucommodores.com.

The game will be televised by ESPN2, with Brad Nessler and Jimmy Dykes handling the play-by-play and color duties.

Vanderbilt-Davidson Tidbits

Junior forward Jeffery Taylor entered the Vanderbilt 1,000-point club with 22 points in an 80-52 win over Davidson Sunday at Memorial Gym. The Commodores held the Wildcats to 29.3% from the floor in the win, and never trailed in the game. Junior guard Brad Tinsley tallied the second double-double of his career with 14 points and 10 rebounds, Steve Tchiengang also scored 14 points, and Festus Ezeli added 12 points in the win.

Vanderbilt is now 3-1 all-time against Davidson, including a 3-0 mark in Nashville.
Four players scored in double figures for the Commodores: Jeffery Taylor led the team with 22 points, Brad Tinsley and Steve Tchiengang each scored 14 and Festus Ezeli added 12 points.

• Lance Goulbourne made a three-point basket at the 18:57 mark of the first half, which extended Vanderbilt's consecutive games streak with a three-pointer to 775 games.

Vanderbilt was 6-for-14 from beyond the arc, while Davidson was 5-for-27. VU has made more threes than all but one of their 2010-11 opponents (Belmont).
 Ties: 0; Lead changes: 0

Today's Probable Starters Vanderbilt # Name Pos Ht. Wt. CI. PPG RPG A/B/S Hometown Oregon City, Ore. 1 **Brad Tinsley** G 6'3 210 Jr. 10.0 4.7 5.1a Notched the first triple-double in Vanderbilt basketball history vs. Presbyterian - 11 pts, 10 rebs, 10 assists; leads SEC in assists; notched 2nd double-double vs. Davidson (14 pts, 10 rebs.) Festus Ezeli 255 13.0 Benin City, Nigeria C 6'11 R-Jr. 6.7 2.4h 3 Named SEC Player of the Week for Belmont and WKU games; scored 16 points, had 9 rebounds, and career-high six blocks at Missouri (12/8); scored 12 points vs. Davidson. 5 Lance Goulbourne F 6'8 225 Jr. 8.5 6.5 1.0a Flossmoor, III. Started third game of the season and his career against Davidson on Sunday; scored seven points, had five rebounds, three blocks, and two steals. 23 John Jenkins G 6'4 215 So. 17.8 2.6 0.6a Hendersonville, Tenn. Won SEC Player of the Week honors for play in San Juan - averaged 21.7 points in three games; missed Davidson game with concussion. 44 **Jeffery Taylor** G 225 Jr. 14.5 4.8 2.3a Norrkoping, Sweden 6'7 Became 41st VU player to 1,000 points with 22-point effort vs. Davidson; led the team in scoring vs. SE La. (15 pts), MTSU (18 pts), Marquette (19 pts), and Davidson (22 pts).

• VU largest lead: 34 (2nd half, 12:50)

• VU outscored Davidson 30-28 in the paint, 19-10 off turnovers and 10-4 in fast break points.

 The Commodores are 11-0 this season when leading in the final two minutes of the game.

• Vanderbilt was outrebounded by Davidson 47-41. The Commodores are 3-1 this season when being

outrebounded by its opponents.
Player notes:

• With 22 points Sunday, Jeffery Taylor became the 41st player in Vanderbilt history to score 1,000 points. He now has 1,004 career points. He made a season-high 9-for-10 from the free throw line.

Lance Goulbourne had a career-high three blocks.
Kyle Fuller had a career-high five assists and tied a career-high with six points.

• Brad Tinsley tied a career-high with 10 rebounds (last happened against Presbyterian, 11/12/10). He had his second double-double of the season with 14 points and 10 rebounds.

• Jordan Smart played a career-high 16 minutes and tied a career-high with two rebounds.

<u>Team Notes</u>

About South Carolina

South Carolina is 9-4 on the season after defeating South Carolina State on Tuesday night, 91-56.

Freshman guard Bruce Ellington leads the Gamecocks with 14.2 points per game - he also paces the team in assists with 3.9 per game. Ellington is the only South Carolina player averaging double figures, but five players average at least 8.6 points per game.

The South Carolina Series

Vanderbilt will meet South Carolina for the 27th time on Saturday afternoon, with the career series tied at 23-23.

The last meeting between the two schools came last year at Memorial Gym on March 6, in a 77-73 South Carolina win.

South Carolina leads the series in Columbia with an 11-10 advantage. The Commodores lead 12-10 at Memorial Gym, and the Gamecocks lead 2-1 at neutral sites.

Stallings Versus South Carolina

Vanderbilt head coach Kevin Stallings is 10-12 alltime against South Carolina, and 6-5 in games played at Columbia.

Stallings SEC Play

Entering his 12th season of SEC play at the helm of the Commodores, Kevin Stallings has an 84-92 record in SEC play. In 2009-10, Stallings posted his best SEC record as a coach with a 12-4 mark.

Stallings In Non-Conference Play

Kevin Stallings is 140-47 in non-confernce games and an astounding 103-8 in home non-conference games.

Vanderbilt Vs. The SEC

Vanderbilt has a 628-625 record against teams that currently comprise the SEC.

Commodores Hampered By Injuries

Vanderbilt was hoping to return to full strength when Lance Goulbourne returned from a two-game NCAA suspension against Davidson, but instead, were down two men due to injuries sustsained in practice in the two days leading up to the game.

John Jenkins, VU's leading scorer, missed the game after suffering a concussion on Saturday, and Andre Walker, who returned for one game (Marquette) after missing four with mononucleosis, suffered a sprained ankle in the Commodores' Friday practice.

Vanderbilt in Top 25

The Commodores entered the 2010-11 AP Top 25 for the first time last week at #24, and creeped up two spots to #22 this week. VU also entered the ESPN/ USA Today poll this week at #24.

VU Wins 700 At Memorial Gym

The Commodores got their 700th win at Memorial Gym with the win over Belmont on December 4. VU has posted a 703-188 (.789) all-time record at the 59-year old facility. Memorial Gym is the oldest basketball building in use in the Southeastern Conference. Vanderbilt has won 20 consecutive non-conference games at Memorial, with its last loss coming against UIC on December 3, 2008.

Comparing The Teams

Vanderbilt	S. Carolina				
11-2	9-4				
79.3	72.8				
63.3	67.5				
+16.0	+5.4				
.474	.431				
.382	.402				
.379	.363				
.283	.324				
.724	.618				
40.0	40.0				
+5.9	+2.6				
14.2	15.2				
14.1	15.9				
5.8	7.6				
6.0	6.2				
	Vanderbilt 11-2 79.3 63.3 +16.0 .474 .382 .379 .283 .724 40.0 +5.9 14.2 14.1 5.8				

3-Point Streak Continues Through 21st Season; VU One Of Three Teams To Hit A Trey In Every Game Since 1986-87 Season

Vanderbilt has made a 3-pointer in 775 consecutive games, a streak which began at the inception of the 3-point line in 1986-87. The Commodores rank second only to UNLV (784) for the longest streak in Division I basketball. Vanderbilt, UNLV and Princeton (662) are the only three schools in college basketball to have made at least one 3-pointer in every game played since the 3-point line was implemented.

Vanderbilt Signs Three To NLI's

Vanderbilt head men's basketball coach Kevin Stallings announced the signing of 6'5 point guard Kedren Johnson (Lewisburg, Tenn.), 6'8 forward Shelby Moats (Waconia, Minn.), and 6'4 shooting guard Dai-Jon Parker (Alpharetta, Ga.) to National Letters of Intent. All three will be eligible to play for the Commodores beginning in the fall of 2011-12.

Many have ranked the Commodores' group in their top 25 recruiting classes. ESPN has the group ranked #23 in the nation.

RADIO NETWORK AFFILIATES

Fisher, Thompson Courtside to Call Action on Vanderbilt Radio Network From IMG College

Joe Fisher and Tim Thompson are back courtside this season, describing the action of every Commodore game to Vanderbilt followers throughout the Southeast.

Fisher, the Voice of the Commodores, will anchor Vanderbilt play-by-play for the 13th consecutive year.

A Nashville native, Fisher also handles the play-by-play broadcasting duties for Commodore football and a selected number of baseball games. He also serves as the Director of Broadcasting for Vanderbilt Student Athletics.

Prior to working for Vanderbilt, Fisher served as a television sports anchor in the Nashville market (1987-1996), with stints at WSMV-4 and WKRN-2. He also worked in the public relations field for two years.

Thompson, who is in his 10th year providing color commentary, played for Vanderbilt from 1975-79, receiving the Outstanding Leader and Civitan Sportsmanship Awards. He currently works with Nike College Sports Marketing.

Broadcast Engineer Bob Horner is in his 29th year courtside producing broadcasts of Commodore basketball. During his tenure, Horner has worked more than 750 games for Vanderbilt.

The broadcasts are produced by IMG College, the exclusive multi-media rightsholder for Vanderbilt. Jeff Miller is the general manager.

Radio Affiliates	
WRQQ 97.1 FM	Nashville*
WSLV 1110-AM	Ardomore, Ala.
WQSV 7900-AM	Ashland City
WD0D 1310-AM	Chattanooga
WKFN 540-AM	Clarksville
WEKR 1240-AM	Fayetteville
WJJM 1490-AM	Lewisburg
WMSR 1320-AM	Manchester
KWAM 990-AM	Memphis
WCDT 1340-AM	Winchester
* Commodore Flagship Station	

Henderson, Siakam Redshirting

Two class of 2010 members, center Josh Henderson and forward James Siakam, will redshirt the 2010-11 campaign.

Commodores Finish Third In San Juan

Vanderbilt saw some good competition at the 2010 Honda Puerto Rico Tip-Off - the Commodores knocked off Nebraska and then-#8 North Carolina, and dropped a tough three-point decision to West Virginia in the tournament semifinals.

Vs. Top 25 Opponents In Stallings Era

Date Rank - Opponent Score

Dec. 8, 2010 #15 Missouri L, 82-85 (ot) Nov. 21, 2010 #8 North Carolina W, 72-65 Feb. 20, 2010 #2 Kentucky* L, 56-58 Feb. 9, 2010 #12 Tennessee* W, 90-71 Jan. 30, 2010 #1 Kentucky L, 72-85 Jan. 27, 2010 #14 Tennessee W, 85-76 March 4, 2009 #12 LSU W, 75-67 Jan. 25, 2009 #24 Florida* L, 69-94 Feb. 26, 2008 #1 Tennessee* W, 72-69 Jan. 30, 2008 #24 Ole Miss L, 58-74 Jan. 17, 2008 #6 Tennessee L, 60-80 March 23, 2007 #9 Georgetown# L, 65-66 March 17, 2007 #13 Wash. St.# W, 78-74 (2ot) Feb. 17, 2007 #1 Florida* W, 83-70 Jan. 31, 2007 #1 Florida L, 64-74 Jan. 24, 2007 #24 LSU W, 64-53 Jan. 20, 2007 #25 Kentucky W, 72-67 Jan. 17, 2007 #10 Alabama* W, 94-73 Jan. 10, 2007 #16 Tennessee* W, 82-81 Dec. 9, 2006 #25 Ga. Tech* W, 73-64 Nov. 15, 2006 #8 Georgetown* L, 70-86 March 10, 2006 #18 LSU# L, 73-92 March 4, 2006 #11 Tennessee* L, 59-68 Feb. 22, 2006 #24 LSU* L, 66-77 Feb. 15, 2006 #10 Florida* L, 68-73 Feb. 1, 2006 #13 Tennessee L, 62-69 Jan. 28, 2006 #5 Florida L, 58-81 Feb. 5, 2005 #6 Kentucky L, 70-84 Jan. 12, 2005 #9 Kentucky L, 54-69 Jan. 5, 2005 #19 Alabama* W, 70-56 Mar. 25, 2004 #7 Connecticut# L, 53-73 Mar. 21, 2004 #15 N.C. State# W, 75-73 Mar. 12, 2004 #4 Miss. State# W, 74-70 (ot) Feb. 28, 2004 #7 Miss. State* L, 69-72 Feb. 21, 2004 #24 LSU* W, 74-54 Feb. 14, 2004 #25 South Carolina L, 75-82 Feb. 7, 2004 #21 Florida L, 71-81 Jan. 31, 2004 #5 Kentucky* W, 66-60 Jan. 28, 2004 #23 South Carolina L, 55-57 Jan. 10, 2004 #10 Kentucky L, 63-75 Mar. 14, 2003 #2 Kentucky# L, 63-81 Mar. 5, 2003 #2 Kentucky L, 44-106 Feb. 22, 2003 #7 Florida* L, 74-77 (ot)

| Date Rank - Opponent Score

Feb. 15, 2003 #20 Georgia L, 70-83 Feb. 5, 2003 #23 Miss. State L, 60-82 Jan. 29, 2003 #15 Georgia* W, 94-91 Jan. 22, 2003 #5 Florida L, 75-87 Jan. 14, 2003 #16 Kentucky* L, 52-74 Jan. 11, 2003 #4 Alabama* W, 70-69 Dec. 30, 2002 #6 Notre Dame L, 63-76 Dec. 9, 2002 #6 Indiana L, 56-73 Dec. 1, 2002 #12 Connecticut* L, 70-76 Feb. 27, 2002 #11 Kentucky* W, 86-73 Feb. 13, 2002 #9 Kentucky L, 59-67 Feb. 9, 2002 #7 Florida L, 54-80 Jan. 26, 2002 #15 Georgia* W, 86-84 Jan. 12, 2002 #2 Florida* L, 85-95 Jan. 9, 2002 #14 Alabama L, 79-92 Dec. 2, 2001 #17 Western Ky.* W, 80-75 Feb. 28, 2001 #6 Florida* L, 62-72 Feb. 24, 2001 #22 Tennessee* L, 70-78 Feb. 17, 2001 #22 Kentucky L, 74-79 Feb. 3, 2001 #8 Tennessee L, 50-72 Jan. 31, 2001 #17 Alabama* W, 68-62 Jan. 20, 2001 #7 Florida W, 63-61 Jan. 6, 2001 #22 Mississippi* L, 68-81 Dec. 2, 2000 #11 Notre Dame* L, 74-77 Mar. 10, 2000 #10 LSU# L, 60-71 Feb. 19, 2000 #5 Tennessee* W, 85-72 Feb. 16, 2000 #12 Auburn* L, 80-86 Jan. 29, 2000 #10 Florida L, 63-89 Jan. 22, 2000 #18 Kentucky* L, 73-81 (ot) Jan. 15, 2000 #24 LSU* W, 65-62 Jan. 12, 2000 #12 Tennessee W, 76-73 Jan. 8, 2000 #25 Kentucky L, 52-72 Jan. 5, 2000 #6 Florida* W, 87-77 **Overall Record 27-48**

LAST FIVE-GAME TRENDS

• Commodores are 4-1 and averaging 79.2 points per game.

• VU has a scoring margin of +15.6

• Jeffery Taylor leads five players averaging double-figures with 18.4 points over the last five games. John Jenkins (16.0), Festus Ezeli (12.6), Brad Tinsley (11.0), and Lance Goulbourne (10.3) and are also averaging double-figures. Steve Tchiengang is just shy of the double-digit mark with 9.4 ppg.

Vanderbilt has shot 48.0% from the floor.
Commodores are 66.7% from the free-throw line.

• Brad Tinsley is also averaging 5.8 assists and 4.8 rebounds.

More TIDBITS

• Vanderbilt is 11-2 in non-conference games, with one to play against St. Mary's in Nashville on January 22. The best non-conference regular season record in the Stallings era was 15-0 in the 2007-08 campaign.

• VU has had 11 halves of 50% or better shooting this season, and five in which the Commodores have held their opponents to below 30% shooting.

• Vanderbilt begins its 77th season of SEC competition Saturday, January 8, at South Carolina. The game tips at 4 p.m. CT and will be televised on ESPN2.

MEDIA INFORMATION

Vanderbilt Athletic Communications

2601 Jess Neely Drive, Nashville, TN 37212 phone: 615-322-4121

Interview Policy

Vanderbilt head coach Kevin Stallings and selected Vanderbilt players will be available to the media before practice on Mondays and Thursdays throughout the SEC season.

The times for those media sessions will be emailed to media members in advance of those pre-practice interviews.

Media may photograph the first 20 minutes of practice. All practices are closed to the public.

Postgame Interview Policy

Vanderbilt head coach Kevin Stallings will enter the Memorial Gym interview room after the NCAAmandated 10-minute cooling off period, followed by Vanderbilt players.

Visiting coach and player interviews will be at the discretion of the visiting SID.

SEC Teleconference

Vanderbilt head coach Kevin Stallings and the 11 other SEC coaches will be available on a Monday teleconference January 3-March 7. Details on the teleconference will be released by the SEC Office via email to media members a day before the teleconference.

Order of Appearance (All Times Central):

10:00 a.m.	Kevin Stallings, Vanderbilt
10:07 a.m.	Billy Donovan, Florida
10:14 a.m.	Darrin Horn, S. Carolina
10:21 a.m.	Mark Fox, Georgia
10:28 a.m.	Trent Johnson, LSU
10:35 a.m.	John Calipari, Kentucky
10:42 a.m.	Bruce Pearl, Tennessee
10:49 a.m.	John Pelphrey, Arkansas
10:56 a.m.	Anthony Grant, Alabama
11:03 a.m.	Tony Barbee, Auburn
11:10 a.m.	Andy Kennedy, Ole Miss
11:17 a.m.	Rick Stansbury, Miss. St.

VUCommodores.com

The official website of Vanderbilt athletics, vucommodores.com, includes pregame notes, season statistics, videos of press conferences and meetings with the media, live stats, twitter feeds, and streaming audio and video of everything that is Commodore athletics.

@VandyMBB

The official Twitter feed of Vanderbilt men's basketball, follow the latest information and get breaking news on Commodore basketball.

2010-11 Roster

No.	Name	Pos.	Ht.	Wt.	CIYr	Hometown (Previous School)
1	Brad Tinsley	G	6-3	210	Jr3rd	Oregon City, Ore. (Oregon City)
3	Festus Ezeli	С	6-11	255	R.Jr4th	Benin City, Nigeria (Igbindedion Education Center/Jesuit (Calif.))
5	Lance Goulbourne	F	6-8	225	Jr3rd	Brooklyn, N.Y. (The Hun School (N.J.))
10	Chris Meriwether	G	6-0	180	Sr3rd	Nashville, Tenn. (Father Ryan)
11	Kyle Fuller	G	6-1	220	Fr1st	Moreno Valley, Calif. (Rancho Verde)
12	Jordan Smart	G/F	6-6	200	R-So3rd	Lexington, Ky. (Lexington Catholic)
14	Aaron Noll	F	6-7	220	Jr3rd	Fort Mitchell, Ky. (Covington Catholic)
21	Darshawn McClellan	F	6-7	229	Sr4th	Fresno, Calif. (Edison)
23	John Jenkins	G	6-4	215	So2nd	Hendersonville, Tenn. (Station Camp)
33	Steve Tchiengang	F	6-9	240	Jr3rd	Douala, Cameroon (Montverde Acad. (Fla.)/Cypress Comm. School (Texas))
35	James Siakam	F	6-7	210	Fr1st	Douala, Cameroon (Brehm Prep (III.))
40	Josh Henderson	С	6-11	220	Fr1st	Roanoke, Va. (Cave Spring)
44	Jeffery Taylor	F	6-7	225	Jr3rd	Norrkoping, Sweden (Hobbs (N.M.))
45	Rod Odom	F	6-9	207	Fr 1st	Central Islip, N.Y. (Middlesex School (Mass.))
50	Joe Duffy	F	6-8	225	Sr4th	Charlotte, N.C. (Phillips Exeter Acad. (N.H.)/Charlotte Catholic)
54	Andre Walker	F	6-7	220	R-Jr4th	Flossmoor, III. (Brewster Acad. (N.H.)/Homewood-Flossmoor)

COACHING STAFF

Head Coach	Kevin Stallings (Purdue, 1982) - 12th
Basketball Staff	Brad Frederick (North Carolina, 1999) - 12th
Basketball Staff	Dan Muller (Illinois State, 1998) - 11th
Basketball Staff	King Rice (North Carolina, 1992) - 5th
Basketball Staff	. Tom Richardson (St. Xavier (III.), 1977) - 8th

SUPPORT STAFF

Athletic Communications Dir	Andy Boggs (Florida State, 1998)
Asst. Director of Basketball Ops.	Dan Cage (Vanderbilt, 2007)
Academic Support	Neal Clark (Kentucky, 1992)
Director of Video Operations	Sam Ferry (Vanderbilt, 2010)
Athletic TrainerShan	non Gordon (Indiana State, 1992)
Administrative Asst Meredit	th Schakel (North Carolina, 2003)
Strength and Conditioning	Curtis Turner (Clemson, 2002)

PRONUNCIATION GUIDE

Festus Ezeli	e-ZEE-lee
Lance Goulbourne	GOAL-burn
Steve Tchiengang	CHEEN-gang
James Siakam	See-OK-em

ROSTER BY CLASS

Seniors (3)

Joe Duffy	Charlotte, N.C.
Darshawn McClellan	
Chris Meriwether	Nashville, Tenn.

Juniors (7)

Festus Ezeli	Benin City, Nigeria
Lance Goulbourne	Brooklyn, N.Y.
Aaron Noll	Fort Mitchell, Ky.
Jeffery Taylor	Norrkoping, Sweden
Steve Tchiengang	Douala, Cameroon
Brad Tinsley	Oregon City, Ore.
Andre Walker	Flossmoor, III.

Sophomores (2)

John Jenkins	Hendersonville, Tenn.
Jordan Smart	Lexington, Ky.

Freshmen (4)

Kyle Fuller	Moreno Valley, Calif.
Josh Henderson	Roanoke, Va.
Rod Odom	Central Islip, N.Y.
James Siakam	Douala, Cameroon

Individual Notes

#44 Jeffery Taylor

• Became 41st VU player to surpass 1,000point mark with 22-point effort vs. Davidson (1/2).

• Tied for team lead in points vs. SE Louisiana (12/18) with 15 points and led the team with 18 points at MTSU (12/21), 19 vs. Marquette (12/29), and 22 vs. Davidson (1/2).

• Was 8-for-12 from the floor against Marquette, and also added eight rebounds, two blocks, and two steals.

• Tallied first double-double of the season with 18 points and 10 rebounds against Missouri (12/8).

• Had 16 points and 8 rebounds vs. Belmont (12/4).

• Scored 13 points vs. Western Kentucky (12/1) his 50th career double-digit scoring game.

• Scored a career-high 27 points in season opener against Presbyterian on 11-of-12 shooting.

• A preseason All-SEC selction by the media and the league's coaches, put on 25 pounds of muscle this offseason and is ready for a breakout season in 2010-11. Taylor has scored in double-digits in 54 career games, and has started every game of his Vanderbilt career.

#23 John Jenkins

• Missed Davidson game with concussion he suffered in practice on Saturday before game.

• Led team with 23 points at Missouri (12/8), 22 points against Grambling (11/24), 21 vs. App. State (11/27), and 21 vs. WKU (12/1) - has led the team in scoring in seven of 12 games this season.

• Scored 20 or more points in six games this season; made at least 5 threes in three games.

• Won SEC Player of the Week for his play at the Honda Puerto Rico Tip-Off... Averaged 21.7 points and 3.0 rebounds in three games, and led the Commodores in scoring in each of the three games during the tournament. Jenkins finished the tournament having made 25-of-28 free throws (.893) and was selected to the Puerto Rico Tip-Off All-Tournament team.

• Scored career-high 27 points vs. WVU (11/19); also had a career-high in FG attempts (19), 3-point FG attempts (11), and was a perfect 10-for-10 from the FT line (both career highs).

• Named as a second-team, All-SEC preseason selection by the league's coaches prior to the 2010-11 season.

• Named to the SEC All-Freshman team and was named the Sixth Man of the Year by the

league's coaches in 2009-10...Averaged 11.0 points per game, and shot 48.3% (72-149) from three in his freshman season.

• Played in 31 games in 2009-10 and made seven starts, and averaged 11.0 points per game...his 48.3% 3-point FG% from three in 2009-10 ranks as the third-best single-season three-point percentage in the program's history, and ranks as the 11th-best single season in SEC history.

• Made 72 threes in 2009-10, a new Vanderbilt single-season freshman record.

#1 Brad Tinsley

• Leads SEC in assists; Has had five or more assists in seven of 13 games this season; dished out seven assists vs. SE Louisiana (12/18) and had eight eight assists against Marquette (12/29).

• Had 14 points and 10 rebounds vs. Davidson (1/2), his second double-double of the season and his career.

• Also added 15 points against Marquette (12/29).

• Scored 14 points vs. Belmont (12/4).

• Played career-high 35 min. vs. Nebraska (11/18).

• Notched the school's first-ever triple-double with 11 points, 10 rebounds, and 10 assists against Presbyterian. The 10 rebounds and 10 assists were both career highs. It was also his first career double-double.

• Played in all 33 games and made 27 starts as a sophomore at the two guard...Averaged 6.9 points, 2.5 rebounds, and 2.8 assists per game...Scored in double figures in eight games, including a season-best 18-point performance at Georgia (2/25).

• Played in all 31 games and started 28 in his true freshman campaign...Averaged 11.0 points, 2.5 rebounds, and 2.8 assists per game in 31.0 minutes of action per game... Made 69 threes in his freshman season, which tied Shan Foster (2004-05) for the school's then-single season three-point field goals made record by a freshman.

#54 Andre Walker

• Sprained ankle last Friday in practice... doubtful for Saturday's game with South Carolina.

• Returned with a bang after missing four games (mononucleosis) with seven points, eight rebounds, and five assists...made the game-winning basket against Marquette (12/29) with 4.1 seconds remaining.

• Posted a career-high eight assists vs. WKU (12/1).

• Had a season-high eight points vs. App. State (11/27)...also added seven assists.

• Owns great range from the perimeter with solid ball handling skills...Returned to the floor in 2009-10 after missing most of the 2008-09 season with a knee injury...Changed his number from 24 to 54 for his junior season.

• Played in 32 games and started 31 in 2009-10...Averaged 6.1 points, 5.4 rebounds, and 2.5 assists per game.

#33 Steve Tchiengang

• Went for double-digits for the fourth time this season with 14 points against Davidson (1/2)...

• Had career-high nine rebounds against Marquette (12/29).

• Scored a career-high 15 points vs. SE Louisiana (12/18); scored 12 pts vs. Grambling (11/24).

• 6'9 forward/center who is a physical presence around the basket who can step out and hit a perimeter jumpshot to keep defenses honest.

• Played in all 33 games and started in one in 2009-10...Averaged 11.6 minutes per game... Averaged 3.4 points and 2.5 rebounds per game.

#3 Festus Ezeli

• Tallied 12 points vs. Davidson (1/2); scored 15 points at MTSU (12/21).

• Had career-high six blocks vs. Missouri (12/8), most by a Commodore in seven years (last was Julian Terrell vs. Appalachian State on December 22, 2003.); currently fifth on alltime block list with 96.

• Scored in double-figures in nine of last 10 games.

• Had career-high 24 points and 10 rebounds vs. Belmont (12/4), the first 20-10 game of his career and second career double-double; also made a career-high 10 free throws (10-14) named SEC Player of the Week for his play against Belmont and WKU.

- Was 7-of-7 from the floor vs. WKU (12/1) - Leads the SEC in FG% (.646).

• Scored career-high 18 points vs. App. State.

• Tallied his first double-double with 11 points and a career-high and 2010 team-best 13 rebounds vs. Grambling; had career-best nine offensive rebounds.

• Scored a then-career-high 15 points vs. North Carolina - was one rebound short of a double-double (9).

• Grabbed a then-career-best 11 rebounds vs. West Virginia (11/19).

• Played in 32 games in 2009-10, made five starts, and averaged 12.7 minutes per game.

• His 43 blocks in 2009-10 is the sixth-best single season total in the history of the program...Had three or more blocks seven times, including a career-best four block performance against Manhattan on 12/30

#5 Lance Goulbourne

• Scored seven points and started vs. Davidson after missing last two games serving a two-game NCAA suspsension for accepting improper benefits.

• Made first career start vs. Missouri (12/8) - scored 11 points and had 7 rebounds; also started vs. SE Louisiana (12/18) - scored 13 points and had 8 boards vs. Lions.

• Had career-high three steals vs. WKU (12/1).

• Coralled a career-high 12 rebounds vs. Grambling (11/24); scored 17 pts. vs. App. State.

• Played significant minutes (career high 29) vs. WVU because of Jeffery Taylor foul trouble. Scored three points and had seven rebounds.

• Very skilled wing player with great athletic ability and explosiveness...also very versatile player, and could see time at three different positions (2, 3, and 4).

• Played in 31 games as a sophomore...Averaged 3.3 points and 2.1 rebounds...Scored a career-high 18 points off of the bench against LSU (2/13)...Also added a career-high nine rebounds against the Tigers in a career-high 26 minutes.

#50 Joe Duffy

• Scored career-high nine points in only four minutes against Grambling (11/24)

• Made the 2009 and 2010 SEC Honor Roll for his work in the classroom.

• Organized a charity outing for the "Nothing But Nets" organization in the spring of 2010.

• Blogging for the New York Times this basketball season.

#10 Chris Meriwether

• Nashville native who made the team as a walk-on during tryouts in October of 2008. He graduated with an undergraduate degree in political science in May, but has one year of eligibilty remaining...Currently enrolled in Vanderbilt's Owen School of Business.

• Named to SEC Academic Honor Roll in 2009-10.

#14 Aaron Noll

• Broke his fifth metatarsil in his left foot in mid-December at practice; will miss the next few weeks.

• Made the team as a walk on during tryouts in October of 2008...named to SEC Academic Honor Roll in 2009-10.

• Saw action in eight games last season... Scored two points against Manhattan (12/30) and two at Arkansas (2/27)...Grabbed two rebounds against Mercer (12/21)...Was four-forfour on the year from the charity stripe.

#12 Jordan Smart

• Scored the first points of his career with a three against SE Louisiana (12/18).

• Has added 20 pounds to his frame heading into the 2010-11 season...Redshirted his freshman season.

• Played in 10 games as a redshirt freshman... Tallied career-high two rebounds in games against Chaminade (11/24) and Manhattan (12/30)...Had career-best two assists against Southern Miss (1/2)...Named to the SEC Academic Honor Roll.

#11 Kyle Fuller

• Freshman point guard who will back up Brad Tinsley at the point guard position...Third player who currently lives in California on Vanderbilt roster (Darshawn McClellan, Festus Ezeli).

• Had career-high five assists vs. Davidson (1/2).

• Made first career three-pointer vs. WKU (12/1).

• Recorded a career-high three assists vs. Grambling (11/24) and WKU (12/1).

• Scored six points, had two assists, a block and a steal in 17 minutes of action vs. Presbyterian.

• Averaged 27.6 points, eight assists, six rebounds, and four steals per game as a point guard at Rancho Verde High School...Winningest player in Rancho Verde history, was a four-year captain, and a three-year starter.

#45 Rod Odom

• Started the third game of his career against Davidson (1/2).

• Made 10-of-16 (62.5%) from beyond the arc in his last five games.

• Made first career start vs. Belmont (12/4).

• Tied a career-high (vs. WVU) with 11 points vs. WKU; hit career-best three 3's (3-3).

• Scored five points in collegiate debut vs. Presbyterian; made his first three-point basket on Brad Tinsley's 10th assist.

• Signed with the Commodores in the early period in November of 2009.

• Four-year varsity letterwinner in basketball at Middlesex, and a one-year letterman in crew...Was a three-year starter in basketball, and averaged 25.6 points, 14.0 rebounds, 6.0 assists, and 3.1 blocks in his senior season

SEC Preseason Poll

Vanderbilt was picked to finish fifth in the SEC East by a select group of 30 media members in a poll released by the league prior to the SEC Basketball Media Days in Birmingham.

The Commodores received 52 points in the poll to finish behind Florida (110), Kentucky (95), Georgia (72), and Tennessee (71). South Carolina was chosen sixth (20).

Mississippi State was chosen to win the SEC West with 118 votes, 34 votes better than Ole Miss (84).

Florida received eight votes from the league's media to win the SEC Championship.

2009-10 Results				
Team	Poll	SEC	Overall	
Eastern Division				
Florida (13)*	110	9-7	21-13	
Kentucky (3)	95	14-2	35-3	
Georgia (2)	72	5-11	14-17	
Tennessee (2)	71	11-5	28-9	
Vanderbilt	52	12-4	24-9	
South Carolina	20	6-10	14-17	
Western Division	1			
Miss. State (18)	118	9-7	13-4	
Ole Miss (2)	84	9-7	24-11	
Alabama	82	6-10	17-15	
Arkansas	72	7-9	14-18	
LSU	41	2-14	11-20	
Auburn	23	6-10	15-17	
*Picked as SEC C	hampion			
F ¹ A A				

First place votes in parenthesis

Media First Team

Brandon Knight, Kentucky Travis Leslie, Georgia Jeffery Taylor, Vanderbilt Trey Thompkins, Georgia* Chris Warren, Ole Miss * Preseason Player of the Year

Media Second Team

Kenny Boynton, Florida JaMychal Green, Alabama Scotty Hopson, Tennessee Chandler Parsons, Florida Marshawn Powell, Arkansas

Coaches First Team

Dee Bost, Mississippi State JaMychal Green, Alabama Scotty Hopson, Tennessee Travis Leslie, Georgia Chandler Parsons, Florida Marshawn Powell, Arkansas Jeffery Taylor, Vanderbilt Trey Thompkins, Georgia Chris Warren, Ole Miss

Coaches Second Team

Kenny Boynton, Florida Rotnei Clarke, Arkansas John Jenkins, Vanderbilt Ravern Johnson, Mississippi State Brandon Knight, Kentucky Darius Miller, Kentucky Alex Tyus, Florida Erving Walker, Florida

* Vanderbilt Basketball 2010-11 *

CAREER HIGHS

NO. 1 - BRAD TINSLEY Career Highs

Points: 20, vs. Alabama (3/12/09); FG Made: 7, 2x, last at Georgia (2/6/10); FG Atts: 15, at Kentucky (1/10/09); 3FG Made: 5, 2x, last vs. Alabama (3/12/09); 3FG Atts: 10, 2x, last vs. Alabama (3/12/09); FT Made: 8, 2x, last at Arkansas (2/27/10); FT Atts: 8, 3x, last at Arkansas (2/27/10); Rebounds: 10, 2x, last vs. Davidson (1/2/11); Assists: 11, vs. Presbyterian (11/12/10); Turnovers: 6, 2x, last vs. Tenn. St. (12/19/09); Blocks: 1, 7x, last vs. North Carolina (11/21/10); Steals: 3, 2x, last vs. Alabama (2/5/09).

NO. 3 - FESTUS EZELI Career Highs

Points: 24, vs. Belmont (12/4/10); FG Made: 8, vs. Appalachian State (11/27/10); FG Atts: 12, vs. Appalachian State (11/27/10); 3FG Made: 0; 3FG Atts: 0; FT Made: 10, vs. Belmont (12/4/10); FT Atts: 14, vs. Belmont (12/4/10); Rebounds: 11, vs. W. Virginia (11/19/10); Assists: 1 vs. North Carolina (11/21/10);

Turnovers: 4, 2x, last vs. Florida (1/25/09); Blocks: 6 vs. Missouri (12/8/10); Steals: 4 vs. Belmont (12/4/10); Minutes: 33 vs. Missouri (12/8/10).

NO. 5 - LANCE GOULBOURNE Career Highs

Points: 18, vs. LSU (2/13/10); FG Made: 7, vs. Appalachian State (11/27/10); FG Atts: 11, vs. Appalachian State (11/27/10); 3FG Made: 3, 2x, last vs. Kentucky (2/17/09); 3FG Atts: 5, vs. Kentucky (2/17/09); FT Made: 8 vs. Belmont (12/4/10); FT Atts: 10, vs. Manhattan (12/30/09); Rebounds: 9, vs. LSU (2/13/10); Assists: 5 vs. Missouri (12/8/10); Turnovers: 4 vs. Belmont. (12/4/10); Blocks: 3 vs Davidson (1/2/11); Steals: 3, vs. Western Kentucky (12/1/10); Minutes: 31 vs. Missouri (12/8/10).

NO. 10 - CHRIS MERIWETHER Career Highs

Points: 2, 2x, last vs. Mercer (12/21/09); FG Made: 2, vs. Manhattan (12/30/09); FG Atts: 2, vs. Manhattan (12/30/09); 3FG Made: 0; 3FG Atts: 0; FT Made: 0; FT Atts: 0; FT Atts: 0; Rebounds: 1, 3x, last vs. W. Kentucky (12/1/10); Assists: 2, vs. Manhattan (12/30/09); Turnovers: 2, vs. Manhattan (12/30/09); Blocks: 0; Minutes: 8, vs. Manhattan (12/30/09).

NO. 11 - KYLE FULLER Career Highs

Points: 6, Zx, last vs. Davidson (1/2/11); FG Made: 3, 2x, last vs. Davidson (1/2/11); FG Atts: 6, vs. Presyberian (11/12/10); 3FG Made: 1 vs. Western Kentucky (12/1/10); 3FG Atts: 3 vs. Western Kentucky (12/1/10); FT Made: 0;

FT Atts: 0; Rebounds: 4 vs. MTUS (12/21/10); Assists: 5 vs. Davidson (1/2/11); Turnovers: 3, 3x, last vs. Davidson (1/2/11); Blocks: 1, vs. Presbyterian (11/12/10); Steals: 2, vs. North Carolina (11/21/10) Minutes: 21, vs. Davidson (1/2/11).

NO. 12 - JORDAN SMART Career Highs

Career rights Points: 3, vs. SE Louisiana (12/18/10); FG Made: 1, vs. SE Louisiana (12/18/10); FG Atts: 1, 3x, last vs. SE Louisiana (12/18/10); 3FG Made: 1, vs. SE Louisiana (12/18/10); 3FG Atts: 1, 3x, last vs. SE Louisiana (12/18/10); FT Made: 0; FT Atts: 0; Rebounds: 2, 3x, last vs Davidson (1/2/11); Assists: 3 vs. Presbyterian (11/12/10); Turnovers: 0; Blocks: 0; Steals: 0; Minutes: 16, vs. Davidson (1/2/11).

NO. 14 - AARON NOLL Career Highs

Points: 2, 3x, last at Arkansas (2/27/10); FG Made: 1, vs. St. Francis (12/31/08); FG Atts: 1, vs. St. Francis (12/31/08); 3FG Made: 0; 3FG Atts: 0; FT Made: 2, 2x, last at Arkansas (2/27/10); FT Atts: 2, 2x, last at Arkansas (2/27/10); Rebounds: 2, vs. Mercer (12/21/09); Assists: 0; Turnovers: 0; Blocks: 0; Steals: 0; Minutes: 3, vs. Manhattan (12/30/09).

NO. 23 - JOHN JENKINS Career Highs

Points: 27, vs. West Virginia (11/19/10); FG Made: 8, 2x, last vs. App. State (11/27/10); FG Atts: 21, vs. Marquette (12/29/10); 3FG Made: 6, 2x, last at Florida (3/2/10); 3FG Atts: 15; vs. Marquette (12/29/10); FT Made: 10, 2x, last vs. N. Carolina (11/21/10); FT Atts: 12, vs. North Carolina (11/21/10); Rebounds: 6, vs. Manhattan (12/30/09); Assists: 3, 2x, last vs. S. Miss (1/2/10); Turnovers: 3, 4x, last vs. App. State (11/27/10); Blocks: 2, at S.C. (1/16/10); Steals: 2, 3x, last at Florida (3/2/10); Minutes: 41, vs. Missouri (12/8/10).

NO. 33 - STEVE TCHIENGANG Career Highs

Points: 15, vs. SE La. (12/18/10); FG Made: 5, vs. SE La. (12/18/10); FG Atts: 8, vs. SE La. (12/18/10); FG Atts: 4, 2x, last at vs. Davidson (1/2/11); 3FG Atts: 4, 2x, last vs. App. State (11/27/10); FT Made: 5, at Georgia (2/25/09); FT Atts: 8, vs. Davidson (1/2/11); Rebounds: 9, vs. Marquette (12/29/10); Assists: 2, 4x, last vs. W. Kentucky (12/1/10); Turnovers: 4, vs. S. Carolina (3/6/10); Blocks: 4, vs. Nebraska (11/18/10); Steals: 2, 2x, last vs. Miss. State (3/13/10); Minutes: 26, at S.C. (1/28/09).

NO. 44 - JEFFERY TAYLOR Career Highs

Points: 27, vs. Presbyterian (11/12/10); FG Made: 11, vs. Presbyterian (11/12/10); FG Atts: 16, vs. Missouri (12/8/10); 3FG Atts: 4, 2x, last vs. Missouri (12/8/10); 3FG Atts: 4, 2x, last vs. Missouri (12/8/10); FT Made: 12, vs. Tennessee (2/9/10); FT Atts: 14, at S.C. (1/28/09); Rebounds: 11, 2x, last vs. Missouri (12/209); Assists: 6, vs. Arkansas (3/8/09); Turnovers: 6, vs. Missouri (12/8/10); Blocks: 2, 4x, last vs. Marquette (12/29/10); Steals: 4, 2x, last at Georgia (2/6/10); Minutes: 43 vs. Missouri (12/8/10).

NO.45 - ROD ODOM Career Highs

Points: 11, 2x, last vs. W. Kentucky (12/1/10); FG Made: 5, vs. West Virginia (11/19/10); FG Atts: 9, vs. West Virginia (11/19/10); 3FG Made: 3 vs. W. Kentucky (12/1/10); 3FG Atts: 4 vs. West Virginia (11/19/10); FT Made: 0;

FT Atts: 0; Rebounds: 6, 2x, last vs.MTSU (12/21/10); Assists: , 2x, last vs. Missouri (12/8/10); Turnovers: 5 vs. Belmont (12/4/10); Blocks: 2 at Missouri (12/8/10); Steals: 4 at Missouri (12/8/10); Minutes: 26 vs. Davidson (1/2/11).

NO. 50 - JOE DUFFY Career Highs

Points: 9, vs. Grambling State (11/24/10); FG Made: 3 vs. Grambling State (11/24/10); FG Atts: 5, vs. Drake (11/29/08); 3FG Made: 1, vs. Presbyterian (11/12/10); 3FG Atts: 1, 3x, last vs. Presbyterian (11/12/10); FT Made: 2, 3x, last vs. Mercer (12/21/09); FT Atts: 2, 3x, last vs. Mercer (12/21/09); Rebounds: 5, 3x, last vs. Davidson (1/2/11); Assists: 2, 2x, last vs. St. Francis (12/31/08); Turnovers: 2, 2x, last vs. St. Francis (12/31/08); Blocks: 1, at Tenn. (2/14/09); Steals: 1, 4x, last vs. MTSU (1/4/10); Minutes: 22, vs. St. Francis (12/31/08).

NO. 54 - ANDRE WALKER Career Highs

Points: 17, vs. Georgia (2/25/10); FG Made: 6, at St. Mary's (11/20/09); FG Atts: 9, at Alabama (3/8/08); 3FG Made: 1, 3x, last at Florida (3/2/10); 3FG Atts: 2, at Florida (3/2/10); FT Made: 6, vs. Georgia (2/25/10); FT Atts: 8, vs. Kentucky (2/12/08); Rebounds: 12, vs. Missouri (12/2/09); Assists: 7, vs. Florida (1/9/10); Turnovers: 5, vs. Western Kentucky (12/1/10); Blocks: 4, vs. S. Miss (1/2/10); Steals: 3, 2x, last vs. Florida (1/9/10); Minutes: 38, vs. Georgia (2/25/10).

Head Coach Kevin Stallings



THE STALLINGS FILE Born: October 1, 1960 High School: Collinsville (III.) '78 College: Bachelor's Degree in Business Management and Marketing, Purdue, '82, Master's Degree in Counseling, Purdue, '85 Family: Wife, Lisa, three children, Jacob (20), Alexa (16), Jordyn (10)

STALLINGS' SUCCESSES IN COLLEGE BASKETBALL (AS A PLAYER, ASSISTANT AND HEAD COACH)

• In 32 seasons as a player and coach, his teams have made 25 tournament appearances, including 17 NCAA berths and three Final Fours.

- He has posted 20-win seasons 22 times and has won
- 12 conference championships.

• Stallings has posted just one losing season in **32 seasons** as a player and coach.

• Stallings is the second winningest coach in Vanderbilt history with 224 victories.

 \bullet Stallings is the first Vanderbilt coach to lead two

Commodore squads to the NCAA Tournament Sweet 16 since the field expanded to as many as 64 teams in 1985.
Stallings is only the second coach in Vanderbilt history

to register five 20-win seasons (Roy Skinner - six).

• All 29 of his seniors at Vanderbilt have earned their degree or are working towards it.

• One of only three Vanderbilt coaches with 150 or more wins.

• Led 2007-08 team to a perfect 19-0 record at home, the most

single-season home wins in the history of the program.

WINNINGEST COACHES AT VANDERBILT

Coach	Yrs	Record	Pct
1. Roy Skinner (1959, 1962-76)	16	278-135	.673
2. Kevin Stallings (1999-)	12	224-139	.617
3. Bob Polk (1948-58, 1960-61)	13	197-106	.650
4. C.M. Newton (1982-89)	8	129-115	.529
5. Jan van Breda Kolff (1994-99)	6	104-81	.562
6. Josh Cody (1924-27, 1932-36)	9	98-100	.495
7. Eddie Fogler (1990-93)	4	81-48	.628

WINNINGEST COACHES AT MEMORIAL GYM

Coach	Yrs	Record
1. Roy Skinner (1959, 1962-76)	16	181-41
2. Kevin Stallings (2000-)	12	159-39
3. Bob Polk (1948-58, 1960-61)	8	96-15
4. C.M. Newton (1982-89)	8	91-37
5. Jan van Breda Kolff (1994-99)	6	75-20
6. Eddie Fogler (1990-93)	4	54-12

	STALLINGS THROUGH THE YEARS				
Year	School	Position	W-L	Conf.	Postseason
2011	Vanderbilt	Head Coach	11-2	-	-
2010	Vanderbilt	Head Coach	24-9	12-4	NCAA First Round
2009	Vanderbilt	Head Coach	19-11	8-8	-
2008	Vanderbilt	Head Coach	26-8	10-6	NCAA First Round
2007	Vanderbilt	Head Coach	22-12	10-6	NCAA Regional Semifinals
2006	Vanderbilt	Head Coach	17-13	7-9	NIT First Round
2005	Vanderbilt	Head Coach	20-14	8-8	NIT Quarterfinals
2004	Vanderbilt	Head Coach	23-10	8-8	NCAA Regional Semifinals
2003	Vanderbilt	Head Coach	11-18	3-13	_
2002	Vanderbilt	Head Coach	17-15	6-10	NIT First Round^
2001	Vanderbilt	Head Coach	15-15	4-12	
2000	Vanderbilt	Head Coach	19-11	8-8	NIT First Round
1999	Illinois State	Head Coach	16-15	7-11	
1998	Illinois State	Head Coach	25-6	16-2•#	NCAA Second Round
1997	Illinois State	Head Coach	24-6	14-4•#	NCAA First Round
1996	Illinois State	Head Coach	22-12	13-5	NIT Quarterfinals
1995	Illinois State	Head Coach	20-13	13-5	NIT Second Round
1994	Illinois State	Head Coach	16-11	12-6	_
1993	Kansas	Assistant	29-7	11-3•	NCAA Final Four
1992	Kansas	Assistant	27-5	11-3•#	NCAA Second Round
1991	Kansas	Assistant	27-8	10-4•	NCAA Final Four*
1990	Kansas	Assistant	30-5	11-3	NCAA Second Round
1989	Kansas	Assistant	19-12	6-8	_
1988	Purdue	Assistant	29-4	16-2•	NCAA Sweet 16
1987	Purdue	Assistant	25-5	15-3•	NCAA Second Round
1986	Purdue	Assistant	22-10	11-7	NCAA First Round
1985	Purdue	Assistant	20-9	12-6	NCAA First Round
1984	Purdue	Assistant	22-7	15-3•	NCAA First Round
1983	Purdue	Assistant	21-9	11-7	NCAA Second Round
1982	Purdue	Player	18-14	11-7	NIT Final Four
1981	Purdue	Player	21-11	10-8	NIT Final Four
1980	Purdue	Player	27-8	11-7#	NCAA Final Four*
1979	Belleville J.C.	Player	28-9	_	NJCAA Tournament
Totals	at Vanderbilt (Head (•	224-139	84-92	
Totals	at Illinois State (Head	l Coach)	123-63	75-33	
	Coach Totals		347-202	159-124	
Totals	at Kansas (Assistant	Coach)	132-37	49-21	
	at Purdue (Assistant		139-44		
	at Purdue (playing)	-	66-33		
		e champions: # Conference to	ournament champions: * l ost i	n National Championshin (nama.

• Regular season conference champions; # Conference tournament champions; * Lost in National Championship game;

^ Included an Opening Round play-in game that Vanderbilt won over Houston.

★ Vanderbilt Basketball 2010-11 ★

Memorial Magic - The Home To Vanderbilt Hoops Since 1952

HISTORIC MEMORIAL GYMNASIUM IN 59TH SEASON

Storied Memorial Gymnasium is in its 59th season as the host venue of Vanderbilt basketball. The SEC's most historic hoops setting has played host to more than 850 men's contests as well as the 1984 and 1991 SEC Tournaments and 40 men's and women's NCAA Tournament contests (since the early 1980s).

As the oldest gymnasium in the SEC, Memorial Gymnasium is renown for its end zone benches, raised floor and unique atmosphere. It was dedicated in 1952 as a memorial to all Vanderbilt men and women who served in World War II. It was built by the late master architect Edwin Keeble, who was commissioned to build a combination gymnasium/concert hall.

"Memorial Magic" has claimed many victims over the years, most notably the nation's No. 1 ranked teams. Vanderbilt has won its last four home games against the top team in the country, most recently, a 72-69 victory over in-state rival Tennessee on February 26, 2008.

• The Commodores have posted a 703-188 (.788) all-time record at Memorial Gymnasium.

• VU concluded the 2007-08 season 19-0 at Memorial Gym. It marks the most games won at Memorial Gym in one season, and the sixth time a Vanderbilt team has gone undefeated at home.

• Vanderbilt has won 123 of its last 130 home games against non-conference opponents.

• Since the 1990 season, Vanderbilt owns a 170-15 non-conference record at home (.916 win percentage).

• The Commodores are 103-8 against non-conference opponents at home during the Kevin Stallings era.

• The Commodores have posted six undefeated seasons at home.

Winningest Coaches at Memorial Gymnasium

2003-04

2002-03

2001-02

2000-01

1999-00

Coach	Yrs	Record
1. Roy Skinner (1959, 1962-76)	16	181-41
2. Kevin Stallings (2000-Present)	12	159-39
3. Bob Polk (1948-58, 1960-61)	8	96-15
4. C.M. Newton (1982-89)	8	91-37
5. Jan van Breda Kolff (1994-99)	6	75-20
6. Eddie Fogler (1990-93)	4	54-12
Stallings' Year-By-Year Record A	t Memorial Gym	
Year	Won	Lost
2010-11	8	0
2009-10	14	2
2008-09	13	4
2007-08	19	0
2007-08 2006-07	19 14	0 3

15

10

13

12

14

2

6

4

7

3

Year	All Games	Attendance	Average	NCAA Rank	SEC Games	SEC Attendance	<u>Average</u>
2010-11	8	105,970	13,246	-		-	-
2009-10	16	217,965	13,623	21	8	113,539	14,192
2008-09	17	225,686	13,276	25	8	112,833	14,104
2007-08	19	254,954	13,418	22	8	113,713	14,214
2006-07	17	204,511	12,030	31	8	109,043	13,630
2005-06	16	195,159	12,197	24	8	108,258	13,532
2004-05/		191,678	10,088	43	8	105,357	13,170
2003-04	10	192,301	11,312	33	8	106,990	13,374
2002-03	16	153,123	9,570	46	8	96,906	12,113
2001-02	17	150,325	8,843	50	8	93,873	11,734
2000-01	19	186,468	9,814	45	8	102,055	12,757
1999-00*		197,770	10,987	30	8	106,741	13,343
1998-99	16	192,538	12,034	26	8	106,128	13,266
1997-98	16	213,974	13,373	20	8	117,819	14,727
1996-97	16	207,771	12,986	25	8	120,214	15,027
1995-96	18	226,354	12,500	23	8	112,996	14,125
1994-95	13	183,042	12,575	17	8	118,932	14,125
1993-94	16	223,997	14,000	15	8	121,345	14,007
1993-94	10	223,997 212,156	14,000	15	° 8	121,545	15,100
1991-92	14	212,150	12,387	29	8	115,104	14,388
1990-91	16	210,585	12,307	29 19	° 9	133,482	14,388
1989-90	10	259,992	13,684	13	9		14,031
	19					136,136	
1988-89		224,657	14,977	13 14	9	137,212	15,246
1987-88	16	223,747	13,984	14	9	138,393	15,377
1986-87	17 15	226,343 200,806	13,314 13,387	14	9 9	130,854	14,539 14,229
1985-86	15			14		128,059	,
1984-85 1983-84	18	194,390 249,292	12,149 13,850	10	9 9	122,514	13,613
1983-84	18		13,850	9	9	135,546 135,418	15,050 15,046
	17	237,584		9			,
1981-82 1980-81	14	202,225	14,445	9	9 9	131,699	14,633
1979-80	15	227,478	15,165	9 5	9	136,436	15,160
		228,029	15,202	5 5	9	138,754	15,417
1978-79 1977-78	14 14	215,330	15,380	5 5	9	139,930	15,547
1976-77	14	207,375	14,813	э 4	9	134,232	14,915
	15	211,966	14,131	4	9	149,108	16,568
1975-76	13	180,901	13,915		9	135,375	15,042
1974-75	12	178,527	14,877		9	134,304	14,923
1973-74	12	182,728	15,227		9	140,252	15,584
1972-73		173,567	14,464	-	9	131,193	14,577
1971-72 1970-71	12 12	156,778	13,065	-	9	120,172	13,352
	12	170,634	14,220		9	130,260	14,473
1969-70		176,763	14,730 10 575		9	135,745	14,861
1968-69	12 12	126,896	10,575	-	9	95,300	10,589
1967-68	12	129,722	10,810		9	96,274 70,172	10,697
1966-67 1965-66	12	105,492	8,791	-	9	79,173	8,797 8,910
	12	106,022	8,835			62,368 65 710	
1964-65	12	98,821	8,235	-	9 6	65,712	8,214
1963-64		84,827	7,069 6 272	-		35,684	5,947 6 509
1962-63	12	75,261	6,272	-	6	46,183	6,598 5.020
1961-62	13	73,640	5,665	-	8	47,357	5,920
1960-61	13	74,187	5,707	-	7	45,549	6,507 5,759
1959-60	14	76,199	5,443	- - 14 010, * Fire	8	46,064	5,758

ANNUAL ATTENDANCE FIGURES

^ First year capacity increased from 14,168 to 14,316; * First year capacity decreased from 15,311 to 14,168



THE SEC

<u>2010-11 SEC STANDINGS (1/6)</u>						
EASTERN DIVISION						
	SEC	Pct.	All	Pct.		
Kentucky	0-0	.000	12-2	.857		
Vanderbilt	0-0	.000	11-2	.846		
Georgia	0-0	.000	11-2	.846		
Florida	0-0	.000	11-3	.786		
Tennessee	0-0	.000	10-4	.714		
South Carolina	0-0	.000	9-4	.692		

WESTERN DIVISION				
	SEC	Pct.	All	Pct.
Ole Miss	0-0	.000	12-3	.800
Arkansas	0-0	.000	10-3	.769
Alabama	0-0	.000	8-6	.571
Miss. State	0-0	.000	8-6	.571
LSU	0-0	.000	8-7	.533
Auburn	0-0	.000	7-7	.500

VU TEAM SEC RANKINGS (1/6)

Category	SEC	All
Scoring	NA	2nd (79.3)
Scoring Defense	NA	6th (63.3)
Scoring Margin	NA	2nd (+16.0)
FT%	NA	2nd (.724)
FG%	NA	T-2nd (.474)
FG% Defense	NA	3rd (.382)
3FG%	NA	2nd (.379)
3FG% Defense	NA	1st (.283)
3FG Made	NA	1st (8.2)
Rebound Margin	NA	5th (+5.9)
Blocks	NA	T-4th (6.0)
Assists	NA	T-1st (15.3)
Steals	NA	9th (5.8)
Turnover Margin	NA	9th (-0.2)
Assist/TO Ratio	NA	T-2nd (1.1)

VU INDIVIDUAL SEC RANKINGS (1/6)

VO HADIVIDUAL SEC HANKINGS (1/0)			
Festus Ezeli	SEC	Total	
Scoring			
Rebounding	NA	T-13th (6.7)	
FG %	NA	3rd (.638)	
Blocks			
Off. Rebounds	NA	T-8th (2.8)	
Lance Goulbourne	SEC	Total	
Rebounding	NA	17th (6.5)	
FT %			
Def. Rebounds	NA	10th (4.7)	
John Jenkins	SEC	Total	
Scoring	NA	4th (17.8)	
FT %	NA	2nd (.879)	
3FG Made	NA	3rd (3.0)	
Minutes Played	NA	6th (32.5)	
Rod Odom	SEC	Total	
3FG %	NA	14th (.400)	
Jeffery Taylor	SEC	Total	
Scoring	NA	11th (14.5)	
FG%	NA	12th (.512)	
3FG %	NA	9th (.421)	
Brad Tinsley			
Scoring	NA	T-28th (10.0)	
Assists	NA	1st (5.1)	
A/TO Ratio	NA	4th (2.1)	
Def. Rebounds	NA	14th (4.4)	

2010-11 TRENDS

Winning Opening Tip	10-0
Losing Opening Tip	1-2
VU Scores First	9-1
Opponent Scores First	2-1
Leading at Halftime	8-0
Trailing at Halftime	3-2
Tied at Halftime	0-0
Leading with Five Minutes Remaining	11-1
Trailing with Five Minutes Remaining	0-1
Tied with Five Minutes Remaining	0-0
Leading with Two Minutes Remaining	
Trailing with Two Minutes Remaining	0-0
Tied with Two Minutes Remaining	0_2
Overtime	
Games Decided by Three Points or Less	0 0 1_2
Games Decided by 4-10 Points of Less	
Games Decided by 11-20 Points	3-0 2_0
Games Decided by 21-plus Points	
VU Shoots 50% or Better	4-U 6 1
VU Shoots 40% or Better	
VU Shoots Lower Than 40%	
Opponent Shoots 50% or Better	1-0
Opponent Shoots 40% or Better	5-0
Opponent Shoots Lower Than 40%	6-2
VU Scores 70 Points or More	10-2
VU Scores Less Than 70 Points	1-0
VU Scores 80 Points or More	7-1
VU Scores 90 Points or More	1-0
Opponent Scores 70 Points or More	3-2
Opponent Scores Less Than 70 Points	
Opponent Scores 80 Points or More	
Opponent Scores 90 Points or More	0-0
Makes More 3-Pointers Than Opponent	10-2
Makes Fewer 3-Pointers Than Opponent	1-0
3-Pointers are Equal	0-0
Outrebounds Opponent	8-0
Outrebounded by Opponent	3-1
Rebounds are Equal	0-1
Playing on National TV	3-2
Playing on Regional TV	3-0
Playing on Weekday	6-2
Playing on Weekend	5-0
Game Tips Before 6 p.m. CT (afternoons)	5-1
Game Tips After 6 p.m. CT (evenings)	6-1
In November	
In December	5-1
In January	1-0
In February	0-0
In March	0-0
Home	
Neutral	2-1
Away	1-1
Conferences	
vs. Non-Conference	11-2
Big South	1-0
Big 12	
Big East	1-1
AČC	
SWAC	1-0
Southern	
Sun Belt	2-0
Atlantic Sun	
Southland	1-0
Southeastern — Eastern Division	0-0
Southeastern — Eastern Division Southeastern — Western Division	0-0

Lineups

Tinsley, Jenkins, Taylor, Walker, Ezeli	7-1
Tinsley, Jenkins, Taylor, Odom, Ezeli	2-0
Tinsley, Jenkins, Taylor, Goulbourne, Ezeli	1-1
Tinsley, Goulbourne, Taylor, Odom, Ezeli	1-0

Polls

AP	Top 25 - January 3	. 2011	
1	Duke (65)	13-0	1,625
2	Ohio State	14-0	1,551
3	Kansas	13-0	1,491
4	Syracuse	15-0	1,437
5	Pittsburgh	13-1	1,358
6	San Diego State	15-0	1,198
7	Villanova	12-1	1,187
8	Connecticut	11-1	1,168
9	Missouri	13-1	1,116
10	Kentucky	11-2	1,052
11	Purdue	13-1	930
12	Texas	11-2	902
13	Georgetown	12-2	834
14	Notre Dame	12-2	688
15	Brigham Young	14-1	648
16	Texas A&M	12-1	569
17	Kansas State	11-3	523
18	Michigan State	9-4	504
19	UCF	13-0	490
20	Illinois	12-3	328
21	Memphis	11-2	313
22	Vanderbilt	11-2	238
23	Washington	10-3	173
24	Cincinnati	14-0	159
25	UNLV	12-2	136
Oth	ers Receiving Vote	S	

Uthers Receiving Votes

Louisville 124, Minnesota 96, Temple 74, Wisconsin 55, Baylor 50, Florida 35, Butler 25, Wichita State 17, North Carolina 9, Saint Mary's 8, Gonzaga 7, Arizona 2, Cleveland State 2, Florida State 2, Georgia 1

ESPN/USA Today Poll - January 3, 2011

LOF	N/USA TUUAY FUIT - J	allualy 3, 2011	
1	Duke (31)	13-0	775
2	Ohio State	14-0	742
3	Kansas	13-0	714
4	Syracuse	15-0	678
5	Pittsburgh	13-1	639
6	San Diego State	15-0	600
7	Villanova	12-1	577
8	Missouri	13-1	536
9	Connecticut	11-1	516
10	Purdue	13-1	489
11	Kentucky	11-2	477
12	Texas	11-2	424
13	Georgetown	12-2	417
14	Brigham Young	14-1	356
15	Notre Dame	12-2	316
16	Texas A&M	12-1	285
17	Kansas State	11-3	271
18	UCF	13-0	204
19	Michigan State	9-4	203
20	Illinois	12-3	142
21	Minnesota	11-3	128
22	Memphis	11-2	110
23	Louisville	11-2	73
24	Vanderbilt	11-2	71
25	Cincinnati	14-0	56
Oth.	ore Popoiving Votoe		

Others Receiving Votes

Baylor 50, UNLV 50, Washington 44, Wisconsin 39, Temple 26, Wichita State 14, Saint Mary's 13, Gonzaga 12, Florida 9, Butler 6, Old Dominion 6, Utah State 4, North Carolina 1, Cleveland State 1, Arizona 1

Commodore Superlatives And Starting Lineups

	010-11 Performances
Points	27 JENKINS, John vs West Virginia (11/19/10)
i onta	27 TAYLOR, Jeffery vs Presbyterian (11/12/10)
	24 EZELI, Festus vs Belmont (12/04/10)
	23 JENKINS, John at Missouri (12/08/10)
	22 TAYLOR, Jeffery vs Davidson (1/02/11)
	22 JENKINS, John vs Grambling State (11/24/10)
	22 JENKINS, John vs Nebraska (11/18/10)
FiG Made	11 TAYLOR, Jeffery vs Presbyterian (11/12/10)
	9 TAYLOR, Jeffery at Missouri (12/08/10)
FG Att.	21 JENKINS, John vs Marquette (12/29/10)
	19 JENKINS, John vs West Virginia (11/19/10)
FG Pct	1.000 (7-7)EZELI, Festus vs Western Kentucky (12/01/10)
	.917 (11-12) TAYLOR, Jeffery vs Presbyterian (11/12/10)
3 FG Made	5 JENKINS, John at Missouri (12/08/10)
	5 JENKINS, John vs Western Kentucky (12/01/10)
	5 JENKINS, John vs Appalachian State (11/27/10)
3 FG Att.	5 JENKINS, John vs West Virginia (11/19/10) 15 JENKINS, John vs Marquette (12/29/10)
3 FU AIL	11 JENKINS, John vs West Virginia (11/19/10)
3-Pt FG Pct	1.000 (3-3) ODOM, Rod vs Western Kentucky (12/01/10)
J-F110 F01	1.000 (3-3) ODOW, Not vs Western Kentucky (12/01/10) 1.000 (2-2) ODOM, Rod vs Belmont (12/04/10)
	1.000 (2-2) TAYLOR, Jeffery vs Nebraska (11/18/10)
FT Made	10 EZELI, Festus vs Belmont (12/04/10)
I I Muuc	10 JENKINS, John vs North Carolina (11/21/10)
	10 JENKINS, John vs West Virginia (11/19/10)
Free Throw Att.	14 EZELI, Festus vs Belmont (12/04/10)
	12 EZELI, Festus at Middle Tennessee (12/21/10)
	12 JENKINS, John vs North Carolina (11/21/10)
	12 TAYLOR, Jeffery vs Nebraska (11/18/10)
FT Pct	1.000 (10-10) JENKINS, John vs West Virginia (11/19/10)
	1.000 (5-5) TINSLEY, Brad vs Davidson (1/02/11)
	1.000 (4-4) GOULBOURNE, Lance vs Davidson (1/02/11)
	1.000 (4-4) TCHIENGANG, Steve at MTSU(12/21/10)
	1.000 (4-4) JENKINS, John at Missouri (12/08/10)
	1.000 (4-4) TAYLOR, Jeffery vs W. Kentucky (12/01/10)
	1.000 (4-4) TCHIENGANG, Steve vs Grambling (11/24/10)
	1.000 (4-4) JENKINS, John vs Grambling State (11/24/10)
	1.000 (3-3) JENKINS, John vs Marquette (12/29/10) 1.000 (3-3) TCHIENGANG, Steve vs SE La. (12/18/10)
	1.000 (3-3) TEINLINGANG, Sleve vs SL La. (12/10/10) 1.000 (3-3) GOULBOURNE, Lance vs App. State (11/27/10)
	1.000 (3-3) TAYLOR, Jeffery vs West Virginia (11/19/10)
Rebounds	13 EZELI, Festus vs Grambling State (11/24/10)
noboundo	12 GOULBOURNE, Lance vs Grambling State (11/24/10)
Assists	10 TINSLEY, Brad vs Presbyterian (11/12/10)
	8 TINSLEY, Brad vs Marquette (12/29/10)
	8 WALKER, Andre vs Western Kentucky (12/01/10)
	8 TINSLEY, Brad vs Appalachian State (11/27/10)
Steals	4 ODOM, Rod at Missouri (12/08/10)
	4 EZELI, Festus vs Belmont (12/04/10)
	4 WALKER, Andre vs Grambling State (11/24/10)
Blocked Shots	6 EZELI, Festus at Missouri (12/08/10)
	4 EZELI, Festus vs Davidson (1/02/11)
-	4 TCHIENGANG, Steve vs Nebraska (11/18/10)
Turnovers	6 TAYLOR, Jeffery at Missouri (12/08/10)
	5 ODOM, Rod vs Belmont (12/04/10)
	5 TAYLOR, Jeffery vs Western Kentucky (12/01/10)
	5 TINSLEY, Brad vs Grambling State (11/24/10) 5 TINSLEY, Brad vs North Carolina (11/21/10)
	5 TAYLOR, Jeffery vs North Carolina (11/21/10) 5 TAYLOR, Jeffery vs North Carolina (11/21/10)
Fouls	5 IAYLOR, Jenery vs North Carolina (11/21/10) 5 WALKER, Andre vs North Carolina (11/21/10)
1 0019	5 VVALKER, Andre VS Norul Carolina (11/21/10) 5 TAYLOR, Jeffery vs West Virginia (11/19/10)
	5 EZELI, Festus vs West Virginia (11/19/10)
	5 WALKER, Andre vs Nebraska (11/19/10)
	5 WALKLI, ANDIS VƏ NODIUSKU (11/10/10)

JUPERLAIIVE		
Double Digit Scoring Game	s	
	2010-11	Career
Jeffery Taylor	10	56
Brad Tinsley	7	34
John Jenkins	12	31
Festus Ezeli	10	13
Lance Goulbourne	4	10
Andre Walker	0	5
Steve Tchiengang	4	4
Rod Odom	1	1
20-Point Scoring Games		
Ū	2010-11	Career
John Jenkins	6	8
Jeffery Taylor	2	6
Festus Ezeli	1	1
Double Digit Rebounding G	ames	
	2010-11	Career
Jeffery Taylor	1	6
Andre Walker	0	4
Festus Ezeli	3	3
Brad Tinsley	2	2
Lance Goulbourne	1	1
Starting Lineups N12 Presbyterian	Tinsley	Jenkins
N18 Nebraska	Tinsley	Jenkins
N19 West Virginia	Tinsley	Jenkins
N21 North Carolina	Tinsley	Jenkins
N24 Grambling State	Tinsley	Jenkins
N27 Appalachian State	Tinsley	Jenkins
D1 Western Kentucky	Tinsley	Jenkins
D4 Belmont	Tinsley	Jenkins
D8 Missouri	Tinsley	Jenkins
D18 SE Louisiana	Tinsley	Jenkins
D21 MTSU	Tinsley	Jenkins
D29 Marquette	Tinsley	Jenkins

Double-Doubles		
	2010-11	Career
Jeffery Taylor	1	6
Brad Tinsley	2	2
Festus Ezeli	2	2
5 + Assist Games		
	2010-11	Career
Brad Tinsley	7	17
Andre Walker	4	11
Lance Goulbourne	1	1
Kyle Fuller	1	1
3+ 3-Point Gield Goals		
	2010-11	Career
John Jenkins	7	20
Brad Tinsley	0	12
Lance Goulbourne	0	2
Jeffery Taylor	1	1
Rod Odom	1	1
Career Starts		
	2010-11	Career
Jeffery Taylor	13	76
Brad Tinsley	13	68
Andre Walker	8	39
Festus Ezeli	13	24
John Jenkins	12	18
Steve Tchiengang	0	16
Lance Goulburne	3	3
Rod Odom	3	3

N12 Presbyterian	Tinsley	Jenkins	Taylor	Walker	Ezeli
N18 Nebraska	Tinsley	Jenkins	Taylor	Walker	Ezeli
N19 West Virginia	Tinsley	Jenkins	Taylor	Walker	Ezeli
N21 North Carolina	Tinsley	Jenkins	Taylor	Walker	Ezeli
N24 Grambling State	Tinsley	Jenkins	Taylor	Walker	Ezeli
N27 Appalachian State	Tinsley	Jenkins	Taylor	Walker	Ezeli
D1 Western Kentucky	Tinsley	Jenkins	Taylor	Walker	Ezeli
D4 Belmont	Tinsley	Jenkins	Taylor	Odom	Ezeli
D8 Missouri	Tinsley	Jenkins	Taylor	Goulbourne	Ezeli
D18 SE Louisiana	Tinsley	Jenkins	Taylor	Goulbourne	Ezeli
D21 MTSU	Tinsley	Jenkins	Taylor	Odom	Ezeli
D29 Marquette	Tinsley	Jenkins	Taylor	Walker	Ezeli
J2 Davidson	Tinsley	Goulbourne	Taylor	Odom	Ezeli

Game 1 • Nov. 12, 2010 Presbyterian...... 47 at Vanderbilt 88 Nashville, Tenn. (Memorial Gym) Player TROYLI, Jake COLEMAN, AlLonzo MULER, Pierre JOHNSON, Josh MUJAKABBIR, Khalid CLYBURN, Joshu DEHL, Tyler ALLEN, Walt REYNOLDS, Jay T-men Off Der 0 0 1 5 2 2 0 2 0 1 0 1 0 1 0 0 0 3 0 1 0 0 Min 24 29 36 26 36 9 1-9 8-15 3-9 3-7 0-5 1-3 0-0 1-5 1-2 0-1 1-3 1-3 1-3 0-0 0-0 0-0 0-0 1-4 0-0 2-2 0-0 1-1 4-4 0-0 0-0 0-0 0-0 0-0 0-0 0-0 19 20 18-55 4-14 77 6 200 FG % 1st Half: 10-29 34.5% 2nd half: 8-26 30.8% Game: 18-55 32.7% 3FG % 1st Half: 2-7 28.6% 2nd half: 2-7 28.6% Game: 4-14 28.6% FT % 1st Half: 0-0 0.0% And half: 7-7 100.0% Game: 7-7 100.0% Deadball Rebounds Vanderbilt 88 • 1-0 Player TAYLOR, Jeffery TAYLOR, Jeffery WALKER, Andre WALKER, Andre WALKER, Andre TINSLEY, Brad JENKINS, John GOULBOURNE, Lance MERWWETHER, Chris SMART, Jordan TOHLER, Kys SNART, Jordan TOHLENGANG, Steve GOOM, Rod, Steve GOOM, Rod DUFFY, Joe Team G-FGA Off Def Tot FG-FG 3-4 0-0 2-3 0-6 1-2 0-1 0-1 0-0 0-0 1-2 1-2 1-2 1-1 Min 26 1-2 7-8 4-6 4-14 2-4 0-1 3-6 0-0 0-0 2-4 2-3 1-1 24 21 29 25 18 2 17 4 2 16 14 2 10 200020000000 05 2 5060055 2 0 0 4 0 2 3 0 0 0 0 0 0 37-61 9-22 5.6 3 200 FG % 1st Half: 18-27 66.7% 2nd half: 19-34 55.9% Game: 37-61 60.7% 3FG % 1st Half: 5-10 50.0% 2nd half: 4-12 33.3% Game: 9-22 40.9% FT % 1st Half: 1-2 50.0% 2nd half: 4-4 100.0% Game: 5-6 83.3% dan, James Barker, Geln Tuitt byterian-Team. Vanderbilt-None. Fast Break 0 16 In Paint 26 42 0ff T/O 4 12 2nd Chance 2 9 Bencl 7 24

Last FG - PC 2nd-01:00, VU 2nd-00:32.

NASHVILLE - Brad Tinsley recorded the first tripledouble in school history and Jeffery Taylor scored a career-high 27 points as Vanderbilt rolled to an 88-47 victory over Presbyterian in the season opener for both teams.

Tinsley finished with 11 points, plus career highs of 10 assists and 10 rebounds. His pass that set up Rod Odom's 3-pointer with 4:31 left sealed the feat and sent the Vanderbilt bench into a frenzy. Coach Kevin Stallings quickly called a timeout and Tinsley's teammates mauled him at halfcourt.

The game was well in hand by that point as the Commodores opened with six straight baskets and made 10 of their first 12 shots to take a 24-11 lead with 11:47 left in the first half.

Festus Ezeli had a career-high 14 points and John Jenkins added 10 for Vanderbilt. Al'Lonzo Coleman had 17 points and Josh Johnson scored 11 for Presbyterian.

Notes

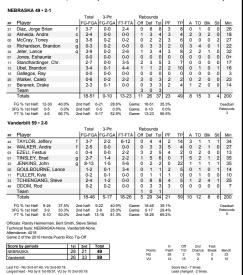
• Brad Tinsley recorded the first triple double in Vanderbilt history with 11 points, 10 rebounds and 10 assists.

• Head Coach Kevin Stallings moves to 11-1 in season openers with the lone loss coming against George-town on November 15, 2006.

• Vanderbilt is now 52-7 in home openers.

 After a Presbyterian layup with 3:36 remaining in the first half, the Commodores went on a 20-0 run into the second half to take a 52-22 lead with 16:31 remaining.

2010-11 GAME RECAPS Game 2 • Nov. 18, 2010



SAN JUAN, Puerto Rico (AP)-- John Jenkins scored 22 points and Jeffery Taylor had 14 to lead Vanderbilt to a 59-49 win over Nebraska in the opening round of the Puerto Rico Tip-Off.

Jenkins sparked a 16-3 run for the Commodores (2-0) that sends them into the semifinals against West Virginia Friday at 11:30 a.m. CT (ESPNU). The three-day tournament ends Sunday.

Jenkins kept Vanderbilt's hopes of playing for the title alive with a tying 3-pointer, then a jumper for a 48-46 lead with 5:45 left. Steve Tchiengang hit a 3-pointer for a 54-48 lead and the Commodores completely put away Nebraska (2-1).

Brandon Ubel led Nebraska with 10 points. The Huskers shot 6 for 21 from the field in the second half.

Notes

• Vanderbilt held their second straight opponent to under 50 points in the 2010-11 season. The Commodores have held their two opponents this year to a 46.5 ppg average.

• The Commodores now own a 5-2 series advantage over Nebraska.

• In neutral site, preseason tournament games since 2006, Vanderbilt has a 9-2 record (loss to Appalachian State in the finals of 2006 San Juan Shootout, first-round loss to Cincinnati in 2009 EA Sports Maui Invitational).

With John Jenkins' jumper with 5:45 to go in regulation, Vanderbilt claimed the lead for good at 48-46.
Vanderbilt ended the game on a 16-3 run, and held Nebraska without a field goal for the last 7:49 of the game.

• The 59 points scored in a Vanderbilt win marked the lowest win total since the Commodores defeated Georgia, 50-40, on January 14, 2009.

• Nebraska's 0-for-10 mark from three is the first time since December 7, 2002 (Tulane), that Vanderbilt has held an opponent scoreless from three.

Game 3 • Nov. 19, 2010 Vanderbilt.....71 vs. West Virginia74 San Juan, P.R. (Coliseo de Puerto Rico) Player ArX/LCR, Jeffery WALKER, Andre EZELI, Festus TINSLEV, Brad JENKINS, John GOULBOURNE, Lance FULLER, Kyle TCHIELRGANG, Steve GOUL, MCGANG, Steve GOUD, Rod COUL Off Def for IP 0 1 1 5 5 1 3 4 3 2 3 8 11 5 8 1 3 4 1 10 3 2 5 1 27 3 4 7 1 3 0 0 3 2 2 2 4 6 4 3 1 1 2 3 11 A IO Bik Still 1 2 0 0 2 1 0 0 0 1 2 1 3 3 1 0 0 3 0 1 1 1 2 1 2 0 0 1 0 1 0 0 0 1 0 0 0 1 0 0 0-1 0-0 0-0 1-7 5-11 0-1 0-1 0-1 1-4 14 17 20 31 33 29 12 21 23 1-4 1-2 2-4 3-12 6-19 0-3 1-3 0-2 5-9 3-3 0-0 4-9 3-4 10-10 3-4 0-0 3-4 0-0 Team Totals 19-58 7-26 26-34 4 200 FG % 1st Half: 12-29 41.4% 2nd half: 7-29 24.1% Game: 19-58 32.8% 3FG % 1st Half: 3-9 33.3% 2nd half: 4-17 23.5% Game: 7-26 26.9% FT% 1st Half: 6-7 85.7% 2nd half: 20-7 74.1% Game: 26.4 76.5% Deadball Rebounds WEST VIRGINIA 74 • 3-0 Player JONES, Kevin JONES, Kevin JONES, John FLOVERS, John MINCHELL, Casay THOROUGHANA, Cam THOROUGHANA, Cam JANNINGS, Dan JENNINGS, Dan JENNINGS, Dan JENNINGS, Dan Totals G-FGA Sti Min 2 38 0 17 0 28 1 34 0 34 0 17 0 34 0 17 0 10 0 8 0 14 Off Def Tot G-FGA 0-2 0-0 0-1 6-12 0-3 0-0 0-1 0-0 0-2 2-4 2-4 5-7 7-8 7-8 2-2 1-2 1-2 1-2 2-6 0-4 9-15 2-11 0-2 0-2 1-1 1-3 0 3 2 0 1 0 6 5 31 11 2 1 3 3 1 6 2 1 0 0 32 20-55 6-21 28-39 14 10 3 200 FG % tst Half: 12-29 41.4% 2nd half: 8-26 30.8% Game: 20-55 38.4% 3FG % tst Half: 2-9 22.2% 2nd half: 4-12 33.3% Game: 6-21 28.6% FT % tst Half: 12-9 75.0% 2nd half: 10-15 66.7% Game: 28.9 71.8% Deadball Rebounds 5 Officials: Jamie Luckie, Kelly Self, Kevin Mathis Technical fouls: Vanderbilt-TEAM. WEST VIRGINIA-None. Attendance: 10127 Game 5 of the 2010 Honda Puerto Rico Tip-Off (Day 2) 1st 2nd Total 33 38 71 44 30 74 Score by periods 0ff T/O 9 19 Chanc 8 10 Points VU WVU Bench 19 WEST VIRGINIA Last FG - VU 2nd-02:01, WVU 2nd-00:03. Largest lead - VU by 5 1st-18:38, WVU by 14 1st-01:45

SAN JUAN, Puerto Rico (AP) -- Casey Mitchell hit the winning 3-pointer with 3.8 seconds left, finishing with a career-high 31 points to lift the Mountaineers past Vanderbilt 74-71 and into the Puerto Rico Tip-Off championship.

The Commodores (2-1) will play the loser between North Carolina and Minnesota Sunday at 4:30 p.m. CT on ESPN2.

Mitchell and Vanderbilt's John Jenkins hit all the big shots as the teams went basket-for-basket over the tense final minutes. Mitchell came out on top when he made his sixth 3 of the game from the wing on a pass from Truck Bryant.

Jenkins scored 27 points and hit the tying 3 with 1:58 left after the Commodores trailed almost the entire way.

Kevin Jones had 12 points and 11 rebounds for West Virginia.

Rod Odom, who missed a last-chance shot as time expired, had 11 points for Vanderbilt.

Notes

• The Commodores dropped their first contest of the 2010-11 season with a 74-71 loss to West Virginia in the second game of the 2010 Honda Puerto Rico Tip-Off.

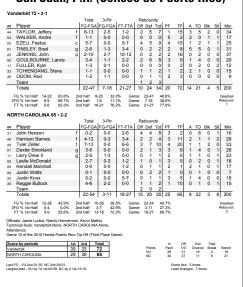
This was the first meeting between the two teams.
Vanderbilt led one time, and that was in the early goings of the game. West Virginia took the lead for good at the 17:33 mark in the first half. Vanderbilt tied the game four other times, but could never regain the lead.

• John Jenkins led the team with 27 points, a careerhigh, and was 6-for-19 from the floor, 5-of-11 from three, and a perfect 10-for-10 from the charity stripe. The 19 field goal attempts was also a career-high, as were the 10 free throws made and attempted.

2010-11 GAME RECAPS

Game 4 • Nov. 21, 2010

Vanderbilt	72
vs. North Carolina	65
San Juan, P.R. (Coliseo de Puerto	Rico)



SAN JUAN, P.R. - John Jenkins scored 16 points, and Festus Ezeli and Jeffery Taylor each had 15 to lead Vanderbilt to a 72-65 win over No. 8 North Carolina on Sunday night in the Puerto Rico Tip-Off tournament.

The Commodores (3-1) beat a top-10 team for the first time since knocking off No. 1 Tennessee on Feb. 26, 2008.

UNC's Tyler Zeller had 20 points and 10 rebounds for North Carolina, and freshman Harrison Barnes rebounded from a poor performance to score 11.

Outside of Zeller, the Tar Heels had no offensive threat inside or out. He made seven baskets, and no one else made more than four.

That wasn't a problem for the Commodores. Taylor and Ezeli were tough inside, with 16 rebounds and three blocked shots between them. Jenkins did his work from the free-throw line with a 10-for-12 effort that first built the lead, then helped Vanderbilt keep it for the win. The Commodores bounced back after losing in the final seconds to West Virginia on Friday.

The Tar Heels had made a last gasp effort for the win when they got the ball inside to Zeller, who got the basket and the foul. Vanderbilt forward Andre Walker fouled out on the play and Zeller made the free throw to make it 59-57.

It wasn't enough.

Vanderbilt fattened the lead from the free-throw line and Taylor slid down the baseline for a banklayup and a 65-58 lead. Lance Goulbourne slammed home a 3-point miss for a seven-point lead with 1:20 left.

Notes

• The Commodores finished the 2010 Honda Puerto Rico Tip-Off with a 2-1 record after knocking off North Carolina Sunday.

• The series record moves to 6-4 in favor of North Carolina. It was the first meeting between the two schools since 1995.

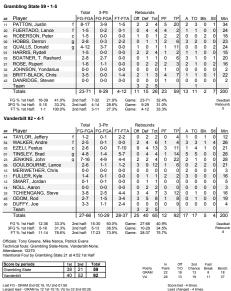
• Vanderbilt knocked off a top 10 team for the first time since defeating number one Tennesse, 72-69, on Feb. 26, 2008. The Commodores are now 82-101 in games against teams in the AP Top 25 all-time (since 1949) and 7-13 on neutral floors.

Game 5 • Nov. 24, 2010

Grambling State 59

vs. Vanderbilt.....92

Nashville, Tenn. (Memorial Gym)



NASHVILLE - Festus Ezeli posted his first career double-double and John Jenkins scored 22 points as Vanderbilt defeated Grambling State 92-59.

Ezeli had 11 points and 13 rebounds, and the Commodores (4-1) played the second half without the services of preseason All-SEC pick Jeffery Taylor.

Taylor took a blow to his left eye with about 5 minutes to play in the first half on an intentional foul by Tigers guard Rupert Rose.

The 6-foot-7 junior forward was on the floor for a couple of minutes and didn't return because of blurry vision.

The outcome was still in doubt at the half as Vanderbilt shot 33 percent and led just 40-38.

Grambling (1-5) hung around in large part because of Justin Patton, who had 15 points in the first half and finished with 20.

Brad Tinsley added 14 points and Steve Tchiengang had a career-high 12.

Notes

• The Commodores grabbed a season-best 25 offensive rebounds, breaking the previous mark of 15 set against West Virginia on November 19, 2010.

 Vanerbilt's 65 rebounds are the most in the Stallings era, breaking the previous high of 57 set against Manhattan on December 30. 2009.

• Vanderbilt scored 52 second-half points, the most since putting up 52 against Ole Miss in an 82-78 victory on February 18, 2010.

• The Commodores held the Tigers to only 21 points in the second half, matching the season-low set against Nebraska on November 18, 2010.

• Festus Ezeli's nine offensive rebounds are a career-

high and the most by a Commodore this season. • Ezeli grabbed 13 rebounds, a career-high and

season-high for any player on the team.

• Festus Ezeli recorded his first double-double of his

career with 11 points and 13 rebounds.

• Lance Goulbourne had a career-high 12 rebounds, breaking his previous mark of nine set against LSU on February 13, 2010.

• Joe Duffy recorded a career-high nine points.

Game 6 • Nov. 27, 2010

Appalachian State73

Nashville, Tenn. (Memorial Gym)

Ap	palachian State 73 • 2-2														
			Total	3-Ptr			bound	is .							
==	Player	1	FG-FGA	FG-FGA	FT-FTA	Off	Def	Tot	PF	TP	Α	то	Blk	Stl	Mir
50	WILLIAMSON, Andre f	T	4-8	0-0	3-3	1	5	6	4	11	1	1	2	0	28
54	HAUSLEY, Petey f	1	5-7	0-0	1-2	1	3	4	3	11	1	1	0	1	34
00	SIMS, Donald g	d	9-19	4-9	5-5	1	1	2	2	27	2	2	0	2	- 38
21	CARTER, Omar g	1	6-14	1-1	4-9	4	4	8	1	17	0	2	0	2	34
33	WOODS, Mitch		0-1	0-0	0-2	0	3	3	0	0	7	2	0	1	28
11	HEALY, Nathan	1	0-3	0-2	0-0	2	0	2	3	0	0	2	0	0	19
12	WRIGHT, Marcus	I	1-1	1-1	0-0	0	0	0	1	3	0	1	0	0	
15	BOOTH, Jeremi	1	1-2	1-2	1-2	0	3	3	0	4	0	0	0	2	13
	Team	I				1	1	2				1			
	Totals	1	26-55	7-15	14-23	10	20	30	14	73	11	12	2	8	200
3	FG % 1st Half: 4-8 50.0% 2	'n		-27 40. -7 42 -17 70	9% Ga	me:	26-55 7-15 14-23	- 4	7.3% 6.7% 0.9%						Deadt Rebou 5
vai	iderbiit 00 - 3-1		Total	3-Ptr		Re	bound	60							
**	Player	I			FT-FTA		Def		PE	TP	А	то	Blk	Sti	M
44	TAYLOR, Jeffery f		1-8	1-3	0-0	0	2	2	4	3	1	0	1	0	2
44 54	WALKER, Andre f		3-5	0-0	2-2	2	5	7	1	8	7	1	0	0	3
03	EZELI. Festus c		8-12	0-0	2-2	2	3	5	4	18	0	1	2	0	2
03	TINSLEY, Brad g		2-4	1-3	0-0	0	5	5	2	5	8	3	0	1	3
01 23	JENKINS, John g		2-4	5-8	0-0	0	1	1	1	21	0	3	1	ó	3
05	GOULBOURNE, Lance	Ί	7-11	0-1	3-3	5	3	8	2	17	1	1	2	0	2
10	MERIWETHER, Chris	ł	0-1	0-0	0-0	0	0	0	0	0	ó	0	0	0	2
11	FULLER, Kyle	ł	1-2	0-0	0-0	0	0	0	2	2	2	3	0	0	1
11 12	SMART, Jordan	ł	0-1	0-1	0-0	0	0	0	0	2	2	0	0	0	- 10
12	NOLL, Aaron	ł	0-0	0-0	0-0	0	0	0	0	0	0	0	0	0	
14	TCHIENGANG, Steve	ł	2-6	2-4	2-2	0	0	0	3	8	1	0	0	1	1
33 45	ODOM. Rod	ł	2-0	0-1	0-1	2	1	3	0	2	0	0	0	1	1
45 50	DUFFY, Joe	ł	1-4	0-0	0-0	2	0	1	0	2	0	0	0	0	
50		ł	1-1	0-0	0-0	2	3	5	0	4	0	0	0		
	Team Totals	┫	34-66	9-22	9-12	14	23	37	19	86	20	12	6	3	20
3	FG % 1st Half: 17-35 48.6% 2 FG % 1st Half: 6-11 54.5% 2	20	d half: 17 d half: 3 d half: 6	-31 54 11 27 -8 75	8% Gar 3% Gar	me: me:	34-66 9-22 9-12	5	1.5% 0.9% 5.0%	00	20		Ū		Deadt tebou 1
Atter Sco App	nical fouls: Appalachian Štate-None. Idance: 13398 re by periods 1st alachian State 36	V	2nd To 37	otal			Points		In Paint 30	0 T/ 1	0 0	2nd Chanco 8	Fa Bro	sak	Benc 7
Van	derbilt 43	L	43 8	36			VU		44	1	7	15	ē	3	31
	FG - ASU 2nd-00:30, VU 2nd-00:03. stilead - ASU by 4 1st-08:48, VU by 15 2n	d	01:32							ore tie ad chi			nes.		

NASHVILLE - John Jenkins scored 21 points and Festus Ezeli added a career-high 18 and to lead Vanderbilt to an 86-73 win over Appalachian State.

The Mountaineers (2-2) had cut the Vanderbilt lead to 73-69 after an Omar Carter three-point play, but the Commodores went on an 11-0 run to ensure there would be no upset.

Lance Goulbourne dunked off a set play drawn up by Vanderbilt coach Kevin Stallings while Carter was attempting his free-throw to start the run. Goulbourne then capped the run with a thunderous one-handed jam coming down the right side of the lane.

Goulbourne, the Commodores' sixth man.

contributed 17 points and eight rebounds. Vanderbilt (5-1) shot 51.5 percent (34 of 56), including 54.8 in the second half (17 of 31), and made 9 of 22 3-point attempts.

Donald Sims finished with 27 points for Appalachian State, including four 3-pointers, and Carter had 17.

Notes

• The Commodores have now won 15 consecutive nonconference games at Memorial Gym.

• Vanderbilt's 43 points are the most points scored in the first half this season.

• The Commodores are now 5-0 when they get more

assists than opponents; the 20 assists were the secondhighest total for VU this season (22 vs. Presbyterian).

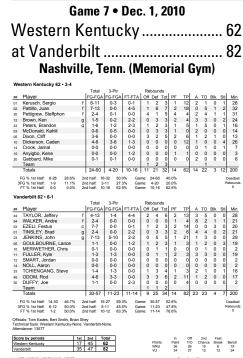
Vanderbilt attempted 66 field goals for the second consecutive game.

• Festus Ezeli recorded a career-high 18 points, breaking his previous mark of 15 against North Carolina on November 21, 2010.

• John Jenkins had a career-high 15 first-half points, topping his previous best of 14 set against Grambling State on Wednesday.

 Andre Walker had a season-high eight points, the most since scoring 17 against Georgia on February 25, 2010.

• Lance Goulbourne had a season-high 17 points, the most since recording 18 against LSU on February 13, 2010.





NASHVILLE - John Jenkins scored 21 points, hitting 5 of 10 from 3-point range, to lead Vanderbilt to an 82-62 win over Western Kentucky.

Jenkins, who has led the Commodores (6-1) in scoring the past six games, hit a 3-pointer on the right wing to give Vanderbilt a 22-10 lead and the Hilltoppers (3-4) never got within single digits again.

Festus Ezeli added 14 points for the Commodores. The 6-foot-11 junior from Nigeria, who stood a good 5 inches taller than anyone in the Western Kentucky starting lineup, hit all seven of his field-goal attempts and blocked three shots.

Juan Pattillo led Western Kentucky with 18 points and Sergio Kerusch and Caden Dickerson each added 12.

Vanderbilt took a 35-17 lead into halftime. The Commodores shot 50 percent from 3-point range (6 of 12), including three consecutive 3s as part of an 11-0 run that pushed their lead to 35-13.

Jenkins had eight points at the break. Odom had six on the strength of two 3-pointers and Ezeli had six.

Western Kentucky committed 16 turnovers in the first half that led to 17 points the other way.

Vanderbilt didn't take great care of the ball in a sloppy first half either, turning it over 12 times. But the Hilltoppers couldn't take advantage, shooting just 8 of 28 (28.6 percent) and making 1 of 9 3 pointers. **Notes**

• Western Kentucky's 17 first-half points were the least Vanderbilt has allowed since heading into the half up 31-17 on Middle Tennessee State on November 24, 2008.

• The eight field goals made by Western Kentucky are the least Vanderbilt has allowed this season.

• Vanderbilt recorded a season-high seven steals, the most since taking away eight against Florida on March 2, 2010.

• The Commodores had a season-high 23 assists, breaking the previous best of 22 set against Presbyterian on November 12, 2010.

• Vanderbilt's 11 three-point field goals are the most since making 12 against Tennessee State on December 19, 2009.

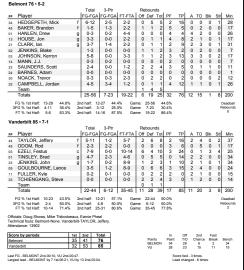
2010-11 GAME RECAPS

Game 8 • Dec. 4, 2010

Belmont.....76

at Vanderbilt 85

Nashville, Tenn. (Memorial Gym)



NASHVILLE - Festus Ezeli scored a career-high 24 points and added 10 rebounds as Vanderbilt beat cross-town rival Belmont 85-76.

Ezeli scored 17 points in the second half as the Commodores overcame a 35-32 halftime deficit.

Vanderbilt scored the first six points of the second half and never trailed again. The Commodores shot 57 percent (12 of 21) over the final 20 minutes.

Jeffery Taylor added 16 points and eight rebounds for the Commodores (7-1). Lance Goulbourne had 15 points, and Brad Tinsley added 14 as Vanderbilt attempted 45 free throws -- the most in the Kevin Stallings era (2000-present). The Commodores made 35 of them.

Belmont was led by Mick Hedgepeth with 16 points. Kerron Johnson added 13, and Jordan Campbell had 12.

The scrappy Bruins (5-2) led by as much as seven in the first half before settling for a three-point lead at the break.

Notes

• Vanderbilt recorded its 700th win in Memorial Gym.

Kevin Stallings is now 4-0 all-time against Belmont.
Festus Ezeli's 24 points and 10 rebounds marked the first time a Commodore has recorded a 20-10 game since A.J. Ogilvy had 20 points and 12 rebounds against Alabama on February 5, 2009.

• Five Commodores scored in double-figures, the first time it has happened since Jeffery Taylor (18), A.J. Ogilvy (14), John Jenkins (13), Brad Tinsley (13), and Darshawn McClellan (11) did so against Arkansas on February 27, 2010.

 Vanderbilt's 45 free throw attempts were the most in the Stallings era, breaking the previous high of 40 set against Kentucky on February 17, 2009 and Boston College on December 30, 2000.

• The Commodores shot a season-high 50.0% from the three-point line.

• Vanderbilt has trailed at the half three times this season with this game being the first time trailing in Memorial Gym.

• Ezeli had a career-high 24 points, and garnered his second career double-double.

Game 9 • Dec. 8, 2010

Vanderbilt...... 82

Vanderbilt 82 • 7-2. 0-0 Player GOULBOURNE, Lance TAYLOR, Jeffery EZELI, Festus TINSLEY, Brad JENKINS, John FULLER, Kyle TCHLENGANG, Steve ODOM Pod Total 3-Ptr FG-FGA FG-FG 4-7 1-3 9-16 0-4 6-7 0-0 3-9 1-4 7-14 5-10 0-2 0-1 0-1 0-0 2-3 2-3 A FT-FTA Off Def Tot Off Def Tot PF 1 6 7 2 2 8 10 3 3 6 9 4 0 3 3 2 0 3 3 4 1 0 1 2 0 2 2 0 0 1 1 1 1 3 4 1 2-2 0-2 4-10 0-1 4-4 1-2 0-0 0-1 1-3 0-4 0-0 1-4 5-10 0-1 0-0 2-3 31 43 33 36 41 15 12 14 ODOM, Rod Team 1 3 4 31-59 9-25 11-22 8 32 40 18 82 15 17 10 8 225 FG % 1st Half: 14-25 56.0% 2nd half: 14-27 51.9% OT: 3.7 42.9% Game: 31-59 52.5% Deadball 3FG % 1st Half: 6-12 50.0% 2nd half: 31-0 30.0% OT: 0.3 0.0% Game: 9-25 36.0% Rebounds 7F % 1st Half: 3-6 0.0% Znd half: 14-21 33.3% OT: 4-5 80.0% Game: 9-25 36.0% Rebounds 7 7 42.9% Game: 9-25 36.0% 7 7 42.9% Game: 9-25 36.0% 7 7 7 40.0% Game: 1-25 50.0% 7 7 FG-FGA f 6-11 f 3-9 g 7-15 g 7-19 g 3-10 1-4 1-4 2-6 1-3 Def Tot PF 5 9 4 2 7 5 3 4 1 5 6 2 6 6 3 1 1 4 0 1 0 0 3 2 0 2 0 2 0 2 24 45 21 TP 14 8 15 21 12 2 3 8 2 Min 38 26 37 39 29 16 14 18 8 FG-FG/ 0-0 0-1 1-3 2-7 3-5 0-2 1-3 1-2 0-0 0 2 3 0 0 3 0 2 0 0 0 1 0 0 0 0 0 0 0 0 31-81 8-23 15-22 21 13 10 FG%,1stHalf:18-41 43.9%, 2nd half:9-33 27.3%, OT: 4-7 67.1%, Game: 31-81 38.3%, Deadball SFG%,1stHalf:4-11 38.4%, 2nd half: 3-11 27.3%, OT: 1-1 100.0%, Game: 8-23 34.6%, Rebounds FT%,1stHalf:0-0 0.0%, 2nd half:11:17 64.7%, OT: 4-5 80.0%, Game: 15-22 68.2%, 4 Officials: Patrick Ada Technical fouls: Van Attendance: 11168 Score by periods In Off 2nd Fast Paint T/O Chance Break Bench 32 18 7 6 7 36 17 12 6 15 Points VU MU Last FG - VU OT-00:54, MU OT-00:05. Largest lead - VU by 6 2nd-12:59. MU by 7 1st-14:14

NASHVILLE - Marcus Denmon scored all but two of his 21 points after halftime and made a three-point play off his steal and layup with 5.8 seconds to go in overtime as the Tigers (No. 11 ESPN/USA Today, No. 15 AP) held off Vanderbilt 85-82.

Missouri (7-1) entered with 43 straight non-conference home wins with an average margin of 26 points under Anderson, in his fifth season.

Ricardo Ratliffe added 14 points and nine rebounds for Missouri.

On the deciding play, Denmon deflected a pass toward the Missouri basket, retrieved the ball in plenty of time for a layup while being fouled by Brad Tinsley, then added the free throw.

John Jenkins had 23 points and five 3-pointers for Vanderbilt (7-2), which had won five straight. Tinsley missed on long 3-point attempts at the end of regulation and at the buzzer in overtime.

Jeffery Taylor added 18 points and 10 rebounds and Festus Ezeli had 16 points, nine rebounds and six blocked shots in the Commodores' first road game of the season.

Notes

• Despite the loss, Vanderbilt still leads the all-time series, 3-2. Both losses have come in Columbia.

• Vanderbilt dropped its first true road contest of the season against Missouri.

• VU played its first overtime game of the 2010-11 campaign, and their first since a 96-94 win over Georgia on February 25, 2010. The Commodores are now 55-49 in overtime games.

• Vanderbilt's last overtime loss came at Alabama on March 8, 2008 (73-78).

• The Commodores shot 52.5% for the game against Missouri, the sixth time this season that has happened. Wednesday was the first loss when shooting 50% or better.

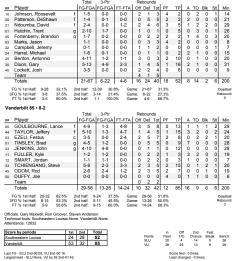
Vanderbilt was 11-for-22 from the charity stripe (50%), its lowest of the season. The previous low was 69.2% (18-26) against Nebraska on November 18.
Missouri shot only 38.3% from the floor, the fifth time Vanderbilt has held its opponent to under 40%. from the floor.

2010-11 GAME RECAPS

Game 10 • Dec. 18, 2010

Nashville, Tenn. (Memorial Gym)	
at Vanderbilt 8	85
SE Louisiana	52

Southeastern Louisia 52 • 5-4



NASHVILLE - Jeffery Taylor and Steve Tchiengang had 15 points each and Vanderbilt hit a season-high 13 3-pointers to breeze past Southeastern Louisiana 85-52.

Eight different Commodores made a 3-pointer. Vanderbilt (8-2) shot 50 percent (13 of 26) from long distance, but only a little better from the free-throw line (14 of 24).

It was a career high for Tchiengang, who at 6 feet 9 stepped out and hit two 3-pointers. Lance Goulbourne had 13 points, and John Jenkins added 12 on a team-high four 3-pointers.

The Lions (5-4) were led by Gary Dixon, who came off the bench to score 16. Antonnio Benton added 10 as the Southeastern Louisiana bench outscored its starters 36-16.

The Commodores rolled up a 53-24 halftime lead behind a sizzling shooting performance. They converted 62.5 percent (20 of 32) from the floor. It was the most points they had scored in a first half since Nov. 24, 2007, against Bradley in the Cancun Challenge.

Vanderbilt hit eight 3-pointers in the opening 20 minutes. Jenkins knocked down three of them, and freshman Rod Odom had a pair.

Jenkins' trey with 47 seconds to go until halftime gave Vanderbilt its largest lead of the half at 53-19. The Commodores shot 53.3 percent (8 of 15) from long range in the opening stanza.

Notes

Vanderbilt made a season-high 13 three-point buckets, topping the previous high of 11 made in an 82-62 win over Western Kentucky on December 1.
Six different Commodores made a three-point shot

for the third game this year.

• VU shot 50% or better for the fifth consecutive game and the sixth game of 2010-11.

• Vanderbilt's nine turnovers are a season-low.

• Steve Tchiengang had a career-high 15 points.

• Jordan Smart recorded his first career points when he made a three-point basket in the second half.

Game 11 • Dec. 21, 2010

Vanderbilt.....72

at MTSU...... 53 Murfreesboro, Tenn. (Murphy Center)

**	Player			FG-FGA						TP	A	TO		Sti	Mir
	TINSLEY, Brad	•	3-10	2-6	2-2	0	3	3	0	10	2	0	2	2	34
01 13	EZELI, Festus		3-10	2-6	5-12	1	2	3	2	10	0	0	1	1	34
13	JENKINS, John		5-8	3-5	3-6	1	2	3	2	15	1	1	2	3	3
14	TAYLOR, Jefferv		4-7	2-4	8-10	0	4	4	2	18	2	4	0	0	3
14	ODOM, Rod		4-7	2-4	0-0	3	- *	6	4	3	2	2	0	2	2
			0-0	0-0	0-0	0	0	0	4	0	0	0	0	0	2
0	MERIWETHER, Chris FULLER, Kyle		0-0	0-0	0-0	1	3	4	3	0	0	2	0	0	1
12	SMART, Jordan		0-3	0-2	0-0	0	2	2	0	0	0	0	0	0	- 1
12	TCHIENGANG, Steve		2-3	0-1	4-4	0	3	3	3	8	2	2	1	0	2
53 50	DUFFY, Joe		0-1	0-0	2-2	1	4	5	3	2	2	1	0	0	1
-0	Team		0-1	0-0	2-2	0	- *	3	3	- 4	2		0	0	
	Totals	-	20-46	8-23	24-36	7	29	36	19	72	44	12	6	8	20
										/2		12	0	01	20
	FG % 1st Half: 14-27 51.9%			19 31.		ne: 3			3.5%						Dead
	FG % 1st Half: 7-14 50.0% FT % 1st Half: 6-10 60.0%		d half: 1 d half: 18	-9 11. -26 69		ne:			4.8% 5.7%					F	lebou 6
	FT% 1st Half: 6-10 60.0%	21	id nait: 18	-20 09.	2% Gai	ne:	24-30	0	5.776						
Mic	Idle Tennessee 53 • 4-8														
			Total	3-Ptr		Re	bound	10							
	Player				FT-FTA		Def		DE	TP		то	BIK	Sti	м
13	Gallman, James	•	2-5	1-3	0-0	0	2	2	3	5	0	2	0	2	1
12	Jones, Shawn		1-3	0-0	2-2	2	0	2	5	4	0	1	0	0	1
15	Washington, James	•	3-10	2-6	2-2	0	2	2	3	10	2	2	0	2	3
12	Jones, Jason		6-9	1-1	2-2	2	4	6	4	15	0	1	0	0	2
12	Sulton, JT	•	0-6	0-0	1-2	2	4	6	0	1	1	3	0	1	2
15	Emanuel, Rod		4-10	0-0	0-0	0	5	5	0	8	2	0	2	ó	2
20	Oden, Jimmy		0-2	0-1	0-0	ő	0	ŏ	1	ŏ	0	3	õ	1	1
14	Hammonds, Kerry		2-5	1-3	1-2	0	3	3	3	6	1	1	0	ò	1
24 11	Charles, Trevor		1-1	0-0	0-0	0	0	0	0	2	0	0	0	0	1
12	Ottley, Trevor		0-0	0-0	0-0	1	0	1	5	0	0	1	0	1	1
15	Hunt, Kyle		1-3	0-0	0-3	0	2	2	4	2	1	1	1	ó	2
	Team		1-5	0-0	0-5	2	3	5		- 4					- 2
-	Totals		20-54	5-15	8-14	9	25	34	28	53	7	15	3	7	20
										001		.0			
	FG % 1st Half: 11-26 42.3% FG % 1st Half: 2.6 33.3%			28 32		ne: :			7.0%						Dead
	FG % 1st Half: 2-6 33.3% FT % 1st Half: 3-6 60.0%			-9 33. -9 55		ne: ne:			3.3%					P	2
	PT 91 ISCHAIL 3-5 00.0%	21	iu naii. c	-9 55.	on Ga	ne.	0-14	0.	1.170						
Offic	ials: Samuel Croft, Raymond Nat	ili, Tir	n Gattis												
	nical fouls: Vanderbilt-None. Mid adapte: 6820	die Te	innessee-N	lone.											
atter	idance: 6820														
Sco	re by periods	1st	2nd T	otal					In	0		2nd	E(
/an	derbilt	41		72			Points	5	Paint 20	T/ 1		hand 12	e Bri		Benc 10
Mide	die Tennessee	27	26	53			VU MT		20 18	15		12	- 1		10
												2		-	10
	FG - VU 2nd-04:30. MT 2nd-01:05.									ore tie					

MURFREESBORO - Jeffery Taylor led four Vanderbilt players in double figures with 18 points as the Commodores beat rival Middle Tennessee 72-53.

John Jenkins added 16 points, Festus Ezeli had 15, and Brad Tinsley 10 for Vanderbilt.

The Commodores (9-2) played without forwards Lance Goulbourne and Andre Walker. Goulbourne, the team's second-leading rebounder at 6.7 per game, was not on the bench but was in attendance.

Walker, who started the first seven games, has missed the past four with mononucleosis. He's scheduled to make his return for Vanderbilt's next game, Dec. 29 at home against Marquette.

The Commodores built a 14-point lead at the half and the Blue Raiders (4-8) never got closer than eight in the second half. Vanderbilt shot 36 free throws, 26 in the second half, to just 14 for Middle Tennessee.

Jason Jones led Middle with 15 points. The Blue Raiders have lost four in a row.

Vanderbilt had its largest lead of the first half, 41-27, at the half when Brad Tinsley went coast to coast with an inbounds pass after a free throw by Middle's Kerry Hammonds. Tinsley's layup came a second before the buzzer.

The Blue Raiders had cut the lead to six at 30-24 with 1:53 to go when Jenkins took over. He scored nine of his 11 first-half points in a 60-second span beginning at 1:38 when he grabbed an offensive rebound along the left baseline and hit a stepback 3-pointer.

Jenkins followed with a steal near halfcourt, drove the right side, made the layup and converted the three-point play after getting fouled by Middle's Kyle Hunt. Forty-nine seconds later Jenkins' long 3-pointer up top made it 39-26. **Notes**

• The Commodores improved to 1-1 in true road contests. Tuesday night's game was Vanderbilt's last non-conference road trip of the 2010-11 season. VU next ventures on the road in their SEC opener against South Carolina on January 8.and the sixth game of 2010-11.

Game 12 • Dec. 29, 2010

Marquette......76

Marquette 76 + 9-4 ## Player 32 CROWDER, Jae 33 BUTLER, Jimmy 42 OTULE, Chris 01 JOHNSON-ODOM, Darius 35 38 20 27 34 22 10 1 10 3 3-6 6-9 6-7 5-12 6-9 4-9 0-1 0-0 1-3 1-1 0-2 2-3 0-0 2-4 1-2 0-2 0-1 0-0 0-0 0-0 0-0 2-2 1-2 0-1 2-5 0-0 2-3 0-0 0-0 0-0 0-0 0-0 0-0 11 4 2 3 4 2 0 0 2 0 8 15 12 14 13 10 0 2 2 0 1 0 0 0 0 0 0 0 0 0 BUYCKS, Dwight BLUE, Vander CADOUGAN, Junio 32-57 5-14 7-13 6 200 6 23 16 Deadbal FG % 1st Half: 15-29 51.7% 3FG % 1st Half: 3-6 50.0% FT % 1st Half: 4-9 44.4% 2nd half: 17-28 2nd half: 2-8 2nd half: 3-4 60.7% 25.0% 75.0% Game: 32-57 Game: 5-14 Game: 7-13 56.1% 35.7% 53.8% erbilt 77 • 10-2 Player TAYLOR Min 37 30 20 36 34 13 20 10 8-12 3-6 5-7 6-11 4-21 0-2 4-4 0-0 , Jeffery R, Andre $\begin{array}{cccccccc} 1 & 3 & 2 \\ 5 & 2 & 0 \\ 0 & 0 & 3 \\ 8 & 1 & 0 \\ 0 & 1 & 0 \\ 1 & 1 & 0 \\ 1 & 2 & 1 \\ 1 & 0 & 0 \end{array}$ WALKER, Andre EZELI, Festus TINSLEY, Brad JENKINS, John FULLER, Kyle 0-0 0-0 1-2 2-15 0-1 1-1 0-0 1-2 2-2 2-4 3-3 1-2 1-2 0-0 8 4 1 2 9 0 7 12 15 13 1 10 0 0 1 0 0 1 0 1 0 0 1 0 4 3 2 0 4 2 ODOM Rod 30-63 6-23 11-16 12 10 4 200 10 FG % 1st Half: 15-35 42.9% 2nd half: 15-28 53.6% Game: 30-63 47.6% 3FG % 1st Half: 2-13 15.4% 2nd half: 4-10 40.0% Game: 6-23 28.1% FT % 1st Half: 2-4 50.0% 2nd half: 9-12 75.0% Game: 11-16 68.8% ne, Ed Corbett, Jim Burr Score by periods T/O 17 12 Break Bench 14 14 10 11 Chance 7 14 37 39 76 34 43 77 Last FG - MAR 2nd-00:19, VU 2nd-00:04. Largest lead - MAR by 7 2nd-17:25, VU by 11 1st-14:39

NASHVILLE - Vanderbilt forward Jeff Taylor isn't sure if Darius Johnson-Odom slipped or tripped trying to drive to the basket at the end of the game.

He is very, very glad a foul wasn't called.

Andre Walker scored on a layup with 4.1 seconds left, and No. 24 Vanderbilt held off Marquette 77-76 in its first game since moving into the Top 25 this season.

Marquette (9-4) had the ball last. But Johnson-Odom tripped trying to drive to the basket, losing the ball at the buzzer.

Marquette coach Buzz Williams wasn't sure what exactly happened. Remember, coaches and teams sit on the end lines at Memorial Gym. Williams thought Dwight Buyckes' jumper that put the Golden Eagles up 76-75 with 19.5 seconds left was a 3 instead of a regular bucket.

The Commodores (10-2) improved to 102-8 in nonconference play at home under coach Kevin Stallings despite leading scorer John Jenkins going 2-of-15 from 3-point range. He finished with 13 points. Taylor had a team-high 19 points, Brad Tinsley added 15, Festus Ezeli had 12 and Steve Tchiengang 10.

Butler led Marquette with 15 points. Johnson-Odom finished with 14, Buycks 13, Chris Otule 12 and Vander Blue 10.

This was only the fifth meeting between these programs and the first since 1974 when Marquette beat the Commodores in the NCAA tournament. **Notes**

• Five players scored in double-figures: Jeffery Taylor led the Commodores with 19 points, Brad Tinsley scored 15, John Jenkins had 13, Festus Ezeli scored 12 and Steve Tcheingang added 10. The last time Vanderbilt had five players score in double-figures was at Arkansas on Feb. 27, 2010

• The Commodores trailed at halftime for the fifth time this season. VU is 3-2 on the season when trailing at the half.

• VU went on a 12-0 run in the early minutes of the second half to go from trailing by seven to leading by 5 points.

2010-11 GAME RECAPS

Game 13 • Jan. 2, 2011

G	ar	ne 1	13•	Jai	n. /	Ζ,	21	UT'	1					
Davidson	•••							•••			•••	•••	. !	52
at Vander Nashvi				. (N	lei	 mo	 or	ial		 3v	 m	 1)	. 8	80
Davidson 52 • 7-6				•								'		
		Total	3-Ptr			ounds								
# Player		FG-FGA	FG-FGA			Def T		PF	TP	A		Blk	Stl	Min
15 COHEN, Jake 40 MANN Clint	f	1-7	0-2	0-0	3	3	6	5	2	0	2	0	0	14
of MCKILLOP, Brendan	9	0-2	0-0	0-0	2	0	1	1	0	1	0	0	1	12
05 KUHLMAN, JP	g	4-14	1-8	0-0	2	2	4	3	9	2	3	0	1	25
23 DRONEY, Tom	g	1-6	0-1	0-0	1	3	4	3	2	2	3	1	0	23
12 COCHRAN, Nik		5-14	0-4	1-1	2	1	3	2	11	3	0	0	2	26
20 REIGEL, Will		0-0	0-0	0-0	2	3	5	2	0	0	0	0	1	17
24 BROOKS, De'Mon		2-5	0-0	0-0	2	3	5	4	4	1	3	0	1	19
25 ATKINSON, AJ 31 DOWNING, Jordan		0-0	0-0	0-0	0	0	0	0	0	0	0	0	0	1
31 DOWNING, Jordan 34 BEN-EZE, Frank		0-1	0-1	0-0	0	2	2	0	2	0	0	1	0	10
35 CZERAPOWICZ, Chris		6-13	4-9	0-0	2	5	7	1	16	0	0	0	0	20
42 ALLISON, Ben		1-2	0-0	0-0	ō	ŏ	ó	0	2	1	1	ŏ	ŏ	6
Team					2	3	5							
3FG % 1st Half: 2-14 14.3%														
FT % 1st Half: 0-0 0.0%		nd half: 3	-13 23. 5 60.		me:	5-27 3-5	18. 60.						к	ebounds 2
FT % 1st Half: 0-0 0.0% Vanderbilt 80 • 11-2			8-5 60. 3-Ptr	0% Ga	me:	3-5 ounds	60. 8		тр	A	то	Blk		2
FT % 1st Half: 0-0 0.0%		nd half: 3	5 60.	0% Ga	me:	3-5	60. 8	0%	TP 7	<u>A</u>	<u>то</u> 1	Blk 3	Sti	
FT % 1st Half: 0-0 0.0% Vanderbilt 80 • 11-2 ## Player	21	Total FG-FGA 1-5 0-4	3-Ptr FG-FGA 1-2 0-4	0% Gar FT-FTA 4-4 0-0	Reb	3-5 ounds Def T 5 4	60. 5 5	0% PF 1 0	7 0	1		3 0	Stl 2 0	2 Min 27 26
FT % 1st Half: 0-0 0.0% Vanderbilt 80 • 11-2	2 f f c	Total FG-FGA 1-5 0-4 3-10	3-Ptr FG-FGA 1-2 0-4 0-0	0% Gai FT-FTA 4-4 0-0 6-7	Reb 0ff 1 0 1	3-5 ounds <u>Def T</u> 5 4 1	60. 5 5 2	PF 1 0 2	7 0 12	1 0 0	1 0 1	3 0 4	Stl 2 0	2 Min 27 26 16
FT % 1st Halt: 0.0 0.0% Vanderbilt 80 • 11-2 # Player 05 GOULBOURNE, Lance 45 ODOM, Rod 06 EZELI, Festus 01 TINSLEY, Brad	2 f f c g	Total FG-FGA 1-5 0-4 3-10 4-8	3-Ptr FG-FGA 1-2 0-4 0-0 1-3	0% Gar FT-FTA 4-4 0-0 6-7 5-5	Reb Off I 0 1 1 2	3-5 ounds <u>Def T</u> 5 4 1 8 1	60. 5 5 2 10	PF 1 0 2 2	7 0 12 14	1 0 0 4	1 0 1	3 0 4 0	Stl 2 0 2	2 Min 27 26 16 29
FT % 1st Hatt: 0.0 0.0% Vanderbilt 80 • 11-2	2 f f c	Total FG-FGA 1-5 0-4 3-10 4-8 6-10	3-Ptr FG-FGA 1-2 0-4 0-0 1-3 1-1	0% Gar FT-FTA 4-4 0-0 6-7 5-5 9-10	Reb Off I 0 1 1 2 1	3-5 ounds <u>Def T</u> 5 4 1 8 1 3	60. 5 5 2 10 4	PF 1 0 2 2 1	7 0 12 14 22	1 0 0 4 4	1 0 1 1 2	3 0 4 0	Stl 2 0 2 1	2 Min 27 26 16 29 25
FT % 1st Halt: 0.0 0.0% Vanderbilt 80 • 11-2 # Player 66 GOULBOURNE, Lance 6 60 DOUR, Rod 00 00 TINSLEY, Brad 1 10 TINSLEY, Brad 1 10 MERWETHER, Chris 0	2 f f c g	Total FG-FGA 1-5 0-4 3-10 4-8 6-10 0-1	3-Ptr FG-FGA 1-2 0-4 0-0 1-3 1-1 0-0	0% Ga FT-FTA 4-4 0-0 6-7 5-5 9-10 0-0	Reb Off I 0 1 1 2 1 0	3-5 ounds Def T 5 4 1 8 1 3 1	60. 5 5 2 10 4 1	PF 1 0 2 2 1 0	7 0 12 14 22 0	1 0 4 4 0	1 0 1 1 2 0	3 0 4 0 1 0	Stl 2 0 2 1 0	2 Min 27 26 16 29 25 4
FT% tatHat 00 0.0% Vanderbilt 80 + 11.2 # Player GOULBOURNE, Lance 45 0DOM, Rod 0 EZEL, Fostus 01 TINSLEY, Brad 41 TAYLOR, Jeffery 10 MERIWETHER, Chris 11 FULLER, Kyle	2 f f c g	Total FG-FGA 1-5 0-4 3-10 4-8 6-10 0-1 3-4	3-Ptr FG-FGA 1-2 0-4 0-0 1-3 1-1 0-0 0-0	0% Ga FT-FTA 4-4 0-0 6-7 5-5 9-10 0-0 0-0 0-0	Reb Off I 0 1 1 2 1 0 1	3-5 ounds Def T 5 4 1 8 1 3 1 2	60. 5 5 2 10 4 1 3	PF 1 0 2 1 0 2	7 0 12 14 22 0 6	1 0 4 4 0 5	1 0 1 1 2 0 3	3 0 4 0 1 0 0	Stl 2 0 2 1 0 1	2 Min 27 26 16 29 25 4 21
FT % 1st Halt: 0.0 0.0% Vanderbilt 80 • 11-2 # Player 66 GOULBOURNE, Lance 6 60 DOUR, Rod 00 00 TINSLEY, Brad 1 10 TINSLEY, Brad 1 10 MERWETHER, Chris 0	2 f f c g	Total FG-FGA 1-5 0-4 3-10 4-8 6-10 0-1	3-Ptr FG-FGA 1-2 0-4 0-0 1-3 1-1 0-0	0% Ga FT-FTA 4-4 0-0 6-7 5-5 9-10 0-0	Reb Off I 0 1 1 2 1 0	3-5 ounds Def T 5 4 1 8 1 3 1	60. 5 5 2 10 4 1	PF 1 0 2 2 1 0	7 0 12 14 22 0	1 0 4 4 0	1 0 1 1 2 0	3 0 4 0 1 0	Sti 2 0 2 1 0	2 Min 27 26 16 29 25 4
FT % tst Hat 0.0 0.0% Vanderbilt 80 + 11-2 FT % tst Hat 0.0 0.0% Vanderbilt 80 + 11-2 File Variance 5 GOUL BOURNE, Lance 5 GOU	2 f f c g	Total FG-FGA 1-5 0-4 3-10 4-8 6-10 0-1 3-4 0-0	3-Ptr FG-FGA 1-2 0-4 0-0 1-3 1-1 0-0 0-0 0-0 0-0	0% Ga FT-FTA 4-4 0-0 6-7 5-5 9-10 0-0 0-0 0-0 0-0 0-0	Reb Off I 0 1 1 2 1 0 1 0	3-5 ounds Def T 5 4 1 3 1 2 2	60. 5 5 2 10 4 1 3 2 2 5	PF 1 0 2 2 1 0 2 2 2 2	7 0 12 14 22 0 6 0	1 0 4 4 0 5 0	1 0 1 2 0 3 0	3 0 4 0 1 0 0 0	Sti 2 0 2 1 0 1 0	2 Min 27 26 16 29 25 4 21 16
FT % tathate 0.0% Vanderbill 80 + 11-2 = Player = 66 GOULBOURNE, Lance 6 60 COR, Rod = 01 TINSLEY, Brad = 10 MERWEY, Brad = 11 TINSLEY, Brad = 12 SMART, Jordan = 13 TCHENCANG, Steve = 10 UFFY, Joe = 10 Term =	2 f f c g	Total FG-FGA 1-5 0-4 3-10 4-8 6-10 0-1 3-4 0-0 4-7 2-4	3-Ptr FG-FGA 1-2 0-4 0-0 1-3 1-1 0-0 0-0 0-0 2-3 1-1	FT-FTA 4-4 0-0 6-7 5-5 9-10 0-0 0-0 0-0 0-0 0-0 0-0 0-0 0-0 0-0 0-0 0-0 0-0	Reb Off I 0 1 1 2 1 0 1 0 1 0 1 0 0 1 0 0 1 0 0	3-5 bounds <u>Def T</u> 5 4 1 8 1 3 1 2 2 2 2 4 2	60. 5 5 2 10 4 1 3 2 2 5 2	PF 1 0 2 2 1 0 2 2 0 0	7 0 12 14 22 0 6 0 14 5	1 0 4 4 0 5 0 0 0 0	1 0 1 2 0 3 0 1 0	3 4 0 1 0 0 0 0 0	Stl 2 0 2 1 0 1 0 0 0 0	2 Min 27 26 16 29 25 4 21 16 21 15
FT % tartwal: 0.00% Vanderbill 80 +11.2 2004 2004 GOULBOURNE, Lance 40 COULM, Pod 40 TINELEY, Brad 41 TAYLOR, Jeffery 10 MERNWEHTER, Christ 11 FULLER, Kyle 12 SMART, Jordan 13 TOHLEY, Joe	2 f f c g	Total FG-FGA 1-5 0-4 3-10 4-8 6-10 0-1 3-4 0-0 4-7	3-Ptr FG-FGA 1-2 0-4 0-0 1-3 1-1 0-0 0-0 0-0 0-0 2-3	0% Gat FT-FTA 4-4 0-0 6-7 5-5 9-10 0-0 0-0 0-0 4-8	Reb Off I 0 1 1 2 1 0 1 0 1 0 1 0 0 1 0 0 1 0 0	3-5 bounds Def T 5 4 1 8 1 3 1 2 2 2 4 2 4 2	60. 5 5 2 10 4 1 3 2 2 5 2	PF 1 0 2 1 0 2 2 0	7 0 12 14 22 0 6 0 14	1 0 4 4 0 5 0 0	1 0 1 2 0 3 0 1	3 0 4 0 1 0 0 0 0	Stl 2 0 2 1 0 1 0 0	2 Min 27 26 16 29 25 4 21 16 21
FT % tat Half 0.0 0.0% Vanderbill 80 + 11-2 # Player 66 GOULBOURNE, Lance 66 60 GOULBOURNE, Lance 66 60 GEZLI, Festus 01 70 TINSLEY, Brad 747, USR, Jeffery 90 MER/METHER, Christian 31 10 SUMART, Jordan 31 30 TOHENCANG, Steve 20 10 UFFY, Joe Team	21 f f c g g g g z z z z z z z z z z	Total FG-FGA 1-5 0-4 3-10 4-8 6-10 0-1 3-4 0-0 4-7 2-4 23-53 dt half: 10 dt half: 1 dt half: 1 mt half: 1 find half: 1 fin	3-Ptr FG-FGA 1-2 0-4 0-0 1-3 1-1 0-0 0-0 0-0 2-3 1-1	0% Gat FT-FTA 4-4 0-0 6-7 5-5 9-10 0-0 0-0 0-0 4-8 0-0 28-34 7% Gat 3% Gat	Reb Off I 0 1 1 2 1 0 1 0 1 0 1 0 1 0 7 7 me: 2	3-5 Def T 5 4 1 8 1 2 2 2 4 2 2 4 2 34 4 3-53 3-14	60. 5 5 2 10 4 1 3 2 2 5 2	0% PF 1 0 2 2 1 0 2 2 0 0 10 4% 9%	7 0 12 14 22 0 6 0 14 5	1 0 4 4 0 5 0 0 0 0	1 0 1 2 0 3 0 1 0	3 4 0 1 0 0 0 0 0	Stl 2 0 2 1 0 1 0 0 0 0 0 0 0 0	2 Min 27 26 16 29 25 4 21 16 21 15
FTS totalist: 00 0.0% Vanderbill 80 - 11.2 # # Player © COULBOURNE, Lance # © TASLEY, Bedry # ITAULER, Kyle # ITAULER, Kyle # ITAULER, Kyle # Total # PG % totalet 12.5 PG % totalet <	21 f f c g g g g z z z z z z z z z z	Total FG-FGA 1-5 0-4 3-10 4-8 6-10 0-1 3-4 0-1 3-4 0-1 3-4 0-1 3-4 0-1 3-4 0-1 3-4 0-1 3-4 0-1 3-4 0-1 3-4 0-1 3-4 0-1 3-4 0-1 3-4 0-1 3-4 0-1 3-4 0-1 3-4 0-1 3-4 0-1 3-4 0-1 3-4 0-1 3-4 0-1 3-4 0-1 3-4 0-1 3-4 0-1 3-4 0-1 3-4 0-1 3-4 0-1 3-4 0-1 3-4 0-1 3-4 0-1 3-4 0-1 3-4 0-1 3-4 0-1 3-4 0-1 3-4 0-1 3-4 0-1 3-4 0-1 3-4 0-1 3-4 0-1 3-4 0-1 3-4 0-1 3-4 0-1 3-4 0-1 3-4 0-1 3-4 0-1 3-4 0-1 3-4 0-1 3-4 0-1 3-4 0-1 3-4 0-1 3-4 0-1 3-4 0-1 3-4 0-1 3-4 0-1 3-4 0-1 3-4 0-1 3-4 0-1 3-4 0-1 3-4 0-1 3-4 0-1 3-4 0-1 3-4 0-1 3-4 0-1 3-4 0-1 3-4 0-1 3-4 0-1 3-4 0-1 3-4 0-1 3-4 0-1 3-4 0-1 3-4 0-1 3-4 0-1 3-4 0-1 3-4 0-1 3-4 0-1 3-4 0-1 3-4 0-1 3-4 0-1 3-4 0-1 3-4 0-1 3-4 0-1 3-4 0-1 3-4 0-1 3-4 0-1 3-4 0-1 3-4 0-1 3-4 0-1 3-4 0-1 3-4 0-1 3-4 0-1 3-4 0-1 3-4 0-1 3-4 0-1 3-4 0-1 3-4 0-1 3-4 0-1 3-4 0-1 3-4 0-1 3-5 0-1 3-5 3-5 0-1 3-5 0-1 3-5 0-1 3-5 0-1 3-5 0-1 3-5 0-1 3-5 0-1 3-5 0-1 3-5 0-1 3-5 0-1 3-5 0-1 3-5 0-1 3-5 0-1 3-5 0-1 3-5 0-1 3-5 0-1 3-5 0-1 3-5 0-1 3-5 0-1 3-5 0-1 3-5 0-1 3-5 0-1 3-5 0-1 3-5 0-1 3-5 0-1 3-5 0-1 3-5 0-1 3-5 0-1 3-5 0-1 3-5 0-1 3-5 0-1 3-5 0-1 3-5 0-1 3-5 0-1 3-5 0-1 3-5 0-1 3-5 0-1 3-5 0-1 3-5 0-1 3-5 0-1 3-5 0-1 3-5 0-1 3-5 0-1 3-5 0-1 3-5 0-1 3-5 0-1 3-5 0-1 3-5 0-1 3-5 0-1 3-5 0-1 3-5 0-1 3-5 0-1 3-5 0-1 3-5 0-1 3-5 0-1 3-5 0-1 3-5 0-1 3-5 0-1 3-5 0-1 3-5 0-1 3-5 0-1 3-5 0-1 3-5 0-1 3-5 0-1 3-5 0-1 3-5 0-1 3-5 0-1 3-5 1-1 3-5 1-1 3-5 1-1 3-5 1-1 3-5 1-1 3-5 1-1 3-5 1-1 3-5 1-1 3-5 1-1 3-5 1-1 3-5 1-1 3-5 1-1 3-5 1-1 3-5 1-1 3-5 1-1 3-5 1-1 3-5 1-1 3-5 1-1 3-5 1-1 3-5 1-1 3-5 1-1 3-5 1-1 3-5 1-1 3-5 1-1 3-5 1-1 3-5 1-1 3-5 1-1 3-5 1-1 3-5 1-1 3-5 1-1 3-5 1-1 3-5 1-1 3-5 1-1 3-5 1-1 1-1 1-1 1-1	3-Ptr FG-FGA 1-2 0-4 0-0 1-3 1-1 0-0 0-0 2-3 1-1 6-14 0-28 35. 1-7 14.	0% Gat FT-FTA 4-4 0-0 6-7 5-5 9-10 0-0 0-0 0-0 4-8 0-0 28-34 7% Gat 3% Gat	Reb Off I 0 1 1 2 1 0 1 0 0 1 0 0 1 0 0 1 0 0 7 me: 2 me: 6	3-5 Def T 5 4 1 8 1 2 2 2 4 2 2 4 2 34 4 3-53 3-14	60. 5 5 2 10 4 1 3 2 2 5 2 4 1 4 3 2 2 5 2 4 1 4 3 2 2 5 2 4 1 3 2 2 5 2 1 5 2 1 5 2 2 1 5 2 1 5 2 1 5 2 2 1 5 2 2 1 5 2 2 1 5 2 2 1 5 2 2 2 5 2 1 5 2 2 2 2 5 2 2 2 2 2 2 2 2 2 2 2 2 2	0% PF 1 0 2 2 1 0 2 2 0 0 10 4% 9%	7 0 12 14 22 0 6 0 14 5	1 0 4 4 0 5 0 0 0 0 1 4	1 0 1 2 0 3 0 1 0	3 4 0 1 0 0 0 0 0	Stil 2 0 0 2 1 0 0 1 0 0 0 0 0 6	2 <u>Min</u> 27 26 16 29 25 4 21 16 21 15 200 Desdball ebounds
FT% tartisetti 0.0 0.0% Vanderbilt 80 - 11.2 m Player Flayer 6 ODULROURNE Lance 6 ODULROURNE Lance 6 ODULROURNE Lance 6 ODURY 11NSLEY Brad 11TMSLEY Brad 12 MART, Jordan 12 TOHIENKOK, Steve 12 TOHIENKOK, Steve 12 TOHIENKOK, Steve 17 Tohis 13.43 18 Tohis 13.43	2: f f f c g g g g g g g g g g g g g	Total FG-FGA 1-5 0-4 3-10 0-1 3-4 0-0 4-8 6-10 0-1 3-4 0-0 4-7 2-4 23-53 nd half: 10 nd half: 11 nd half: 11 nd half: 11 nd half: 12 nd half	3-Ptr FG-FGA 1-2 0-4 0-0 1-3 1-1 0-0 0-0 2-3 1-1 6-14 0-28 35. -7 14. -11 63.	0% Gat FT-FTA 4-4 0-0 6-7 5-5 9-10 0-0 0-0 0-0 4-8 0-0 28-34 7% Gat 3% Gat	Reb Off I 0 1 1 2 1 0 1 0 1 0 1 0 0 1 0 0 1 0 7 7 me: 2	3-5 ounds Def T 5 4 1 8 1 2 2 2 4 2 2 4 2 2 34 4 3-53 3-14 8-34 Points	60. 5 5 2 10 4 1 3 2 2 5 2 10 4 1 3 2 2 5 2 10 4 1 3 4 2 8 2 .	0% PF 1 0 2 2 1 0 2 2 0 0 10 4% 9% In Paint	7 0 12 14 22 0 6 0 14 5 80	1 0 4 4 0 5 0 0 0 0 0 14	1 0 1 1 2 0 3 0 1 0 1 0 9 9	3 0 4 0 1 0 0 0 0 0 0 0 8 8	Sti 2 0 0 2 1 0 0 2 1 0 0 0 2 1 0 0 0 2 1 0 0 0 2 1 0 0 0 2 1 0 0 0 2 1 0 0 0 2 1 0 0 0 0	2 Min 27 26 16 29 25 4 21 16 21 15 200 belounds 1 Bench
FT% tartisetti 0.0 0.0% Vanderbilt 80 - 11.2 m Player Flayer 6 ODULROURNE Lance 6 ODULROURNE Lance 6 ODULROURNE Lance 6 ODURY 11NSLEY Brad 11TMSLEY Brad 12 MART, Jordan 12 TOHIENKOK, Steve 12 TOHIENKOK, Steve 12 TOHIENKOK, Steve 17 Tohis 13.43 18 Tohis 13.43	21 f f c g g g g z z z z z z z z in, Te t Ist	Total FG-FGA 1-5 0-4 3-10 0-1 3-4 0-0 4-8 6-10 0-1 3-4 0-0 4-7 2-4 23-53 d half: 10 d half: 7 my Moore None	3-Ptr FG-FGA 1-2 0-4 0-0 1-3 1-1 0-0 0-0 2-3 1-1 6-14 -28 35. -7 14. -11 63. -7 14. -7 14. -7 14. -7 -4 -4 -4 -5 -6 -6 -6 -7 -7 -7 -7 -7 -7 -7 -7 -7 -7	0% Gat FT-FTA 4-4 0-0 6-7 5-5 9-10 0-0 0-0 0-0 4-8 0-0 28-34 7% Gat 3% Gat	Reb Off I 0 1 1 2 1 0 1 0 1 0 1 0 1 0 1 0 1 0 1 1 0 1 1 0 1 1 2 1 0 1 1 2 1 0 1 1 2 1 0 1 1 2 1 0 1 1 2 1 0 1 1 0 1 1 2 1 0 1 1 0 1 1 0 1 1 0 1 1 0 1 1 0 1 1 0 1 1 0 1 1 0 1 1 0 1 0 1 0 1 0 1 0 1 0 1 0 0 0 0 0 0 0 0 0 0 0 0 0	3-5 ounds Def T 4 1 8 1 2 2 2 4 2 2 4 2 2 4 2 2 4 2 2 4 2 2 4 2 2 4 3-5 1 1 2 2 2 4 8-34 4	60. 5 5 2 10 4 1 3 2 2 5 2 10 4 1 3 2 2 5 2 10 4 1 3 4 2 8 2 .	0% PF 1 0 2 2 1 0 2 2 0 0 10 4% 19% 10 10 10 10 10 10 10 10 10 10	7 0 12 14 22 0 6 0 14 5 80	1 0 4 4 0 5 0 0 0 0 0 14	1 0 1 2 0 3 0 1 0 9 9	3 0 4 0 1 0 0 0 0 0 8	Stl 2 0 0 2 1 0 0 0 2 1 0 0 0 0 0 0 0 0 0 0	2 Min 27 26 16 29 25 4 21 16 21 15 200 Deadball 1

NASHVILLE - Over the past six games Vanderbilt (No. 24 AP) has gotten used to playing without its roster intact. It's a good thing, too, because it may be a while before coach Kevin Stallings can utilize his full complement of players.

The Commodores (11-2) were without two starters Sunday, including leading scorer John Jenkins. It mattered little, though, as they blasted Davidson 80-52.

Jeffery Taylor scored 22 points for Vanderbilt, while Brad Tinsley and Steve Tchiengang each added 14 and Festus Ezeli chipped in 12. Tinsley, a 6-foot-3 guard, was the game's leading rebounder with 10.

Taylor finished 6 of 10 from the field and 9 of 10 from the free throw line. Vanderbilt shot 43.4 percent (23 of 53) and held Davidson to a season-low 29.3 percent (22 of 75).

Jenkins, a sophomore shooting guard who is averaging 17.8 points per game, and Andre Walker, a 6-7 junior forward who averages 4.1 points, 4.4 rebounds and 3.9 assists, both sustained injuries in practice.

Freshman Chris Czerapowicz had 16 points to lead Davidson (7-6). Jake Cohen, the Wildcats' leading scorer at 14.9 points, was held to a season-low two points. He fouled out with 9:06 to play.

Vanderbilt used a 15-0 run to take a 23-6 lead with 11:05 to go in the first half. Tchiengang started the run with a 3-pointer on the right wing, and Tinsley capped it 5 minutes later with a 3-pointer from almost the identical spot.

Notes

• The Commodores led at halftime (52-24) for the eighth time this season. VU is 8-0 on the season when leading at the half.

• The 28 point halftime lead was the second largest of the season for the Commodores. VU lead SE Louisiana by 29 at halftime (12/18/10)

• This was the 11th half of 50% or better shooting for the Commodores.

• This was the fifth half the Commodores held their opponents to below 30% shooting.

• With 22 points, Jeffery Taylor became the 41st player in Vanderbilt history to score 1,000 points.

★ Vanderbilt Basketball 2010-11 ★

The Last Time....

Scoring:

Scored 25 points – John Jenkins(27), vs. West Virginia, 11/19/2010 Scored 30 points – A.J. Ogilvy (33), at LSU, 3/4/2009 Scored 35 points – Billy McCaffrey (35), vs. Georgia, 2/24/1993 Scored 40 points – Shan Foster (42) vs. Mississippi State, 3/5/2008

Two Players Had 20 Points -

Jeffery Taylor (26) and Jermaine Beal (20) vs. Tennessee, 2/9/2010 **Three Players Had 20 Points** – Derrick Byars (28), Shan Foster (21) and Ross Neltner (20) vs. Toledo, 12/2/2006

Scored 20 Points in Two Straight

Games –John Jenkins vs. Grambling State (11/24/2010) and Appalachian State (11/27/10)

Scored 20 Points in Three Straight Games

– John Jenkins vs. Grambling State (21), 11/24/2010; vs. Appalachian State (21), 11/27/2010; vs. Western Kentucky (21), 12/1/2010

Scored 20 Points in Four Straight Games – Shan Foster vs. Georgia (29), 2/23/2008; vs. Tennessee (32), 2/26/2008; at Arkansas (22),

Tennessee (32), 2/26/2008; at Arkansas (22), 3/1/2008; vs. Mississippi State (42), 3/5/2008

Scored 20 Points in Five Straight Games -

Shan Foster vs. Georgia (29), 2/23/2008; vs. Tennessee (32), 2/26/2008; at Arkansas (22), 3/1/2008; vs. Mississippi State (42), 3/5/2008; at Alabama (21), 3/8/2008

Scored 20 Points in Six Straight Games -

Shan Foster vs. Georgia (29), 2/23/2008; vs. Tennessee (32), 2/26/2008; at Arkansas (22), 3/1/2008; vs. Mississippi State (42), 3/5/2008; at Alabama (21), 3/8/2008; vs. Auburn (26), 3/13/2008

Five Players Scored in Double Figures – Jeffery Taylor (19), Brad Tinsley (15), John Jenkins (13), Festus Ezeli (12), Steve Tchiengang (10), vs. Marquette, 12/29/10

Six Players Scored in Double Figures –

Jeffery Taylor (16), George Drake (14), Jermaine Beal (12), Festus Ezeli (11), Brad Tinsley (11), and A.J. Ogilvy (10) vs. Central Arkansas, 11/26/2008

Four Players with 15 or more points -

Julian Terrell (17), Shan Foster (16), Derrick Byars (15) and DeMarre Carroll (15) vs. UNC Greensboro, 11/22/2005

Double-Doubles:

Double-Double – Brad Tinsley (14 points, 10 rebounds) vs. Davidson (1/2/11) 20-10 game – Festus Ezeli (24 points, 10 rebounds) vs. Belmont, 12/4/2010 30-10 game – A.J. Ogilvy (33 points, 10 rebounds) at LSU, 3/4/2009 Back-to-back 20-10 games – Matt Freije vs. South Carolina (26 points, 11 rebounds) 1/28/04; vs. Kentucky (20 points, 11 rebounds) 1/31/04

Double-Double in Points and Rebounds - Jeffrey Taylor (18 points, 10 rebounds) at

 Jerrrey Taylor (18 points, 10 rebounds Missouri (12/8/10)
 Double-Double in Points and Assists
 Brad Tinsley (11 points, 10 assits) vs.
 Presbyterian, 11/12/2010
 Double-Double in Points and Blocks – Never

Double-Double in Points and Steals –

_ .. _ .. _ _ _

Double-Double in Two Consecutive games – Jeffery Taylor vs. Arizona (13 points, 10 rebounds) 11/25/2009, vs. Missouri (18 points, 11 rebounds) 12/2/2009 Double-Double in three consecutive games – Dan Langhi vs. Notre Dame (33 points, 10 rebounds) 11/21/1998; vs. Morehead State (18 points, 10 rebounds) 11/24/1998; vs. Ohio State (14 points, 17 rebounds) 11/28/1998

Two players record double-double –

A.J. Ògilvy (12 points, 10 rebounds), Jeffrey Taylor (16 points, 10 rebounds) vs. Arknsas, 3/8/2009

Triple-Doubles:

Triple-Double – Brad Tinsley (11 points, 10 rebounds, 10 assists) vs. Presbyterian, 11/12/2010

Field Goals:

Made 10 FG in a game – Jeffery Taylor (11) vs. Presbyterian, 11/12/2010 Made 11 FG in a game – Jeffery Taylor (11) vs. Presbyterian, 11/12/2010 Made 12 FG in a game – A.J. Ogilvy (12) at LSU, 3/4/2009 Made 16 FG in a game - Shan Foster (16) vs. Mississippi State, 3/5/2008

Attempted 15 FG in a game -

A.J. Ogilvy (15) vs. Arizona, 11/25/2009 Attempted 16 FG in a game – Jeffery Taylor(16) at Missouri (12/8/10) Attempted 17 FG in a game – A.J. Ogilvy (17) at LSU, 3/4/2009 Attempted 18 FG in a game – Shan Foster (18) vs. Georgia, 2/23/2008 Attempted 19 FG in a game – John Jenkins (19) vs. West Virginia, 11/19/2010 Attempted 20 FG in a game –

John Jenkins (21) vs. Marquette, 12/29/2010

Three-Pointers:

Made 5 3-pointers in a game – John Jenkins (5) at Missouri, 12/8/2010 Made 6 3-pointers in a game – John Jenkins (6) at Florida, 3/2/2010 Made 7 3-pointers in a game – Jermaine Beal (7) at Auburn, 1/31/2009 Made 8 3-pointers in a game – Shan Foster (8) vs. UMass, 1/5/2008 Made 9 3-pointers in a game – Shan Foster (9) vs. Mississippi State, 3/5/2008 Attempted 10 3-pointers in a game – John Jenkins (10) vs. Western Kentucky,

12/1/2010

Attempted 15 3-pointers in a game – John Jenkins (15) vs. Marquette, 12/29/2010

Free Throws:

Made 8 FT in a game – Jeffery Taylor (8) vs. MTSU, 12/21/2010 Made 9 FT in a game – Jeffery Taylor (9) vs. Davidson, 1/2/2011 Made 10 FT in a game – Festus Ezeli (10) vs. Belmont, 12/4/2010 Made 12 FT in a game – Jeffery Taylor (12) vs. Tennessee, 2/9/2010 Made 13 FT in a game – A.J. Ogilvy (13) vs. DePaul, 12/5/2009 Made 18 FT in a game – Matt Freije (18) vs. Indiana, 11/24/2003

Attempted 12 FT in a game – John Jenkins (12) vs. North Carolina, 11/21/2010 Attempted 14 FT in a game – Festus Ezeli (14) vs. Belmont, 12/4/2010 Attempted 15 FT in a game – A.J. Ogilvy (15) vs. DePaul, 12/5/09

Rebounds:

10 Rebounds in a game – Brad Tinsley (10), vs. Davidson (1/2/11) 15 Rebounds in a game – Dawid Przybyszewski (16) vs. Toledo, 11/19/2004 10+ Rebounds in Three Consecutive Games – Dan Langhi (10) vs. Notre Dame, 11/21/1998; (10) vs. Morehead State, 11/24/1998; (17) vs. Ohio State, 11/28/1998

Assists:

8 Assists – Brad Tinsley (8) vs. Marquette, 12/29/2010 9 Assists – Brad Tinsley (10) vs. Presbyterian, 11/12/2010

10 Assists – Brad Tinsley (10), vs. Presbyterian, 11/12/2010

11 Assists – Mario Moore (13) vs. Arkansas, 2/19/2005 12 Assists – Mario Moore (13) vs. Arkansas,

2/19/2005 13 Assists – Mario Moore (13) vs. Arkansas,

2/19/2005 14 Assists – Billy McCaffrey (14) vs. Ken-

tucky, 1/13/1993 5+ Assists in Four Consecutive Games - Jermaine Beal (6) vs. South Carolina, 1/9/2008; at Kentucky (5), 1/12/2008; at Tennessee (5), 1/17/2008; vs. LSU (9), 1/19/2008

8+ Assists in Two Consecutive Games-Atiba Prater (9) at Georgia, 2/2/2000; (9) vs. Boston College, 2/6/2000

Blocks:

4 Blocked Shots – Festus Ezeli (4), vs. Davidson, 1/2/2011 5 Blocked Shots – A.J. Ogilvy (5) vs. Auburn, 1/23/2010 6 Blocked Shots – Festus Ezeli (6) at Missouri, 12/8/2010 7 Blocked Shots – Will Perdue (7) vs. East Carolina, 12/28/1987

Steals:

4 Steals – Rod Odom (4) at Missouri (12/8/10) 5 Steals – Derrick Byars (5) vs. Florida,

2/17/2007

6 Steals – Dan Cage (6) vs. Furman, 11/28/2006 7 Steals - James Strong (8) vs. Morehead State, 11/24/1998 8 Steals – James Strong (8) vs. Morehead State, 11/24/1998

Minutes:

Played every minute – Jermaine Beal (40), vs. Alabama (2/5/2009) Played over 40 minutes – Jeffery Taylor (43) and John Jenkins (41) at Missouri, 12/8/2010

Fouls:

Technical Foul – Jeffery Taylor vs. Belmont, 12/4/2010 Fouled Out – Andre Walker vs. North Carolina, 11/21/2010 Two Players Fouled Out – Jeffery Taylor and Festus Ezeli vs.West Virginia, 11/19/2010 Three Players Fouled Out – Jeffery Taylor,

Festus Ezeli, A.J. Ogilvy, at South Carolina, 1/28/2009

Теам

Started the game with Opponent Technical Foul - Furman bench, 12/22/2008 Scored 95 or more points - 96 vs. Georgia, 2/25/2010 Scored 100 or more points - 102 vs. UPR-Mayaguez 12/19/2006 (W, 102-59) Scored 100 or more points (SEC game) -101 vs. Georgia 3/1/2000 (W, 101-89) Scored 110 or more points - 113 vs. Alabama A&M 12/30/1998 (W, 113-71) Scored 110 or more points (SEC game) -111 vs. Alabama 2/21/1972 (W, 111-91) Scored 120 or more points - 130 vs. Ole Miss 12/22/1970 (W, 130-112) Scored 120 or more points (SEC game) -130 vs. Ole Miss 12/22/1970 (W. 130-112) Scored 130 or more points - 130 vs. Ole Miss 12/22/1970 (W. 130-112) Scored Less than 50 points - 44 vs. Kentucky, 3/5/2003 (L, 44-106) Scored 20 or less points in half - 18 at Tennessee, 2/14/2009 Scored 90+ points in three consecutive games - 95 vs. Bradley, 11/24/2007 (W, 95-86); 91 vs. South Alabama, 11/29/2007 (W, 91-88); vs. Georgia Tech, 12/1/2007 (W, 92-79) Allowed 90 or more points - 94, Florida, 1/25/2009 (L, 69-94) Allowed 100 or more points - 106, Kentucky, 3/5/2003 (L, 44-106) Allowed Less than 50 points - 49, Nebraska, 11/18/2010 (W, 59-49) Allowed 40 or Less points - 40, Georgia, 1/14/2009 (W, 50-40) Shot 60% or better - .611 at South Carolina, 1/16/2010 (W, 89-79) Shot over 67% FG - .679 vs. TSU, 12/19/2009 (W, 84-71) Shot 50% or better - .518 vs. SE Louisiana12/18/2010 (W. 85-52) Shot lower than 30% - .275 vs. Cincinnati 11/23/2009 (1.67-58) Allowed 60% shooting - .612 at Florida,

THE LAST TIME....

2/21/2009 (L, 68-82) Scored 100 points in two consecutive games – 111 vs. North Alabama 12/20/1980 (W, 111-79) and 111 vs.

Memphis 12/23/1980 (W, 111-96) Scored 100 points in three consecutive

games – Never Scored 100 points in Consecutive SEC

games – 104 vs. LSU 2/19/1972 (W, 104-83) and 111 vs. Alabama 2/21/1972 (W, 111-91) Won game by 70 points or more – 71 vs. Union (Tenn.) (W, 95-24), 1911-12 Won game by 60 points or more – 71 vs. Union (Tenn.) (W, 95-24), 1911-12 Won game by 50 points or more – 51 vs. Army (W, 92-41) 11/14/1998

Game decided by one point – vs. Marquette, 12/29/2010 (W, 77-76)

Two consecutive games decided by one point – at South Carolina (L, 70-71) 1/7/1998 and Tennessee (W, 80-79) 1/10/1998 Three consecutive games decided by one

point – Never

Shot 90% or Better from Free Throw Line – 1.000 vs. Mississippi State (11-11) 3/5/2008 Shot less than 50% from Free Throw Line – .333 vs. Chaminade (1-of-3) 11/24/2009 Shot less than 20% from 3PT – .100 (2-of-20) vs. Kentucky, 2/20/2010

Attempted 30 FT – 34 (28-34) vs. Davidson (1/2/11)

Attempted 40 FT – 45 (35-45) vs. Belmont, 12/4/2010

Attempted five or less FT – 3 vs. Chaminade, 11/24/2009

Made 20 FT – 28 vs. Davidson, 1/2/2011 Made 30 FT – 35 vs. Belmont, 12/5/2010 Won an Overtime Game – vs. Georgia, 2/25/2010 (W, 96-94) Lost by 25 or More Points – vs. Florida, 1/25/2009 (L, 69-94)

Lost an Overtime Game - at Missouri, 12/8/2010 (L, 85-82) Played Two Overtimes – at Kentucky, 1/12/2008 (L, 79-73)

Played Three Overtimes – at Ole Miss 2/17/1982 (L, 51-48) Played Four Overtimes – at Ole Miss

2/17/1982 (L, 51-48) Played consecutive games that went to

overtime – vs. Mississippi State 3/5/2008 (W, 86-85) and at Alabama, 3/8/2008 (L, 78-73)

Had 20 Turnovers – 20 vs. Belmont, 12/4/2010

Had fewer than 10 Turnovers in two straight games – vs. Florida (7) 1/9/2010, at Alabama (8) 1/13/2010

Opponent - Individuals

Scoring:

Scored 25 points – Donald Sims (27) vs. Appalachian State, 11/27/2010 Scored 30 points – Casey Mitchell (31) vs. West Virginia, 11/19/2010 Scored 35 points – Devan Downey, (35) 1/16/2010 Scored 40 points – Morris Almond (44), Rice, 1/3/2007 Two Players Had 20 Points – Devan Downey (26) and Sam Muldrow (20) vs. South Carolina, 3/6/2010

Five Players Scored in Double Figures Jimmy Butler (15), Darius Johnson-Odom (14), Dwight Buycks (13), Chris Otule (12), Vander Blue (10) vs. Marquette, 12/29/2010 Six Players Scored in Double Figures – Bam Doyne (22), Dwayne Curtis (12), Todd Abernethy (11), Clarence Sanders (11), Polynice (10) and Williams (10), vs. Ole Miss, 1/27/2007 Four Players with 15 or more points – Erik

Daniels (20), Marquis Estill (17), Kelenna Azubuike (16) and Gerald Fitch (15) vs. Kentucky, 3/5/2003

Double-Doubles:

Double-Double – Tyler Zeller (20 points, 11 rebounds) vs. N. Carolina, 11/21/2010 Triple-Double – Jamont Gordon (15 points, 12 rebounds and 10 assists) vs. Mississispi State, 2/21/2007 20-10 game – Tyler Zeller (20 points, 11 rebounds), vs. North Carolina, 11/21/2010 30-10 game – Morris Almond (44 points, 12 rebounds) at Rice, 1/3/2007

Double-Double in Points and Rebounds – Tyler Zeller (20 points, 10 rebounds) vs.

North Carolina, 11/21/2010 Double-Double in Points and Assists –

Nick Calathes (15 points, 10 assists) at Florida, 1/27/2008

Two players record double-doubles – Yancy Gates (16 points, 10 rebounds), Dion Dixon (12 points, 10 rebounds) vs. Cincinnati, 11/23/2009

Field Goals:

Made 10 FG in a game – Devan Downey (10) vs. South Carolina, 3/6/2010 Made 11 FG in a game – Omar Samhan (11) at St. Mary's, 11/20/2009 Made 12 FG in a game – Travis Leslie, (12) vs. Georgia, 3/12/2010 Made 13 FG in a game - Lester Hudson (13) vs. Tennessee-Martin, 12/29/2007

Attempted 15 FG in a game –Michael Dixon (15) at Missouri, 12/8/2010 Attempted 16 FG in a game – Travis Leslie (16) vs. Georgia, 2/25/2010 Attempted 17 FG in a game – Justin Patton (17) vs. Grambling (11/24/10) Attempted 18 FG in a game – David Huertas (18) vs. Ole Miss, 2/7/2009 Attempted 19 FG in a game –Marcus Denmon (19) at Missouri, 12/8/2010 Attempted 20 FG in a game – Travis Leslie (23) vs. Georgia, 3/12/2010 Attempted 25 FG in a game - Courtney Fortson (27) vs. Arkansas, 3/8/2009

Three-Pointers:

Made 5 3-pointers in a game – Chris Warren (5) at Ole Miss (2/18/2010) Made 6 3-pointers in a game – Casey Mitchell (6) vs. West Virginia, 11/19/2010 Made 7 3-pointers in a game – Chandler Parsons (7) vs. Florida, 1/25/2009 Made 8 3-pointers in a game – Josh Mayo (8) vs. Illinois-Chicago, 12/3/2008 Attempted 10 3-pointers in a game – Casey Mitchell (12) vs. West Virginia, 11/19/2010

Free Throws:

Made 8 FT in a game – Lucas Hargrove (8) vs. Auburn, 1/23/2010 Made 9 FT in a game – Travis Leslie (9), vs. Georgia, 3/12/2010 Made 10 FT in a game – Tasmin Mitchell (10) at LSU, 3/4/2009 Made 11 FT in a game – Iman Shumpert (11) at Georgia Tech, 12/6/2008 Made 17 FT in a game – Morris Almond (17) at Rice, 1/3/2007

Attempted 10 FT in a game – Jarvis Varnado (10) vs. Mississippi St., 3/13/2010 Attempted 13 FT in a game - DeMarcus Cousins (13) at Kentucky, 1/30/2010 Attempted 14 FT in a game - Brandon Moore (14) vs. Mercer, 12/21/2009 Attempted 15 FT in a game – Morris Almond (19) at Rice, 1/3/2007

Rebounds:

10 Rebounds in a game – Jae Crowder (11) vs. Marquette, 12/29/2010 15 Rebounds in a game – Wayne Chism (16) at Tennessee, 1/27/2010 18 Rebounds in a game – Daniel Northern (18) vs. Tennessee Tech, 12/20/2008 19 Rebounds in a game – Omar Samhan (19) at St. Mary's, 11/20/2009 20 Rebounds in a game – Roy Rogers (20) at Alabama, 1/3/1996

Assists

B Assists – Mike Washington (8) at Arkansas, 2/27/2010
9 Assists – John Wall (9) at Kentucky, 1/30/2010
10 Assists – Nick Calathes (10) at Florida, 1/27/2008
11 Assists – Taliek Brown (11) at Connecticut, 1/19/2001
12 Assists – G.G. Smith (12) vs. Georgia, 2/3/1999
Blocks:
4 Blocked Shots – Jeremy Evans (4), vs. Western Kentucky 12/11/2009
5 Blocked Shots – Wayne Chism (5) at Ten-

5 Biocked Snots – Wayne Chism (5) at Ten nessee, 1/27/2010 6 Biocked Shots – Jarvis Varnado (6) vs. Mississippi State, 3/13/2010 8 Biocked Shots – Jarvis Varnado (9) vs. Mississippi State, 2/3/2010

Steals:

4 Steals – Caden Dickerson (4) vs. Western Kentucky, 12/1/2010 5 Steals – Zaire Taylor (5) vs. Missouri, 12/2/2009 6 Steals – Devan Downey (6) at South Carolina, 1/16/2010 7 Steals – Aaron Lucas (7) at South Carolina, 1/19/2002 8 Steals – Steve Wojoechowski (8) at Duke, 11/22/1996

Two players with 3 steals - Devan Downey

(6), Lakeem Jackson (4), at USC, 1/16/2010

Minutes:

Played every minute – Jodie Meeks (40) vs. Kentucky, 2/17/2009 Played over 40 minutes – Ricky McPhee (41) vs. Georgia, 2/25/2010

Fouls:

Technical Foul – Lakeem Jackson vs. South Carolina, 3/6/2010 Fouled Out - Jake Cohen vs. Davidson, 1/2/2011 Three Players Fouled Out – Garrett Green, Storm Warren, Dennis Harris vs. LSU, 2/13/2010

OPPONENT - **T**EAM

Scored 90 or more points at Memorial Gym – 94 vs. Georgia, 2/25/2010 (VU 96, UGA 94 (OT) Scored 100 or more points - 106 at Kentucky 3/5/2003 (L, 44-106) Scored 110 or more points - 120 vs. Kentucky 2/7/1996 (L, 81-120) Scored 120 or more points - 120 vs. Kentucky 2/7/1996 (L, 81-120) Scored 130 or more points - Never Scored Less than 50 points - 49 vs. Nebraska, 11/18/2010 (W, 59-49) Scored Less than 40 points - 40 vs. Georgia 1/14/2009 (W, 50-40) Shot 50% or Better - .561 vs. Marguette, 12/29/2010, (VU 77, Marquette 76) Shot 60% or Better - .612 at Florida (UF 82, VU 68), 2/21/2009 Shot 60% or Better from 3PT - .600 (15-25) vs. Florida, 1/25/2009 (L, 69-94) Shot less than 30% FG- .. 293 (22-of-75), vs. Davidson, 1/2/2011 (VU 80, Davidson 52) Shot less than 15% from 3PT-.154 (2-13), at Florida, 3/2/2010 (VU 64, UF 60) Held Opponent Without a 3-Pointer - vs. Nebraska, 11/18/10 (W, 59-49) Shot 90% or Better from Free Throw Line -1.000 vs Presbyterian (7-7), 11/12/2010 Shot less than 50% from Free Throw Line -.450 at Arkansas, 2/27/2010 Attempted 30 FT - 39 vs. West Virginia, 11/19/2010 Attempted 40 FT - 42 at Mississippi State, 2/12/2007 Attempted 45 or More FT - 49 at South Carolina, 1/28/2009 Attempted five or less FT - 5 vs. Davidson, 1/2/2011 Made 20 FT - 26 at West Virginia, 11/19/2010 Made 30 FT - 32 at South Carolina, 1/28/2009 Made 0 FT - Georgia, 1/14/2009 Made 12 3PT - 12 at Kentucky, 1/30/2010 Made 15 3PT - 15 vs. Florida, 1/25/2009 Attempted 30 or more 3PT - 34 vs. Mississippi State, 2/3/2010 Had 20 Turnovers - 26 vs. North Carolina, 11/21/2010

YER INFORMATION



JOE DUFFY

Senior, Forward 6' 8" 225 lbs. Charlotte, N.C. Charlotte Catholic, Philips Exeter (N.H.)

GENERAL \star Joined the team at the start of the 2007-08 season as a walkon... Has been on scholarship for the last two seasons and is on scholarship this year...Made the 2009 and 2010 SEC Honor Roll for his work in the classroom.

2010-11 (SENIOR) ★ Scored a career high nine points in four minutes against Grambling (11/24) ... Recorded an assist in win against SE Louisiana (12/18) ... Grabbed five rebounds in win over MTSU (12/21) ... Tied a season high with five rebounds against Davidson (1/2).

HIGH SCHOOL * Attended the Exeter, N.H., school in 2006-07 and averaged 15 points and nine rebounds per game...Averaged 21 points and ten rebounds per game for Charlotte Catholic High School in 2006 and was named the 2006 Queen City Conference Player of the Year...Was also a first-team all-conference selection in 2005.

PERSONAL ★ Joseph Patrick Duffy...Born March 4, 1988...Son of Thomas and Anne Duffy...His father played basketball at the University of Dayton...His cousin Roger Duffy played center for the New York Jets and Pittsburgh Steelers...Majoring in Economics...Advice to youngsters: "Never throw away your dreams. If you work hard enough, you can achieve anything."

JOE DUFFY 2010-11 GBG

201	0-11 (Senior)											
	Opponent	М	FG-A	3P-A	FT-A	Reb	PF	Α	Т	В	S	PTS
N12	Presbyterian	2	1-1	1-1	0-0	1	0	0	0	0	0	3
N18	Nebraska					d not pl						
N19	West Virginia					d not pl						
N21	North Carolina				Di	d not pl	ay					
N24	Grambling State	4	3-3	1-1	2-4	0	0	0	0 0 0	0	0	9 2 4
N27	Appalachian State	1	1-1	0-0	0-0	1	0	0	0	0	0	2
D1	Western Kentucky	2	1-1	0-0	2-3	0	0	0	0	0	0	4
D4	Belmont					d not p						
D8	Missouri					d not pl						
D18	SE Louisiana	6	0-0	0-0	0-0	0	4	1	1	0	0	0 2
D21	MTSU	16	0-1	0-0	2-2	5	3	2	1	0	0	2
D29	Marquette					d not pl						-
J2	Davidson	15	2-4	1-1	0-0	5	0	0	0	0	0	5
J8	South Carolina											
J12	Georgia											
J15	Tennessee											
J19	Ole Miss											
J22	Saint Mary's											
J27	Mississippi State											
J29 F1	Arkansas											
	Florida											
F5 F10	South Carolina Alabama											
F10 F12	Kentuckv											
F12 F16												
F10 F19	Georgia Auburn											
F22	Tennessee											
F26	LSU											
M1	Kentucky											
M5	Florida											
UVID	LIULIUA											

Duffy's	Overa	all St	tatisti	cs at	: Van	derb	oilt																		
Year	GP	GS	Min	Avg	FG	FGA	Pct	3FG 3	FGA	Pct	FT	FTA	Pct	Off	Def	Tot	Avg	PF	FO	Ast	Т0	Blk	Stl	Pts	Avg
2007-08	11	0	19	1.7	4	6	.667	0	1	.000	2	2	1.000	1	1	2	0.2	2	0	0	0	0	1	10	0.9
2008-09	19	0	126	6.6	8	20	.400	0	0	.000	3	4	.750	8	14	22	1.2	18	0	7	8	1	1	19	1.0
2009-10	8	0	21	2.6	0	6	.000	0	1	.000	2	2	1.000	0	3	3	0.4	1	0	1	1	0	2	2	0.3
2010-11	7	0	46	6.6	8	11	.727	3	3	1.000	6	9	.667	4	8	12	1.7	7	0	3	2	0	0	25	3.6
TOTAL	45	0	212	4.7	20	43	.465	3	5	.600	13	17	.765	13	26	39	0.9	28	0	11	11	1	4	56	1.2
Duffy's	SEC S	Stati	istics	at Va	ande	rbilt																			
Year	GP	GS	Min	Avg	FG	FGA	Pct.	3pt 3	3ptA	Pct	FT	FTA	Pct	Off	Def	Tot	Avg	PF	FO	Ast	TO	Blk	Stl	Pts	Avg
2007-08	3	0	3	1.0	1	2	.500	0	1	.000	0	0	.000	0	0	0	0.0	0	0	0	0	0	0	2	0.7
2008-09	6	0	18	3.0	1	3	.333	0	0	.000	0	0	.000	1	2	3	0.5	4	0	1	1	1	0	2	0.3
2009-10	2	0	2	1.0	0	1	.000	0	0	.000	0	0	.000	0	0	0	0.0	0	0	0	0	0	0	0	0.0
TOTAL	11	0	23	2.1	2	6	.333	0	1	.000	0	0	.000	1	2	3	0.3	4	0	1	1	1	0	4	0.4

AYER INFORMAT **ON**



FESTUS EZELI

RS-Junior, Center 6'11" 255 lbs. Benin City, Nigeria Igbinedion Educ. Center/ Jesuit HS (Calif.)

GENERAL ★ Nigeria native who was a late signee for Vanderbilt in the summer of 2007... Redshirted in 2007-08... Added bulk to his frame during his redshirt season and dramatically improved his feel for the game during practice... Named Most Improved Player by Vanderbilt players at the endof-the-year banquet in 2008... Changed his number from one to three for his redshirt freshman season...Expected to fill in for the departed A.J. Ogilvy in the starting role at center.

2010-11 (RS JUNIOR) * Scored 14 points on 7-for-8 shooting in the season opener against Presbyterian (11/12/10) ... Grabbed a career-high 11 rebounds against West Virginia (11/19/10)... Scored a career-high 15 points and pulled down nine rebounds in with over No. 8 North Carolina (11/21/10) ... Registered first career double-double with 11 points and 13 rebounds against Grambling (11/24) ... Recorded second career double-double against Belmont with 24 points and 10 rebounds (12/4).

PERSONAL * Ifeanyi Festus Ezeli-Ndelue... Born October 21, 1989...Son of Festus, Sr., and Patricia... Has three brothers, Ik, Chucky, and Kenny, and one sister, Oby... Majoring in Biology... Graduated from Igbinedion Secondary School in Nigeria at the age of 14...Moved to the United States in 2004... Advice to youngsters: "Enjoy being young" ... Chose Vanderbilt over Florida, Connecticut, West Virginia, Minnesota, Pacific, UC-Santa Barbara, Nevada, Reno, Creighton, South Florida, and UNLV.

FESTUS EZELI 2010-11 GBG

2010-11 (Redshirt Junior)

201	0 11 11000011110000											
Date	Opponent	М	FG-A	3P-A	FT-A	Reb	PF	Α	Т	В	S	PTS
N12	Presbyterian	21	7-8	0-0	0-0	6	3	0	1	3	0	14
N18	Nebraska	13	0-4	0-0	2-2	5	4	0	2	0	0	2
N19	West Virginia	20	2-4	0-0	4-9	11	5	0	1	2	1	8
N21	North Carolina	25	5-7	0-0	5-7	9	4	1	2	1	1	15
N24	Grambling State	21	2-6	0-0	7-10	13	3	1	4	1	0	11
N27	Appalachian State	25	8-12	0-0	2-4	5	4	0	1	2	0	18
D1	Western Kentucky	20	7-7	0-0	0-1	3	2	0	0	3	0	14
D4	Belmont	25	7-9	0-0	10-14	10	3	0	1	3	4	24
D8	Missouri	33	6-7	0-0	4-10	9	4	0	3	6	1	16
D18	SE Louisiana	20	3-5	0-0	2-4	7	2	0	2	2	1	8
D21	MTSU	16	5-8	0-0	5-12	3	2	0	0	1	1	15
D29	Marguette	20	5-7	0-0	2-2	4	4	0	0	3	1	12
J2	Davidson	16	3-10	0-0	6-7	2	2	0	1	4	0	12
J8	South Carolina											

J12 Georgia

Tennessee Ole Miss Saint Mary's Mississippi State

J15 J19 J22 J27 J29 F1 F5 F10

Arkansas Florida South Carolina Alabama

- Kentucky Georgia Auburn

F12 F16 F19 F22 F26 M1 M5 Tennessee LSU Kentucky Florida

Ezeli's (Dveral	l Sta	atistic	s at	Vano	derbi	lt																		
Year	GP	GS	Min	Avg	FG	FGA	Pct	3FG 3	BFGA	Pct	FT	FTA	Pct	Off	Def	Tot	Avg	PF	FO	Ast	TO	Blk	Stl	Pts	Avg
2008-09	29	6	360	12.4	41	75	.547	0	0	.000	28	55	.509	28	46	74	2.6	58	1	1	43	22	4	110	3.8
2009-10	32	5	406	12.7	49	90	.544	0	0	.000	22	59	.373	30	72	102	3.2	70	3	3	34	43	6	120	3.8
2010-11	13	13	275	21.2	60	94	.638	0	0	.000	49	82	.598	37	50	87	6.7	42	1	2	18	31	10	169	13.0
TOTAL	74	24	1041	14.1	150	259	.579	0	0	.000	99	196	.505	95	168	263	3.6	170	5	6	95	96	20	399	5.4
Ezeli's S	SEC S	tatis	tics a	at Va	nder	bilt																			
Year	GP	GS	Min	Avg	FG	FGA	Pct.	3pt	3ptA	Pct	FT	FTA	Pct	Off	Def	Tot	Avg	PF	FO	Ast	TO	Blk	Stl	Pts	Avg
2008-09	16	3	194	12.1	20	32	.625	0	0	.000	12	29	.414	15	23	38	2.4	31	1	0	22	7	3	52	3.3
2009-10	16	0	186	11.6	15	29	.517	0	0	.000	11	25	.440	13	32	45	2.8	38	2	1	11	16	4	41	2.6
TOTAL	32	3	380	11.9	35	61	.574	0	0	.000	23	54	.426	28	55	83	2.6	69	3	1	33	23	7	93	2.9

AYER INFORMATION



KYLE FULLER

Freshman, Guard 6'1" 220 lbs. Moreno Valley, Calif. Rancho Verde HS

GENERAL ★ Freshman point guard who will back up Brad Tinsley at the point guard position...Third player from California on Vanderbilt roster (Darshawn McClellan, Festus Ezeli).

2010-11 (FRESHMAN) * Scored six points in season opener against Presbyterian (11/12/10) ... Handed out two assists against West Virginia (11/19) ... Recorded two steals in win over No. 8 North Carolina (11/21) ... Dished out career-high three assists vs. Grambling (11/24) ... Recorded first career three-pointer and also handed out three assits in win over Western Kentucky (12/1) ... Set a new career-high with five assists in win over Davidson (1/2).

HIGH SCHOOL ★Averaged 27.6 points, eight assists, six rebounds, and four steals per game as a point guard at Rancho Verde High School...Winningest player in Rancho Verde history, was a four-year captain, and a three-year starter...Third all-time leading scorer at Rancho Verde...Won Inland Valley Conference title four times...Named first team All-C.I.F. Division IAA selection and the MVP of the Inland Valley Conference in 2010...Posted a 3.4 GPA at Rancho Verde...Played alongside Michael Snaer, who plays basketball at Florida State.

PERSONAL ★ Kyle Alejandro Fuller, Jr.... Born Jan. 27, 1992... Son of Kyle Sr. and Olga Coronado Fuller... Has a brother, Khalil (14)... Plans to major in Psychology... Nickname is Boo-Bop... Chose the Commodores over UCLA, USC, Cal, and Marquette...Advice to youngsters: "It doesn't matter how high

KYLE FULLER 2010-11 GBG

								-				
201	0-11 (Freshman)											
		М	FG-A	3P-A	FT-A	Reb	PF	Α	Т	В	S	PTS
N12	Presbyterian	17	3-6	0-1	0-0	2	0	2	2	1	1	6
N18	Nebraska	10	0-2	0-1	0-0	1	1	0	1	0	0	0
N19	West Virginia	12	1-3	0-1	0-0	0	3	2	0	0	1	2
N21	North Carolina	12	1-3	0-1	0-0	0	0	0	2	0	2	2
N24	Grambling State	16	1-4	0-1	0-0	1	2	3	0	0	0	2
N27	Appalachian State	10	1-2	0-1	0-0	0	2	3 2 3	3 3	0	0	2 2 2 3
D1	Western Kentucky	19	1-3	1-3	0-0	1	2	3	3	0	0	3
D4	Belmont	15	0-2	0-1	0-0	2	2	2	1	0	0	0
D8	Missouri	15	0-2	0-1	1-2	1	2	2 3	0	0	1	1
D18	SE Louisiana	19	1-2	1-2	0-0	2	1		2 2	0	0	3
D21	MTSU	18	0-3	0-2	0-0	4	3	0		0	0	0
D29	Marquette	13	0-2	0-1	1-2	0	0	1	1	0	0	1
J2	Davidson	21	3-4	0-0	0-0	3	2	5	3	0	1	6
J8	South Carolina											
J12	Georgia											
J15	Tennessee											
J19	Ole Miss											
J22	Saint Mary's											
J27	Mississippi State											
J29	Arkansas											
F1	Florida											
F5	South Carolina											
F10	Alabama											

Kentucky Georgia Auburn

F12 F16 F19 F22 F26 M1 M5

Tennessee LSU Kentucky

Florida

Fuller's	Overa	all St	atisti	cs at	Var	Iderb	oilt																		
Year	GP	GS	Min	Avg	FG	FGA	Pct	3FG	3FGA	Pct	FT	FTA	Pct	Off	Def	Tot	Avg	PF	FO	Ast	TO	Blk	Stl	Pts	Avg
2010-11	13	0	197	15.2	12	38	.316	2	16	.125	2	4	.500	3	14	17	1.3	20	0	25	20	1	6	28	2.2
TOTAL	13	0	197	15.2	12	38	.316	2	16	.125	2	4	.500	3	14	17	1.3	20	0	25	20	1	6	28	2.2
Fuller's	SEC	Stati	stics	at Va	ande	rhilt																			
Year		GS		Avg			Dat	2nt	2ntA	Pct	ст	ETA	Pct	0#	Def	Tot	Avg	PF	FO	Ast	то	Blk	C+I	Dte	Avg
	UF	<u>uə</u>		Avy	гч	FUA	FCI.	əpi	эртя	FUL	<u> </u>	ГІА	FUL	UII	Dei	101	Avy	ГГ	<u>ru</u>	ASI	10	DIK	้อแ	ris	Avy
2010-11																									
TOTAL																									

AYER INFORMAT



LANCE GOULBOURNE

Junior, Forward 6' 8" 225 lbs. Brooklyn, N.Y. The Hun School (N.J)

GENERAL ★ Very skilled wing player with great athletic ability and explosiveness... Was a consensus Top 100 recruit in 2008... Also was a standout tennis player in high school, with a serve that topped out at 130 mph.

2010-11 (JUNIOR) ★ Grabbed eight rebounds and scored nine points in win over No. 8 North Carolina (11/21/10)...Had career-best 12 rebounds vs. Grambling (11/24) ... Handed out a career-high five assists against Missouri (12/8) ... Set a career-high in blocks with three agaisnt Davidson (1/2).

PERSONAL * Lance Avery Goulbourne... Born April 6, 1989 in New York, N.Y. ... Son of Laverne and Mary Goulbourne... Has a brother, Laverne, Jr. (28)... Majoring in Human and Organizational Development... Brother played basketball at the University of Bridgeport... Nickname is LG... Chose Vanderbilt over Rutgers, Notre Dame, Marquette, and Virginia... Advice to youngsters: "Hard work beats talent when talent fails to work hard."

LANCE GOULBOURNE 2010-11 GBG

201	0-11 (Junior)											
Date		М	FG-A	3P-A	FT-A	Reb	PF	Α	Т	В	S	PTS
N12	Presbyterian	18	2-4	1-2	0-0	7	2	0	0	0	0	5 5 3
N18	Nebraska	14	1-2	0-1	3-4	1	2	0	1	0	1	5
N19	West Virginia	29	0-3	0-1	3-4	7	1	1	1	2	1	
N21	North Carolina	20	3-4	1-1	2-2	8	3	1	2	0	0	9 6
N24	Grambling State	21	2-6	1-1	1-2	12	1	0	2	2	0	6
N27	Appalachian State	23	7-11	0-1	3-3	8	2	1	1	2	0	17
D1	Western Kentucky	19	1-1	0-0	1-2	3	1	1	2	0	3	3
D4	Belmont	24	3-5	1-2	8-9	6	3	2 5	4	0	0	15
D8	Missouri	31	4-7	1-3	2-2	7	2	5	2	1	0	11
D18	SE Louisiana	29	4-9	1-3	4-8	8	0	1	1	1	2	13
D21	MTSU					Di	d not pl	lay				
D29	Marquette					Di	d not p	lay				
J2	Davidson	27	1-5	1-2	4-4	5	1	1	1	3	2	7
J8	South Carolina											
J12	Georgia											
J15	Tennessee											
J19	Ole Miss											
J22	Saint Mary's											
J27	Mississippi State											
J29	Arkansas											
F1	Florida											

Ole Miss Ule Miss Saint Mary's Mississippi State Arkansas Florida South Carolina Alabama Kontucky

F5 F10 F12 F16 F19 F22 F26 M1 M5 Alabama Kentucky Georgia Auburn Tennessee LSU

Kentucky Florida

Goulbou	rne's	Ove	erall S	Statis	tics	at Va	ander	bilt																	
Year	GP	GS	Min	Avg	FG	FGA	Pct	3FG	3FGA	Pct	FT	FTA	Pct	Off	Def	Tot	Avg	PF	FO	Ast	TO	Blk	Stl	Pts	Avg
2008-09	23	0	325	14.1	42	89	.472	11	31	.355	22	31	.710	21	54	75	3.3	25	0	7	25	12	10	117	5.1
2009-10	31	0	398	12.8	29	74	.392	10	36	.278	34	50	.680	17	47	64	2.1	46	0	16	29	17	5	102	3.3
2010-11	11	3	255	23.2	28	57	.491	7	17	.412	31	40	.775	20	52	72	6.5	18	0	13	19	11	9	94	8.5
TOTAL	65	3	978	15.0	99	220	.450	28	84	.333	87	121	.719	58	153	211	3.2	89	0	36	73	40	24	313	4.8
Goulbou	rne's	SEC	C Sta	tistic	s at	Vanc	lerbil	t																	
Year	GP	GS	Min	Avg	FG	FGA	Pct.	3pt	3ptA	Pct	FT	FTA	Pct	Off	Def	Tot	Avg	PF	FO	Ast	TO	Blk	Stl	Pts	Avg
2008-09	16	0	221	13.8	27	60	.450	8	23	.348	11	18	.611	13	27	40	2.5	23	0	6	17	8	6	73	4.6
2009-10	14	0	192	13.7	16	45	.356	6	24	.250	15	21	.714	10	16	26	1.9	23	0	4	9	8	2	53	3.8
TOTAL	30	0	413	13.8	43	105	.410	14	47	.298	26	39	.667	23	43	66	2.2	46	0	10	26	16	8	126	4.2

AYER INFORMAT



JOSH HENDERSON

Freshman, Center 6'11" 220 lbs. Roanoke, Va. Cave Spring HS

GENERAL ★ Signed in the spring of 2010 with the Commodores...6'11 center chose Vanderbilt over Virginia, Wake Forest, Davidson, Cincinnati, Maryland, and Penn State.

2010-11 (FRESHMAN) 🖈

HIGH SCHOOL * Averaged 20 points, 11 rebounds, four blocks, and four steals per game in his senior season at Cave Spring...His Knights' team won two district titles, two region titles, and two state titles, and captured the Holiday Hoopla tournament in 2010...Named the team's MVP for three years, and was the district, region, and state player of the year for two consecutive years..Was the Timesland Player of the Year...Named All-Roanoke Metro in 2009, and was the 2010 Associated Press Player of the Year...Set school record in career rebounds and blocks, and is second all-time in scoring... Member of the A-B Honor Roll.

PERSONAL 🖈 Joshua Henderson... Jan. 28, 1992... Son of David and Carol Henderson... Has one brother, Matthew (24), and one sister, Rebecca (22)... Undecided on major... Advice to youngsters: "Find something you're good at and work your hardest to be the best you can, but have fun along the way."

JOSH HENDERSON 2010-11 GBG

2010-11 (Freshman)

M FG-A 3P-A FT-A Reb PF A Did not play T B S PTS

 Date
 Opponent

 N12
 Presbyterian

 N18
 Nebraska

 N19
 West Virginia

 N21
 North Carolina

 N24
 Carolina
 Did not play Did not play Did not play Grambling State Appalachian State Western Kentucky Did not play Did not play Did not play Did not play Belmont Did not play Missouri SE Louisiana MTSU Did not play Did not play Did not play Did not play Marquette Davidson South Carolina Did not play Did not play Georgia Tennessee Ole Miss Saint Mary's Mississippi State Arkansas Florida South Carolina

N18 N19 N21 N24 N27 D1 D4 D8 D18 D29 J2 J8 J12 J15 J19 J22 J27 J29 F1 F5 F10 Alabama Kentucky Georgia

F12 F16 F19 F22 F26 M1 M5 Auburn

Tennessee LSU Kentucky Florida

Henderson's Overall Statistics at Vanderbilt Year GP GS Min Avg FG FGA Pct. 3pt 3ptA Pct FT FTA Pct Off Def Tot Avg PF FO Ast TO Blk Stl Pts Avg 2010-11 TOTAL Henderson's SEC Statistics at Vanderbilt GP GS Min Avg FG FGA Pct. 3pt 3ptA Pct FT FTA Pct Off Def Tot Avg PF FO Ast TO Blk Stl Pts Avg Year 2010-11 TOTAL

AYER INFORMAT ION



JOHN JENKINS

Sophomore, Guard 6'4" 215 lbs. Hendersonville, Tenn. Station Camp HS

GENERAL ★ Named to the SEC All-Freshman team and was named the Sixth Man of the Year by the league's coaches in 2009-10...Averaged 11.0 points per game, and shot 48.3% (72-149) from three in his freshman season...Expected to start at the two guard position in 2010-11.

2010-11 (SOPHOMORE) ***** Scored a career-high 27 points on 6-for-19 shooting, including 5-for-11 from beyond the arc and 10-for-10 from the free throw line against West Virginia (11/19/10)...Tallied 21 points vs. Grambling (11/24) ... Scored 21 points for the third consecutive game against Western Kentucky (12/1) ... Played a career-high 41 minutes in overtime game against Missouri (12/8).

PERSONAL * John Logan Jenkins III... Born March 6, 1991... Son of John Jenkins Jr. and Melodye Jenkins... Has a sister, Adrianne (13)... Undecided in major... Nickname is Johnny J... Advice to youngsters: "Stay humble, holy, and hungry."

JOHN JENKINS 2010-11 GBG

2010-11 (Sophomore)

201	0 11 (00001011010	/										
Date	Opponent	Μ	FG-A	3P-A	FT-A	Reb	PF	Α	Т	В	S	PTS
N12	Presbyterian	25	4-14	0-6	2-2	0	0	0	0	0	1	10
N18	Nebraska	35	8-13	1-5	5-6	2	0	1	1	1	1	22
N19	West Virginia	33	6-19	5-11	10-10	5	1	0	3	0	1	27
N21	North Carolina	37	2-10	2-7	10-12	2	2	0	2	0	0	16
N24	Grambling State	28	7-16	4-9	4-4	4	1	0	2	0	0	21
N27	Appalachian State	34	8-11	5-8	0-0	1	1	0	3	1	0	21
D1	Western Kentucky	29	7-13	5-10	2-2	5	1	1	3	0	0	21
D4	Belmont	34	1-7	0-2	8-9	3	1	2	1	0	1	10
D8	Missouri	41	7-14	5-10	4-4	3	4	0	1	0	0	23
D18	SE Louisiana	28	4-10	4-8	0-0	1	0	0	0	0	0	12
D21	MTSU	32	5-9	3-5	3-6	3	2	1	1	2	3	16
D29	Marguette	34	4-21	2-15	3-3	2	2	0	1	0	0	13
J2	Davidson				Di	d not pla	ay					

- South Carolina
- Georgia Tennessee Ole Miss Saint Mary's Mississippi State

Arkansas Florida South Carolina

- Alabama
- Kentucky Georgia Auburn
- J8 J12 J15 J19 J22 J27 J29 F1 F5 F10 F12 F16 F19 F22 F26 M1 M5

Tennessee LSU Kentucky Florida

Jenkins'	Over	rall S	Statis	tics a	at Va	Inder	bilt																		
Year	GP	GS	Min	Avg	FG	FGA	Pct	3FG	3FGA	Pct	FT	FTA	Pct	Off	Def	Tot	Avg	PF	FO	Ast	TO	Blk	Stl	Pts	Avg
2009-10	31	7	716	23.1	110	234	.470	72	149	.483	48	60	.800	8	61	69	2.2	36	0	30	23	5	14	340	11.0
2010-11	12	12	390	32.5	63	157	.401	36	96	.375	51	58	.879	7	24	31	2.6	14	0	7	17	4	7	213	17.8
TOTAL	43	19	1106	25.7	173	391	.442	108	245	.441	99	118	.839	15	85	100	2.3	50	0	37	40	9	21	553	12.9
Jenkins'	SEC	Sta	tistic	s at V	Vand	erbil	t																		
Year	GP	GS	Min	Avg	FG	FGA	Pct.	3pt	3ptA	Pct	FT	FTA	Pct	Off	Def	Tot	Avg	PF	FO	Ast	TO	Blk	Stl	Pts	Avg
2009-10	14	3	332	23.7	47	103	.456	30	66	.455	19	25	.760	1	25	26	1.9	12	0	9	7	5	9	143	10.2
TOTAL	14	3	332	23.7	47	103	.456	30	66	.455	19	25	.760	1	25	26	1.9	12	0	9	7	5	9	143	10.2

PLAYER INFORMATION



CHRIS MERIWETHER

Senior, Guard 6'0" 180 lbs. Nashville, Tenn. Father Ryan HS

GENERAL ★ Nashville native who made the team as a walk-on during tryouts in October of 2008. He graduated with an undergraduate degree in political science in May, but has one year of eligibility remaining...Currently enrolled in Vanderbilt's Owen School of Business.

2010-11 (SENIOR) \star Logged three minutes and had two assists vs. Grambling (11/24).

PERSONAL ★ Christopher Julius Meriwether... Born Aug. 2, 1988... Son of Chuck and Curline Meriwether... Has a brother, Jeremy (22)... Earned a degree in political science in May of 2010... Nickname Bullet or Flash... Advice to youngsters: "With hard work and a positive attitude, anything is possible."

CHRIS MERIWETHER 2010-11 GBG

2010-11 (Senior)

Date	Opponent	Μ	FG-A	3P-A	FT-A	Reb	PF	Α	Т	В	S	PTS
N12	Presbyterian	2	0-1	0-1	0-0	0	0	1	0	0	0	2
N24	Grambling	3	0-0	0-0	0-0	0	0	2	0	0	0	0
N27	Appalachian State	1	0-1	0-0	0-0	0	0	0	0	0	0	0
D1	Western Kentucky	2	0-1	0-0	0-0	1	0	0	1	0	0	0
D21	MTSU	2	0-0	0-0	0-0	0	0	0	0	0	0	0
J2	Davidson	4	0-1	0-0	0-0	1	0	0	0	0	0	0



AARON NOLL

Junior, Forward 6'7" 220 lbs. Fort Mitchell, Ky.. Covington Catholic HS

GENERAL \star Made the team as a walk on during tryouts in October of 2008.

2010-11 (JUNIOR) ★Had two rebounds in three minutes vs. Grambling (11/24).

PERSONAL ★ Aaron Robert Noll... Born Oct. 30, 1989... Son of Bob and Rhonda Noll... Has two brothers, Andrew (22) and Danny (20), and one sister, Krista (17)... Majoring in biology (Pre-Med)... Advice to youngsters: "Never let anyone tell you that you can't do something if you put your mind to it."

AARON NOLL 2010-11 GBG

201	0-11 (Junior)											
Date	Opponent	м	FG-A	3P-A	FT-A	Reb	PF	Α	Т	В	S	PTS
N12	Presbyterian	2	0-0	0-0	0-0	0	0	0	0	0	0	0
N24	Grambling	3	0-0	0-0	0-0	2	0	0	0	0	0	0
N27	Appalachian State	1	0-0	0-0	0-0	0	0	0	0	0	0	0
D1	Western Kentucky	2	0-0	0-0	0-0	0	0	0	0	0	0	0
	,											

Meriweth	ner's	Ove	erall S	Statis	tics	at Va	ander	bilt																	
Year	GP	GS	Min	Avg	FG	FGA	Pct	3FG 3	3FGA	Pct	FT	FTA	Pct	Off	Def	Tot	Avg	PF	FO	Ast	TO	Blk	Stl	Pts	Avg
2008-09	5	0	9	1.8	1	1	1.000	0	0	.000	0	0	.000	0	0	0	0.0	2	0	0	1	0	0	2	0.4
2009-10	8	0	20	2.5	1	5	.200	0	4	.000	0	0	.000	0	2	2	0.3	0	0	2	2	0	0	2	0.3
2010-11	6	0	14	2.3	0	4	.000	0	1	.000	0	0	.000	0	2	2	0.3	0	0	3	1	0	0	0	0.0
TOTAL	19	0	43	2.3	2	10	.200	0	5	.000	0	0	.000	0	4	4	0.2	2	0	5	4	0	0	4	0.2
Meriweth	ner's	SEC	C Sta	tistics	s at '	Vanc	lerbil	t																	
Year	GP	GS	Min	Avg	FG	FGA	Pct.	3pt	3ptA	Pct	FT	FTA	Pct	Off	Def	Tot	Avg	PF	FO	Ast	TO	Blk	Stl	Pts	Avg
2008-09	1	0	1	1.0	0	0	.000	0	0	.000	0	0	.000	0	0	0	0.0	0	0	0	0	0	0	0	0.0
2009-10	2	0	2	1.0	0	1	.000	0	1	.000	0	0	.000	0	0	0	0.0	0	0	0	0	0	0	0	0.0
TOTAL	3	0	3	1.0	0	1	.000	0	1	.000	0	0	.000	0	0	0	0.0	0	0	0	0	0	0	0	0.0

Noll's O	verall	Stat	tistics	s at V	/and	erbil	t																		
Year	GP	GS	Min	Avg	FG	FGA	Pct	3FG 3	FGA	Pct	FT	FTA	Pct	Off	Def	Tot	Avg	PF	FO	Ast	Т0	Blk	Stl	Pts	Avg
2008-09	3	0	4	1.3	1	1	1.000	0	0	.000	0	1	.000	0	1	1	0.3	0	0	0	0	0	0	2	0.7
2009-10	8	0	12	1.5	0	0	.000	0	0	.000	4	4	1.000	2	3	5	0.6	2	0	0	0	0	0	4	0.5
2010-11	4	0	8	2.0	0	0	.000	0	0	.000	0	0	.000	0	2	2	0.5	0	0	0	0	0	0	0	0.0
TOTAL	15	0	24	1.6	1	1	1.000	0	0	.000	4	5	.800	2	6	8	0.5	2	0	0	0	0	0	6	0.4
Noll's SI	EC St	atist	ics a	t Van	Iderk	oilt																			
Year	GP	GS	Min	Avg	FG	FGA	Pct.	3pt 3	ptA	Pct	FT	FTA	Pct	Off	Def	Tot	Avg	PF	FO	Ast	TO	Blk	Stl	Pts	Avg
2009-10	2	0	2	1.0	0	0	.000	0	0	.000	2	2	1.000	0	1	1	0.5	1	0	0	0	0	0	2	1.0
TOTAL	2	0	2	1.0	0	0	.000	0	0	.000	2	2	1.000	0	1	1	0.5	1	0	0	0	0	0	2	1.0

PLAYER INFORMATION



ROD ODOM

Freshman, Forward 6'9" 220 lbs. Central Islip, N.Y. Middlesex School (Mass.)

GENERAL \star Power forward who is expecting to compete for time at the four spot...Signed with the Commodores in the early period in November of 2009.

2010-11 (FRESHMAN) ★ Scored a career-high 11 points on 5-for-9 shooting against West Virginia (11/19/10)...Grabbed career-best eight rebounds vs. Grambling (11/24) ... Equalled his career high with 11 points on 4-for-6 shooing and 3-for-3 from the free throw line against Western Kentucky (12/1) ... Recorded a career-high four steals and two blocks at Missouri (12/8).

HIGH SCHOOL ★ Four-year varsity letterwinner in basketball at Middlesex, and a one-year letterman in crew...Was a three-year starter in basketball, and averaged 25.6 points, 14.0 rebounds, 6.0 assists, and 3.1 blocks in his senior season...His Middlesex team made the New England Preparatory School Athletic Council (NEPSAC) semifinals twice...First-team All-Independent School League (ISL) player in his sophomore, junior, and senior seasons...2009 Preseason All-New England Defensive Player of the Year...2010 Gatorade Player of the Year finalist, McDonald's All-American nominee, and Academic All-American.

PERSONAL ★ Roderick Odom... Born Sept., 23, 1991... Son of Roderick Odom and Valerie Dickens... Has a brother, Brandon (14), and a sister, Ariona (12)... Undecided on major at Vanderbilt... Nickname is O... Chose the Commodores over Harvard, West Virginia, Arizona, UConn, Louisville, Boston

ROD ODOM 2010-11 GBG

				-								
201	0-11 (Freshman)											
	Opponent	М	FG-A	3P-A	FT-A	Reb	PF	Α	т	В	S	PTS
N12	Presbyterian	14	2-3	1-2	0-0	0	1	0	0	0	0	5
N18	Nebraska	7	0-2	0-2	0-0	3	3	0	0	0	0	0
N19	West Virginia	23	5-9	1-4	0-0	2	3	0	1	0	0	11
N21	North Carolina	9	1-2	1-1	0-0	1	2	0	0	0	0	3
N24	Grambling Stat	19	2-7	1-5	3-4	8	1	0	1	0	0	8
N27	Appalachian State	9	1-4	0-1	0-13	0	0	0	0	0	1	2
D1	Western Kentucky	17	4-6	3-3	0-0	6	2	1	2 5	0	0	11
D4	Belmont	17	2-3	2-2	0-0	0	3	0	5	0	1	6
D8	Missouri	14	2-3	2-3	0-1	1	1	1	0	2	4	6 7
D18	SE Louisiana	19	2-6	2-4	1-2	5	2	0	0	1	0	/
D21	MTSU	25	1-4	1-4	0-0	6	4	2	2	0	2	3
D29	Marquette	10	0-0	0-0	0-0	0	2	1	0	0	0	0
J2	Davidson	26	0-4	0-4	0-0	5	0	0	0	0	0	0
J8	South Carolina											
J12	Georgia											
J15	Tennessee											
J19	Ole Miss											
J22 J27	Saint Mary's Mississippi State											
J27 J29	Mississippi State Arkansas											
F1	Florida											
F5	South Carolina											
F10	Alabama											
F12	Kentucky											
F16	Georgia											
F19	Auburn											
F22	Tennessee											
F26	LSU											

M1 Kentucky M5 Florida

Year GP G																								
	<u>as i</u>	Min	Avg	FG	FGA	Pct	3FG 3	3FGA	Pct	FT	FTA	Pct	Off	Def	Tot	Avg	PF	FO	Ast	то	Blk	Stl	Pts	Avg
2010-11 13	3	209	16.1	22	53	.415	14	35	.400	4	8	.500	15	25	40	3.1	24	0	5	11	3	8	62	4.8
TOTAL 13	3	209	16.1	22	53	.415	14	35	.400	4	8	.500	15	25	40	3.1	24	0	5	11	3	8	62	4.8
Odom's SEC S <u>Year GP G</u> 2010-11 TOTAL		stics <u>Min</u>					<u>3pt</u>	<u>3ptA</u>	Pct	FT	FTA	Pct	Off	Def	<u>Tot</u>	Avg	PF	FO	Ast	<u>T0</u>	Bik	Stl	Pts	Avg

AYER INFORMATION



JAMES SIAKAM

Freshman, Forward 6'7" 210 lbs. Douala, Cameroon Brehm Prep (III.)

GENERAL \star Signed in the late period with the Commodores.

2010-11 (FRESHMAN) *

PERSONAL 🖈 James Bamba Siakam...Born May 23, 1992... Son of Tchamo and Victoire Siakam... Has three brothers, Boris, Christian, and Pascal and two sisters, Raissa and Vanessa... Undecided on major at Vanderbilt... Chose the Commodores over Southern Illinois, Marquette, Illinois, Florida, Virginia, and UCLA...Advice to youngsters: "Work hard for whatever you want because nothing is free. Stay humble, and above all, put God first in any of your endeavors."

JAMES SIAKAM 2010-11 GBG

201	0-11 (RS Sophom	ore)									
Date	Opponent		A 3P-A	FT-A	Reb	PF	Α	Т	В	S	PTS
N12	Presbyterian				d not pl						
N18	Nebraska				d not pl						
N19	West Virginia				d not pl						
N21	North Carolina				d not pl						
N24	Grambling State				d not pl						
N27	Appalachian State				d not pl						
D1	Western Kentucky				d not pl						
D4	Belmont				d not pl						
D8	Missouri				d not pl						
D18	SE Louisiana				d not pl						
D21	MTSU				d not pl						
D29	Marquette				d not pl						
J2	Davidson			Dic	d not pl	ay					
J8	South Carolina										
J12	Georgia										
J15	Tennessee										
J19	Ole Miss										
J22	Saint Mary's										
J27	Mississippi State										
J29	Arkansas Florida										
F1 F5											
-5 -10	South Carolina										
	Alabama										
12 16	Kentucky										
-10	Georgia Auburn										
22	Tennessee										
-22	LSU										
-20 M1	Kentucky										
M5	Florida										
viJ	LIOLIUA										

Siakam's Overall Statistics at Vanderbilt

			0			unuo	ione																		
Year	GP	GS	Min	Avg	FG	FGA	Pct.	3FG 3F	FGA	Pct	FT	FTA	Pct	Off	Def	Tot	Avg	PF	FO	Ast	то	Blk	Stl	Pts	Avq
2010-11																									_
TOTAL																									
Siakam's	s SEC	Sta	atistic	s at '	Vano	derbi	lt																		
2010-11				-				•	-								-								-
TOTAL																									
2010-11 TOTAL Smart's Overall Statistics at Vanderbilt																									
2010-11																									
<u>Year</u>	GP	GS	Min	Avg	FG	FGA	Pct					-		Off 1				PF						-	
<u>Year</u>	GP	GS	Min	Avg	FG	FGA	Pct					-		Off 1 0				PF 1 2						-	
<u>Year</u> 2009-10	GP	GS 0	Min 27	Avg 2.7	FG	FGA	Pct .000			.000	0	-	.000	1			0.6	1	0	4	0	0	2	0	0.0
<u>Year</u> 2009-10 2010-11	GP 10 7	GS 0 0	Min 27 38	Avg 2.7 5.4	FG	FGA 6 4	Pct .000 .250		5 4	.000 .250	0 0	-	.000 .000	1	5 7	6 7	0.6 1.0	1 2	0 0	4 4	0	0 0	2 0	0 3	0.0 0.4
<u>Year</u> 2009-10 2010-11 TOTAL	GP 10 7 17	GS 0 0 0	Min 27 38 65	Avg 2.7 5.4 3.8	FG 0 1 1	FGA 6 4 10	Pct .000 .250 .100		5 4	.000 .250	0 0	-	.000 .000	1	5 7	6 7	0.6 1.0	1 2	0 0	4 4	0	0 0	2 0	0 3	0.0 0.4
<u>Year</u> 2009-10 2010-11	GP 10 7 17	GS 0 0 0	Min 27 38 65	Avg 2.7 5.4 3.8	FG 0 1 1	FGA 6 4 10 erbilt	Pct .000 .250 .100	0 1 1	5 4 9	.000 .250	0 0	-	.000 .000	1	5 7	6 7	0.6 1.0 0.8	1 2	0 0	4 4 8	0	0 0	2 0	0 3 3	0.0 0.4 0.2
<u>Year</u> 2009-10 2010-11 TOTAL Smart's	GP 10 7 17 SEC	GS 0 0 0 Stat	Min 27 38 65 tistics	Avg 2.7 5.4 3.8	FG 0 1 1	FGA 6 4 10	Pct .000 .250 .100		5 4 9	.000 .250 .111	0 0 0	0 0 0	.000 .000 .000	1 0 1	5 7 12	6 7 13	0.6 1.0	1 2 3	0 0 0	4 4	0 0 0	0 0 0	2 0 2	0 3 3	0.0 0.4

JORDAN SMART



RS Sophomore, Guard 6' 6" 200 lbs. Lexington, Ky. Lexington Catholic HS

GENERAL * Has added 20 pounds to his frame heading into the 2010-11 season... Redshirted his freshman season.

2010-11 (RS SOPHOMORE) **★** Handed out three assists in just four minutes in season opener against Presbyterian (11/12/10) ... Scored first career points and pulled down a career-high two rebounds in win over SE Louisiana (12/18) ... Grabbed two rebounds in a career-high 16 minutes against Davidson (1/2).

PERSONAL * Jordan David Smart... Born Aug. 30, 1989 in Richmond, Va. ... Son of David and Jennifer Smart... Majoring in English... Nickname is Smeez or Smarty... Chose Vanderbilt over Princeton, Harvard and Centenary .. Advice to youngsters: "Respect your elders."

JORDAN SMART 2010-11 GBG

	т с		рте		20	10-1	1 (RS	Sop	homo	re)							
Α	<u>T</u> E	<u> </u>	PTS		Date	e Oppo	onent	P		M FG-A		FT-A		PF A	Ţ	В	S I
					N12 N18	Presb Nebra	iyterian aska			4 0-0	0-0	0-0 Did	0 not play	0 3	0	0	0
					N19	West	Virginia					Did	not play				
					N21 N24	Gram	n Carolina Ibling Stat	te		5 0-1	0-1	Did 0-0	not play	0 0	0	0	0
					N27	Appa	lachian S [.]	tate		1 0-1	0-1	0-0	0	0 0	0	0	0
					D1 D4	Belm	ern Kentu ont	јску		2 0-0	0-0	0-0 Did	0 not play	0 0	0	0	0
					D8	Misso	ouri			7 1 1	1 1	Did	not play		0	0	0
					D18 D21	SE LO MTSI	uisiana J			7 1-1 3 0-1	1-1 0-1	0-0 0-0		0 1 0 0	0 0	0 0	0 0
					D29 J2	Marq David			1	6 0-0	0-0	Did 0-0	not play 2	2 0	0	0	0
					J8	South	n Carolina	I		0 0-0	0-0	0-0	Z	2 0	U	U	U
					J12 J15	Georg Tenne											
					J19	Ole N	Aiss										
					J22 J27		Mary's issippi Sta	ato									
					J29	Arkar	isas	110									
					F1 F5	Florid	la 1 Carolina										
					F10	Alaba	ama										
					F12 F16	Kentu Georg											
					F19	Aubu											
					F22 F26	Tenne LSU	essee										
					M1	Kentu											
					M5	Florid	а										
		_			_			_	_			_				_	_
3FG	3FGA	Pct	FT	FTA	Pct	Off	Def	Tot	Avg	PF	FO	Ast	Т0	Blk	Stl	Pts	Avg
3pt	3ptA	Pct	FT	FTA	Pct	Off	Def	Tot	Avg	PF	FO	Ast	TO	Blk	Stl	Pts	Avg
						~"	- <i>i</i>				50				0.1	р.	
	3FGA	Pct	_FT	FTA	Pct	Off	Def	Tot	Avg	PF	<u>F0</u>	Ast	<u> </u>	Blk	Stl	<u>Pts</u>	Avg
0	5	.000	0	0	.000	1	5	6	0.6	1	0	4	0	0	2	0	0.0
1	4	.250	0	0	.000	0	7	7	1.0	2	0	4	0	0	0	3	0.4
1	9	.111	0	0	.000	1	12	13	0.8	3	0	8	0	0	2	3	0.2
3nt	_			ET A	D-4	Off	Def	Tet	A	БГ	50	A - 4	то	DU.	041	D .	A
	3ntA	PCT	- F.F.	FIA	PCT			101			FU	AST		RIK	- 511	214	AVC
0	3ptA 2	<u>Pct</u> .000	FT 0	FTA 0	<u>Pct</u> .000	011	1	<u>Tot</u>	Avg 0.3	0	_ FO 0	<u>Ast</u> 0	0	0	<u>Stl</u>	0	Avg 0.0

AYER INFORMATION



JEFFERY TAYLOR

Junior, Forward 6'7" 225 lbs. Norrkoping, Sweden Hobbs HS (N.M.)

GENERAL ***** Multifaceted, high scoring wing player who has added 25 pounds to his frame heading into the 2010-11 season...Named a second-team All-SEC player in 2009-10 after being named to the All-SEC Freshman team in 2008-09...Started in every game of his Vanderbilt career...Scored 438 points as a sophomore, which ranks eighth all-time on the Vanderbilt sophomore single-season list.

2010-11 (JUNIOR) * Scored a career-high 27 points on 11-for-12 shooting in season opener against Presbyterian (11/12/10) ... Scored 15 points and grabbed seven rebounds in win over No. 8 North Carolina (11/21/10) ... Played a career-high 43 minutes and recorded a double-double with 18 points and 10 rebounds in overtime game against Missouri (12/8) ... Became the 41st player in Vanderbilt history to score 1,000 career points after scoring 22 against Davidson (1/2).

PERSONAL * Jeffery Matthew Taylor... Born May 23, 1989 in Norrkoping, Sweden... Parents are Jeff and Pia Taylor... Taylor's father, Jeff, played at Hobbs High School and Texas Tech University before playing in the NBA for the Houston Rockets and Detroit Pistons... Majoring in Sociology... His father eventually played professionally in Sweden and still lives there today... Has two brothers, Margues (14) and Vincent (10), and three sisters, Michaela (22), Melanie (18), and Vanessa (8)... Chose Vanderbilt over UCLA, Texas, Arizona, Kentucky and Gonzaga... Advice to youngsters: "Work hard and you can achieve anything."

JEFFERY TAYLOR 2010-11 GBG

Date	0-11 (Junior) Opponent	м	FG-A	3P-A	FT-A	Reb	PF	Α	т	В	S	PTS
N12	Presbyterian	26	11-12	3-4	2-2	1	1	2	3	0	0	27
N18	Nebraska	34	3-7	2-2	6-12	4	2	3	1	1	1	14
N19	West Virginia	14	1-4	0-1	3-3	1	5	1	2	0	0	5
N21	North Carolina	34	6-13	2-5	1-2	7	1	3	5	2	0	15
N24	Grambling State	12	1-2	0-1	2-2	2	0	1	0	1	0	4
N27	Appalachian State	21	1-8	1-3	0-0	2	4	1	0	1	0	3
D1	Western Kentucky	28	4-13	1-4	4-4	6	2	3	5	0	0	13
D4	Belmont	37	5-11	1-2	5-7	8	2	2	4	0	2	16
D8	Missouri	43	9-16	0-4	0-2	10	3	4	6	1	0	18
D18	SE Louisiana	24	5-10	1-3	4-7	5	1	3	2	0	2	15
D21	MTSU	31	4-7	2-4	8-10	4	2	3 2	4	0	0	18
D29	Marguette	37	8-12	2-4	1-2	8	2 2	1	3	2	2	19
J2	Davidson	25	6-10	1-1	9-10	4	1	4	2	1	1	22
J8	South Carolina											
J12	Georgia											
J15	Tennessee											
J19	Ole Miss											
J22	Saint Mary's											
J27	Mississippi State											
J29	Arkansas											
F1	Florida											
F5	South Carolina											
F10	Alabama											

- Alabama
- Kentucky Georgia Auburn

Tennessee LSU

F12 F16 F19 F22 F26 M1 M5 Kentucky Florida

Taylor's	Overa	all S	tatist	ics a	t Var	nderk	oilt																		
Year	GP	GS	Min	Avg	FG	FGA	Pct	3FG 🗄	3FGA	Pct	FT	FTA	Pct	Off	Def	Tot	Avg	PF	FO	Ast	TO	Blk	Stl	Pts	Avg
2008-09	31	31	805	26.0	136	271	.502	9	41	.220	96	139	.691	82	110	192	6.2	76	5	53	69	12	29	377	12.2
2009-10	33	33	883	26.8	148	300	.493	1	11	.091	141	189	.746	64	108	172	5.2	87	2	57	74	13	36	438	13.3
2010-11	13	13	366	28.2	64	125	.512	16	38	.421	45	63	.714	13	49	62	4.8	26	1	30	37	9	8	189	14.5
TOTAL	77	77	2054	26.7	348	696	.500	26	90	.289	282	391	.721	159	267	426	5.5	189	8	140	180	34	73	1004	13.0
Taylor's	SEC	Stat	istics	at V	ande	erbilt																			
Year	GP	GS	Min	Avg	FG	FGA	Pct.	3pt	3ptA	Pct	FT	FTA	Pct	Off	Def	Tot	Avg	PF	FO	Ast	TO	Blk	Stl	Pts	Avg
2008-09	16	16	425	26.6	64	131	.489	4	12	.333	53	76	.697	47	53	100	6.3	38	3	30	43	5	12	185	11.6
2009-10	16	16	444	27.8	68	137	.496	0	3	.000	83	108	.769	25	46	71	4.4	46	2	29	40	7	20	219	13.7
TOTAL	32	32	869	27.2	132	268	.493	4	15	.267	136	184	.739	72	99	171	5.3	84	5	59	83	12	32	404	12.6

AYER INFORMAT 'ION



STEVE TCHIENGANG

Junior, Forward 6' 9" 240 lbs. Douala, Cameroon Montverde Acad. (Fla.)/Cypress Comm. Christian (Texas)

GENERAL \pm 6'9 forward who is a physical presence around the basket who can step out and hit a perimeter jumpshot to keep defenses honest... Also saw time as a sophomore at the center position.

2010-11 (JUNIOR) ★ Grabbed eight rebounds and recorded four blocks in win over Nebraska (11/18/10)...Scored career-high 12 points vs. Grambling (11/24) - also added seven rebounds.

PERSONAL * Steve Leandre Noubissie Tchiengang... Born Dec. 29, 1988 in Douala, Cameroon... Birth parents are Noubissie Emmanuel and Noubissie Veronique in Cameroon; American parents are David and Kathy Ambrose... Has three brothers, Daniel Ambrose (20), Kyle Ambrose (17), and Michael Ambrose (15), and one sister, Amy Ambrose (19)... Majoring in Economics ... Nickname is "The Proof" ... Chose Vanderbilt over Baylor, Georgia Tech, Notre Dame and Oklahoma... Advice to youngsters: "Always hold on to your dreams, work hard at it, and never give up no matter what."

STEVE TCHIENGANG 2010-11 GBG

2010	D-11 (Junior)											
	Opponent	М	FG-A	3P-A	FT-A	Reb	PF	Α	Т	В	S	PTS
N12 I	Presbyterian	16	2-4	1-2	0-0	4	1	0	0	1	1	5
	Nebraska	25	2-4	1-2	0-0	8	4	1	2	4	1	5
	West Virginia	21	0-2	0-1	3-4	6	4	0	1	0	0	3
	North Carolina	15	1-1	0-0	0-0	2	1	2	1	0	0	2
	Grambling State	16	3-8	2-5	4-4	7	3	0	1	0	0	12
	Appalachian State	14	2-6	2-4	2-2	0	3	1	0	0	1	8
	Western Kentucky	18	1-4	1-3	0-0	4	1	2	1	0	1	3
D4 I	Belmont	14	0-0	0-0	0-0	4	3	1	2	0	0	0
D8 I	Missouri	12	0-1	0-0	0-0	2	0	0	1	0	0	0
D18 3	SE Louisiana	20	5-8	2-3	3-3	5	2	0	1	2	1	15
	MTSU	23	2-3	0-1	4-4	3	3	2	2	1	0	8
	Marquette	20	4-4	1-1	1-2	0	4	1	2	1	1	10
	Davidson	21	4-7	2-3	4-8	2	0	0	1	0	0	14
	South Carolina											
	Georgia											
11 5 1	Tannanan											

Georgia Tennessee Ole Miss Saint Mary's Mississippi State Arkansas Florida South Carolina Alabama

South Card Alabama Kentucky Georgia Auburn Tennessee LSU

J15 J19 J22 J27 J29 F1 F5 F10 F12 F16 F19 F22 F26 M1 M5

Kentucky Florida

Tchienga	ang's	Ove	erall S	Statis	tics	at Va	ander	bilt																	
Year	ĞP	GS	Min	Avg	FG	FGA	Pct		3FGA	Pct	FT	FTA	Pct	Off	Def	Tot	Avg	PF	FO	Ast	TO	Blk	Stl	Pts	Avg
2008-09	25	16	432	17.3	28	85	.329	12	39	.308	23	32	.719	23	56	79	3.2	71	2	12	30	11	9	91	3.6
2009-10	33	1	382	11.6	38	75	.507	5	13	.385	31	51	.608	31	52	83	2.5	74	2	7	37	5	7	112	3.4
2010-11	13	0	235	18.1	26	52	.500	12	25	.480	21	27	.778	16	40	56	4.3	29	0	10	15	9	6	85	6.5
TOTAL	71	17	1049	14.8	92	212	.434	29	77	.377	75	110	.682	70	148	218	3.1	174	4	29	82	25	22	288	4.1
Tchienga	ang's	SE(C Sta	tistics	s at '	Vand	lerbil	t																	
Year	ĞP	GS	Min	Avg	FG	FGA	Pct.	3pt	3ptA	Pct	FT	FTA	Pct	Off	Def	Tot	Avg	PF	FO	Ast	TO	Blk	Stl	Pts	Avg
2008-09	16	10	279	17.4	20	55	.364	.9	26	.346	18	23	.783	13	37	50	3.1	48	2	7	20	8	7	67	4.2
2009-10	16	1	207	12.9	18	36	.500	3	6	.500	18	30	.600	16	30	46	2.9	42	2	3	20	2	2	57	3.6
TOTAL	32	11	486	15.2	38	91	.418	12	32	.375	36	53	.679	29	67	96	3.0	90	4	10	40	10	9	124	3.9

AYER INFORMAT



BRAD TINSLEY

Junior, Guard 6' 3" 210 lbs. Oregon City, Ore. Oregon City HS

GENERAL \star Combo guard who played both guard positions as a freshman and sophomore...Slated to open the season as the starting point guard, but will also play the two guard spot.

2010-11 (JUNIOR) * Named SEC Player of the Week (11/15) after becoming the first player in Commodore history to post a triple-double with 11 points, 10 rebounds and 10 assists in win over Presbyterian (11/12/10)... Scored 10 points agaisnt West Virginia (11/19/10) ... Scored 14 points vs. Grambling (11/24) ... Scored 15 points and handed out eight assists against Marquette (12/29) ... Posted second double-double of the season with 14 points and 10 rebounds against Davidson (1/2).

PERSONAL ★ Bradley Glen Tinsley... Born May 10, 1989 in Oregon City, Ore. ... Son of Carl and Kathy Tinsley... Has one sister Cassie (24) and one brother David (21)... Majoring in Sociology.. Nickname is Tins... Chose Vanderbilt over Utah, Oregon, Wake Forest, Butler, Colorado and North Carolina... Advice to youngsters: "Enjoy your childhood because it goes by fast."

BRAD TINSLEY 2010-11 GBG

201	0-11 (Junior)		_	• •	-	•••	<u> </u>					
ZU I Date	O-TT (JUIIIOT) Opponent	м	FG-A	3P-A	FT-A	Reb	PF	А	т	в	S	PTS
N12	Presbyterian	29	4-6	2-3	1-2	10	0	10	2	1	3	11
N18	Nebraska	35	2-7	1-4	2-2	6	0	5	2	1	2	7
N19	West Virginia	31	3-12	1-7	3-4	4	1	3 5 5	3	1	0	10
N21	North Carolina	31	2-6	1-3	3-4	2	2	5	5	0	1	8
N24	Grambling State	26	4-8	1-4	5-7	4	1	5	3 5 5 3	0	0	14
N27	Appalachian State	30	2-4	1-3	0-0	5	2	8		0	1	5
D1	Western Kentucky	21	2-4	0-0	2-2	3	2	4	4	0	2	6
D4	Belmont	34	4-7	2-3	4-6	5	0	2 3	2	0	0	14
D8	Missouri	36	3-9	1-4	0-1	3	2	3	4	0	2	16
D18	SE Louisiana	28	4-5	1-2	0-0	5	0	7	0	0	0	9
D21	MTSU	34	3-10	2-6	2-2	3	0	2	0	2	2	10
D29	Marquette	36	6-11	1-2	2-4	1	3	8	1	0	0	15
J2	Davidson	29	4-8	1-3	5-5	10	2	4	1	0	2	14
J8	South Carolina											
J12	Georgia											
J15	Tennessee											
J19	Ole Miss											
J22	Saint Mary's											
J27	Mississippi State											
J29	Arkansas											
F1	Florida											
F5	South Carolina											
F10	Alabama											
F12	Kentucky											
F16	Georgia											
F19	Auburn											
F22	Tennessee											
F26	LSU											
M1	Kentucky											
M5	Florida											

Tinsley's	ove	rall :	Statis	stics	at Va	ander	rbilt																		
Year	GP	GS	Min	Avg	FG	FGA	Pct	3FG	3FGA	Pct	FT	FTA	Pct	Off	Def	Tot	Avg	PF	FO	Ast	TO	Blk	Stl	Pts	Avg
2008-09	31	28	960	31.0	108	258	.419	69	168	.411	56	68	.824	7	72	79	2.5	36	0	86	64	5	20	341	11.0
2009-10	33	27	858	26.0	77	190	.405	31	105	.295	44	51	.863	5	78	83	2.5	38	0	94	60	5	15	229	6.9
2010-11	13	13	400	30.8	43	97	.443	15	44	.341	29	39	.744	4	57	61	4.7	15	0	66	32	5	15	130	10.0
TOTAL	77	68	2218	28.8	228	545	.418	115	317	.363	129	158	.816	16	207	223	2.9	89	0	246	156	15	50	700	9.1
Tinsley's	SEC	; Sta	atistic	s at '	Vanc	lerbil	t																		
Year	GP	GS	Min	Avg	FG	FGA	Pct.	3pt	3ptA	Pct	FT	FTA	Pct	Off	Def	Tot	Avg	PF	FO	Ast	TO	Blk	Stl	Pts	Avg
2008-09	16	15	508	31.8	56	135	.415	32	83	.386	31	36	.861	5	38	43	2.7	20	0	47	35	3	9	175	10.9
2009-10	16	13	420	26.3	38	98	.388	11	46	.239	31	33	.939	4	42	46	2.9	20	0	45	23	2	7	118	7.4
TOTAL	32	28	928	29.0	94	233	.403	43	129	.333	62	69	.899	9	80	89	2.8	40	0	92	58	5	16	293	9.2

AYER INFORMAT ION



ANDRE WALKER

RS Junior, Forward 6' 7" 220 lbs. Flossmoor, III. Brewster Acad. (N.H.)/ Homewood-Flossmoor HS

GENERAL ★ Owns great range from the perimeter with solid ball handling skills...Returned to the floor in 2009-10 after missing most of the 2008-09 season with a knee injury...Changed his number from 24 to 54 for his junior season.

2010-11 (JUNIOR) ★ Grabbed seven rebounds in season-opener against Presbyerian (11/12/10)...Had career-high four steals vs. Grambling (11/24) ... Handed out eight assists agaisnt Western Kentucky (12/1) ... Hit the game winning shot against Marquette (12/29).

PERSONAL 🖈 Andre Medart Walker, Jr. ...Born March 9, 1988 in Hayward, Calif. ... Son of Jane (deceased) and Andre Sr. ... Majoring in Human and Organizational Development... Chose Vanderbilt over Illinois, Creighton and Southern Illinois.

ANDRE WALKER 2010-11 GBG

201	0-11 (RS Junior)											
Date	Opponent	М		3P-A		Reb	PF	Α	T	В	S	PTS
N12	Presbyterian	24	1-2	0-0	0-0	7	2	4	1	1	0	2 4 2 2 4
N18	Nebraska	27	2-5	0-0	0-0	3	5	0	2 1	1	0	4
N19	West Virginia	17	1-2	0-0	0-0	4	3 5	2		0	0	2
N21	North Carolina	17	1-1	0-0	0-0	0	5	2 2 3	0	1	1	2
N24	Grambling State	26	2-5	0-1	0-0	6	1	3	3	1	4	4
N27	Appalachian State	30	3-5	0-0	2-2	7	1	7	1	0	0	8 4
D1	Western Kentucky	21	2-4	0-0	0-0	0	1	8	2	1	1	4
D4	Belmont					d not p						
D8	Missouri					d not p						
D18	SE Louisiana					d not p						
D21	MTSU	00		0.0		id not p		-	0	0	0	7
D29	Marquette	30	3-6	0-0	1-1	8	1	5	2	0	0	7
J2	Davidson				DI	id not p	lay					
J8 J12	South Carolina											
J12 J15	Georgia Tennessee											
J15 J19	Ole Miss											
J22	Saint Mary's											
J27	Mississippi State											
J29	Arkansas											
F1	Florida											
F5	South Carolina											
F10	Alabama											
F12	Kentucky											
F16	Georgia											
F19	Auburn											
F22	Tennessee											
F26	LSU											
M1	Kentucky											
M5	Florida											

Walker's	s Ove	rall S	Statis	stics	at Va	andei	rbilt																		
Year	GP	GS	Min	Avg	FG	FGA	Pct	3FG 3	BFGA	Pct	FT	FTA	Pct	Off	Def	Tot	Avg	PF	FO	Ast	TO	Blk	Stl	Pts	Avg
2007-08	34	0	381	11.2	30	78	.385	2	10	.200	19	35	.543	28	40	68	2.0	57	1	36	26	11	9	81	2.4
2008-09	3	1	71	23.7	5	8	.625	0	0	.000	4	5	.800	5	9	14	4.7	6	0	4	6	4	2	14	4.7
2009-10	32	31	799	25.0	82	152	.539	2	4	.500	29	42	.690	61	111	172	5.4	91	3	81	52	29	30	195	6.1
2010-11	8	8	192	24.0	15	30	.500	0	1	.000	3	3	1.000	11	24	35	4.4	19	2	31	12	5	6	33	4.1
TOTAL	77	40	1443	18.7	132	268	.493	4	15	.267	55	85	.647	105	184	289	3.8	173	6	152	96	49	47	323	4.2
Walker's	s SEC	Sta	itistic	s at '	Vanc	lerbil	t																		
Year	GP	GS	Min	Avg	FG	FGA	Pct.	3pt	3ptA	Pct	FT	FTA	Pct	Off	Def	Tot	Avg	PF	FO	Ast	TO	Blk	Stl	Pts	Avg
2007-08	16	0	158	9.9	18	38	.474	1	5	.200	8	13	.615	13	20	33	2.1	23	0	15	6	6	3	45	2.8
2009-10	15	15	398	26.5	35	65	.538	2	4	.500	14	19	.737	30	59	89	5.9	47	2	43	31	11	12	86	5.7
TOTAL	31	15	556	17.9	53	103	.515	3	9	.333	22	32	.688	43	79	122	3.9	70	2	58	37	17	15	131	4.2

2010-11 Vanderbilt Basketball Vanderbilt Combined Team Statistics (as of Jan 04, 2011) All games

	RECOF	RD:			0\	/ERAL	L	Н	OME		Α	WAY			NEU	TRA	L					
	ALL GA	MES				11-2			8-0			1-1			2	-1		-				
	CONFE	RENC	E			0-0			0-0			0-0			0	-0						
	NON-C	ONFEF	RENC	E		11-2			8-0			1-1			2	-1						
					Total		3-Poir	nt	F-Thro	w		Rebou	inds									
##	Player	gp-gs	min	avg	fg-fga	fg%	3fg-fga	3fg%	ft-fta	ft%	off	def	tot	avg	pf	dq	а	to	blk	stl	pts	avg
23	JENKINS, John	12-12	390	32.5	63-157	.401	36-96	.375	51-58	.879	7	24	31	2.6	14	0	7	17	4	7	213	17.8
44	TAYLOR, Jeffery	13-13	366	28.2	64-125	.512	16-38	.421	45-63	.714	13	49	62	4.8	26	1	30	37	9	8	189	14.5
03	EZELI, Festus	13-13	275	21.2	60-94	.638	0-0	.000	49-82	.598	37	50	87	6.7	42	1	2	18	31	10	169	13.0
01	TINSLEY, Brad	13-13	400	30.8	43-97	.443	15-44	.341	29-39	.744	4	57	61	4.7	15	0	66	32	5	15	130	10.0
05	GOULBOURNE, Lance	11-3	255	23.2	28-57	.491	7-17	.412	31-40	.775	20	52	72	6.5	18	0	13	19	11	9	94	8.5
33	TCHIENGANG, Steve	13-0	235	18.1	26-52	.500	12-25	.480	21-27	.778	16	40	56	4.3	29	0	10	15	9	6	85	6.5
45	ODOM, Rod	13-3	209	16.1	22-53	.415	14-35	.400	4-8	.500	15	25	40	3.1	24	0	5	11	3	8	62	4.8
54	WALKER, Andre	8-8	192	24.0	15-30	.500	0-1	.000	3-3	1.000	11	24	35	4.4	19	2	31	12	5	6	33	4.1
50	DUFFY, Joe	7-0	46	6.6	8-11	.727	3-3	1.000	6-9	.667	4	8	12	1.7	7	0	3	2	0	0	25	3.6
11	FULLER, Kyle	13-0	197	15.2	12-38	.316	2-16	.125	2-4	.500	3	14	17	1.3	20	0	25	20	1	6	28	2.2
12	SMART, Jordan	7-0	38	5.4	1-4	.250	1-4	.250	0-0	.000	0	7	7	1.0	2	0	4	0	0	0	3	0.4
14	NOLL, Aaron	4-0	8	2.0	0-0	.000	0-0	.000	0-0	.000	0	2	2	0.5	0	0	0	0	0	0	0	0.0
10	MERIWETHER, Chris	6-0	14	2.3	0-4	.000	0-1	.000	0-0	.000	0	2	2	0.3	0	0	3	1	0	0	0	0.0
	Team										12	24	36		1			1				
	Total	13	2625		342-722	.474	106-280	.379	241-333	.724	142	378	520	40.0	217	4	199	185	78	75	1031	79.3
	Opponents	13	2625		302-791	.382	69-244	.283	150-229	.655	155	288	443	34.1	276		141	183	33	89	823	63.3
TF	AM STATISTICS			VU	OF	P			Date	O	opone	nt							Scor	ē		Att.

TEAM STATISTICS	VU	OPP	Date	Opponent		Score	Att.
SCORING	1031	823	11/12/10	PRESBYTERIAN	W	88-47	13481
Points per game	79.3	63.3	11/18/10	vs Nebraska	W	59-49	4018
Scoring margin	+16.0	-	11/19/10	vs West Virginia	L	71-74	10127
FIELD GOALS-ATT	342-722	302-791	11/21/10	vs North Carolina	W	72-65	11575
Field goal pct	.474	.382	11/24/10	GRAMBLING STATE	W	92-59	12270
3 POINT FG-ATT	106-280	69-244	11/27/10	APPALACHIAN STATE	W	86-73	13398
3-point FG pct	.379	.283	12/01/10	WESTERN KENTUCKY	W	82-62	13577
3-pt FG made per game	8.2	5.3	12/04/10	BELMONT	W	85-76	13902
FREE THROWS-ATT	241-333	150-229	12/08/10	at Missouri	Lot	82-85	11168
Free throw pct	.724	.655	12/18/10	SOUTHEASTERN LOUISIA	W	85-52	12632
F-Throws made per game	18.5	11.5	12/21/10	at Middle Tennessee	W	72-53	6820
REBOUNDS	520	443	12/29/10	MARQUETTE	W	77-76	13604
Rebounds per game	40.0	34.1	1/02/11	DAVIDSON	W	80-52	13106
Rebounding margin	+5.9	-					
ASSISTS	199	141	* - Conferer	nce game			
Assists per game	15.3	10.8		ů.			
TURNOVERS	185	183					
Turnovers per game	14.2	14.1					
Turnover margin	-0.2	-					
Assist/turnover ratio	1.1	0.8					
STEALS	75	89					
Steals per game	5.8	6.8					
BLOCKS	78	33					

DLUCKS			1	0	
Blocks per game			6.	0	
ATTENDANČE			10597	0	4
Home games-Avg/Ga	me	8	3-1324	6 2	2-
Neutral site-Avg/Gam				- 3	3-
Score by Periods	1st	2nd	ОТ	Totals	
Vanderbilt	507	514	10	1031	
Opponents	401	409	13	823	

2.5

43708

2-8994 3-8573

2010-11 Vanderbilt Basketball Vanderbilt Team Game-by-Game (as of Jan 04, 2011) All games

TEAM STATISTICS

				Total		3-Point	ers	Free thr	ows		Rebou	nds								
Opponent	Date	Score		fg-fga	pct	3fg-fga	pct	ft-fta	pct	off	def	tot	avg	pf	а	t/o	blk	stl	pts	avg
PRESBYTERIAN	11/12/10	88-47	W	37-61	.607	9-22	.409	5-6	.833	9	31	40	40.0	10	22	10	7	6	88	88.0
vs Nebraska	11/18/10	59-49	W	18-46	.391	5-17	.294	18-26	.692	5	29	34	37.0	21	10	12	8	6	59	73.5
vs West Virginia	11/19/10	71-74	L	19-58	.328	7-26	.269	26-34	.765	15	27	42	38.7	27	9	13	5	4	71	72.7
vs North Carolina	11/21/10	72-65	W	22-47	.468	7-18	.389	21-27	.778	10	24	34	37.5	20	14	21	4	5	72	72.5
GRAMBLING STATE	11/24/10	92-59	W	27-66	.409	10-29	.345	28-37	.757	25	40	65	43.0	12	17	17	5	4	92	76.4
APPALACHIAN STATE	11/27/10	86-73	W	34-66	.515	9-22	.409	9-12	.750	14	23	37	42.0	19	20	12	6	3	86	78.0
WESTERN KENTUCKY	12/01/10	82-62	W	30-57	.526	11-23	.478	11-14	.786	9	25	34	40.9	14	23	23	4	7	82	78.6
BELMONT	12/04/10	85-76	W	22-44	.500	6-12	.500	35-45	.778	11	28	39	40.6	17	11	20	3	8	85	79.4
at Missouri	12/08/10	82-85	Lot	31-59	.525	9-25	.360	11-22	.500	8	32	40	40.6	18	15	17	10	8	82	79.7
SOUTHEASTERN LOUISI	12/18/10	85-52	W	29-56	.518	13-26	.500	14-24	.583	10	32	42	40.7	12	16	9	6	6	85	80.2
at Middle Tennessee	12/21/10	72-53	W	20-46	.435	8-23	.348	24-36	.667	7	29	36	40.3	19	11	12	6	8	72	79.5
MARQUETTE	12/29/10	77-76	W	30-63	.476	6-23	.261	11-16	.688	12	24	36	39.9	18	17	10	6	4	77	79.2
DAVIDSON	1/02/11	80-52	W	23-53	.434	6-14	.429	28-34	.824	7	34	41	40.0	10	14	9	8	6	80	79.3
Vanderbilt		1031		342-722	.474	106-280	.379	241-333	.724	142	378	520	40.0	217	199	185	78	75	1031	79.3
Opponents		823		302-791	.382	69-244	.283	150-229	.655	155	288	443	34.1	276	141	183	33	89	823	63.3

Games played: 13 Points/game: 79.3 FG Pct: 47.4 3FG Pct: 37.9 FT Pct: 72.4 Rebounds/game: 40.0 Assists/game: 15.3 Turnovers/game: 14.2 Assist/turnover ratio: 1.1 Steals/game: 5.8 Blocks/game: 6.0

2010-11 Vanderbilt Basketball Vanderbilt Opponent Game-by-Game (as of Jan 04, 2011) All games

OPPONENT STATISTICS

				Total		3-Point	ers	Free th	rows		Rebou	nds								
Opponent	Date	Score		fg-fga	pct	3fg-fga	pct	ft-fta	pct	off	def	tot	avg	pf	а	t/o	blk	stl	pts	avg
PRESBYTERIAN	11/12/10	88-47	W	18-55	.327	4-14	.286	7-7	1.000	6	15	21	21.0	9	6	12	3	6	47	47.0
vs Nebraska	11/18/10	59-49	W	18-51	.353	0-10	.000	13-23	.565	11	26	37	29.0	23	8	15	3	4	49	48.0
vs West Virginia	11/19/10	71-74	L	20-55	.364	6-21	.286	28-39	.718	14	28	42	33.3	27	14	10	3	3	74	56.7
vs North Carolina	11/21/10	72-65	W	22-54	.407	3-11	.273	18-27	.667	15	20	35	33.8	25	8	22	3	8	65	58.8
GRAMBLING STATE	11/24/10	92-59	W	23-71	.324	9-29	.310	4-12	.333	11	15	26	32.2	23	13	11	2	7	59	58.8
APPALACHIAN STATE	11/27/10	86-73	W	26-55	.473	7-15	.467	14-23	.609	10	20	30	31.8	14	11	12	2	8	73	61.2
WESTERN KENTUCKY	12/01/10	82-62	W	24-60	.400	4-20	.200	10-16	.625	11	21	32	31.9	14	14	22	3	12	62	61.3
BELMONT	12/04/10	85-76	W	25-56	.446	7-23	.304	19-22	.864	6	19	25	31.0	32	12	15	1	8	76	63.1
at Missouri	12/08/10	82-85	Lot	31-81	.383	8-23	.348	15-22	.682	21	24	45	32.6	21	13	10	3	8	85	65.6
SOUTHEASTERN LOUISI	12/18/10	85-52	W	21-67	.313	6-22	.273	4-6	.667	16	24	40	33.3	18	8	14	2	6	52	64.2
at Middle Tennessee	12/21/10	72-53	W	20-54	.370	5-15	.333	8-14	.571	9	25	34	33.4	28	7	15	3	7	53	63.2
MARQUETTE	12/29/10	77-76	W	32-57	.561	5-14	.357	7-13	.538	6	23	29	33.0	16	17	12	2	6	76	64.2
DAVIDSON	1/02/11	80-52	W	22-75	.293	5-27	.185	3-5	.600	19	28	47	34.1	26	10	13	3	6	52	63.3
Opponents		823		302-791	.382	69-244	.283	150-229	.655	155	288	443	34.1	276	141	183	33	89	823	63.3
Vanderbilt		1031		342-722	.474	106-280	.379	241-333	.724	142	378	520	40.0	217	199	185	78	75	1031	79.3

Games played: 13 Points/game: 63.3 FG Pct: 38.2 3FG Pct: 28.3 FT Pct: 65.5 Rebounds/game: 34.1 Assists/game: 10.8 Turnovers/game: 14.1 Assist/turnover ratio: 0.8 Steals/game: 6.8 Blocks/game: 2.5

2010-11 Vanderbilt Basketball Vanderbilt Points-Rebounds-Assists (as of Jan 04, 2011) All games

				01	03	05	10	11	12	14
Opponent	Date	Score		TINSLEY,BR	EZELI,FEST	GOULBOURNE	MERIWETHER	FULLER,KYL	SMART, JORD	NOLL,AARON
PRESBYTERIAN	11/12/10	88-47	W	11-10-10	14-6-0	5-7-0	0-0-1	6-2-2	0-0-3	0-0-0
vs Nebraska	11/18/10	59-49	W	7-6-5	2-5-0	5-1-0	DNP	0-1-0	DNP	DNP
vs West Virginia	11/19/10	71-74	L	10-4-3	8-11-0	3-7-1	DNP	2-0-2	DNP	DNP
vs North Carolina	11/21/10	72-65	W	8-2-5	15-9-1	9-8-1	DNP	2-0-0	DNP	DNP
GRAMBLING STATE	11/24/10	92-59	W	14-4-5	11-13-1	6-12-0	0-0-2	2-1-3	0-1-0	0-2-0
APPALACHIAN STATE	11/27/10	86-73	W	5-5-8	18-5-0	17-8-1	0-0-0	2-0-2	0-0-0	0-0-0
WESTERN KENTUCKY	12/01/10	82-62	W	6-3-4	14-3-0	3-3-1	0-1-0	3-1-3	0-0-0	0-0-0
BELMONT	12/04/10	85-76	W	14-5-2	24-10-0	15-6-2	DNP	0-2-2	DNP	DNP
at Missouri	12/08/10	82-85	L	7-3-3	16-9-0	11-7-5	DNP	1-1-2	DNP	DNP
SOUTHEASTERN LOUISIA	12/18/10	85-52	W	9-5-7	8-7-0	13-8-1	DNP	3-2-3	3-2-1	DNP
at Middle Tennessee	12/21/10	72-53	W	10-3-2	15-3-0	DNP	0-0-0	0-4-0	0-2-0	DNP
MARQUETTE	12/29/10	77-76	W	15-1-8	12-4-0	DNP	DNP	1-0-1	DNP	DNP
DAVIDSON	1/02/11	80-52	W	14-10-4	12-2-0	7-5-1	0-1-0	6-3-5	0-2-0	DNP
				23	33	44	45	50	54	
Opponent	Date	Score		23 JENKINS,JO	33 TCHIENGANG	44 TAYLOR,JEF	45 ODOM,ROD	50 DUFFY,JOE	54 WALKER,AND	
Opponent PRESBYTERIAN	11/12/10	88-47	W	JENKINS, JO 10-0-0	TCHIENGANG 5-4-0	TAYLOR, JEF 27-1-2	ODOM,ROD 5-0-0	DUFFY,JOE 3-1-0	WALKER,AND 2-7-4	
PRESBYTERIAN vs Nebraska	11/12/10 11/18/10	88-47 59-49	W	JENKINS, JO 10-0-0 22-2-1	TCHIENGANG 5-4-0 5-8-1	TAYLOR,JEF 27-1-2 14-4-3	ODOM,ROD 5-0-0 0-3-0	DUFFY,JOE 3-1-0 DNP	WALKER,AND 2-7-4 4-3-0	-
PRESBYTERIAN	11/12/10 11/18/10 11/19/10	88-47 59-49 71-74		JENKINS,JO 10-0-0 22-2-1 27-5-0	TCHIENGANG 5-4-0	TAYLOR, JEF 27-1-2	ODOM,ROD 5-0-0 0-3-0 11-2-0	DUFFY,JOE 3-1-0	WALKER,AND 2-7-4 4-3-0 2-4-2	
PRESBYTERIAN vs Nebraska vs West Virginia vs North Carolina	11/12/10 11/18/10 11/19/10 11/21/10	88-47 59-49 71-74 72-65	W	JENKINS,JO 10-0-0 22-2-1 27-5-0 16-2-0	TCHIENGANG 5-4-0 5-8-1 3-6-0 2-2-2	TAYLOR, JEF 27-1-2 14-4-3 5-1-1 15-7-3	ODOM,ROD 5-0-0 0-3-0 11-2-0 3-1-0	DUFFY,JOE 3-1-0 DNP DNP DNP	WALKER,AND 2-7-4 4-3-0 2-4-2 2-0-2	
PRESBYTERIAN vs Nebraska vs West Virginia vs North Carolina GRAMBLING STATE	11/12/10 11/18/10 11/19/10 11/21/10 11/24/10	88-47 59-49 71-74 72-65 92-59	W L	JENKINS,JO 10-0-0 22-2-1 27-5-0 16-2-0 22-4-2	TCHIENGANG 5-4-0 5-8-1 3-6-0 2-2-2 12-7-0	TAYLOR,JEF 27-1-2 14-4-3 5-1-1 15-7-3 4-2-1	ODOM,ROD 5-0-0 0-3-0 11-2-0 3-1-0 8-8-0	DUFFY,JOE 3-1-0 DNP DNP DNP 9-0-0	WALKER,AND 2-7-4 4-3-0 2-4-2 2-0-2 4-6-3	
PRESBYTERIAN vs Nebraska vs West Virginia vs North Carolina	11/12/10 11/18/10 11/19/10 11/21/10	88-47 59-49 71-74 72-65 92-59 86-73	W L W	JENKINS,JO 10-0-0 22-2-1 27-5-0 16-2-0 22-4-2 21-1-0	TCHIENGANG 5-4-0 5-8-1 3-6-0 2-2-2 12-7-0 8-0-1	TAYLOR,JEF 27.1-2 14-4-3 5-1-1 15-7-3 4-2-1 3-2-1	ODOM,ROD 5-0-0 0-3-0 11-2-0 3-1-0 8-8-0 2-3-0	DUFFY,JOE 3-1-0 DNP DNP DNP 9-0-0 2-1-0	WALKER,AND 2-7-4 4-3-0 2-4-2 2-0-2 4-6-3 8-7-7	
PRESBYTERIAN vs Nebraska vs West Virginia vs North Carolina GRAMBLING STATE	11/12/10 11/18/10 11/19/10 11/21/10 11/24/10 11/27/10 12/01/10	88-47 59-49 71-74 72-65 92-59 86-73 82-62	W L W W	JENKINS,JO 10-0-0 22-2-1 27-5-0 16-2-0 22-4-2 21-1-0 21-5-1	TCHIENGANG 5-4-0 5-8-1 3-6-0 2-2-2 12-7-0 8-0-1 3-4-2	TAYLOR,JEF 27.1-2 14-4-3 5-1-1 15-7-3 4-2-1 3-2-1 13-6-3	ODOM,ROD 5-0-0 0-3-0 11-2-0 3-1-0 8-8-0 2-3-0 11-6-1	DUFFY,JOE 3-1-0 DNP DNP DNP 9-0-0	WALKER,AND 2-7-4 4-3-0 2-4-2 2-0-2 4-6-3 8-7-7 4-0-8	
PRESBYTERIAN vs Nebraska vs West Virginia vs North Carolina GRAMBLING STATE APPALACHIAN STATE	11/12/10 11/18/10 11/19/10 11/21/10 11/24/10 11/27/10	88-47 59-49 71-74 72-65 92-59 86-73	W L W W	JENKINS,JO 10-0-0 22-2-1 27-5-0 16-2-0 22-4-2 21-1-0 21-5-1 10-3-2	TCHIENGANG 5-4-0 5-8-1 3-6-0 2-2-2 12-7-0 8-0-1 3-4-2 0-4-1	TAYLOR,JEF 27.1-2 14-4-3 5-1-1 15-7-3 4-2-1 3-2-1	ODOM,ROD 5-0-0 0-3-0 11-2-0 3-1-0 8-8-0 2-3-0	DUFFY,JOE 3-1-0 DNP DNP DNP 9-0-0 2-1-0	WALKER,AND 2-7-4 4-3-0 2-4-2 2-0-2 4-6-3 8-7-7 4-0-8 DNP	
PRESBYTERIAN vs Nebraska vs West Virginia vs North Carolina GRAMBLING STATE APPALACHIAN STATE WESTERN KENTUCKY BELMONT at Missouri	11/12/10 11/18/10 11/19/10 11/21/10 11/24/10 11/27/10 12/01/10 12/04/10 12/08/10	88-47 59-49 71-74 72-65 92-59 86-73 82-62 85-76 82-85	W L W W W	JENKINS,JO 10-0-0 22-2-1 27-5-0 16-2-0 22-4-2 21-1-0 21-5-1 10-3-2 23-3-0	TCHIENGANG 5-4-0 5-8-1 3-6-0 2-2-2 12-7-0 8-0-1 3-4-2 0-4-1 0-2-0	TAYLOR,JEF 27-1-2 14-4-3 5-1-1 15-7-3 4-2-1 3-2-1 13-6-3 16-8-2 18-10-4	ODOM,ROD 5-0-0 0-3-0 11-2-0 3-1-0 8-8-0 2-3-0 11-6-1 6-0-0 6-1-1	DUFFY,JOE 3-1-0 DNP DNP 9-0-0 2-1-0 4-0-0 DNP DNP DNP	WALKER,AND 2-7-4 4-3-0 2-4-2 2-0-2 4-6-3 8-7-7 4-0-8 DNP DNP	
PRESBYTERIAN vs Nebraska vs West Virginia vs North Carolina GRAMBLING STATE APPALACHIAN STATE WESTERN KENTUCKY BELMONT	11/12/10 11/18/10 11/19/10 11/21/10 11/24/10 11/27/10 12/01/10 12/04/10 12/08/10 12/18/10	88-47 59-49 71-74 72-65 92-59 86-73 82-62 85-76 82-85 85-52	W L W W W W	JENKINS,JO 10-0-0 22-2-1 27-5-0 16-2-0 22-4-2 21-1-0 21-5-1 10-3-2 23-3-0 12-1-0	TCHIENGANG 5-4-0 5-8-1 3-6-0 2-2-2 12-7-0 8-0-1 3-4-2 0-4-1 0-2-0 15-5-0	TAYLOR,JEF 27-1-2 14-4-3 5-1-1 15-7-3 4-2-1 3-2-1 13-6-3 16-8-2 18-10-4 15-5-3	ODOM,ROD 5-0-0 0-3-0 11-2-0 3-1-0 8-8-0 2-3-0 11-6-1 6-0-0 6-1-1 7-5-0	DUFFY,JOE 3-1-0 DNP DNP DNP 9-0-0 2-1-0 4-0-0 DNP	WALKER,AND 2-7-4 4-3-0 2-4-2 2-0-2 4-6-3 8-7-7 4-0-8 DNP DNP DNP DNP	
PRESBYTERIAN vs Nebraska vs West Virginia vs North Carolina GRAMBLING STATE APPALACHIAN STATE WESTERN KENTUCKY BELMONT at Missouri	11/12/10 11/18/10 11/19/10 11/21/10 11/24/10 11/27/10 12/01/10 12/04/10 12/08/10	88-47 59-49 71-74 72-65 92-59 86-73 82-62 85-76 82-85	W W W W W W	JENKINS,JO 10-0-0 22-2-1 27-5-0 16-2-0 22-4-2 21-1-0 21-5-1 10-3-2 23-3-0	TCHIENGANG 5-4-0 5-8-1 3-6-0 2-2-2 12-7-0 8-0-1 3-4-2 0-4-1 0-2-0	TAYLOR,JEF 27-1-2 14-4-3 5-1-1 15-7-3 4-2-1 3-2-1 13-6-3 16-8-2 18-10-4	ODOM,ROD 5-0-0 0-3-0 11-2-0 3-1-0 8-8-0 2-3-0 11-6-1 6-0-0 6-1-1	DUFFY,JOE 3-1-0 DNP DNP 9-0-0 2-1-0 4-0-0 DNP DNP DNP	WALKER,AND 2-7-4 4-3-0 2-4-2 2-0-2 4-6-3 8-7-7 4-0-8 DNP DNP	
PRESBYTERIAN vs Nebraska vs West Virginia vs North Carolina GRAMBLING STATE APPALACHIAN STATE WESTERN KENTUCKY BELMONT at Missouri SOUTHEASTERN LOUISIA	11/12/10 11/18/10 11/19/10 11/21/10 11/24/10 11/27/10 12/01/10 12/04/10 12/08/10 12/18/10	88-47 59-49 71-74 72-65 92-59 86-73 82-62 85-76 82-85 85-52	W W W W W W W L	JENKINS,JO 10-0-0 22-2-1 27-5-0 16-2-0 22-4-2 21-1-0 21-5-1 10-3-2 23-3-0 12-1-0	TCHIENGANG 5-4-0 5-8-1 3-6-0 2-2-2 12-7-0 8-0-1 3-4-2 0-4-1 0-2-0 15-5-0	TAYLOR,JEF 27-1-2 14-4-3 5-1-1 15-7-3 4-2-1 3-2-1 13-6-3 16-8-2 18-10-4 15-5-3	ODOM,ROD 5-0-0 0-3-0 11-2-0 3-1-0 8-8-0 2-3-0 11-6-1 6-0-0 6-1-1 7-5-0	DUFFY,JOE 3-1-0 DNP DNP DNP 9-0-0 2-1-0 4-0-0 DNP DNP DNP 0-0-1	WALKER,AND 2-7-4 4-3-0 2-4-2 2-0-2 4-6-3 8-7-7 4-0-8 DNP DNP DNP DNP	