



Game 10/Vanderbilt (6-3) vs. Georgia Tech (8-3) Nashville, Tenn. - Memorial Gym - 3 p.m. CT

Radio: Vanderbilt Radio Network from IMG College, vucommodores.com Radio Talent: Joe Fisher (pxp), Tim Thompson (analyst)

TV Talent: Tom Werme (pxp), Larry Conley (analyst)

Satellite Radio: Sirius 85, XM 85 Live Stats: vucommodores.com Twitter Updates: @VandyMBB

Vanderbilt Athletic Communications

2601 Jess Neely Drive, Nashville, TN 37212

phone: 615-322-4121 www.vucommodores.com

VANDERBILT SCHEDULE/RESULTS

| NOVEMBE | R | | | | |
|------------|--------|----------|--------------------|---------------|-------|
| Date | VU | Орр | Opponent | Time/ResultTV | /Rec. |
| Nov. 6 | - | - | AlaHuntsville | W, 66-60 | - |
| Nov. 12 | - | - | Ga. State | W, 86-80 | 1-0 |
| Nov. 15 | - | - | Lipscomb | W, 80-69 | 2-0 |
| Nov. 19 | - | - | Butler | L, 77-85 | 2-1 |
| Nov. 22 | - | - | Providence | L, 60-66 | 2-2 |
| Nov. 23/24 | - | - | Morgan State | W, 75-66 | 3-2 |
| Nov. 25 | - | - | Loyola-Marymount | W, 77-68 | 4-2 |
| ezyBonds | Global | Payments | s USVI Paradise Ja | m | |

| DECEMB | ER | | | | | | |
|---|-------------------|--------|---------------------------------------|-------------------------------------|---------------------------------------|--|--|
| Date | VU | Opp | Opponent | Time | TV | | |
| Dec. 2 | - | - | Texas | L,64-70 | 4-3 | | |
| Dec. 5 | - | - | Marshall | W, 69-67 | 5-3 | | |
| Dec. 17 | - | - | Austin Peay | W, 58-56 | 6-3 | | |
| Dec. 21 | - | - | Ga. Tech | 3 p.m. | FSN | | |
| Dec. 30 | - | - | St. Louis | 8 p.m. | ESPNU | | |
| JANUARY | 1 | | | | | | |
| Date | VU | Opp | Opponent | Time | TV | | |
| Jan. 4 | - | - | Northeastern | 8 p.m. | - | | |
| Jan. 7 | - | - | Alabama* | 8 p.m. | ESPNU | | |
| Jan. 11 | - | - | Kentucky* | 12/2:30 pr | n CBS | | |
| Jan. 16 | - | - | Missouri* | 6 p.m. | ESPN/2 | | |
| Jan. 18 | - | - | LSU* | 8 p.m. | ESPNU | | |
| Jan. 22 | - | - | Ole Miss* | 8 p.m. | CSS | | |
| Jan. 25 | - | - | Texas A&M* | 12 p.m. | ESPNU | | |
| Jan. 29 | - | - | Georgia* | 6 p.m. | CSS | | |
| FEBRUAF | RY | | | | | | |
| Date | VU | 0pp | Opponent | Time | TV | | |
| Feb. 1 | - | - | Miss. State* | 4 p.m. | FSN | | |
| Feb. 5 | - | - | Tennessee* | 7 p.m. | ESPN3 | | |
| Feb. 8 | - | - | Arkansas* | 3 p.m. | SECTV | | |
| Feb. 12 | - | - | South Carolina* | 7 p.m. | SECTV | | |
| Feb. 15 | - | - | Texas A&M* | 12:30 p.m. | SECTV | | |
| | | | | | | | |
| Feb. 19 | - | - | Missouri* | 7 p.m. | SECTV | | |
| Feb. 19 Feb. 22 | - | - | Missouri* Auburn* | 7 p.m. 5 p.m. | SECTV FSN | | |
| | - - | - - | | • | | | |
| Feb. 22 | - | | Auburn* | 5 p.m. | FSN | | |
| Feb. 22 Feb. 25 | - - - VU | | Auburn* | 5 p.m. | FSN | | |
| Feb. 22 Feb. 25 MARCH | - | - | Auburn* Florida* | 5 p.m. 6 p.m. | FSN ESPN | | |
| Feb. 22 Feb. 25 MARCH Date | - | - | Auburn* Florida* Opponent | 5 p.m. 6 p.m. Time | FSN ESPN TV | | |
| Feb. 22 Feb. 25 MARCH Date Mar. 1 | - | - | Auburn* Florida* Opponent Tennessee* | 5 p.m. 6 p.m. Time 11 a.m. | FSN ESPN TV ESPN/2 ESPN/2 | | |

ALL TIMES CENTRAL

BANKINGS: AP/FSPN *SEC GAME

GAME INFORMATION



2013-14 Record: 6-3 **Head Coach:** Kevin Stallings Career Record: 406-241 (20) **VU Record:** 283-178 (15)

2013-14 LEADERS

Points: Eric McClellan (15.7) Rebounds: Rod Odom (5.6) Assists: Eric McClellan (3.4) **Blocks:** James Siakam (1.1)

SERIES **INFORMATION**

Series Record: Vanderbilt leads series, 38-33

Last Meeting: GT win, 63-51, on 12/6/08 in Atlanta.

Record at Vanderbilt: VU leads, 25-8 Record at GT: GT leads, 22-13 Record at Neutral Site: GT leads, 3-0

Coach Stallings vs. GT: Coach Stallings is 2-2 vs. Georgia Tech.



2013-14 Record: 8-3 Head Coach: Brian Gregory **Career Record:** 214-135 (11) GT Record: 42-41 (3)

2013-14 LEADERS

Points: Marcus Georges-Hunt (12.7) Rebounds: Robert Carter Jr. (9.8) Assists: Trae Golden (3.8) Blocks: Daniel Miller (1.8)

LAST TIME

Vanderbilt won its second straight two-point decision, this time against Austin Peay on December 17 at Memorial Gym in a 58-56 decision against the Governors. Freshman Damian Jones scored 12 points to lead all Commodore scorers, with Rod Odom adding 11 points and Kyle Fuller pitching in 10 points. Odom also added a career-high nine rebounds. Vanderbilt moved to 3-0 on the season when Jones leads the team in scoring, even though the Commodores shot a season-low 37.3% from the floor.

MCCLELLAN

29 points in Vanderbilt's game at Butler, and is the team's leading scorer with 15.7 ppg. McClellan has scored in double figures all but two contests this season (Marshall and Austin Peay), and also averages 5.0 rebounds and 3.4 assists per game.

Sophomore guard Eric McClellan, an Austin, Texas, native, tallied a career-high

SPREAD THE WEALTH

Seven of the team's nine scholarship players scored in double figures this season, with Dai-Jon Parker and Shelby Moats the only ones not to reach double digits.

ALL-TIME VU WINS

Head Coach Kevin Stallings, who won his 279th career game with Vanderbilt against Lipscomb on November 15, is now the all-time Vanderbilt wins leader, surpassing legendary coach Roy Skinner. Stallings now has 283 wins at Vanderbilt, is the wins leader at Memorial Gym with 191, and has 406 victories as a head coach.

HOME

Vanderbilt is in the midst of a five-game homestand, which began with the Marshall game on December 5. After playing their first eight games of the season (through Marshall game) in 23 days, Vanderbilt only has three games in 25 days (Austin Peay, 12/17; Georgia Tech, 12/21; St. Louis, 12/30) beginning with the game with the Governors on December 17.

HENDERSON

Redshirt Junior Josh Henderson who was averaging 6.6 points and 4.3 rebounds per game this season, tore his ACL, MCL and lateral meniscus against Marshall on December 5 and will miss the rest of the 2013-14 campaign. Expected recovery is eight to nine months.

NEWCOMERS

The three Vanderbilt newcomers this season, Eric McClellan, Damian Jones, and Luke Kornet, have accounted for 262 points this season, or 40.5% of the team's offensive production.





HEAD COACH KEVIN STALLINGS



THE STALLINGS FILE

Born: October 1, 1960 High School: Collinsville (III.) '78 College: Bachelor's Degree in Business Management and Marketing, Purdue, '82, Master's Degree in Counseling, Purdue, '85 Family: Wife, Lisa, three children,

Jacob (23), Alexa (19), Jordyn (13)

| WINNINGEST COACH | ES AT V | anderbilt | | |
|----------------------------------|---------|-----------|------|--|
| Coach | Yrs | Record | Pct | |
| 1. Kevin Stallings (1999-) | 15 | 283-179 | .613 | |
| 2. Roy Skinner (1959, 1962-76) | 16 | 278-135 | .673 | |
| 3. Bob Polk (1948-58, 1960-61) | 13 | 197-106 | .650 | |
| 4. C.M. Newton (1982-89) | 8 | 129-115 | .529 | |
| 5. Jan van Breda Kolff (1994-99) | 6 | 104-81 | .562 | |
| 6. Josh Cody (1924-27, 1932-36) | 9 | 98-100 | .495 | |
| 7. Eddie Fogler (1990-93) | 4 | 81-48 | .628 | |

WINNINGEST COACHES AT MEMORIAL GYM

| Coach | Yrs | Record |
|----------------------------------|-----|--------|
| 1. Kevin Stallings (2000-) | 15 | 191-53 |
| 2. Roy Skinner (1959, 1962-76) | 16 | 181-41 |
| 3. Bob Polk (1948-58, 1960-61) | 8 | 96-15 |
| 4. C.M. Newton (1982-89) | 8 | 91-37 |
| 5. Jan van Breda Kolff (1994-99) | 6 | 75-20 |
| 6. Eddie Fogler (1990-93) | 4 | 54-12 |

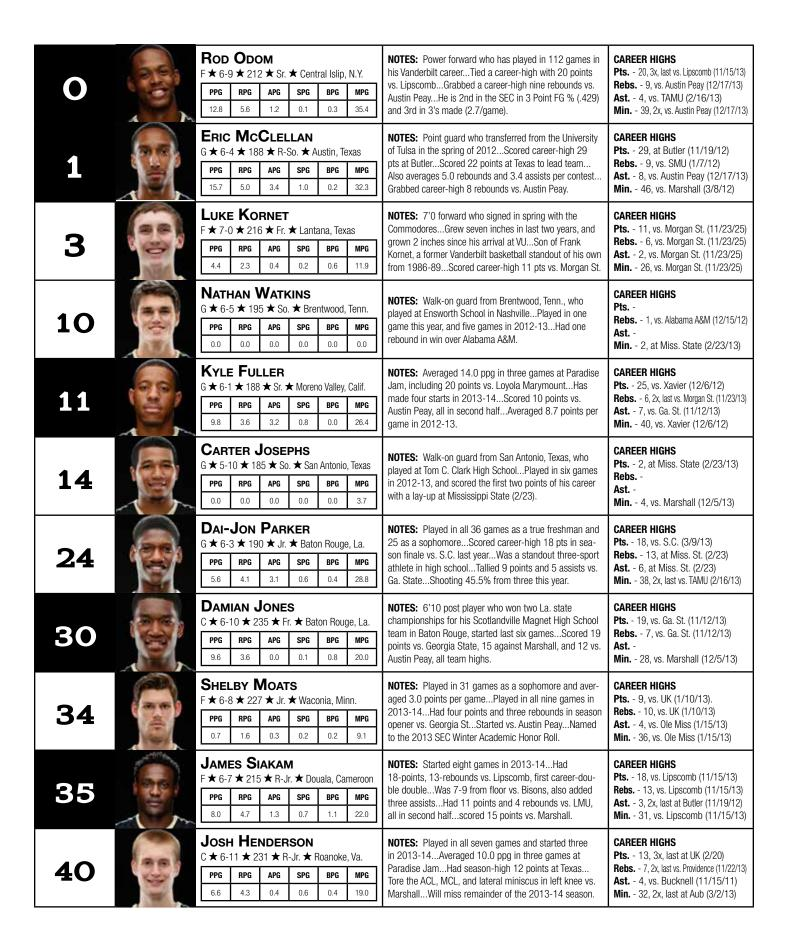
| LIVIS | INICC | THROUGH | THE Y | VEVBC |
|-------|-------|---------|-------|--------------|
| JIALL | มเหนอ | Innuuun | INE | I EANJ |

| Year School Position W-L Conf. Postseason 2014 Vanderbilt Head Coach 6-3 - - 2012 Vanderbilt Head Coach 16-17 8-10 - 2012 Vanderbilt Head Coach 25-11 10-6 NCAA Third Round 2010 Vanderbilt Head Coach 23-11 9-7 NCAA Second Round 2001 Vanderbilt Head Coach 23-11 9-7 NCAA Second Round 2009 Vanderbilt Head Coach 23-11 9-7 NCAA First Round 2008 Vanderbilt Head Coach 28-8 10-6 NCAA Regional Semifinals 2007 Vanderbilt Head Coach 20-14 8-8 NIT Guarterfinals 2004 Vanderbilt Head Coach 21-13 8-8 NCAA Regional Semifinals 2004 Vanderbilt Head Coach 11-18 3-13 | | STALLINGS THROUGH THE YEARS | | | | | | | |
|---|-------------|-----------------------------|--------------------|-----------------|-------------------|---------------------------|--|--|--|
| 2013 Vanderbilt Head Coach 6-3 - - - | <u>Year</u> | School | Position | W-L | Conf. | <u>Postseason</u> | | | |
| 2012 Vanderbilt Head Coach 25-11 10-6 NCAA Third Round 2011 Vanderbilt Head Coach 23-11 9-7 NCAA Second Round 2010 Vanderbilt Head Coach 24-9 12-4 NCAA First Round 2009 Vanderbilt Head Coach 26-8 10-6 NCAA First Round 2007 Vanderbilt Head Coach 22-12 10-6 NCAA Regional Semifinals 2006 Vanderbilt Head Coach 22-12 10-6 NCAA Regional Semifinals 2005 Vanderbilt Head Coach 20-14 8-8 NCAA Regional Semifinals 2004 Vanderbilt Head Coach 23-10 8-8 NCAA Regional Semifinals 2003 Vanderbilt Head Coach 17-15 6-10 NIT First Round 2001 Vanderbilt Head Coach 15-15 4-12 — 2001 Vanderbilt Head Coach 15-15 4-12 MCAF 2001 Vanderbilt Head Coach 15-15 <td>2014</td> <td>Vanderbilt</td> <td>Head Coach</td> <td>6-3</td> <td>-</td> <td>-</td> | 2014 | Vanderbilt | Head Coach | 6-3 | - | - | | | |
| 2012 Vanderbilt Head Coach 25-11 10-6 NCAA Third Round 2011 Vanderbilt Head Coach 23-11 9-7 NCAA Second Round 2010 Vanderbilt Head Coach 24-9 12-4 NCAA First Round 2009 Vanderbilt Head Coach 26-8 10-6 NCAA Regional Semifinals 2007 Vanderbilt Head Coach 22-12 10-6 NCAA Regional Semifinals 2006 Vanderbilt Head Coach 22-12 10-6 NCAA Regional Semifinals 2005 Vanderbilt Head Coach 20-14 8-8 NCAA Regional Semifinals 2003 Vanderbilt Head Coach 23-10 8-8 NCAA Regional Semifinals 2001 Vanderbilt Head Coach 17-15 6-10 NIT First Round 2001 Vanderbilt Head Coach 15-15 4-12 — 2001 Vanderbilt Head Coach 15-15 4-12 MCAA First Round 1999 Illinois State Head Coach </td <td>2013</td> <td>Vanderbilt</td> <td>Head Coach</td> <td>16-17</td> <td>8-10</td> <td>-</td> | 2013 | Vanderbilt | Head Coach | 16-17 | 8-10 | - | | | |
| 2010 | 2012 | Vanderbilt | Head Coach | 25-11 | | NCAA Third Round | | | |
| 2010 | 2011 | Vanderbilt | Head Coach | 23-11 | 9-7 | NCAA Second Round | | | |
| 2009 Vanderbilt Head Coach 19-11 8-8 NCAA First Round | | Vanderbilt | | | | | | | |
| 2008 Vanderbilt Head Coach 26-8 10-6 NCAA First Round 2007 Vanderbilt Head Coach 22-12 10-6 NCAA Regional Semifinals 2005 Vanderbilt Head Coach 17-13 7-9 NIT First Round 2004 Vanderbilt Head Coach 20-14 8-8 NCAA Regional Semifinals 2004 Vanderbilt Head Coach 23-10 8-8 NCAA Regional Semifinals 2002 Vanderbilt Head Coach 11-18 3-13 — 2001 Vanderbilt Head Coach 15-15 4-12 — 2001 Vanderbilt Head Coach 15-15 4-12 — 2001 Vanderbilt Head Coach 15-15 4-12 — 2000 Vanderbilt Head Coach 15-15 4-12 — 2001 Vanderbilt Head Coach 15-15 4-12 MCAA 2001 Vanderbilt Head Coach 25-6 16-2•# MCAA Second Round <td>2009</td> <td>Vanderbilt</td> <td>Head Coach</td> <td>19-11</td> <td>8-8</td> <td>-</td> | 2009 | Vanderbilt | Head Coach | 19-11 | 8-8 | - | | | |
| 2006 Vanderbilt Head Coach 17-13 7-9 NIT First Round 2005 Vanderbilt Head Coach 20-14 8-8 NCAA Regional Semifinals 2004 Vanderbilt Head Coach 23-10 8-8 NCAA Regional Semifinals 2002 Vanderbilt Head Coach 11-18 3-13 — 2002 Vanderbilt Head Coach 15-15 6-10 NIT First Round^ 2001 Vanderbilt Head Coach 15-15 4-12 — 2000 Vanderbilt Head Coach 19-11 8-8 NIT First Round^ 2000 Vanderbilt Head Coach 16-15 7-11 — 2000 Vanderbilt Head Coach 25-6 16-2*# NCAA Second Round 1999 Illinois State Head Coach 25-6 16-2*# NCAA Second Round 1997 Illinois State Head Coach 22-12 13-5 NIT Second Round 1994 Illinois State Head Coach 20-13 13- | 2008 | Vanderbilt | Head Coach | 26-8 | 10-6 | NCAA First Round | | | |
| 2006 Vanderbilt Head Coach 17-13 7-9 NIT First Round 2005 Vanderbilt Head Coach 20-14 8-8 NCAA Regional Semifinals 2004 Vanderbilt Head Coach 23-10 8-8 NCAA Regional Semifinals 2002 Vanderbilt Head Coach 11-18 3-13 — 2002 Vanderbilt Head Coach 15-15 6-10 NIT First Round^ 2001 Vanderbilt Head Coach 15-15 4-12 — 2000 Vanderbilt Head Coach 19-11 8-8 NIT First Round^ 2000 Vanderbilt Head Coach 16-15 7-11 — 2000 Vanderbilt Head Coach 25-6 16-2*# NCAA Second Round 1999 Illinois State Head Coach 25-6 16-2*# NCAA Second Round 1997 Illinois State Head Coach 22-12 13-5 NIT Second Round 1994 Illinois State Head Coach 20-13 13- | 2007 | Vanderbilt | Head Coach | 22-12 | 10-6 | NCAA Regional Semifinals | | | |
| 2004 Vanderbilt Head Coach 23-10 8-8 NCAA Regional Semifinals 2003 Vanderbilt Head Coach 11-18 3-13 — 2002 Vanderbilt Head Coach 17-15 6-10 NIT First Round^ 2000 Vanderbilt Head Coach 15-15 4-12 — 2000 Vanderbilt Head Coach 19-11 8-8 NIT First Round 1999 Illinois State Head Coach 25-6 16-2# NCAA Second Round 1997 Illinois State Head Coach 25-6 16-2# NCAA First Round 1996 Illinois State Head Coach 22-12 13-5 NIT Quarterfinals 1996 Illinois State Head Coach 22-12 13-5 NIT Second Round 1994 Illinois State Head Coach 20-13 13-5 NIT Second Round 1992 Kansas Assistant 29-7 11-3• NCAA Second Round 1991 Kansas Assistant 27-5 <t< td=""><td></td><td></td><td>Head Coach</td><td>17-13</td><td>7-9</td><td><u>-</u></td></t<> | | | Head Coach | 17-13 | 7-9 | <u>-</u> | | | |
| 2003 Vanderbilt Head Coach 11-18 3-13 — 2002 Vanderbilt Head Coach 17-15 6-10 NIT First Round^ 2001 Vanderbilt Head Coach 15-15 4-12 — 2000 Vanderbilt Head Coach 19-11 8-8 NIT First Round 1999 Illinois State Head Coach 19-6 16-2 • # NCAA Second Round 1997 Illinois State Head Coach 25-6 16-2 • # NCAA Second Round 1996 Illinois State Head Coach 24-6 14-4 • # NCAA First Round 1995 Illinois State Head Coach 20-13 13-5 NIT Second Round 1994 Illinois State Head Coach 16-11 12-6 NCAA Final Four 1994 Illinois State Head Coach 16-11 13 • NCAA Second Round 1994 Kansas Assistant 29-7 11-3 • NCAA Second Round 1991 Kansas Assistant 27-8 10-4 • NCAA Second Round< | 2005 | Vanderbilt | Head Coach | 20-14 | 8-8 | NIT Quarterfinals | | | |
| 2003 Vanderbilt Head Coach 11-18 3-13 — 2002 Vanderbilt Head Coach 17-15 6-10 NIT First Round^ 2001 Vanderbilt Head Coach 15-15 4-12 — 2000 Vanderbilt Head Coach 19-11 8-8 NIT First Round 1999 Illinois State Head Coach 19-6 16-2 • # NCAA Second Round 1997 Illinois State Head Coach 25-6 16-2 • # NCAA Second Round 1996 Illinois State Head Coach 24-6 14-4 • # NCAA First Round 1995 Illinois State Head Coach 20-13 13-5 NIT Second Round 1994 Illinois State Head Coach 16-11 12-6 NCAA Final Four 1994 Illinois State Head Coach 16-11 13 • NCAA Second Round 1994 Kansas Assistant 29-7 11-3 • NCAA Second Round 1991 Kansas Assistant 27-8 10-4 • NCAA Second Round< | | Vanderbilt | Head Coach | 23-10 | | NCAA Regional Semifinals | | | |
| 2002 Vanderbilt Head Coach 17-15 6-10 NIT First Round^ 2001 Vanderbilt Head Coach 15-15 4-12 — 2000 Vanderbilt Head Coach 19-11 8-8 NIT First Round 1999 Illinois State Head Coach 16-15 7-11 — 1998 Illinois State Head Coach 25-6 16-2•# NCAA Second Round 1997 Illinois State Head Coach 24-6 14-4•# NCAA First Round 1996 Illinois State Head Coach 20-13 13-5 NIT Second Round 1995 Illinois State Head Coach 20-13 13-5 NIT Second Round 1994 Illinois State Head Coach 10-13 12-6 — 1994 Illinois State Head Coach 10-13 12-6 — 1994 Illinois State Head Coach 10-13 10-4 NCAA Final Four 1992 Kansas Assistant 27-8 11-3• < | | Vanderbilt | Head Coach | | 3-13 | _ | | | |
| 2000 Vanderbilt Head Coach 19-11 8-8 NIT First Round 1999 Illinois State Head Coach 16-15 7-11 — 1998 Illinois State Head Coach 25-6 16-2•# NCAA Second Round 1997 Illinois State Head Coach 24-6 14-4•# NCAA First Round 1996 Illinois State Head Coach 22-12 13-5 NIT Second Round 1995 Illinois State Head Coach 20-13 13-5 NIT Second Round 1994 Illinois State Head Coach 16-11 12-6 — 1993 Kansas Assistant 29-7 11-3• NCAA Final Four 1992 Kansas Assistant 27-5 11-3•# NCAA Second Round 1991 Kansas Assistant 27-8 10-4• NCAA Second Round 1980 Kansas Assistant 19-12 6-8 — 1981 Purdue Assistant 29-4 16-2• NCAA Se | 2002 | Vanderbilt | | 17-15 | 6-10 | NIT First Round^ | | | |
| 2000 Vanderbilt Head Coach 19-11 8-8 NIT First Round 1999 Illinois State Head Coach 16-15 7-11 — 1998 Illinois State Head Coach 25-6 16-2•# NCAA Second Round 1997 Illinois State Head Coach 24-6 14-4•# NCAA First Round 1996 Illinois State Head Coach 22-12 13-5 NIT Second Round 1995 Illinois State Head Coach 20-13 13-5 NIT Second Round 1994 Illinois State Head Coach 16-11 12-6 — 1993 Kansas Assistant 29-7 11-3• NCAA Final Four 1992 Kansas Assistant 27-5 11-3•# NCAA Second Round 1991 Kansas Assistant 27-8 10-4• NCAA Second Round 1980 Kansas Assistant 19-12 6-8 — 1981 Purdue Assistant 29-4 16-2• NCAA Se | | Vanderbilt | | | | _ | | | |
| 1999 Illinois State Head Coach 16-15 7-11 1998 Illinois State Head Coach 25-6 16-2●# NCAA Second Round 1997 Illinois State Head Coach 24-6 14-4●# NCAA First Round 1996 Illinois State Head Coach 22-12 13-5 NIT Quarterfinals 1995 Illinois State Head Coach 20-13 13-5 NIT Second Round 1994 Illinois State Head Coach 16-11 12-6 —— 1993 Kansas Assistant 29-7 11-3● NCAA Final Four 1992 Kansas Assistant 27-5 11-3●# NCAA Second Round 1991 Kansas Assistant 27-8 10-4● NCAA Final Four 1990 Kansas Assistant 27-8 10-4● NCAA Final Four 1990 Kansas Assistant 27-8 10-4● NCAA Second Round 1988 Purdue Assistant 29-4 16-2● NCAA Second Round 1988 Purdue Assistant 25-5 15-3● NCAA Second Round 1986 Purdue Assistant 22-10 11-7 NCAA Second Round 1986 Purdue Assistant 20-9 12-6 NCAA First Round 1987 Purdue Assistant 20-9 12-6 NCAA First Round 1988 Purdue Assistant 22-7 15-3● NCAA Second Round 1984 Purdue Assistant 22-7 15-3● NCAA First Round 1984 Purdue Assistant 21-9 11-7 NCAA First Round 1985 Purdue Player 18-14 11-7 NCAA Second Round 1982 Purdue Player 21-11 10-8 NIT Final Four 1980 Purdue Player 21-11 10-8 NIT Final Four 1980 Purdue Player 27-8 11-7# NCAA Final Four 1980 Purdue Player 27-8 11-7# NCAA Final Four 1979 Belleville J.C. Player 28-9 — NJCAA Tournament 1980 Purdue Player 27-8 11-15 NCAS A Final Four 1979 Belleville J.C. Player 28-9 — NJCAA Tournament 1980 Purdue Nordalis 4406-242 186-147 Totals at Vanderbilt (Head Coach) 123-63 75-33 Head Coach Totals 4406-242 186-147 Totals at Kansas (Assistant Coach) 132-37 49-21 | | Vanderbilt | | 19-11 | | NIT First Round | | | |
| 1998 Illinois State Head Coach 25-6 16-2●# NCAA Second Round 1997 Illinois State Head Coach 24-6 14-4●# NCAA First Round 1996 Illinois State Head Coach 22-12 13-5 NIT Quarterfinals 1995 Illinois State Head Coach 20-13 13-5 NIT Second Round 1994 Illinois State Head Coach 16-11 12-6 ——1993 Kansas Assistant 29-7 11-3● NCAA Final Four 1992 Kansas Assistant 27-5 11-3●# NCAA Second Round 1991 Kansas Assistant 27-8 10-4● NCAA Final Four* 1990 Kansas Assistant 30-5 11-3 NCAA Second Round 1980 Kansas Assistant 19-12 6-8 ——1988 Purdue Assistant 29-4 16-2● NCAA Sweet 16 1987 Purdue Assistant 29-4 16-2● NCAA Second Round 1986 Purdue Assistant 20-9 12-6 NCAA First Round 1984 Purdue Assistant 20-9 12-6 NCAA First Round 1984 Purdue Assistant 21-9 11-7 NCAA First Round 1982 Purdue Assistant 21-9 11-7 NCAA Second Round 1982 Purdue Player 18-14 11-7 NIT Final Four 1981 Purdue Player 21-11 10-8 NIT Final Four 1980 Purdue Player 27-8 11-7# NCAA Final Four* NCAA F | | Illinois State | Head Coach | 16-15 | 7-11 | <u> </u> | | | |
| 1997 Illinois State Head Coach 24-6 14-4●# NCAA First Round 1996 Illinois State Head Coach 22-12 13-5 NIT Quarterfinals 1995 Illinois State Head Coach 20-13 13-5 NIT Second Round 1994 Illinois State Head Coach 16-11 12-6 — 1993 Kansas Assistant 29-7 11-3● NCAA Final Four 1992 Kansas Assistant 27-5 11-3●# NCAA Second Round 1991 Kansas Assistant 27-8 10-4● NCAA Second Round 1991 Kansas Assistant 27-8 10-4● NCAA Second Round 1990 Kansas Assistant 19-12 6-8 — 1990 Kansas Assistant 19-12 6-8 — 1981 Purdue Assistant 29-4 16-2● NCAA Second Round 1987 Purdue Assistant 22-10 11-7 NCAA First Round </td <td></td> <td>Illinois State</td> <td>Head Coach</td> <td>25-6</td> <td></td> <td>NCAA Second Round</td> | | Illinois State | Head Coach | 25-6 | | NCAA Second Round | | | |
| 1996 Illinois State Head Coach 22-12 13-5 NIT Quarterfinals 1995 Illinois State Head Coach 20-13 13-5 NIT Second Round 1994 Illinois State Head Coach 16-11 12-6 —— 1993 Kansas Assistant 29-7 11-3 NCAA Final Four 1992 Kansas Assistant 27-5 11-3 MCAA Second Round 1991 Kansas Assistant 27-8 10-4 NCAA Final Four 1990 Kansas Assistant 30-5 11-3 NCAA Second Round 1990 Kansas Assistant 19-12 6-8 NCAA Second Round 1988 Purdue Assistant 29-4 16-2 NCAA Second Round 1987 Purdue Assistant 25-5 15-3 NCAA Second Round 1986 Purdue Assistant 22-10 11-7 NCAA First Round 1987 Purdue Assistant 20-9 12-6 NCAA First Round 1988 Purdue Assistant 22-7 15-3 NCAA First Round 1989 Purdue Assistant 21-9 11-7 NCAA First Round 1980 Purdue Assistant 21-9 11-7 NCAA First Round 1981 Purdue Assistant 21-9 11-7 NCAA Second Round 1982 Purdue Player 18-14 11-7 NCAA Second Round 1982 Purdue Player 21-11 10-8 NIT Final Four 1980 Purdue Player 27-8 11-7# NCAA First Round 1980 Purdue Player 27-8 11-7# NCAA Final Four 1980 Purdue Player 27-8 11-15 Totals at Vanderbilt (Head Coach) 123-63 75-33 Head Coach Totals 406-242 186-147 Totals at Kansas (Assistant Coach) 132-37 49-21 Totals at Purdue (Assistant Coach) 139-44 | | Illinois State | Head Coach | 24-6 | | | | | |
| 1995 Illinois State Head Coach 20-13 13-5 NIT Second Round 1994 Illinois State Head Coach 16-11 12-6 — 1993 Kansas Assistant 29-7 11-3 NCAA Final Four 1992 Kansas Assistant 27-5 11-3 NCAA Second Round 1991 Kansas Assistant 27-8 10-4 NCAA Final Four 1990 Kansas Assistant 30-5 11-3 NCAA Second Round 1989 Kansas Assistant 19-12 6-8 NCAA Second Round 1988 Purdue Assistant 29-4 16-2 NCAA Second Round 1987 Purdue Assistant 25-5 15-3 NCAA Second Round 1986 Purdue Assistant 22-10 11-7 NCAA First Round 1987 Purdue Assistant 20-9 12-6 NCAA First Round 1987 Purdue Assistant 22-7 15-3 NCAA First Round 1988 Purdue Assistant 21-9 11-7 NCAA First Round 1989 Purdue Assistant 21-9 11-7 NCAA First Round 1980 Purdue Assistant 21-9 11-7 NCAA First Round 1981 Purdue Player 18-14 11-7 NCAA Second Round 1982 Purdue Player 21-11 10-8 NIT Final Four 1980 Purdue Player 27-8 11-7# NCAA First Round 1980 Purdue Player 27-8 11-7# NCAA First Round 1980 Purdue Player 27-8 11-7# NCAA First Round 1980 Purdue Player 28-9 — NJCAA Tournament 1979 Belleville J.C. Player 28-9 — NJCAA Tournament 1979 Belleville J.C. Player 28-9 — NJCAA Tournament 1970 Totals at Vanderbilt (Head Coach) 123-63 75-33 Head Coach Totals 139-44 | | Illinois State | Head Coach | 22-12 | 13-5 | NIT Quarterfinals | | | |
| 1994 Illinois State Head Coach 16-11 12-6 — 1993 Kansas Assistant 29-7 11-3● NCAA Final Four 1992 Kansas Assistant 27-5 11-3●# NCAA Second Round 1991 Kansas Assistant 27-8 10-4● NCAA Second Round* 1990 Kansas Assistant 30-5 11-3 NCAA Second Round 1988 Purdue Assistant 19-12 6-8 — 1988 Purdue Assistant 29-4 16-2● NCAA Second Round 1987 Purdue Assistant 25-5 15-3● NCAA Second Round 1986 Purdue Assistant 22-10 11-7 NCAA First Round 1985 Purdue Assistant 20-9 12-6 NCAA First Round 1984 Purdue Assistant 22-7 15-3● NCAA First Round 1983 Purdue Assistant 21-9 11-7 NCAA Second Round 1982 Purdue Player 18-14 11-7 NIT Final Four 1981 Purdue Player | | | Head Coach | 20-13 | | NIT Second Round | | | |
| 1993 Kansas Assistant 29-7 11-3● NCAA Final Four 1992 Kansas Assistant 27-5 11-3●# NCAA Second Round 1991 Kansas Assistant 27-8 10-4● NCAA Final Four* 1990 Kansas Assistant 30-5 11-3 NCAA Second Round 1989 Kansas Assistant 19-12 6-8 —— 1988 Purdue Assistant 29-4 16-2● NCAA Sweet 16 1987 Purdue Assistant 25-5 15-3● NCAA Second Round 1986 Purdue Assistant 22-10 11-7 NCAA First Round 1985 Purdue Assistant 20-9 12-6 NCAA First Round 1984 Purdue Assistant 22-7 15-3● NCAA First Round 1984 Purdue Assistant 22-7 15-3● NCAA First Round 1983 Purdue Assistant 21-9 11-7 NCAA First Round 1982 Purdue Player 18-14 11-7 NCAA Second Round 1982 Purdue Player 21-11 10-8 NIT Final Four 1981 Purdue Player 21-11 10-8 NIT Final Four 1980 Purdue Player 27-8 11-7# NCAA First Round 1980 Purdue Player 28-9 — NJCAA Tournament 1979 Belleville J.C. Player 28-9 — NJCAA Tournament 1970 Totals at Vanderbilt (Head Coach) 123-63 75-33 Head Coach Totals 199-44 NGASistant Coach) 132-37 49-21 Totals at Purdue (Assistant Coach) 139-44 | | Illinois State | Head Coach | 16-11 | 12-6 | <u> </u> | | | |
| 1992 Kansas Assistant 27-5 11-3●# NCAA Second Round 1991 Kansas Assistant 27-8 10-4● NCAA Final Four* 1990 Kansas Assistant 30-5 11-3 NCAA Second Round 1989 Kansas Assistant 19-12 6-8 —— 1988 Purdue Assistant 29-4 16-2● NCAA Sweet 16 1987 Purdue Assistant 25-5 15-3● NCAA Second Round 1986 Purdue Assistant 25-5 15-3● NCAA Second Round 1986 Purdue Assistant 20-9 12-6 NCAA First Round 1985 Purdue Assistant 20-9 12-6 NCAA First Round 1984 Purdue Assistant 22-7 15-3● NCAA First Round 1983 Purdue Assistant 21-9 11-7 NCAA First Round 1983 Purdue Assistant 21-9 11-7 NCAA Second Round 1982 Purdue Player 18-14 11-7 NCAA Second Round 1981 Purdue Player 21-11 10-8 NIT Final Four 1980 Purdue Player 27-8 11-7# NCAA First Round 1980 Purdue Player 27-8 11-7# NCAA First Round 1980 Purdue Player 28-9 — NJCAA Final Four* 1979 Belleville J.C. Player 28-9 — NJCAA Tournament 1904 Totals at Vanderbilt (Head Coach) 123-63 75-33 Head Coach Totals 406-242 186-147 Totals at Kansas (Assistant Coach) 139-44 | | | | | | NCAA Final Four | | | |
| 1991 Kansas Assistant 27-8 10-4 NCAA Final Four* 1990 Kansas Assistant 30-5 11-3 NCAA Second Round 1989 Kansas Assistant 19-12 6-8 — 1988 Purdue Assistant 29-4 16-2 NCAA Sweet 16 1987 Purdue Assistant 25-5 15-3 NCAA Second Round 1986 Purdue Assistant 22-10 11-7 NCAA First Round 1985 Purdue Assistant 20-9 12-6 NCAA First Round 1984 Purdue Assistant 22-7 15-3 NCAA First Round 1983 Purdue Assistant 21-9 11-7 NCAA First Round 1983 Purdue Assistant 21-9 11-7 NCAA Second Round 1982 Purdue Player 18-14 11-7 NCAA Second Round 1982 Purdue Player 21-11 10-8 NIT Final Four 1981 Purdue Player 27-8 11-7# NCAA First Round 1980 Purdue Player 27-8 11-7# NCAA First Round 1979 Belleville J.C. Player 28-9 — NJCAA Tournament 1979 Belleville J.C. Player 28-9 — NJCAA Tournament 1970 Totals at Vanderbilt (Head Coach) 123-63 75-33 11-11-15 10 Totals at Kansas (Assistant Coach) 132-37 49-21 10 Totals at Purdue (Assistant Coach) 139-44 | | Kansas | Assistant | | | NCAA Second Round | | | |
| 1990 Kansas Assistant 30-5 11-3 NCAA Second Round 1989 Kansas Assistant 19-12 6-8 — 1988 Purdue Assistant 29-4 16-2 NCAA Sweet 16 1987 Purdue Assistant 25-5 15-3 NCAA Second Round 1986 Purdue Assistant 22-10 11-7 NCAA First Round 1985 Purdue Assistant 20-9 12-6 NCAA First Round 1984 Purdue Assistant 22-7 15-3 NCAA First Round 1984 Purdue Assistant 22-7 15-3 NCAA First Round 1983 Purdue Assistant 21-9 11-7 NCAA Second Round 1982 Purdue Player 18-14 11-7 NCAA Second Round 1981 Purdue Player 21-11 10-8 NIT Final Four 1981 Purdue Player 27-8 11-7# NCAA First Round NIT Final Four 1979 Belleville J.C. Player 28-9 — NJCAA First Round NIT Final Four NJCAA First Round 123-63 75-33 Head Coach Totals 406-242 186-147 Totals at Kansas (Assistant Coach) 132-37 49-21 Totals at Purdue (Assistant Coach) 139-44 | | Kansas | Assistant | | | | | | |
| 1988 Purdue Assistant 29-4 16-2● NCAA Sweet 16 1987 Purdue Assistant 25-5 15-3● NCAA Second Round 1986 Purdue Assistant 22-10 11-7 NCAA First Round 1985 Purdue Assistant 20-9 12-6 NCAA First Round 1984 Purdue Assistant 22-7 15-3● NCAA First Round 1983 Purdue Assistant 21-9 11-7 NCAA Second Round 1982 Purdue Player 18-14 11-7 NIT Final Four 1981 Purdue Player 21-11 10-8 NIT Final Four 1980 Purdue Player 27-8 11-7# NCAA Final Four* 1979 Belleville J.C. Player 28-9 — NJCAA Tournament Totals at Vanderbilt (Head Coach) 123-63 75-33 Head Coach Totals 406-242 186-147 Totals at Kansas (Assistant Coach) 139-44 < | 1990 | Kansas | Assistant | 30-5 | 11-3 | NCAA Second Round | | | |
| 1987 Purdue Assistant 25-5 15-3● NCAA Second Round 1986 Purdue Assistant 22-10 11-7 NCAA First Round 1985 Purdue Assistant 20-9 12-6 NCAA First Round 1984 Purdue Assistant 22-7 15-3● NCAA First Round 1983 Purdue Assistant 21-9 11-7 NCAA Second Round 1982 Purdue Player 18-14 11-7 NIT Final Four 1981 Purdue Player 21-11 10-8 NIT Final Four 1980 Purdue Player 27-8 11-7# NCAA Final Four 1979 Belleville J.C. Player 28-9 — NJCAA Tournament Totals at Vanderbilt (Head Coach) 283-179 111-115 Totals at Illinois State (Head Coach) 123-63 75-33 Head Coach Totals 406-242 186-147 Totals at Kansas (Assistant Coach) 132-37 49-21 | 1989 | Kansas | Assistant | 19-12 | 6-8 | <u> </u> | | | |
| 1987 Purdue Assistant 25-5 15-3● NCAA Second Round 1986 Purdue Assistant 22-10 11-7 NCAA First Round 1985 Purdue Assistant 20-9 12-6 NCAA First Round 1984 Purdue Assistant 22-7 15-3● NCAA First Round 1983 Purdue Assistant 21-9 11-7 NCAA Second Round 1982 Purdue Player 18-14 11-7 NIT Final Four 1981 Purdue Player 21-11 10-8 NIT Final Four 1980 Purdue Player 27-8 11-7# NCAA Final Four 1979 Belleville J.C. Player 28-9 — NJCAA Tournament Totals at Vanderbilt (Head Coach) 283-179 111-115 Totals at Illinois State (Head Coach) 123-63 75-33 Head Coach Totals 406-242 186-147 Totals at Kansas (Assistant Coach) 132-37 49-21 | 1988 | Purdue | Assistant | 29-4 | 16-2● | NCAA Sweet 16 | | | |
| 1985 Purdue Assistant 20-9 12-6 NCAA First Round 1984 Purdue Assistant 22-7 15-3 ● NCAA First Round 1983 Purdue Assistant 21-9 11-7 NCAA Second Round 1982 Purdue Player 18-14 11-7 NIT Final Four 1981 Purdue Player 21-11 10-8 NIT Final Four 1980 Purdue Player 27-8 11-7# NCAA Final Four* 1979 Belleville J.C. Player 28-9 — NJCAA Tournament Totals at Vanderbilt (Head Coach) 283-179 111-115 Totals at Illinois State (Head Coach) 123-63 75-33 Head Coach Totals 406-242 186-147 Totals at Kansas (Assistant Coach) 132-37 49-21 Totals at Purdue (Assistant Coach) 139-44 | 1987 | Purdue | Assistant | 25-5 | 15-3● | NCAA Second Round | | | |
| 1984 Purdue Assistant 22-7 15-3● NCAA First Round 1983 Purdue Assistant 21-9 11-7 NCAA Second Round 1982 Purdue Player 18-14 11-7 NIT Final Four 1981 Purdue Player 21-11 10-8 NIT Final Four 1980 Purdue Player 27-8 11-7# NCAA Final Four* 1979 Belleville J.C. Player 28-9 — NJCAA Tournament Totals at Vanderbilt (Head Coach) 283-179 111-115 Totals at Illinois State (Head Coach) 123-63 75-33 Head Coach Totals 406-242 186-147 Totals at Kansas (Assistant Coach) 132-37 49-21 Totals at Purdue (Assistant Coach) 139-44 | 1986 | Purdue | Assistant | 22-10 | 11-7 | NCAA First Round | | | |
| 1983 Purdue Assistant 21-9 11-7 NCAA Second Round 1982 Purdue Player 18-14 11-7 NIT Final Four 1981 Purdue Player 21-11 10-8 NIT Final Four 1980 Purdue Player 27-8 11-7# NCAA Final Four* 1979 Belleville J.C. Player 28-9 — NJCAA Tournament Totals at Vanderbilt (Head Coach) 283-179 111-115 Totals at Illinois State (Head Coach) 123-63 75-33 Head Coach Totals Totals at Kansas (Assistant Coach) 132-37 49-21 Totals at Purdue (Assistant Coach) 139-44 | 1985 | Purdue | Assistant | 20-9 | 12-6 | NCAA First Round | | | |
| 1982 Purdue Player 18-14 11-7 NIT Final Four 1981 Purdue Player 21-11 10-8 NIT Final Four 1980 Purdue Player 27-8 11-7# NCAA Final Four* 1979 Belleville J.C. Player 28-9 — NJCAA Tournament Totals at Vanderbilt (Head Coach) 283-179 111-115 Totals at Illinois State (Head Coach) 123-63 75-33 Head Coach Totals Totals at Kansas (Assistant Coach) 132-37 49-21 Totals at Purdue (Assistant Coach) 139-44 | 1984 | Purdue | Assistant | 22-7 | 15-3● | NCAA First Round | | | |
| 1981 Purdue Player 21-11 10-8 NIT Final Four 1980 Purdue Player 27-8 11-7# NCAA Final Four* 1979 Belleville J.C. Player 28-9 — NJCAA Tournament Totals at Vanderbilt (Head Coach) 283-179 111-115 Totals at Illinois State (Head Coach) 123-63 75-33 Head Coach Totals 406-242 186-147 Totals at Kansas (Assistant Coach) 132-37 49-21 Totals at Purdue (Assistant Coach) 139-44 | 1983 | Purdue | Assistant | 21-9 | 11-7 | NCAA Second Round | | | |
| 1980 Purdue Player 27-8 11-7# NCAA Final Four* 1979 Belleville J.C. Player 28-9 — NJCAA Tournament Totals at Vanderbilt (Head Coach) 283-179 111-115 Totals at Illinois State (Head Coach) 123-63 75-33 Head Coach Totals 406-242 186-147 Totals at Kansas (Assistant Coach) 132-37 49-21 Totals at Purdue (Assistant Coach) 139-44 | 1982 | Purdue | Player | 18-14 | 11-7 | NIT Final Four | | | |
| 1979 Belleville J.C. Player 28-9 — NJCAA Tournament Totals at Vanderbilt (Head Coach) 283-179 111-115 Totals at Illinois State (Head Coach) 123-63 75-33 Head Coach Totals 406-242 186-147 Totals at Kansas (Assistant Coach) 132-37 49-21 Totals at Purdue (Assistant Coach) 139-44 | 1981 | Purdue | Player | 21-11 | 10-8 | NIT Final Four | | | |
| Totals at Vanderbilt (Head Coach)283-179111-115Totals at Illinois State (Head Coach)123-6375-33Head Coach Totals406-242186-147Totals at Kansas (Assistant Coach)132-3749-21Totals at Purdue (Assistant Coach)139-44 | 1980 | Purdue | Player | 27-8 | 11-7# | NCAA Final Four* | | | |
| Totals at Illinois State (Head Coach) 123-63 75-33 Head Coach Totals 406-242 Totals at Kansas (Assistant Coach) 132-37 Totals at Purdue (Assistant Coach) 139-44 | 1979 | Belleville J.C. | Player | 28-9 | _ | NJCAA Tournament | | | |
| Head Coach Totals406-242186-147Totals at Kansas (Assistant Coach)132-3749-21Totals at Purdue (Assistant Coach)139-44 | Totals | at Vanderbilt (I | Head Coach) | 283-179 | 111-115 | | | | |
| Totals at Kansas (Assistant Coach) 132-37 49-21 Totals at Purdue (Assistant Coach) 139-44 | Totals | at Illinois State (H | lead Coach) | 123-63 | 75-33 | | | | |
| Totals at Purdue (Assistant Coach) 139-44 | Head (| Coach Totals | | 406-242 | 186-147 | | | | |
| | Totals | at Kansas (Assista | ant Coach) | 132-37 | 49-21 | | | | |
| | | , | , | 139-44 | | | | | |
| | | , | , | | | | | | |
| Regular season conference champions; # Conference tournament champions; * Lost in National | • Regi | | | | | | | | |
| Championship game; ^ Included an Opening Round play-in game that Vanderbilt won over Houston. | Champ | oionship game; / | \ Included an Open | ing Round play- | in game that Vand | lerbilt won over Houston. | | | |

| GAME TEN | I/GEORGIA TECH |
|----------|--|
| 25 | In 33 seasons, his teams have made 25 tournament appearances, including 19 NCAA berths and three Final Fours. |
| 24 | 20-Win Seasons in his career and 12 conference championships. |
| 7 | 20-Win Seasons in last 10 seasons and total number of 20-win seasons at Vanderbilt, the most of any Commodore coach. |
| 283 | Number of victories at Vanderbilt. Now winningest all-time Vanderbilt coach, surpassing legendary VU mentor Roy Skinner vs. Lipscomb on November 15, 2013. |
| 406 | Total victories as a head coach. |
| 3 | SEC Players of the Year in his 13- year tenure - Dan Langhi (2000), Derrick Byers (2007), Shan Foster (2008). |
| 24 | All-SEC Performers during his time at Vanderbilt. |
| 3 | Consecutive trips to the NCAA Tournament (2010, 2011, 2012), the first time Vanderbilt has accomplished the feat. |
| 6 | NCAA Tournaments in the last nine seasons. |
| 2 | Sweet 16 appearances as Commodore mentor (2004, 2007). |
| 42 | At Vanderbilt, all 42 of his seniors either have earned or are currently working toward their college degree. |
| 61 | The Commodores won their first SEC Tournament crown in 61 years after defeating #1 Kentucky in final in 2012. |
| 2 | Only two losing seasons as a player or coach in 33 years. |











LAST TIME OUT

Box Score vs. Austin Peay

Official Basketball Box Score -- Game Totals -- Final Statistics **Austin Peay vs Vanderbilt** 12/17/13 8 p.m. at Nashville, Tenn. (Memorial Gym)

Austin Peay 56 ● 5-6

| | | | Total | 3-Ptr | | Rel | ooun | ds | | | | | | | |
|----|------------------|---|--------|--------|--------|-----|------|-----|----|----|---|----|-----|-----|-----|
| ## | Player | | FG-FGA | FG-FGA | FT-FTA | Off | Def | Tot | PF | TP | Α | TO | Blk | Stl | Min |
| 10 | TRIGGS, Will | f | 3-15 | 0-1 | 5-6 | 4 | 4 | 8 | 3 | 11 | 1 | 3 | 0 | 1 | 31 |
| 24 | DYSON, Ed | f | 1-9 | 0-3 | 0-0 | 0 | 6 | 6 | 2 | 2 | 2 | 2 | 0 | 0 | 36 |
| 05 | HORTON, Chris | С | 8-11 | 0-0 | 0-0 | 5 | 5 | 10 | 1 | 16 | 0 | 0 | 1 | 1 | 32 |
| 04 | BETRAN, Travis | g | 3-13 | 1-4 | 1-1 | 0 | 1 | 1 | 1 | 8 | 0 | 0 | 0 | 1 | 29 |
| 22 | SMITH, Demarius | g | 3-5 | 2-2 | 1-2 | 1 | 1 | 2 | 5 | 9 | 1 | 4 | 0 | 3 | 21 |
| 01 | GARMON, Fred | | 0-0 | 0-0 | 0-0 | 0 | 1 | 1 | 2 | 0 | 2 | 2 | 0 | 1 | 15 |
| 02 | WILLIAMS, Zavion | | 4-9 | 0-3 | 0-1 | 0 | 1 | 1 | 3 | 8 | 1 | 0 | 0 | 1 | 20 |
| 15 | FREEMAN, Chris | | 0-1 | 0-0 | 0-0 | 0 | 1 | 1 | 0 | 0 | 0 | 1 | 1 | 1 | 6 |
| 23 | MBOUP, Serigne | | 1-4 | 0-0 | 0-0 | 3 | 3 | 6 | 2 | 2 | 1 | 2 | 1 | 0 | 10 |
| | Team | | | | | 2 | 0 | 2 | | | | | | | |
| | Totals | Ī | 23-67 | 3-13 | 7-10 | 15 | 23 | 38 | 19 | 56 | 8 | 14 | 3 | 9 | 200 |

FG % 1st Half: 9-35 25.7% 2nd half: 14-32 43.8% Game: 23-67 34.3% 3FG % 1st Half: 1-6 FT % 1st Half: 3-3 16.7% 2nd half: 2-7 100.0 2nd half: 4-7 Game: 3-13 23.1% Game: 7-10 70.0% 28.6% 57.1%

Deadball Rebounds

Vanderbilt 58 ● 6-3

| | | Total | 3-Ptr | | Rel | oour | ds . | | | | | | | |
|----|-----------------|--------|--------|--------|-----|------|------|----|----|---|----|-----|-----|-----|
| ## | Player | FG-FGA | FG-FGA | FT-FTA | Off | Def | Tot | PF | TP | Α | TO | Blk | Stl | Min |
| 00 | ODOM, Rod f | 4-12 | 1-8 | 2-2 | 3 | 6 | 9 | 1 | 11 | 2 | 1 | 0 | 0 | 39 |
| 34 | MOATS, Shelby f | 0-2 | 0-1 | 0-0 | 0 | 4 | 4 | 3 | 0 | 1 | 0 | 2 | 0 | 15 |
| 30 | JONES, Damian | 4-6 | 0-0 | 4-7 | 3 | 4 | 7 | 2 | 12 | 0 | 1 | 2 | 0 | 27 |
| 01 | MCCLELLAN, Eric | 4-10 | 0-1 | 1-2 | 1 | 7 | 8 | 2 | 9 | 2 | 6 | 0 | 2 | 26 |
| 24 | PARKER, Dai-Jon | 1-5 | 0-2 | 0-0 | 0 | 2 | 2 | 0 | 2 | 3 | 3 | 1 | 0 | 30 |
| 03 | KORNET, Luke | 2-4 | 2-3 | 0-0 | 1 | 1 | 2 | 1 | 6 | 0 | 1 | 1 | 1 | 14 |
| 11 | FULLER, Kyle | 2-8 | 1-5 | 5-6 | 0 | 2 | 2 | 3 | 10 | 0 | 3 | 0 | 1 | 25 |
| 35 | SIAKAM, James | 2-4 | 0-0 | 4-7 | 3 | 4 | 7 | 2 | 8 | 1 | 3 | 3 | 1 | 24 |
| | Team | | | | 1 | 1 | 2 | | | | 1 | | | |
| | Totals | 19-51 | 4-20 | 16-24 | 12 | 31 | 43 | 14 | 58 | 9 | 19 | 9 | 5 | 200 |

FG % 1st Half: 8-26 30.8% 2nd half: 11-25 44.0% 3FG % 1st Half: 2-12 16.7% 2nd half: 2-8 25.0% FT % 1st Half: 2-5 40.0% 2nd half: 14-19 73.7% Game: 19-51 37.3% Game: 4-20 20.0% Game: 16-24 66.7%

Deadball

Officials: Kevin Fehr, Byron Jarrett, Lamar Simpson Technical fouls: Austin Peay-None. Vanderbilt-None.

Attendance: 8422

| Score by periods | 1st | 2nd | Total |
|------------------|-----|-----|-------|
| Austin Peay | 22 | 34 | 56 |
| Vanderbilt | 20 | 38 | 58 |

Last FG - AP 2nd-00:09, VU 2nd-02:14. Largest lead - AP by 4 2nd-19:43, VU by 6 1st-08:46.

| | In | Off | 2nd | Fast | |
|--------|-------|-----|--------|-------|-------|
| Points | Paint | T/O | Chance | Break | Bench |
| AP | 34 | 12 | 12 | 4 | 10 |
| VU | 26 | 9 | 9 | 9 | 24 |

Score tied - 7 times Lead changed - 6 times.

RECAP & NOTES

NASHVILLE - Kyle Fuller scored all 10 of his points in the final 6:22 including 5 of 6 free throws to help host Vanderbilt defeat neighboring Austin Peay 58-56 on Tuesday night.

Freshman Damian Jones scored 12 points, and Rod Odom added 11 points and nine rebounds for the Commodores (6-3).

Chris Horton's 16 points and 10 rebounds led the Governors (5-6), while Will Triggs chipped in 11 points.

Fuller sank a pair of free throws with 15.8 seconds remaining for a 57-53 advantage. But Travis Betran hit a long 3-pointer to trim it to 58-56 before Fuller hit his final foul shot with 8.2 seconds left. Peay missed a chance at the buzzer.

Demarius Smith's 3-pointer pulled Austin Peay even at 50-50, but Fuller made a steal and drove the lane for the go-ahead score. After a James Siakam block, Fuller's first free throws gave the Commodores a 54-50 lead with 1:23 to play.

The Governors' Zavion Williams had three straight baskets including two transition scores to push Peav ahead 43-41. Fuller's 3-pointer ended the drought for a 44-43 cushion and Siakam scored Vanderbilt's next six points for a 50-47 margin.

Siakam didn't play the first 10 minutes for Vanderbilt. which was already down to eight scholarship players after losing redshirt junior Josh Henderson for the season. Henderson suffered a severe knee injury in the Commodores' last outing, 12 days ago in a win over Marshall.

Austin Peay extended its 22-20 halftime lead to 24-20 on Triggs' basket to open the second half. But Vanderbilt went on a 6-0 spurt to retake the lead on two straight baskets by Jones.

Peay's Smith picked up back-to-back fouls for his third and fourth fouls with 13:37 to play, and Jones hit both free throws for a 33-30 lead.

Vanderbilt's Eric McClellan opened the game by scoring the first four points on fast breaks including a dunk. Smith, however, hit a 3-pointer for Peay and Horton's bucket gave the Govs a 5-4 lead.

Seven-foot freshman Luke Kornet, playing center, hit a pair of 3-pointers that put the Commodores back up 7-5 and ahead 14-11 after Horton's baseline jumper tied it 11-11. The second trey started a 6-0 Commodores run for the biggest lead of the first half at 17-11.

Betran's three-point play put the Govs on top 20-18 on a high layup that almost hit the top of the backboard. Jones charged on the other end for his second straight foul.

Jones' basket tied it 20-20, however, to break a nearly 8-minute stretch without a field goal for Vanderbilt. But Horton's inside bucket gave Austin Peay the halftime lead 22-20 to cap a 7-2 run.







2013-14 Roster

| No. | Name | Pos. | Ht. | Wt. | ClYr | Hometown (Previous School) |
|-----|----------------|------|------|-----|---------|--|
| 0 | Rod Odom | F | 6-9 | 212 | Sr 4th | Central Islip, N.Y. (Middlesex School (Mass.)) |
| 1 | Eric McClellan | G | 6-4 | 188 | R-So3rd | Austin, Texas (University of Tulsa) |
| 3 | Luke Kornet | F | 7-0 | 216 | Fr1st | Lantana, Texas (Liberty Christian) |
| 10 | Nathan Watkins | G | 6-5 | 195 | So2nd | Brentwood, Tenn. (Ensworth School) |
| 11 | Kyle Fuller | G | 6-1 | 188 | Sr4th | Moreno Valley, Calif. (Rancho Verde) |
| 14 | Carter Josephs | G | 6-0 | 185 | So2nd | San Antonio, Texas (Tom C. Clark) |
| 24 | Dai-Jon Parker | G | 6-3 | 190 | Jr3rd | Baton Rouge, La. (Milton (Ga.)) |
| 30 | Damian Jones | F/C | 6-10 | 235 | Fr1st | Baton Rouge, La. (Scotlandville Magnet) |
| 34 | Shelby Moats | F | 6-8 | 227 | Jr3rd | Waconia, Minn. (Waconia) |
| 35 | James Siakam | F | 6-7 | 215 | R-Jr4th | Douala, Cameroon (Brehm Prep (III.)) |
| 40 | Josh Henderson | С | 6-11 | 231 | R-Jr4th | Roanoke, Va. (Cave Spring) |

COACHING STAFF

| Head Coach | Kevin Stallings (Purdue, 1982) - 15th |
|------------------------------|---|
| Assistant Coach | David Cason (Illinois State, 1995) - 3rd |
| Assistant Coach | Yanni Hufnagel (Cornell, 2006) - 1st |
| Assistant Coach Tom | Richardson (St. Xavier (III.), 1977) - 11th |
| Director of Operations | |
| Director of Video Operations | SJulian Terrell (Vanderbilt, 2006) - 1st |

SUPPORT STAFF

| Athletic Communications Di | r Andy Boggs (Florida State, 1998) |
|----------------------------|---|
| Academic Support | Neal Clark (Kentucky, 1992) |
| Athletic Trainer | Shannon Gordon (Indiana State, 1992) |
| Strength and Conditioning | Garry Christopher (Baylor, 2008) |

PRONUNCIATION GUIDE

| KAY-Sahn | David Cason |
|------------|----------------|
| DAY-Jon | Dai-Jon Parker |
| See-OCK-em | James Siakam |

ROSTER BY CLASS

| Seniors (2) Kyle Fuller Rod Odom | Moreno Valley, Calif. Central Islip, N.Y. |
|---|--|
| Juniors (4) Josh Henderson Shelby Moats Dai-Jon Parker James Siakam | Waconia, Minn. Baton Rouge, La. |
| Sophomores (3) Carter Josephs Eric McClellan Nathan Watkins | Austin, Texas |
| Freshman (2) Damian Jones Luke Kornet | o , |





Memorial Magic - The Home To Vanderbilt Hoops Since 1952

HISTORIC MEMORIAL GYMNASIUM IN 62ND SEASON

Storied Memorial Gymnasium is in its 62nd season as the host venue of Vanderbilt basketball. The SEC's most historic hoops setting has played host to more than 850 men's contests as well as the 1984 and 1991 SEC Tournaments and 40 men's and women's NCAA Tournament contests (since the early 1980s).

As the oldest gymnasium in the SEC, Memorial Gymnasium is renown for its end zone benches, raised floor and unique atmosphere. It was dedicated in 1952 as a memorial to all Vanderbilt men and women who served in World War II. It was built by the late master architect Edwin Keeble, who was commissioned to build a combination gymnasium/concert hall.

| .784 | All-time winning percentage at Memorial Gym (737-203). |
|--------|--|
| 191 | Career wins at Memorial Gym for Kevin Stallings, and is now the facility's all-time wins leader. |
| .903 | Winning percentage against non-conference opponents since 1990 (186-20). |
| 119-13 | Stallings' non-conference record at home. |
| 6 | Undefeated seasons at home. |

Winningest Coaches at Memorial Gymnasium

| Coach | Yrs | Record |
|----------------------------------|-----|--------|
| 1 Kevin Stallings (2000-Present) | 15 | 191-53 |
| 2. Roy Skinner (1959, 1962-76) | 16 | 181-41 |
| 3. Bob Polk (1948-58, 1960-61) | 8 | 96-15 |
| 4. C.M. Newton (1982-89) | 8 | 91-37 |
| 5. Jan van Breda Kolff (1994-99) | 6 | 75-20 |
| 6. Eddie Fogler (1990-93) | 4 | 54-12 |

Stallings' Year-By-Year Record At Memorial Gym

| Year | Won | Lost |
|---------|-----|------|
| 2013-14 | 4 | 0 |
| 2012-13 | 9 | 6 |
| 2011-12 | 13 | 5 |
| 2010-11 | 14 | 3 |
| 2009-10 | 14 | 2 |
| 2008-09 | 13 | 4 |
| 2007-08 | 19 | 0 |
| 2006-07 | 14 | 3 |
| 2005-06 | 10 | 6 |
| 2004-05 | 17 | 2 |
| 2003-04 | 15 | 2 |
| 2002-03 | 10 | 6 |
| 2001-02 | 13 | 4 |
| 2000-01 | 12 | 7 |
| 1999-00 | 14 | 3 |
| | | |

ANNUAL ATTENDANCE FIGURES

| ce <u>Average</u> |
|-------------------|
| - |
| 11,221 |
| 14,046 |
| 14,293 |
| 14,192 |
| 14,104 |
| 14,214 |
| 13,630 |
| 13,532 |
| 13,170 |
| 13,374 |
| 12,113 |
| 11,734 |
| 12,757 |
| 13,343 |
| 13,266 |
| 14,727 |
| 15,027 |
| 14,125 |
| 14,867 |
| 15,168 |
| 15,317 |
| |
| 14,388 |
| 14,831 |
| 15,126 |
| 15,246 |
| 15,377 |
| 14,539 |
| 14,229 |
| 13,613 |
| 15,050 |
| 15,046 |
| 14,633 |
| 15,160 |
| 15,417 |
| 15,547 |
| 14,915 |
| 16,568 |
| 15,042 |
| 14,923 |
| 15,584 |
| 14,577 |
| 13,352 |
| 14,473 |
| 14,861 |
| 10,589 |
| 10,697 |
| 8,797 |
| 8,910 |
| 8,214 |
| 5,947 |
| 6,598 |
| 5,920 |
| 6,507 |
| 5,758 |
| |

^ First year capacity increased from 14,168 to 14,316; * First year capacity decreased from 15,311 to 14,168









<u>VANDERBILT</u> ATHLETIC COMMUNICATIONS

INTERVIEW POLICY

Vanderbilt head coach Kevin Stallings and selected Vanderbilt players will be available to the media before practice on a weekly basis during the non-conference season, and bi-weekly during the SEC season.

The times for those media sessions will be emailed to media members in advance of those pre-practice interviews.

Media may photograph the first 20 minutes of practice.
All practices are closed to the public.

POSTGAME INTERVIEW POLICY

Vanderbilt head coach Kevin Stallings will enter the Memorial Gym interview room after the NCAA-mandated 10-minute cooling off period, followed by Vanderbilt players. Visiting coach and player interviews will be at the discre-

VUCOMMODORES.COM

tion of the visiting SID.

The official website of Vanderbilt athletics, vucommodores.com, includes pregame notes, season statistics, videos of press conferences and meetings with the media, live stats, twitter feeds, and streaming audio and video of everything that is Commodore athletics.

@VANDYMBB

The official Twitter feed of Vanderbilt men's basketball, follow the latest information and get breaking news on Commodore basketball.

| QUICK F | ACTS |
|---|--|
| Location | Nashville, Tenn. |
| Founded | 1873 |
| Conference | |
| Enrollment | , |
| Nickname | |
| Colors | |
| Home Arena Memo | |
| Chancellor | |
| Vice Chancellor | |
| Faculty Rep. | Richard McCarty |
| Basketball Staff | |
| Head Coach | Kevin Stallings |
| Record Overall | • |
| Record at Vanderbilt | \ <i>'</i> |
| Assistant Coaches Davi | ' ' / |
| | Tom Richardson, |
| Director of Operations | Dan Cage |
| Athletic Trainer | Shannon Gordon |
| Academic Counselor | |
| Administrative Assistant | |
| Strength and Conditioning Coa | |
| Office Number | (615) 322-6530 |
| AUL 1-11- O | |
| Athletic Communications | |
| Men's Basketball SID Media Relations Address | |
| | 2601 Jess Neely Dr. Nashville. TN 37212 |
| Office Phone | |
| Office Fax | ` ' |
| 011100 1 ux | (010) 070 7007 |

| SIAKAM | Redshirt junior forward James Siakam tallied his first career double- double with a 18-point, 13-rebound performance against Lipscomb, and has scored in double figures three times this season and leads the team in blocks with 10 on the season. |
|-----------------------|---|
| INTER NATIONAL | The Commodores are represented by two countries on this year's roster - the United States and Cameroon (James Siakam) - to continue Vanderbilt's line of foreign players. VU has had a player from outside of the United States on its roster for every season dating back to the 1996-97 campaign. |
| ODOM | Senior forward Rod Odom is second on the team in scoring with 12.8 points per game, and is shooting 42.9% from three this year, 50 percentage points more than his career percentage (37.9). He is 2nd in the SEC in 3 Point FG % (.429) and 3rd in 3's made (2.7/game). |
| 95 | Vanderbilt returned 95 starts among the seven returning scholarship players from a year ago. Last year entering the season, the team returned three starts (2 by Rod Odom, 1 by Kyle Fuller). |
| 80TH SEC SEASON | The Commodores are now playing in their 80th season in the Southeastern Conference. Vanderbilt is a charter member of the league. |
| 119-13 | Coach Stallings' record at Memorial Gym in non- conference games (15 years). |
| 80-72 | Vanderbilt is 80-72 all-time against current members of the Atlantic Coast Conference. |

| <u>2013-14 TRENDS</u> |
|--|
| Winning Opening Tip3-2 |
| Losing Opening Tip |
| VU Scores First6-3 |
| Opponent Scores First |
| Trailing at Halftime |
| Tied at Halftime |
| Leading with Five Minutes Remaining4-1 |
| Trailing with Five Minutes Remaining2-2 |
| Tied with Five Minutes Remaining |
| Trailing with Two Minutes Remaining |
| Tied with Two Minutes Remaining1-0 |
| Overtime0-1 |
| Games Decided by Three Points or Less2-0 |
| Games Decided by 4-10 Points |
| Games Decided by 11-20 Points1-0 Games Decided by 21-plus Points0-0 |
| VU Shoots 50% or Better2-0 |
| VU Shoots 40% or Better5-2 |
| VU Shoots Lower Than 40%1-1 |
| Opponent Shoots 50% or Better |
| Opponent Shoots 40% or Better5-3 Opponent Shoots Lower Than 40%1-0 |
| VU Outshoots Opponent6-2 |
| VU Outshot by Opponent0-1 |
| Shoot Same Percentage0-0 |
| VU Scores 70 Points or More4-1 |
| VU Scores Less Than 70 Points2-2 VU Scores 80 Points or More2-0 |
| VU Scores 90 Points or More |
| Opponent Scores 70 Points or More1-2 |
| Opponent Scores Less Than 70 Points5-1 |
| Opponent Scores 80 Points or More1-1 |
| Opponent Scores 90 Points or More |
| Makes More 3-Pointers Than Opponent |
| 3-Pointers are Equal1-2 |
| Outrebounds Opponent |
| Outrebounded by Opponent1-1 |
| Rebounds are Equal |
| Playing on National TV0-3 Playing on Regional TV1-0 |
| Playing on Weekday5-3 |
| Playing on Weekend1-0 |
| Game Tips Before 6 p.m. CT (afternoons)2-0 |
| Game Tips After 6 p.m. CT (evenings) |
| In White Uniforms5-1 In Black Uniforms1-2 |
| In Gold Uniforms |
| In November4-2 |
| In December2-1 |
| In January0-0 |
| In February |
| Home 4-0 |
| Neutral 2-1 |
| Away0-2 |
| Conferences |
| vs. Non-Conference |
| Sun Belt 1-0 Atlantic Sun 1-0 |
| Big East0-2 |
| MEAC1-0 |
| WCC1-0 |
| Big 120-1 |
| C-USA |
| Lineups |
| Odom, Siakam, Henderson, McClellan, Parker2-0 |
| Odom, Siakam, Henderson, McClellan, Fuller0-1 |
| Odom, Siakam, Jones, McClellan, Parker |
| Odom, Siakam, Jones, McClellan, Fuller2-1 Odom, Moats, Jones, McClellan, Parker1-0 |
| Ouom, ividais, junes, ividuitiiaii, faikti I-U |









About Georgia Tech

QUICK FACTS

| Location | Atlanta, Ga. |
|--------------------|---------------------------|
| Founded | 1885 |
| Conference | Atlantic Coast |
| Enrollment | 21,000 |
| Nickname | Yellow Jackets |
| Colors | Old Gold and White |
| Home Arena | McCamish Pavilion (8,600) |
| President | Dr. G.P. "Bud" Peterson |
| Athletics Director | Mike Bobinski |
| Basketball Staff | |

| Dasketban Otan | |
|------------------------|-----------------------------|
| Head Coach | Brian Gregory |
| Record Overall | 214-135 (11) |
| Record at Georgia Tech | 42-41 (3) |
| Assistant Coaches | Chad Dollar, Josh Postorino |
| | Billy Schmid |

- Georgia Tech is 8-3 on the season and has won three consecutive games.
- Marcus Georges-Hunt leads the Jackets in scoring with 12.7 points per game, with three others also averaging double figures - Trae Golden (12.6), Robert Carter, Jr. (11.0), and Daniel Miller (10.1).
- The Commodores own a 38-33 advantage in the overall series, and a 13-1 record against the Yellow Jackets in Memorial Gym. Georgia Tech and Vanderbilt were both charter members of the SEC in 1932, with the Jackets leaving the league in 1964.
- Since Georgia Tech left the conference in 1964, the teams have met five other times, with the Jackets winning three of the five meetings. The last meeting came on December 6, 2008, a game Georgia Tech won, 63-51, in Atlanta.
- Guard Trae Golden is 2-1 against the Commodores at Memorial Gym. The UT transfer averaged 5.7 ppg in those three games.

| Stat Comparison | | | | | | | | |
|--------------------|-----------|---------------|--|--|--|--|--|--|
| | VU All | GaTech All | | | | | | |
| Record | 6-3 | 8-3 | | | | | | |
| Scoring Offense | 71.8 | 74.1 | | | | | | |
| Scoring Defense | 69.8 | 64.9 | | | | | | |
| Scoring Margin | +2.0 | +9.2 | | | | | | |
| FG% | .461 | .449 | | | | | | |
| FG% Defense | .414 | .383 | | | | | | |
| 3FG% | .322 | .314 | | | | | | |
| 3FG% Defense | .302 | .309 | | | | | | |
| Free Throw % | .627 | .710 | | | | | | |
| Rebounding | 38.1 | 40.5 | | | | | | |
| Rebounding Margin | +3.0 | +7.6 | | | | | | |
| Turnovers/game | 15.0 | 13.0 | | | | | | |
| Opponent Turnovers | 11.1 | 12.2 | | | | | | |
| Steals | 4.2 | 6.9 | | | | | | |
| Blocks | 4.0 | 4.5 | | | | | | |
| | | | | | | | | |

VANDERBILT RADIO NETWORK

FISHER, THOMPSON COURTSIDE TO CALL ACTION ON VANDERBILT RADIO NETWORK FROM IMG COLLEGE

Joe Fisher and Tim Thompson are back at courtside this season, describing the action of every Commodore game to Vanderbilt followers throughout the Southeast.

Fisher, the Voice of the Commodores, will anchor Vanderbilt play-by-play for the 16th consecutive year.

A Nashville native, Fisher also handles the play-byplay broadcasting duties for Commodore football and a select number of baseball games. He also serves as the Director of Broadcasting for Vanderbilt Student Athletics.

Prior to working for Vanderbilt, Fisher served as a television sports anchor in the Nashville market (1987-1996), with stints at WSMV-4 and WKRN-2. He also worked in the public relations field for two years.

Thompson, who is in his 13th year providing color commentary, played for Vanderbilt from 1975-79, receiving the Outstanding Leader and Civitan Sportsmanship Awards. He currently works with Nike College Sports Marketing.

Broadcast Engineer Bob Horner is in his 31st year courtside producing broadcasts of Commodore basketball. During his tenure, Horner has worked more than 750 games for Vanderbilt.

The broadcasts are produced by IMG College, the exclusive multi-media rightsholder for Vanderbilt. Jeff Miller is the general manager.

Radio Affiliates

| WLAC 1510-AM | Nashville* |
|--------------|--------------|
| WNSR 560-AM | Nashville |
| WNSR 95.9-FM | Nashville |
| WSLV 1110-AM | Ardmore |
| WQSV 790-AM | Ashland City |
| WDEF 1370-AM | Chattanooga |
| WEKR 1240-AM | Fayetteville |
| WJJM 1490-AM | Lewisburg |
| WMSR 1320-AM | Manchester |
| WOWW 1430-AM | Memphis |
| WOWW 97.7 FM | Memphis |
| | |

* Commodore Flagship Station

874

Vanderbilt has made a 3-pointer in 874 consecutive games, a streak which began at the inception of the 3-point line in 1986-87. The Commodores rank second only to UNLV for the longest streak in Division I basketball. Vanderbilt, UNLV and Princeton are the only three schools in college basketball to have made at least one 3-pointer in every game played since the 3-point line was implemented.

EUROPE

In August, the Commodores ventured to Greece and Italy for a 10-day tour of the two countries, which included two games against a French Division I All-Star team in Greece and two against an Italian Division III squad in Rome. Vanderbilt came away 4-0 on the trip. Freshman Damian Jones, who only played in the two games in Greece because of a school obligation, led the team with 13 points per game. In four games, Eric McClellan averaged 12.3 points per game, Rod Odom 11.5 points per contest, Dai-Jon Parker 10.3 per game, and Josh Henderson 10.0 points per game.

NLI'S

Vanderbilt head basketball coach Kevin Stallings announced the signings of Wade Baldwin IV (6'2 guard, Metuchen, N.J.), Matthew Fisher-Davis (6'5 guard, Charlotte, N.J.), and Riley LaChance (6'2 guard, Brookfield, Wisc.) to National Letters of Intent in November. The three, all ranked in the top 100 by national scouting services, comprise a class that is ranked number 24 in the country by ESPN and number 26 by Rivals.com.

STAFF ADDITIONS

Head coach Kevin Stallings added assistant coach Yanni Hufnagel to his staff over the summer after the departure of longtime assistant Brad Frederick, who took a position at his alma mater, the University of North Carolina. Hufnagel was an assistant at Harvard for four seasons prior to his arrival in Nashville. Coach Stallings also added former Vanderbilt standout Julian Terrell as his Director of Video Operations after an eightyear professional career. Terrell starred for Stallings' Commodores from 2003-06 and helped lead Vanderbilt to the Sweet 16 in 2004.

FRESHMAN CENTERS

Damian Jones is averaging 9.6 points and 4.7 rebounds per game through nine games, the most for a Vanderbilt freshman center since A.J. Ogilvy averaged 19.6 ppg through nine games in 2007.

PARADISE JAM

The Commodores finished the 2013 ezyBonds USVI Paradise Jam with a 2-1 record, with wins over Morgan State and Loyola Marymount and a loss to Providence. Senior guard Kyle Fuller was the team's leading scorer at the tournament, averaging 14.0 points per game, including a 20-point performance against Lovola Marymount and 16 vs. Morgan State, both team highs. Vanderbilt finished the tournament in fourth place.





INS AND OUTS

| Career Games Player Rod Odom Kyle Fuller Dai-Jon Parker Shelby Moats Josh Henderson James Siakam Eric McClellan Carter Josephs Damian Jones Luke Kornet Nathan Watkins | Played Games 112 94 70 56 49 48 39 9 7 6 | Starts 51 20 25 10 24 9 25 0 6 | Cons. Starts 22 0 1 1 0 0 25 0 6 0 0 |
|--|--|--|---|
| Eric McClellan | Record) 7 (17-10) 18 (9-9) 7 (12-5) 11 (7-4) 8 (6-2) 5 (4-1) 3 (3-0) 1 (1-0) | 7 (5-2) 7 (4-3) 4 (4-0) 3 (1-2) 7 (5-2) 5 (4-1) 3 (3-0) 1 (1-0) | Cons. 3 (2-1) - 1 (1-0) - 1 (1-0) Cons. |
| Double-Digit As Player | ssist Gan Career | nes '12-13 | Cons. |
| Double-Double Player James Siakam | S Career 1 (1-0) | '12-13 1 (1-0) | Cons. 1 (1-0) |
| Triple Doubles Player | Career | '12-13 | Cons. |
| 2012-13 Lineup Odom, Siakam, Hen Odom, Siakam, Hen Odom, Siakam, Jone Odom, Siakam, Jone Odom, Moats, Jones | derson, Mco derson, Mco es, McClella es, McClella | Clellan, Fuller In, Parker In, Fuller | 0-1 1-1 2-1 |

PRESEASON SEC POLL

Vanderbilt was picked to finish 10th in the SEC by a select group of 30 media members in a poll released by the league prior to the SEC Basketball Media Days in Birmingham.

| PRESEASON MEDIA POLL PTS | |
|-----------------------------------|-----|
| Kentucky (21) | 375 |
| Florida (5) | 353 |
| Tennessee (1) | 320 |
| LSU | 270 |
| Missouri | 262 |
| Alabama | 257 |
| Ole Miss | 216 |
| Arkansas | 197 |
| Texas A&M | 125 |
| Vanderbilt | 125 |
| Georgia | 119 |
| South Carolina | 108 |
| Mississippi State | 59 |
| Auburn | 39 |
| *First-Place Votes in Parentheses | |

MEDIA VOTE - PRESEASON ALL-SEC FIRST TEAM ALL-SEC

Trevor Releford – Alabama, G, 6-0, 190, Sr., Kansas City, Mo. Julius Randle – Kentucky, F, 6-9, 250, Fr., Dallas, Texas Johnny O'Bryant III – LSU, F, 6-9, 256, Jr., Cleveland, Miss. Marshall Henderson – Ole Miss, G, 6-2, 177, Sr., Hurst, Texas Jordan McRae – Tennessee, G, 6-6, 185, Sr., Midway, Ga.

SECOND TEAM ALL-SEC

Scottie Wilbekin – Florida, G, 6-2, 176, Sr., Gainesville, Fla.
Patric Young – Florida, C, 6-9, 240, Sr., Jacksonville, Fla.
Willie Cauley-Stein – Kentucky, F, 7-0, 244, So., Olathe, Kan.
Andrew Harrison – Kentucky, G, 6-6, 215, Fr., Richmond, Texas
Dakari Johnson – Kentucky, C, 7-0, 265, Fr., Brooklyn, N.Y.
Jabari Brown – Missouri, G, 6-5, 214, Jr., Oakland, Calif.
Jeronne Maymon – Tennessee, F, 6-8, 260, Sr., Madison, Wis.
Jarnell Stokes – Tennessee, F, 6-8, 260, Jr., Memphis, Tenn.

SEC Player of the Year: Julius Randle, Kentucky

SEC STANDINGS

| 2013-14 | SEC S | TANDII | NGS (12/1 | 9) |
|----------------|-------|--------|-----------|-------|
| | SEC | Pct. | ÀII | Pct. |
| Missouri | 0-0 | .000 | 10-0 | 1.000 |
| Florida | 0-0 | .000 | 8-2 | .800 |
| Ole Miss | 0-0 | .000 | 8-2 | .800 |
| Texas A&M | 0-0 | .000 | 8-2 | .800 |
| Arkansas | 0-0 | .000 | 7-2 | .778 |
| LSU | 0-0 | .000 | 7-2 | .778 |
| Miss. State | 0-0 | .000 | 7-2 | .778 |
| Kentucky | 0-0 | .000 | 8-3 | .727 |
| Vanderbilt | 0-0 | .000 | 6-3 | .667 |
| Tennessee | 0-0 | .000 | 6-4 | .600 |
| Auburn | 0-0 | .000 | 4-3 | .571 |
| Alabama | 0-0 | .000 | 5-5 | .500 |
| Georgia | 0-0 | .000 | 4-4 | .500 |
| South Carolina | 0-0 | .000 | 2-4 | .333 |

SEC STATS

| VU TEAM SEC RANKI | NGS (12/19) |
|-------------------|--|
| Category | |
| Scoring | 12th (71.8) |
| Scoring Defense | 10th (69.8) |
| Scoring Margin | 12th (+2.0) |
| FT% | |
| FG% | 8th (.461) |
| FG% Defense | 10th (.414) |
| 3FG% | 10th (.322) |
| 3FG% Defense | |
| 3FG Made | 6th (5.4) |
| Rebound Margin | 9th (+3.0) |
| Blocks | T-10th (4.0) |
| Assists | 5th (1 [`] 3.3 [´]) |
| Steals | |
| Turnover Margin | 14th (-3.9) |
| Assist/TO Ratio | |

| VU INDIVIDUAL SEC RANKI | NGS (12/16) |
|-------------------------|-------------|
| Kyle Fuller | Total |
| Assists | 9th (3.2) |
| Free Throw % | 6th (.783) |
| A/TO Ratio | 8th (1.3) |
| Rod Odom | Total |
| 3 PT % | 2nd (.429) |
| 3 PT Made | 3rd (2.7) |
| Minutes Played | 2nd (35.4) |
| Eric McClellan | Total |
| Assists | |
| A/TO Ratio | 10th (0.9) |
| Minutes Played | 6th (32.3) |
| Dai-Jon Parker | Total |



Game 1 • Nov. 12, 2013 Georgia State80 at Vanderbilt86 Nashville, Tenn. (Memorial Gym)

| | | | Total | 3-Ptr | | | bount | ds | | | | | | | |
|--|--|---|--|--|--|---|---|---|--|---|--------------------------------------|--------------------------------------|--------------------------------------|---|--|
| == | Player | | FG-FGA | FG-FGA | FT-FTA | Off | Def | Tot | PF | TP | Α | то | Blk | StI | Min |
| 23 | Atkins, Manny | f | 2-7 | 1-5 | 0-0 | 0 | 2 | 2 | 1 | 5 | 2 | - 1 | 0 | 1 | 34 |
| 12 | Washington, Curtis | f | 5-8 | 0-0 | 3-5 | 5 | 4 | 9 | 4 | 13 | 0 | 0 | 4 | 0 | 34 |
| 12 | White, Devonta | g | 4-8 | 1-4 | 2-3 | - 1 | 4 | 5 | 4 | 11 | 5 | 4 | 0 | 0 | 34 |
| 22 | Hunter, R.J. | g | 6-14 | 3-9 | 6-9 | 1 | 6 | 7 | 4 | 21 | 0 | 0 | 1 | 1 | 35 |
| 55 | Harrow, Rvan | g | 10-21 | 1-4 | 6-6 | 1 | 3 | 4 | 0 | 27 | 4 | - 1 | 0 | 2 | 38 |
| 25 | Richardson, Rashaad | | 0-0 | 0-0 | 1-2 | 0 | 1 | 1 | 0 | 1 | 0 | 0 | 0 | 0 | 7 |
| 31 | Shipes, T.J. | | 0-0 | 0-0 | 0-0 | 2 | 1 | 3 | 4 | 0 | 0 | - 1 | 0 | 0 | 6 |
| 33 | Crider, Markus | | 1-3 | 0-0 | 0-0 | 0 | 0 | 0 | 2 | 2 | 1 | 0 | 0 | 0 | 12 |
| | Team | | | | | 2 | 1 | 3 | | | | | | | |
| | Totals | | 28-61 | 6-22 | 18-25 | 12 | 22 | 34 | 19 | 80 | 12 | 7 | 5 | 4 | 200 |
| | FG % 1st Half: 5-13 38.5% FT % 1st Half: 5-6 83.3% nderbilt 86 • 1-0 | | id half: 13 | | | ne: ne: 1 | 18-25 | 7. | 7.3% 2.0% | | | | | | Rebound 4 |
| | | | Total | 3-Ptr | | | bount | ds . | | | | | | | |
| == | Player | | FG-FGA | FG-FGA | FT-FTA | Off | Def | Tot | PF | TP | Δ | TO | Rik | Sti | Min |
| | | | | | | | | | | | | | | | |
| 00 | ODOM, Rod | f | 5-9 | 5-7 | 4-4 | 0 | 5 | 5 | 3 | 19 | 3 | 1 | 0 | 0 | 34 |
| | SIAKAM, James | f | 3-4 | 0-0 | 0-2 | 1 | 1 | 2 | 2 | 6 | 3 | 1 | 0 | 0 | 34 19 |
| 35 | SIAKAM, James HENDERSON, Josh | f C | 3-4 3-4 | 0-0 | 0-2 0-0 | 1 | 1 | 1 | 2 | 6 | 3 1 1 | 1 0 0 | 0 1 0 | 0 1 0 | 34 19 16 |
| 35 | SIAKAM, James HENDERSON, Josh MCCLELLAN, Eric | f | 3-4 3-4 6-12 | 0-0 0-0 2-5 | 0-2 0-0 4-7 | 1 1 0 | 0 5 | 1 5 | 1 3 | 6 | 3 1 1 3 | 1 0 0 3 | 0 1 0 | 0 1 0 0 | 34 19 16 33 |
| 35 40 31 | SIAKAM, James HENDERSON, Josh MCCLELLAN, Eric PARKER, Dai-Jon | f C | 3-4 3-4 6-12 3-7 | 0-0 0-0 2-5 3-6 | 0-2 0-0 4-7 0-0 | 1 1 0 0 | 1 0 5 2 | 1 5 | 1 3 4 | 6 18 9 | 3 1 1 3 5 | 1 0 0 3 | 0 1 0 0 0 | 0 1 0 0 1 | 34 19 16 33 29 |
| 35 30 31 34 | SIAKAM, James HENDERSON, Josh MCCLELLAN, Eric PARKER, Dai-Jon FULLER, Kyle | f c g | 3-4 3-4 6-12 3-7 1-7 | 0-0 0-0 2-5 3-6 0-2 | 0-2 0-0 4-7 0-0 3-4 | 1 1 0 0 0 | 1 0 5 2 3 | 2 1 5 2 | 2 1 3 4 3 | 6 6 18 9 5 | 3 1 1 3 5 7 | 1 0 0 3 1 3 | 0 1 0 0 0 | 0 1 0 0 1 2 | 34 19 16 33 29 28 |
| 35 30 31 34 | SIAKAM, James HENDERSON, Josh MCCLELLAN, Eric PARKER, Dai-Jon FULLER, Kyle JONES, Damian | f c g | 3-4 3-4 6-12 3-7 1-7 7-8 | 0-0 0-0 2-5 3-6 0-2 0-0 | 0-2 0-0 4-7 0-0 3-4 5-8 | 1 1 0 0 0 2 | 1 0 5 2 3 5 | 2 1 5 2 3 7 | 2 1 3 4 3 2 | 6 18 9 5 | 3 1 1 3 5 7 0 | 1 0 0 3 1 3 0 | 0 1 0 0 0 0 | 0 1 0 1 2 0 | 34 19 16 33 29 28 24 |
| 35 40 31 34 11 | SIAKAM, James HENDERSON, Josh MCCLELLAN, Eric PARKER, Dai-Jon FULLER, Kyle JONES, Damian MOATS, Shelby | f c g | 3-4 3-4 6-12 3-7 1-7 | 0-0 0-0 2-5 3-6 0-2 | 0-2 0-0 4-7 0-0 3-4 | 1 1 0 0 0 2 2 | 1 0 5 2 3 5 | 2 1 5 2 3 7 3 | 2 1 3 4 3 | 6 6 18 9 5 | 3 1 1 3 5 7 | 1 0 0 3 1 3 | 0 1 0 0 0 | 0 1 0 0 1 2 | 34 19 16 33 29 28 |
| 35 40 31 34 11 | SIAKAM, James HENDERSON, Josh MCCLELLAN, Eric PARKER, Dai-Jon FULLER, Kyle JONES, Damian MOATS, Shelby Team | f c g | 3-4 3-4 6-12 3-7 1-7 7-8 2-3 | 0-0 0-0 2-5 3-6 0-2 0-0 0-1 | 0-2 0-0 4-7 0-0 3-4 5-8 0-2 | 1 1 0 0 0 2 2 1 | 1 0 5 2 3 5 1 | 2 1 5 2 3 7 3 | 2 1 3 4 3 2 2 | 6 6 18 9 5 19 4 | 3 1 1 3 5 7 0 | 1 0 0 3 1 3 0 | 0 1 0 0 0 0 0 | 0 1 0 0 1 2 0 | 34 19 16 33 29 28 24 17 |
| 00 35 40 01 24 11 30 34 | SIAKAM, James HENDERSON, Josh MCCLELLAN, Eric PARKER, Dai-Jon FULLER, Kyle JONES, Damian MOATS, Shelby Team Totals | f c g | 3-4 3-4 6-12 3-7 1-7 7-8 2-3 | 0-0 0-0 2-5 3-6 0-2 0-0 0-1 | 0-2 0-0 4-7 0-0 3-4 5-8 0-2 | 1 1 0 0 0 2 2 2 1 | 1 0 5 2 3 5 1 1 | 2 1 5 2 3 7 3 2 | 2 1 3 4 3 2 2 | 6 18 9 5 | 3 1 1 3 5 7 0 | 1 0 0 3 1 3 0 | 0 1 0 0 0 0 | 0 1 0 1 2 0 | 34 19 16 33 29 28 24 17 |
| 35 40 01 24 11 30 34 | SIAKAM, James HENDERSON, Josh MCCLELLAN, Eric PARKER, Dai-Jon FULLER, Kyle JONES, Damian MOATS, Shelby Team | f c g g | 3-4 3-4 6-12 3-7 1-7 7-8 2-3 30-54 ad half: 16 dd half: 15 rick Evans | 0-0 0-0 2-5 3-6 0-2 0-0 0-1 10-21 10-21 129 55: 13 46: 1-20 65: | 0-2 0-0 4-7 0-0 3-4 5-8 0-2 16-27 2% Gai | 1 1 0 0 0 2 2 1 | 1 0 5 2 3 5 1 1 23 80-54 | 2 1 5 2 3 7 3 2 30 5 | 2 1 3 4 3 2 2 | 6 6 18 9 5 19 4 | 3 1 1 3 5 7 0 | 1 0 0 3 1 3 0 | 0 1 0 0 0 0 0 | 0 1 0 0 1 2 0 0 | 34 19 16 33 29 28 24 17 |
| 35 80 01 24 11 30 34 | SIAKAM, James HENDERSON, Josh MCCLELLAN, Eric PARKER, Dai-Jon FULLER, Kyle JONES, Damian MOATS, Shelby Team Totals Totals FO %, 1st Half: 14-25 66.0°%, FO %, 1st Half: 44-8 500%, FO % 1st Half: 44-8 500%, Fo % 1st Half: 47-425 66.0°%, Fo % 1st Half: 48-8 500%, Fo % 1st Half: 48 | f c g g | 3-4 3-4 6-12 3-7 7-8 2-3 30-54 id half: 16 id half: 15 rick Evans terbit-None | 0-0 0-0 2-5 3-6 0-2 0-0 0-1 10-21 10-21 129 55: 13 46: 1-20 65: | 0-2 0-0 4-7 0-0 3-4 5-8 0-2 16-27 2% Gai | 1 1 0 0 2 2 1 7 | 1 0 5 2 3 5 1 1 23 80-54 | 2 1 5 2 3 7 3 2 30 5 | 2 1 3 4 3 2 2 2 2 20 5.6% 7.6% | 6 6 18 9 5 19 4 | 3 1 1 3 5 7 0 0 | 1 0 0 3 1 3 0 | 0 1 0 0 0 0 0 | 0 1 0 0 1 2 0 0 0 | 34 19 16 33 29 28 24 17 200 Deadbal |
| 35 40 01 24 11 30 34 | SIAKAM, James HENDERSON, Josh MCCLELLAN, Eric PARKER, Dai-Jon FULLER, Kyle JONES, Damian MOATS, Shelby Team Totals Totals F0 % 1st Half: 14-25 60.0% F0 % 1st Half: 43-7 42.9% Totals Shelby Totals Shelby Totals Totals Totals Totals Totals Additional Shelby Totals Total | f c g g g 2r 2r 2r 2r 2r 2r 4t, Patit Vanco | 3-4 3-4 6-12 3-7 1-7 7-8 2-3 30-54 dd half: 16 dd half: 6 dd half: 15 rick Evans lerbit-None | 0-0 0-0 2-5 3-6 0-2 0-0 0-1 10-21 10-21 13-46: | 0-2 0-0 4-7 0-0 3-4 5-8 0-2 16-27 2% Gai | 1 1 0 0 2 2 1 7 | 1 0 5 2 3 5 1 1 23 80-54 | 2 1 5 2 3 7 3 2 30 5 4 5 | 2 1 3 4 3 2 2 2 2 2 2 2 5.6% 7.6% 9.3% | 6 6 18 9 5 19 4 86 | 3 1 1 3 5 7 0 0 | 1 0 0 3 1 3 0 1 | 0 1 0 0 0 0 2 0 | 0 1 0 0 1 2 0 0 0 4 | 34 19 16 33 29 28 24 17 200 Deadba |

NASHVILLE - Vanderbilt got an impressive debut performances from some new faces Tuesday night to help head coach Kevin Stallings tie the school's all-time wins record.

Last FG - GSU 2nd-00:18, VU 2nd-00:24. Largest lead - GSU by 5 1st-15:53, VU by 6 1st-03:09

Freshman Damian Jones had 19 points and seven rebounds, while transfer Eric McClellan scored 18 to help the Commodores pull away from Georgia State for an 86-80 season-opening victory. Rod Odom, one of two VU seniors, also scored 19 points including five 3-pointers.

"I'm pretty sure of what we have. Now it's a matter of us getting to be as good as we can be," said Stallings, who tied Roy Skinner (1961-76) with most victories as Vanderbilt head coach (278).

Odom, the team's top returning scorer, hit two 3s early to close it to 12-10 after four different GSU shooters hit 3-pointers the first 4:07 for a 12-7 lead.

Jones, a 6-foot-10 center from Baton Rouge, La., gave the Commodores a boost off the bench early with five straight points including a dunk to launch a 10-2 run for a 20-16 lead.

In a game that saw 16 lead changes and 10 ties, Jones hit a big jumper and Dai-Jon Parker sank his third 3-pointer to push Vanderbilt ahead 78-73 with 1:06 left.

Jones' jumper that gave Vanderbilt the lead for good was about a 17-footer after most of his baskets came inside, including alley-oops and other dunks.

Stallings, who liked his team's resolve to pull out the victory, said the freshman has a lot to learn but could go up and catch almost anything thrown his way.

VU senior Kyle Fuller hit a pair of free throws with 45.1 seconds left for the largest lead in the game (80-74) since 8:09 remaining.

Odom had back-to-back 3s for Vanderbilt down the stretch and sank a pair of free throws with 9.8 seconds for an 84-80 lead. McClellan, a transfer from Tulsa, added two fouls shots for the final points.

GSU transfer Ryan Harrow, who started 24 games last season for Kentucky, had a game-high 27 points for the Panthers (1-1). He lost to the Commodores in the Southeastern Conference tournament in his last game with the Wildcats.

Sophomore R.J. Hunter scored 21 points including three 3-pointers for Georgia State.

Devonta White's two free throws cut it to 82-80 with 10 seconds remaining for the Panthers, picked as a preseason Sun Belt favorite by several outlets.

| Game 2 • Nov. 15, 2013 | |
|---------------------------------|---|
| Lipscomb 69 | 9 |
| at Vanderbilt80 | 0 |
| Nashville, Tenn. (Memorial Gym) | |

| Lipscomb 69 • 1-2 | | | | | | | | | | | | | | |
|--|---|--|---|---|---|---|---|---|---|--|---|--|--------------------------------------|---|
| | | Total | 3-Ptr | | Reb | oun | ds . | | | | | | | |
| ## Player | | FG-FGA | FG-FGA | FT-FTA | Off | Def | Tot | PF | TP | Α | TO | Blk | StI | Mi |
| 35 SMITH, Martin | f | 3-7 | 1-3 | 1-2 | 0 | 1 | 1 | 4 | 8 | 0 | 4 | 0 | 0 | 2 |
| 52 SMITH, Malcolm | f | 3-7 | 0-2 | 3-5 | 1 | 1 | 2 | 4 | 9 | 0 | 0 | 0 | 1 | 2 |
| os BUTLER, J.J. | q | 3-6 | 1-4 | 0-0 | 1 | 0 | 1 | 2 | 7 | 2 | 1 | 0 | 0 | 3 |
| 10 DENNY, Talbott | q | 1-4 | 0-1 | 0-2 | 1 | 7 | 8 | 5 | 2 | 2 | 1 | 0 | 0 | 2 |
| 22 HAMPTON, J.C. | q | 7-20 | 5-12 | 2-2 | 1 | 4 | 5 | 4 | 21 | 5 | 1 | 0 | 1 | 3 |
| oo SANKEY, Khion | | 5-8 | 3-5 | 2-4 | 1 | 4 | 5 | 4 | 15 | 3 | 0 | 0 | 0 | 2 |
| 02 WILLIAMS, Josh | | 0-0 | 0-0 | 0-0 | 1 | 1 | 2 | 0 | 0 | 0 | 0 | 0 | 0 | |
| 03 SANDERSON, Carter | | 2-7 | 0-1 | 3-4 | 0 | 1 | 1 | 0 | 7 | 1 | 0 | 0 | 0 | 2 |
| 15 GREENE, Dylan | | 0-0 | 0-0 | 0-0 | ō | 0 | ō | 1 | ò | ō | ō | ō | 0 | 0 |
| 21 SMITH, Charles | | 0-1 | 0-0 | 0-0 | ō | 1 | 1 | 5 | 0 | 0 | 0 | 0 | 0 | Ť |
| Team | | | | | 0 | 0 | 0 | - | - | - | - | - | - | |
| Totals | | 24-60 | 10-28 | 11-19 | 6 | 20 | 26 | 29 | 69 | 13 | 7 | 0 | - 2 | 20 |
| Vanderbilt 80 • 2-0 | | Total | | | | | | | | | | | | |
| | - 1 | | 3-Ptr | | | oun | | | _ | | | | | |
| | _ | FG-FGA | FG-FGA | FT-FTA | Off | Def | Tot | PF | ТР | | то | | Stl | |
| 00 ODOM, Rod | f | FG-FGA 8-13 | FG-FGA 4-7 | 0-2 | Off 0 | Def 4 | Tot 4 | 3 | 20 | 1 | 0 | 1 | 0 | 3. |
| 00 ODOM, Rod 35 SIAKAM, James | f | FG-FGA 8-13 7-9 | FG-FGA 4-7 0-1 | 0-2 4-5 | Off 0 4 | Def 4 9 | Tot 4 13 | 3 | 20 18 | 1 3 | 0 | 1 | 0 | 3 |
| ODOM, Rod SIAKAM, James HENDERSON, Josh | f c | FG-FGA 8-13 7-9 0-2 | FG-FGA 4-7 0-1 0-0 | 0-2 4-5 1-2 | Off 0 4 1 | Def 4 9 3 | Tot 4 13 4 | 3 4 2 | 20 18 1 | 1 3 1 | 0 | 1 0 | 0 | 3 2 |
| 00 ODOM, Rod 35 SIAKAM, James 40 HENDERSON, Josh 01 MCCLELLAN, Eric | f c g | FG-FGA 8-13 7-9 0-2 3-9 | FG-FGA 4-7 0-1 0-0 1-3 | 0-2 4-5 1-2 6-11 | Off 0 4 1 | Def 4 9 3 5 | Tot 4 13 4 6 | 3 4 2 4 | 20 18 1 13 | 1 3 1 2 | 0 0 1 1 | 1 1 0 0 | 0 0 0 1 | 3 2 2 |
| 00 ODOM, Rod 35 SIAKAM, James 40 HENDERSON, Josh 01 MCCLELLAN, Eric 24 PARKER, Dai-Jon | f c | FG-FGA 8-13 7-9 0-2 3-9 2-3 | FG-FGA 4-7 0-1 0-0 1-3 2-3 | 0-2 4-5 1-2 6-11 0-0 | 0 4 1 1 | Def 4 9 3 5 3 | Tot 4 13 4 6 3 | 3 4 2 4 3 | 20 18 1 13 6 | 1 3 1 2 | 0 0 1 1 4 | 1 0 0 0 | 0 0 0 1 | 3 2 2 2 |
| ODOM, Rod SIAKAM, James HENDERSON, Josh MCCLELLAN, Eric PARKER, Dai-Jon KORNET, Luke | f c g | FG-FGA 8-13 7-9 0-2 3-9 2-3 1-3 | FG-FGA 4-7 0-1 0-0 1-3 2-3 0-2 | 0-2 4-5 1-2 6-11 0-0 0-0 | Off 0 4 1 1 0 | Def 4 9 3 5 3 | Tot 4 13 4 6 3 | 3 4 2 4 3 0 | 20 18 1 13 6 2 | 1 3 1 2 1 0 | 0 0 1 1 4 0 | 1 0 0 0 0 | 0 0 0 1 0 | 3 2 2 2 |
| ODÓM, Rod SIAKAM, James HENDERSON, Josh MCCLELLAN, Eric ARKER, Dai-Jon KORNET, Luke FULLER, Kyle | f c g | FG-FGA 8-13 7-9 0-2 3-9 2-3 1-3 2-5 | FG-FGA 4-7 0-1 0-0 1-3 2-3 0-2 1-1 | 0-2 4-5 1-2 6-11 0-0 0-0 11-14 | 0 4 1 1 0 1 | Def 4 9 3 5 3 2 4 | Tot 4 13 4 6 3 3 | 3 4 2 4 3 0 | 20 18 1 13 6 2 16 | 1 3 1 2 1 0 6 | 0 0 1 1 4 0 2 | 1 0 0 0 0 | 0 0 0 1 0 0 | Mi 3 3 2 2 2 2 |
| ODOM, Rod SIAKAM, James HENDERSON, Josh OMERICAN, Eric PARKER, Dai-Jon KORNET, Luke FULLER, Kyle JONES, Damian | f c g | FG-FGA 8-13 7-9 0-2 3-9 2-3 1-3 2-5 2-2 | FG-FGA 4-7 0-1 0-0 1-3 2-3 0-2 1-1 0-0 | 0-2 4-5 1-2 6-11 0-0 0-0 11-14 0-3 | 0 4 1 1 0 1 0 0 0 | Def 4 9 3 5 3 2 4 2 | Tot 4 13 4 6 3 4 2 | 3 4 2 4 3 0 1 | 20 18 1 13 6 2 16 4 | 1 3 1 2 1 0 6 | 0 0 1 1 4 0 2 | 1 0 0 0 0 0 | 0 0 0 1 0 0 0 | 3 2 2 2 2 2 |
| ODÓM, Rod SISAKAM, James HENDERSON, Josh MCCLELLAN, Eric PARKER, Dai-Jon SKORNET, Luke II FULLER, Kyle JONES, Damian MOATS, Shelby | f c g | FG-FGA 8-13 7-9 0-2 3-9 2-3 1-3 2-5 | FG-FGA 4-7 0-1 0-0 1-3 2-3 0-2 1-1 | 0-2 4-5 1-2 6-11 0-0 0-0 11-14 | 0 4 1 1 0 1 0 0 0 0 | Def 4 9 3 5 3 2 4 2 | Tot 4 13 4 6 3 4 2 0 | 3 4 2 4 3 0 | 20 18 1 13 6 2 16 | 1 3 1 2 1 0 6 | 0 0 1 1 4 0 2 | 1 0 0 0 0 | 0 0 0 1 0 0 | 3 2 2 2 2 2 |
| 00 ODÓM, Rod 35 SIAKAM, James 4 HENDERSON, Josh 10 MCCLELLAN, Eric 24 PARKER, Dai-Jon 105 KORNET, Luke 1 FULLER, Kyle 10 JONES, Damian 14 MOATS, Shelby Team | f c g | FG-FGA 8-13 7-9 0-2 3-9 2-3 1-3 2-5 2-2 0-1 | FG-FGA 4-7 0-1 0-0 1-3 2-3 0-2 1-1 0-0 0-1 | 0-2 4-5 1-2 6-11 0-0 0-0 11-14 0-3 0-0 | 0 4 1 1 0 1 0 0 0 1 1 | Def 4 9 3 5 3 2 4 2 0 2 | Tot 4 13 4 6 3 4 2 0 3 | 3 4 2 4 3 0 1 1 | 20 18 1 13 6 2 16 4 0 | 1 3 1 2 1 0 6 0 | 0 0 1 1 4 0 2 2 | 1 0 0 0 0 0 0 | 0 0 0 1 0 0 0 | 3 2 2 2 2 3 1 |
| 00 ODÓM, Rod 35 SIAKAM, James 40 HENDERSON, Josh 10 MCCLELLAN, Eric 2 PARKER, Dai-Jon 10 KORNET, Luke 10 JUNES, Damilan 10 MOATS, Shelby Team 10 Totals 17 Sig % 1st Half: 10-25 40.0% 376 % 1st Half: 4-10 40.0% | f c g q | FG-FGA 8-13 7-9 0-2 3-9 2-3 1-3 2-5 2-2 0-1 25-47 half: 15 half: 4 | FG-FGA 4-7 0-1 0-0 1-3 2-3 0-2 1-1 0-0 0-1 | 0-2 4-5 1-2 6-11 0-0 0-0 11-14 0-3 0-0 22-37 | 0 4 1 1 0 1 0 0 0 0 | Def 4 9 3 5 3 2 4 2 0 2 34 5 5 3 4 2 6 7 8 8 9 9 9 9 9 9 9 9 9 9 9 9 9 | Tot 4 13 4 6 3 3 4 2 0 3 42 7 53 44 | 3 4 2 4 3 0 1 1 1 1 19 .2% | 20 18 1 13 6 2 16 4 0 | 1 3 1 2 1 0 6 | 0 0 1 1 4 0 2 | 1 0 0 0 0 0 | 0 0 0 1 0 0 0 0 | 3 2 2 2 2 2 |
| 00 DÜÖM, Rod 35 SİAKAM, James 40 HENDERSON, Josh 40 HENDERSON, Josh 40 MCCLELLAN, Eric 42 PARKER, Dai-Jon 50 KORNET, Lüke 40 JÜNES, Damian 40 MOATS, Shelby Team 70 Totals 70 % 1st Hair - 10 40.0% 76 % 1st Hair - 10 40.0% | f c g q 2nd | FG-FGA 8-13 7-9 0-2 3-9 2-3 1-3 2-5 2-2 0-1 25-47 half: 15 half: 4 half: 4 | FG-FGA 4-7 0-1 0-0 1-3 2-3 0-2 1-1 0-0 0-1 8-18 -22 68.2 -8 50.6 -21 61.9 d ne. | 0-2 4-5 1-2 6-11 0-0 0-0 11-14 0-3 0-0 22-37 | Off 0 4 1 1 0 1 0 0 0 0 1 8 | Def 4 9 3 5 3 2 4 2 0 2 34 5 5 3 4 2 6 7 8 8 9 9 9 9 9 9 9 9 9 9 9 9 9 | Tot 4 13 4 6 3 3 4 2 0 3 42 7 53 44 | 3 4 2 4 3 0 1 1 1 1 1 19 .2% | 20 18 1 13 6 2 16 4 0 | 1 3 1 2 1 0 6 0 0 | 0 0 1 1 4 0 2 2 1 | 1 1 0 0 0 0 0 0 1 0 | 0 0 0 0 0 0 0 0 | 3 3 2 2 2 2 3 1 |
| 00 DÖDM, Rod 35 SIAKAM, James 40 HENDERSON, Josh 40 MENDERSON, Josh 40 MECLELLAN, Eric 42 PARKER, Dai-Jon 42 PARKER, Dai-Jon 43 PARKER, Dai-Jon 44 DAI-Jon 45 DAI-Jon 46 DAI-JON | f c g q 2nd | FG-FGA 8-13 7-9 0-2 3-9 2-3 1-3 2-5 2-2 0-1 25-47 half: 15 half: 13 darc Ellar erbilt-Nor | FG-FGA 4-7 0-1 0-0 1-3 2-3 0-2 1-1 0-0 0-1 8-18 22 68.2 -8 50.0 21 61.5 d ne. | 0-2 4-5 1-2 6-11 0-0 0-0 11-14 0-3 0-0 22-37 | Off 0 4 1 1 0 1 0 0 0 0 1 8 | Def 4 9 3 5 3 2 4 2 0 2 34 2-37 | Tot 4 13 4 6 3 3 4 2 0 3 42 7 59 | 3 4 2 4 3 0 1 1 1 1 1 1 19 .2% | 20 18 1 13 6 2 16 4 0 | 1 3 1 2 1 0 6 0 0 | 0 0 1 1 4 0 2 2 1 | 1 1 0 0 0 0 0 0 1 0 | 0 0 0 0 0 0 0 0 | 3 3 2 2 2 2 3 1 1 20 20 20 20 20 20 20 20 20 20 20 20 20 |
| 00 DÖM, Rod 35 SIAKAM, James 40 HENDERSON, Josh 40 HENDERSON, Josh 40 MCCLELLAN, Fire 40 MCCLELLAN, Fire 40 MCCLELLAN, Fire 40 MCCLELLAN, Fire 40 MCATES, Shelb | f c g q 2nd | FG-FGA 8-13 7-9 0-2 3-9 2-3 1-3 2-5 2-2 0-1 25-47 half: 19 half: 4 half: 13 Marc Ellar erbilt-Nor | FG-FGA 4-7 0-1 0-0 1-3 2-3 0-2 1-1 0-0 0-1 8-18 -22 68.2 -8 50.6 -21 61.9 d ne. | 0-2 4-5 1-2 6-11 0-0 0-0 11-14 0-3 0-0 22-37 | Off 0 4 1 1 0 1 0 0 0 0 1 8 | Def 4 9 3 5 3 2 4 2 0 2 34 5 5 3 4 2 6 7 8 8 9 9 9 9 9 9 9 9 9 9 9 9 9 | Tot 4 13 4 6 3 3 4 2 0 3 42 7 59 | 3 4 2 4 3 0 1 1 1 1 1 19 .2% | 20 18 1 13 6 2 16 4 0 | 1 3 1 2 1 0 6 0 0 0 | 0 0 1 1 4 0 2 2 1 | 1 1 0 0 0 0 0 0 1 0 | 0 0 0 0 0 0 0 1 E R | 3 3 2 2 2 2 3 1 |

NASHVILLE - Vanderbilt coach Kevin Stallings entered the 2013-14 season needing only two wins to become the Commodores' all-time wins leader.

He got there in only two games, but he had to sweat a little.

Vanderbilt defeated Lipscomb 80-69 in front of a crowd of 8,416 as Stallings picked up his 279th win at Vanderbilt (2-0). The victory moved him past Roy Skinner, who coached Vanderbilt from 1958-76. Stallings is 279-175 in 14 seasons with the Commodores. In tying the late Skinner's record, Vanderbilt also had to pull away late in Tuesday's opener against Georgia State.

"I wish somehow I could win a lot of games and not break his record because you don't want to break his records," Stallings said. "He's too nice a guy."

Vanderbilt forward James Siakam picked up his first career double-double, and forward Rod Odom matched a career-high with 20 points against the Bisons (1-2).

Lipscomb, a crosstown foe from the Atlantic Sun that hadn't won in Memorial Gym since 1939, gave Vanderbilt trouble for more than 30 minutes before the Commodores pulled away late. J.C. Hampton led Lipscomb with 21 points. Khion Sankey added 15 for the Bisons.

The difference though was Siakam and Odom.

Siakam provided energy on several occasions for Vanderbilt, especially in the second half. He had a dunk and three-point play as the Commodores pulled away after the break. The junior added three assists and a block.

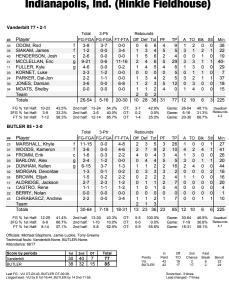
"Every time the game got tight and things got close, James came up with a big play," said Odom, who was 8-of-13 from the field. "In a lot of ways, he kept us going, kept us ahead and kept us ahead. He provided energy through is play."

Siakam had never had more than eight points and eight rebounds in a game before Friday, when he topped his career high in the first half alone.

Stallings might not expect 18 points and 13 rebounds out of Siakam every night, but with his energy and length, Stallings said he knew this kind of game was a possibility.

"I want to be that energy guy," said Siakam, who arrived at Vanderbilt from Douala, Cameroon. "I want to be active on defense and block shots."

| Game 3 • Nov. 19, 2013 |
|--------------------------------------|
| Vanderbilt77 |
| at Butler (OT)85 |
| Indiananolie Ind (Hinkle Fieldhouse) |



INDIANAPOLIS - Khyle Marshall scored 16 of his careerhigh 26 points in the final seven minutes Tuesday night, leading Butler past Vanderbilt 85-77 in overtime.

Kellen Dunham added 16 points for the Bulldogs, who won for the 22nd time in 25 games at Hinkle Fieldhouse -- though few have been this challenging.

Butler led 61-47 with 7:43 left in regulation and appeared bound for an easy win.

But the Commodores (2-1) went on a 15-2 run to trim the deficit to one and took the lead when Eric McClellan completed a three-point play with 53.8 seconds to go. Marshall gave Butler the lead with a layup, and then after McClellan tied it with a free throw, he missed the second free throw and was called for a travel. Dunham missed a running 3-pointer at the buzzer.

But Marshall dominated overtime as the Bulldogs pulled away.

McClellan finished with a career-high 29 points.

The Commodores fell to 0-5 all-time against Butler on one of the strangest nights in recent memory at Hinkle Fieldhouse.

The teams combined for 54 fouls and traded scoring flurries all night.

Dunham was held scoreless for nearly 9 1/2 minutes before going on a 3-point binge and then fading from view over the closing stretch. The oddest play of the night might have been when Butler's Kameron Woods came up with loose ball on the defensive end and the 6-foot-9 forward dribbled coast to coast and went in for a one-handed dunk that appeared to get batted out of the basket as it was going through the net -- ruled a miss.

But nothing was stranger than the Commodores comeback

They trailed by 14 three different times in the second half and spent most of the night in foul trouble, yet somehow dug deep to shut down Butler's outside scorers over the final seven minutes of regulation.

Meanwhile, the Commodores continually drove to the basket, scoring, drawing fouls -- or both -- leading to the 15-2 run.

Vandy finally took its first lead, 69-68, in nearly 23 minutes when McClellan converted the late three-point play.

Marshall answered with a layup to give Butler a 70-69 lead, and after Woods was called for a foul with 11.1 seconds left, McClellan grabbed the rebound off the missed free throw and was called for traveling. That gave Dunham a chance to win it with a running 3-pointer, which fell short.

In overtime, it was all Marshall, who gave Butler the lead for good on a short jumper in the lane with 4:26 left. Marshall scored nine of Butler's 16 points.





| Providence 67 • 5-0 | | | | | | | | | | | | | | |
|--|---|--|--|---|---|--|--|---|--|---|---|---|--|---|
| | | Total | 3-Ptr | | | bound | | | | | | | | |
| ## Player | | | FG-FGA | | | Def | | PF | TP | | TO | | Sti | Mir |
| 23 HENTON, LaDontae | f | 5-11 | 1-5 | 1-1 | 2 | 3 | 5 | 2 | 12 | -1 | 0 | 2 | 2 | 30 |
| 25 HARRIS, Tyler | f | 6-12 | 2-4 | 1-3 | 1 | 3 | 4 | 2 | 15 | 1 | 1 | 2 | 1 | 33 |
| 10 BATTS, Kadeem | С | 2-5 | 0-0 | 4-6 | 2 | 4 | 6 | 4 | 8 | 0 | 3 | 0 | 0 | 22 |
| 04 FORTUNE, Josh | g | 1-4 | 0-2 | 0-0 | 0 | 0 | 0 | 2 | 2 | 2 | 0 | 0 | 0 | 18 |
| 11 COTTON, Byrce | g | 5-16 | 2-8 | 2-2 | 0 | 2 | 2 | 0 | 14 | 4 | 2 | 0 | 0 | 36 |
| 03 DUNN, Kris | | 4-9 | 0-1 | 2-2 | - 1 | 3 | 4 | 2 | 10 | 5 | 3 | 0 | 3 | 31 |
| 21 GOLDSBROUGH, Lee | | 0-0 | 0-0 | 0-0 | 0 | 0 | 0 | 0 | 0 | 0 | 0 | 0 | 0 | 0+ |
| 22 BANCROFT, Ted | | 0-0 | 0-0 | 1-2 | 1 | 1 | 2 | 0 | 1 | 0 | 0 | 0 | 0 | |
| 33 DESROSIERS, Carson Team | | 2-4 | 0-1 | 1-1 | 2 | 4 | 6 | 2 | 5 | 0 | 1 | 1 | ٥ | 25 |
| Totals | | 25-61 | 5-21 | 12-17 | 11 | 23 | 34 | 14 | 67 | 13 | 10 | 5 | 6 | 200 |
| /anderbilt 60 • 2-2 | | Total | 3-Ptr | | Rel | bound | is. | | | | | | | |
| | | | | | | | | | | | | | | |
| | | | EC ECA | ET ETA | Off | Dof | Tool 1 | ne | то | | то | Dille | oul | 1.65 |
| | f | | FG-FGA | | | Def 5 | | PF 2 | TP 4 | | TO 2 | | Sti | |
| 24 PARKER, Dai-Jon | f | 2-3 | 0-1 | 0-0 | 0 | 5 | 5 | 2 | 4 | 1 | 2 | 0 | 1 | 31 |
| 24 PARKER, Dai-Jon 30 JONES, Damian | f | 2-3 1-3 | 0-1 0-0 | 0-0 1-4 | 0 | 5 | 5 | 2 | 4 | 1 | 2 | 0 | 1 | 31 |
| PARKER, Dai-Jon JONES, Damian SIAKAM, James | f | 2-3 | 0-1 | 0-0 | 0 | 5 1 5 | 5 1 6 | 2 | 4 3 6 | 1 | 2 | 0 | 1 | 31 13 26 |
| PARKER, Dai-Jon JONES, Damian SIAKAM, James ODOM, Rod | f f | 2-3 1-3 3-5 | 0-1 0-0 0-0 | 0-0 1-4 0-0 2-4 | 0 | 5 1 5 3 | 5 1 6 5 | 2 4 1 0 | 4 3 6 17 | 0 2 | 2 3 4 1 | 0 | 1 0 1 | 3° 13 26 39 |
| PARKER, Dai-Jon JONES, Damian S SIAKAM, James ODOM, Rod MCCLELLAN, Eric | f | 2-3 1-3 3-5 5-12 | 0-1 0-0 0-0 5-7 | 0-0 1-4 0-0 | 0 0 1 | 5 1 5 3 2 | 5 1 6 5 3 | 2 4 1 0 | 4 3 6 17 13 | 1 0 2 0 | 3 4 | 0 0 0 | 1 0 1 1 2 | 3° 13 26 39 36 |
| PARKER, Dai-Jon JONES, Damian SIAKAM, James ODOM, Rod MCCLELLAN, Eric KORNET, Luke | f f | 2-3 1-3 3-5 5-12 6-11 | 0-1 0-0 0-0 5-7 0-1 | 0-0 1-4 0-0 2-4 1-3 | 0 1 2 | 5 1 5 3 | 5 1 6 5 3 | 2 4 1 0 | 4 3 6 17 13 0 | 1 0 2 0 6 | 2 3 4 1 3 | 0 0 0 | 1 0 1 | 31 26 39 36 |
| 24 PARKER, Dai-Jon 30 JONES, Damian 31 SIAKAM, James 30 ODOM, Rod 40 MCCLELLAN, Eric 50 KORNET, Luke 51 FULLER, Kyle | f f | 2-3 1-3 3-5 5-12 6-11 0-5 | 0-1 0-0 0-0 5-7 0-1 0-3 | 0-0 1-4 0-0 2-4 1-3 0-0 | 0 1 2 1 0 | 5 1 5 3 2 2 | 5 1 6 5 3 | 2 4 1 0 0 2 | 4 3 6 17 13 | 1 0 2 0 6 | 2 3 4 1 3 | 0 0 0 0 0 | 1 0 1 1 2 0 | 31 13 26 38 36 8 |
| PARKER, Dai-Jon JONES, Damian SIAKAM, James ODOM, Rod MCCLELLAN, Eric KORNET, Luke HULER, Kyle MOATS, Shelby | f f | 2-3 1-3 3-5 5-12 6-11 0-5 3-6 | 0-1 0-0 0-0 5-7 0-1 0-3 0-1 | 0-0 1-4 0-0 2-4 1-3 0-0 0-0 | 0 0 1 2 1 0 | 5 1 5 3 2 2 | 5 1 6 5 3 2 | 2 4 1 0 0 2 2 | 4 3 6 17 13 0 6 | 1 0 2 0 6 0 | 2 3 4 1 3 1 | 0 0 0 0 0 1 | 1 0 1 1 2 0 0 | 31 13 26 38 36 8 15 |
| PARKER, Dai-Jon JONES, Damian SIAKAM, James ODOM, Rod MCCLELLAN, Eric KORNET, Luke H FULLER, Kyle MOATS, Shelby | f f | 2-3 1-3 3-5 5-12 6-11 0-5 3-6 0-1 | 0-1 0-0 0-0 5-7 0-1 0-3 0-1 0-1 | 0-0 1-4 0-0 2-4 1-3 0-0 0-0 | 0 0 1 2 1 0 0 | 5 1 5 3 2 2 2 3 | 5 1 6 5 3 2 3 | 2 4 1 0 0 2 2 1 | 4 3 6 17 13 0 6 | 1 0 2 0 6 0 1 | 2 3 4 1 3 1 1 | 0 0 0 0 0 1 | 1 0 1 1 2 0 0 | 31 13 26 38 36 8 15 |
| PARKER, Dai-Jon JONES, Damian SIAKAM, James ODOM, Rod MCCLELLAN, Eric KORNET, Luke HULLER, Kyle MOATS, Shelby HENDERSON, Josh | f f | 2-3 1-3 3-5 5-12 6-11 0-5 3-6 0-1 | 0-1 0-0 0-0 5-7 0-1 0-3 0-1 0-1 | 0-0 1-4 0-0 2-4 1-3 0-0 0-0 | 0 0 1 2 1 0 0 0 3 | 5 1 5 3 2 2 2 3 1 | 5 1 6 5 3 2 3 1 7 | 2 4 1 0 0 2 2 1 | 4 3 6 17 13 0 6 | 1 0 2 0 6 0 1 | 2 3 4 1 3 1 1 | 0 0 0 0 0 1 | 1 0 1 1 2 0 0 | 3° 13 26 36 36 15 6 26 |
| 24 PARKER, Dai-Jon 24 PARKER, Dai-Jon JONES, Damian 35 SIAKAM, James 30 ODOM, Rod 31 MCCLELLAN, Eric 32 KORNET, Luke 4 MOATS, Shelby 4 MOATS, Shelby 4 HOMOTS, Shelby 7 Totals FG % fat Haif: 13-31 41.99 | f f g g | 2-3 1-3 3-5 5-12 6-11 0-5 3-6 0-1 5-9 25-55 d half: 12 | 0-1 0-0 0-0 5-7 0-1 0-3 0-1 0-1 0-0 5-14 | 0-0 1-4 0-0 2-4 1-3 0-0 0-0 0-0 1-1 5-12 | 0 0 1 2 1 0 0 0 3 1 8 | 5 1 5 3 2 2 3 1 4 1 27 | 5 1 6 5 3 2 3 1 7 2 35 | 2 4 1 0 0 2 2 1 4 | 4 3 6 17 13 0 6 0 11 | 1 0 2 0 6 0 1 0 | 2 3 4 1 3 1 1 0 2 | 0 0 0 0 0 1 0 0 2 | 1 0 1 1 1 2 0 0 0 0 | 31 26 39 36 8 15 26 200 |
| 24 PARKER, Dai-Jon 24 DARKER, Dai-Jon JONES, Damian 35 SIAKAM, James 0 DOM, Rod 01 MCCLELLAN, Eric MCORNET, Luke 11 FULLER, Kyle 34 MOATS, Shelby 4 HENDERSON, Josh Team Totals 76 % 1st Haif: 13-31 41 99 376 % 1st Haif: 2-6 337 | f f g g g | 2-3 1-3 3-5 5-12 6-11 0-5 3-6 0-1 5-9 25-55 d half: 12 d half: 13 | 0-1 0-0 0-0 5-7 0-1 0-3 0-1 0-1 0-0 5-14 | 0-0 1-4 0-0 2-4 1-3 0-0 0-0 0-0 1-1 5-12 | 0 0 1 2 1 0 0 0 3 1 8 | 5 1 5 3 2 2 2 3 1 4 1 27 25-55 5-14 | 5 1 6 5 3 2 3 1 7 2 35 | 2 4 1 0 0 2 2 1 4 | 4 3 6 17 13 0 6 0 11 | 1 0 2 0 6 0 1 0 | 2 3 4 1 3 1 1 0 2 | 0 0 0 0 0 1 0 0 2 | 1 0 1 1 1 2 0 0 0 0 | 3: 1: 2: 3: 3: 1: 1: 2: 20: Deadth |
| New PARKER, Dai-Jon JONES, Damian SIAKAM, James ODOM, Rod ODOM, Rod MCCLELLAN, Eric KORNET, Luke HFULER, Kyle HENDERSON, Josh Team Totals FG % tst kalf: 13-31 4199 SG % tst kalf: 3-3 4399 GG % tst kalf: 3-3 4399 GG % tst kalf: 3-3 5600 Difficiatic. Dace Lindsey, Jeff Clark, Br | f f g g g | 2-3 1-3 3-5 5-12 6-11 0-5 3-6 0-1 5-9 25-55 d half: 12 d half: 2 | 0-1 0-0 0-0 5-7 0-1 0-3 0-1 0-1 0-0 5-14 | 0-0 1-4 0-0 2-4 1-3 0-0 0-0 0-0 1-1 5-12 | 0 0 1 2 1 0 0 0 3 1 8 | 5 1 5 3 2 2 2 3 1 4 1 27 25-55 5-14 | 5 1 6 5 3 2 3 1 7 2 35 | 2 4 1 0 0 2 2 1 4 | 4 3 6 17 13 0 6 0 11 | 1 0 2 0 6 0 1 0 | 2 3 4 1 3 1 1 0 2 | 0 0 0 0 0 1 0 0 2 | 1 0 1 1 1 2 0 0 0 0 | 31 26 39 36 8 15 26 200 |
| \(22 \) PARKER, Dai-Jon 20 JONES, Daminin 50 SIAKAM, James 50 JONES, Daminin 50 SIAKAM, James 60 JODM, Rod 61 MCCLELLAN, Eric 61 MCCLELLAN, Eric 62 MCATES, Shelby 63 MCATES, Shelby 64 MCATES, Shelby 65 MCATES, | f f f g g g g g g g g g g g g g g g g g | 2-3 1-3 3-5 5-12 6-11 0-5 3-6 0-1 5-9 25-55 d half: 12 d half: 2 experience of the second of the sec | 0-1 0-0 0-0 5-7 0-1 0-3 0-1 0-1 0-0 5-14 1-24 50.1 1-8 37.1 1-6 33.1 | 0-0 1-4 0-0 2-4 1-3 0-0 0-0 0-0 1-1 5-12 5% Gan 3% Gan | 0 0 1 2 1 0 0 0 3 1 8 me: 1 me: | 5 1 5 3 2 2 3 1 4 1 27 25-55 5-14 | 5 1 6 5 3 2 3 1 7 2 35 | 2 4 1 0 0 2 2 1 4 | 4 3 6 17 13 0 6 0 11 | 1 0 2 0 6 0 1 0 | 2 3 4 1 3 1 1 0 2 | 0 0 0 0 0 1 0 0 2 | 1 0 1 1 1 2 0 0 0 0 | 31 26 39 36 8 15 26 200 Deadb |
| PARKER, Dai-Jon JONES, Daminn SIAKAM, James OlDOM, Rod MCCLELLAN, Eric MCOLELLAN, Eric KORNET, Luke MOATS, Snetby MOATS, Snetby MOATS, Snetby Totals FG % tel half: 12-31 4 1-99 Totals FG % tel half: 2-3 4 2-333 FF % tel half: 2-3 4 333 FF % tel half: 3-4 6 503 Moats Snetby | f f f g g g g g g g g g g g g g g g g g | 2-3 1-3 3-5 5-12 6-11 0-5 3-6 0-1 5-9 25-55 d half: 12 d half: 2 experience of the second of the sec | 0-1 0-0 0-0 5-7 0-1 0-3 0-1 0-1 0-0 5-14 1-24 50.1 1-8 37.1 1-6 33.1 | 0-0 1-4 0-0 2-4 1-3 0-0 0-0 0-0 1-1 5-12 5% Gan 3% Gan | 0 0 1 2 1 0 0 0 3 1 8 me: 1 me: | 5 1 5 3 2 2 3 1 4 1 27 25-55 5-14 | 5 1 6 5 3 2 3 1 7 2 35 | 2 4 1 0 0 2 2 1 4 | 4 3 6 17 13 0 6 0 11 | 1 0 2 0 6 0 1 0 | 2 3 4 1 3 1 1 0 2 | 0 0 0 0 0 1 0 0 2 | 1 0 1 1 1 2 0 0 0 0 | 31 26 39 36 8 15 26 200 Deadb |
| 24 PARKER, Dai-Jon 25 JONES, Daminin 26 JONES, Daminin 26 JONES, Daminin 26 JONES, Daminin 27 JONES, Daminin 27 JONES, Daminin 27 JONES, Daminin 28 JONES, Daminin 29 JONES, Daminin 29 JONES, Daminin 20 JONES, | f f f g g g g g g g g g g g g g g g g g | 2-3 1-3 3-5 5-12 6-11 0-5 3-6 0-1 5-9 25-55 d half: 12 d half: 2 ety spit-None. | 0-1 0-0 0-0 0-0 5-7 0-1 0-3 0-1 0-1 0-0 5-14 5-14 5-14 5-14 5-3 5-3 5-3 5-3 5-3 5-3 5-3 5-3 5-3 5-3 | 0-0 1-4 0-0 2-4 1-3 0-0 0-0 0-0 1-1 5-12 5% Gan 3% Gan | 0 0 1 2 1 0 0 0 3 1 8 me: 1 me: | 5 1 5 3 2 2 3 1 4 4 1 27 27 25-55 5-14 5-12 | 5 1 6 5 3 2 3 1 7 2 3 5 3 4 5 3 4 5 4 5 4 4 4 4 4 5 4 5 4 5 | 2 4 1 0 0 2 2 1 4 16 5% 7% | 4 3 6 17 13 0 6 0 11 | 1 0 2 0 6 0 1 0 1 | 2 3 4 1 3 1 1 0 2 | 0 0 0 0 0 1 0 0 2 | 1 0 1 1 2 0 0 0 0 0 | Deadbi leboun 5,2 |
| 24 PARKER, Dal-Jon 3-00 3-00 5-50 5-50 3-50 | f f f g g g g g g g g g g g g g g g g g | 2-3 1-3 3-5 5-12 6-11 0-5 3-6 0-1 5-9 25-55 d half: 12 d half: 2 ety spit-None. | 0-1 0-0 0-0 0-0 5-7 0-1 0-3 0-1 0-1 0-0 5-14 5-14 5-14 5-14 5-3 5-6 33:3 | 0-0 1-4 0-0 2-4 1-3 0-0 0-0 0-0 1-1 5-12 5% Gan 3% Gan | 0 0 1 2 1 0 0 0 3 1 8 me: 1 me: | 5 1 5 3 2 2 3 1 4 1 27 25-55 5-14 | 5 1 6 5 3 2 3 1 7 2 3 5 3 4 5 3 4 5 4 5 4 4 4 4 4 5 4 5 4 5 | 2 4 1 0 0 2 2 1 4 16 5% 7% | 4 3 6 17 13 0 6 0 11 | 1 0 2 0 6 0 1 0 1 | 2 3 4 1 3 1 1 0 2 | 0 0 0 0 0 0 1 0 0 2 3 | 1 0 1 1 1 2 0 0 0 0 0 5 ER | 31 26 39 36 8 15 26 200 Deadb |

ST. THOMAS, USVI - Tyler Harris scored 15 points, including a key 3-pointer during a late 18-0 run, as Providence won 67-60 in a thrilling come-from-behind victory over Vanderbilt in the Paradise Jam.

Providence trailed 56-40 with 10:42 left, but caught fire and Vanderbilt crashed and burned. The Friars held Vanderbilt scoreless for nearly 9 minutes, ending on Rod Odom's 3-pointer to give Vanderbilt a 59-57 lead with 2:55 left.

Providence scored the next eight points to build its biggest lead of the game at 65-59. The Friars hadn't led since 9-7 early in the game.

Bryce Cotton added 14 for Providence (5-0) and LaDontae Henton had 12.

Odom led Vanderbilt (2-2) with 17 points, Eric Mc-Clellan added 13 and Josh Henderson tied a career-high with 13 points. Henderson scored a combined 11 points in Vanderbilt's first three games, 6, 1, and 4 respectively.

The Friars will play the winner of the Morgan State-La Salle matchup.

Throughout most of the second half, Providence couldn't get the stops when it needed to. The Friars didn't score more than five consecutive points in the second half until the 6:34 mark.

But Providence rallied back, going on an 18-0 run, with 3-pointers by Harris, Kris Dunn and a three-point play by Carson Desrosiers.

Damian Jones missed two crucial free throws with 3:53 left that would have given Vanderbilt its first points in nearly 7 minutes.

Providence trailed for a majority of the first half too. The Friars were held to without a field goal for over 4 minutes, but LaDontae Henton's 3-pointer pulled the Friars to 19-18 with 7:43 left.

Vanderbilt led 31-22 with 1:41 remaining but did not make a field goal in the final 2 minutes and Providence scored the next four to trail 31-26 at halftime.

Providence was held to 34.5 percent shooting, including 2 of 15 3-pointers, in the first half.

Kevin Stallings commented at halftime about Vanderbilt's defense in the first half, saying "...defensively, that's the best 20 minutes of basketball we've played this season."

Vanderbilt out-rebounded the Friars 23-15 in the opening half and made 42 percent of its shots, mostly coming in the paint.

| Va | nderbilt 75 • 3-2 | | | | | | | | | | | | | | |
|--|---|------------------|---|--|---|--|--|---|---|---|---|---|--------------------------------------|---|---|
| | | | Total | 3-Ptr | | | ound | | | | | | | | |
| ## | Player | | | FG-FGA | | | Def : | | | TP | | TO | | StI | Min |
| 00 | ODOM, Rod | f | 4-11 | 2-8 | 1-2 | 0 | 1 | 1 | 2 | 11 | 2 | 0 | 0 | 0 | 32 |
| 35 | SIAKAM, James | f | 1-2 | 0-0 | 0-0 | 2 | 0 | 2 | 3 | 2 | 0 | 0 | 0 | 0 | 4 |
| 30 | JONES, Damian | С | 6-10 | 0-0 | 1-8 | 2 | 3 | 5 | 3 | 13 | 0 | - 1 | 0 | 1 | 21 |
| 01 | MCCLELLAN, Eric | g | 4-12 | 0-2 | 4-8 | 0 | 5 | 5 | 2 | 12 | 5 | 6 | - 1 | 0 | 34 |
| 24 | PARKER, Dai-Jon | g | 1-2 | 0-0 | 0-0 | 0 | 6 | 6 | 3 | 2 | 4 | 2 | 1 | 1 | 27 |
| 03 | KORNET, Luke | | 5-8 | 1-2 | 0-1 | 4 | 2 | 6 | 0 | 11 | 2 | 3 | 0 | 0 | 26 |
| 11 | FULLER, Kyle | | 4-8 | 1-3 | 7-8 | 0 | 6 | 6 | 1 | 16 | 5 | 2 | 0 | 2 | 25 |
| 14 | JOSEPHS, Carter | | 0-0 | 0-0 | 0-0 | 0 | 0 | 0 | 0 | 0 | 0 | 0 | 0 | 0 | 7 |
| 34 | MOATS, Shelby | | 0-0 3-9 | 0-0 | 0-1 2-4 | 1 | 0 | 1 | 0 | 0 | 0 | 0 | 0 | 0 | 5 19 |
| 40 | HENDERSON, Josh | | 3-9 | 0-0 | 2-4 | 4 | 2 | | 2 | 8 | U | U | U | - 2 | 19 |
| | Team Totals | _ | 28-62 | 4-15 | 15-32 | 16 | | 6 | 16 | 75 | | 14 | 2 | 6 | 200 |
| Mo | organ State 66 • 0-6 | | | | | | | | | | | | | | |
| | • | | Total | 3-Ptr | | | ound | | | | | | | | |
| 22 | Player | , | FG-FGA | FG-FGA | FT-FTA | Off | Def : | Tot | PF | TP | | то | | Sti | Min |
| 22 | Player BOZEMAN, Blake | f | FG-FGA 3-12 | FG-FGA 3-9 | 0-0 | Off 2 | Def 1 | Tot 3 | 3 | 9 | 4 | 3 | 0 | 1 | 36 |
| ## 22 34 | Player BOZEMAN, Blake BLOSSOM, Cedric | f | 7-12 0-1 | 7-FGA 3-9 0-0 | 0-0 1-2 | Off 2 3 | Def 1 | Tot 3 4 | 3 | 9 | 4 | 3 | 0 | 1 | 36 23 |
| 22 34 50 | Player BOZEMAN, Blake BLOSSOM, Cedric CHILES, Ian | f C | 7-12 7-12 | 3-9 0-0 0-0 | 0-0 1-2 1-2 | Off 2 3 0 | 1 1 9 | 3 4 9 | 3 4 | 9 1 15 | 0 | 3 0 3 | 0 0 3 | 1 1 0 | 36 23 35 |
| 22 34 50 05 | Player BOZEMAN, Blake BLOSSOM, Cedric CHILES, Ian BLACK, Justin | f c g | 7-12 6-17 | 3-9 0-0 0-0 2-7 | 0-0 1-2 1-2 4-8 | Off 2 3 0 2 | 1 1 9 4 | 3 4 9 6 | 3 3 4 4 | 9 1 15 18 | 4 0 1 5 | 3 0 3 4 | 0 0 3 0 | 1 0 5 | 36 23 35 36 |
| 22 34 50 05 | Player BOZEMAN, Blake BLOSSOM, Cedric CHILES, Ian BLACK, Justin HUBBARD, Anthony | f C | 7-12 6-17 4-8 | 3-9 0-0 0-0 2-7 1-4 | 0-0 1-2 1-2 4-8 3-4 | Off 2 3 0 2 3 | 1 1 9 4 5 | Tot 3 4 9 6 8 | 3 3 4 4 1 | 9 1 15 18 12 | 4 0 1 5 0 | 3 0 3 4 4 | 0 0 3 0 | 1 1 0 5 | 36 23 35 36 25 |
| 22 34 50 05 11 | Player BOZEMAN, Blake BLOSSOM, Cedric CHILES, Ian BLACK, Justin HUBBARD, Anthony PRETLOW, Donte | f c g | 7-12 6-17 4-8 0-2 | 7-5-FGA 3-9 0-0 0-0 2-7 1-4 0-1 | 0-0 1-2 1-2 4-8 3-4 0-0 | Off 2 3 0 2 3 0 | Def 1 1 9 4 5 1 | Tot 3 4 9 6 8 | 3 3 4 4 1 | 9 1 15 18 12 0 | 4 0 1 5 0 | 3 0 3 4 4 | 0 0 3 0 0 | 1 0 5 1 | 36 23 35 36 25 5 |
| 22 34 50 05 11 01 | Player BOZEMAN, Blake BLOSSOM, Cedric CHILES, lan BLACK, Justin HUBBARD, Anthony PRETLOW, Donte MATEY, Emmanuel | f c g | FG-FGA 3-12 0-1 7-12 6-17 4-8 0-2 0-2 | FG-FGA 3-9 0-0 0-0 2-7 1-4 0-1 0-0 | 0-0 1-2 1-2 4-8 3-4 0-0 1-2 | Off 2 3 0 2 3 0 1 | Def 1 1 9 4 5 1 0 | Tot 3 4 9 6 8 1 | 3 4 4 1 1 | 9 1 15 18 12 0 | 4 0 1 5 0 1 | 3 0 3 4 4 1 0 | 0 0 3 0 0 0 | 1 0 5 1 1 | 36 23 35 36 25 5 |
| 22 34 50 05 11 01 10 21 | Player BOZEMAN, Blake BLOSSOM, Cedric CHILES, Ian BLACK, Justin HUBBARD, Anthony PRETLOW, Donte MATEY, Emmanuel THOMAS, Kyle | f c g | 7-12 6-17 4-8 0-2 | 7-5-FGA 3-9 0-0 0-0 2-7 1-4 0-1 | 0-0 1-2 1-2 4-8 3-4 0-0 | Off 2 3 0 2 3 0 | Def 1 1 9 4 5 1 | Tot 3 4 9 6 8 | 3 3 4 4 1 | 9 1 15 18 12 0 | 4 0 1 5 0 | 3 0 3 4 4 | 0 0 3 0 0 | 1 0 5 1 | 36 23 35 36 25 5 |
| 22 34 50 05 11 01 10 21 33 | Player BOZEMAN, Blake BLOSSOM, Cedric CHILES, lan BLACK, Justin HUBBARD, Anthony PRETLOW, Donte MATEY, Emmanuel | f c g | FG-FGA 3-12 0-1 7-12 6-17 4-8 0-2 0-2 1-1 | FG-FGA 3-9 0-0 0-0 2-7 1-4 0-1 0-0 1-1 | 0-0 1-2 1-2 4-8 3-4 0-0 1-2 0-0 | Off 2 3 0 2 3 0 1 | Def 1 1 9 4 5 1 0 1 | Tot 3 4 9 6 8 1 1 | 3 3 4 4 1 1 1 2 | 9 1 15 18 12 0 1 | 4 0 1 5 0 1 1 0 | 3 0 3 4 4 1 0 | 0 0 3 0 0 0 0 | 1 0 5 1 1 0 | 36 23 35 36 25 5 11 |
| 22 34 50 05 11 01 10 21 33 | Player BOZEMAN, Blake BLOSSOM, Cedric CHILES, Ian BLACK, Justin HUBBARD, Anthony PRETLOW, Donte MATEY, Emmanuel THOMAS, Kyle MANNING, HASSANTE | f c g | FG-FGA 3-12 0-1 7-12 6-17 4-8 0-2 0-2 1-1 0-0 | FG-FGA 3-9 0-0 0-0 2-7 1-4 0-1 0-0 1-1 0-0 | 0-0 1-2 1-2 4-8 3-4 0-0 1-2 0-0 0-0 | Off 2 3 0 2 3 0 1 0 0 | Def 1 1 9 4 5 1 0 1 3 | Tot 3 4 9 6 8 1 1 1 3 | 3 3 4 4 1 1 1 2 2 | 9 1 15 18 12 0 1 3 | 4 0 1 5 0 1 1 0 0 | 3 0 3 4 4 1 0 1 | 0 0 3 0 0 0 0 | 1 0 5 1 1 0 0 | 36 23 35 36 25 5 11 9 |
| 22 34 50 05 11 | Player BOZEMAN, Blake BLOSSOM, Cedric CHILES, Ian BLACK, Justin HUBBARD, Anthony PRETLOW, Donte MATEY, Ernmanuel THOMAS, Khaguille MANINING, HASSANTE DUNCAN, Shaguille | f c g | FG-FGA 3-12 0-1 7-12 6-17 4-8 0-2 0-2 1-1 0-0 | FG-FGA 3-9 0-0 0-0 2-7 1-4 0-1 0-0 1-1 0-0 | 0-0 1-2 1-2 4-8 3-4 0-0 1-2 0-0 0-0 | Off 2 3 0 2 3 0 1 0 0 0 | Def 1 1 9 4 5 1 0 1 3 3 2 | Tot 3 4 9 6 8 1 1 1 3 3 | 3 3 4 4 1 1 1 2 2 | 9 1 15 18 12 0 1 3 | 4 0 1 5 0 1 1 0 0 | 3 0 3 4 4 1 0 1 | 0 0 3 0 0 0 0 | 1 0 5 1 1 0 0 | 36 23 35 36 25 5 11 9 3 17 |
| 22 34 50 05 11 10 21 33 44 | Player BOZEMAN, Blake BLOSSOM, Cedric CHILES, Ian BLACK, Justin BLACK, Justin HUBBARD, Anthony PRETLOW, Donte MATEY, Emmanuel THOMAS, Kyle MANNING, HASSANTE DUNCAN, Shaquille Team | f c g g | FG-FGA 3-12 0-1 7-12 6-17 4-8 0-2 0-2 1-1 0-0 2-2 23-57 d half: 14 d half: 5 d half: 15 | FG-FGA 3-9 0-0 0-0 2-7 1-4 0-1 0-0 1-1 0-0 0-0 7-22 48: 11 45: -18 55: | 0-0 1-2 1-2 4-8 3-4 0-0 1-2 0-0 0-0 3-4 13-22 3% Ga 5% Ga | Off 2 3 0 2 3 0 1 0 0 0 0 | Def 1 1 9 4 5 1 0 1 3 3 2 30 3-57 7-22 | Tot 3 4 9 6 8 1 1 1 3 3 3 2 41 40 31 | 3 3 4 4 1 1 1 2 2 | 9 1 15 18 12 0 1 3 0 7 | 4 0 1 5 0 1 1 0 0 | 3 0 3 4 4 1 0 1 0 | 0 0 3 0 0 0 0 1 | 1 0 5 1 1 0 0 0 1 | 36 23 35 36 25 5 11 9 3 17 |

ST. THOMAS, USVI - Kyle Fuller made four free throws in the final minute and finished with 16 points as Vanderbilt held off Morgan State 75-66 in the Paradise Jam.

Damian Jones scored 13 points for Vanderbilt (3-2) and Eric McClellan added 12 -- all coming from behind the 3-point line. Rod Odom and Luke Kornet added 11 apiece. Vanderbilt grabbed 16 offensive rebounds and shot 45.2 percent for the game.

Justin Black scored 18 for Morgan State (0-6) and lan Chiles added 15 and nine rebounds. Black's layup with 15:08 left pulled Morgan State within single digits at 45-37. Chiles' dunk moved Morgan State closer at 71-66.

But Fuller sealed the game for Vanderbilt, making all four of his free throw attempts with just seconds left.

Vanderbilt will face Loyola Marymount in the fourthplace game on Monday. The Commodores led by as many as 17 in the second half. But Morgan State kept clawing away at its deficit.

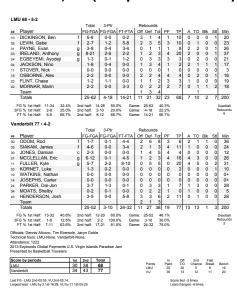
The Bears shot just 32.1 percent in the first half, but turned it around in the second, making 14 of 29.

Kornet, a freshman, scored all 11 of his points in the second half for Vanderbilt. Ahead 57-50 with 7:49 left, Kornet threw down a dunk and his 3-pointer less than 2 minutes later extended Vanderbilt's lead to 62-53.

Morgan State did not score in the final minute after missing both 3-point attempts.

The first half was much of the same.

The Commodores built an early 14-11 lead, behind seven points by Fuller. He finished with 10 points in the half as Vanderbilt led 37-23 at the break. They outscored Morgan State 26-12 in the paint.



ST. THOMAS, USVI - Kyle Fuller scored 19 points, all but five coming in the second half, as Vanderbilt beat Loyola Marymount 77-68 to secure fourth place in the Paradise Jam on Monday.

Fuller's basket with 1:44 left pushed Vanderbilt's lead to 66-62. He made all four of his free throws on Vanderbilt's next two possessions to make it 70-62 with 48 seconds remaining.

"Kyle played well in this tournament," Vanderbilt's coach Kevin Stallings said. "That bodes well for us going forward."

Eric McClellan made three of his four free throws in the final 30 seconds and Rod Odom made two more with 3 seconds remaining to end it.

McClellan added 17 points for the Commodores (4-2) and James Siakam scored all 11 of his points in the second half. Vanderbilt made 25 of its 52 shots and nailed 75 percent of its 32 free throws.

"We didn't make many 3's and the good news is we scored 77 points, with only three 3-point baskets. And we like to shoot the three. We depend on the 3 and it was good to see us go to the foul line so much," Stallings said.

McClellan had nine of Vanderbilt's first 21 points and the Commodores were up 34-30 at the break.

Vanderbilt opened the second half on a 7-2 run, capped by a Fuller 3-pointer.

The lead was cut to one-point (50-49) after LMU's Chase Flint hit a 3-pointer, followed by a steal and dunk by Marin Mornar.

Ireland's bucket at 8:45 gave LMU its first lead of the second half at 55-53. LMU later led 60-57, but Vanderbilt went on a 7-0 fun, highlighted by Fuller's 3-pointer.

"We showed out most resolve when they took the lead," Stallings said. "Our defense got better. Our offense got better. We were 17 of 21 from the foul line in the second half."

Ireland finished with 20 points, his third-straight 20-plus point game for Loyola Marymount (5-2), while Ben Dickinson and Gabe Levin chipped in with 10 each.

It was the first ever meeting between the two programs.





| | | | Total | 3-Ptr | | Dal | oounds | | | | | | | |
|--|--|-----------------------|--|---|--|--|--|--|---|---|--|--|---|---|
| | Player | | | IFG-FGA | ET.ETA | | Def T | | тр | Ι Δ | то | BIL | Sti | Min |
| 00 | ODOM. Rod | f | 4-10 | 2-6 | 1-2 | 6 | 0 | 6 3 | | 0 | 3 | 0 | 0 | 31 |
| 35 | SIAKAM, James | f | 0-2 | 0-0 | 1-2 | 0 | 1 | 1 4 | | 1 | 1 | 1 | 1 | 22 |
| 30 | JONES, Damian | ċ | 2-5 | 0-0 | 0-0 | 0 | 6 | 6 3 | | ė. | - 1 | 2 | o. | 18 |
| 01 | MCCLELLAN, Eric | g | 5-14 | 1-7 | 11-15 | 0 | 2 | 2 2 | | 2 | 5 | 0 | 2 | 37 |
| 11 | FULLER, Kyle | a | 1-5 | 0-1 | 0-0 | 0 | 3 | 3 1 | | 4 | 1 | 0 | 0 | 29 |
| 03 | KORNET, Luke | 9 | 2-5 | 0-2 | 0-0 | 0 | 4 | 4 1 | | 1 | 0 | 0 | 0 | 12 |
| 24 | PARKER, Dai-Jon | | 3-9 | 2-5 | 0-0 | 0 | 6 | 6 4 | | 5 | 3 | 0 | 1 | 26 |
| 34 | MOATS, Shelby | | 0-0 | 0-0 | 0-0 | 0 | 1 | 1 0 | | 0 | 0 | 0 | 1 | 4 |
| 40 | HENDERSON, Josh | | 5-8 | 0-0 | 2-2 | 2 | 1 | 3 3 | | 0 | 1 | 0 | 3 | 21 |
| 40 | Team | | | | | 2 | 1 | 3 | | | | | | |
| _ | Totals | | 22-58 | 5-21 | 15-21 | 10 | | 35 21 | 64 | 13 | 15 | 3 | 8 | 200 |
| | FG % 1st Half: 2-9 22.2% FT % 1st Half: 7-9 77.8% xas 70 • 7-1 | | id half: 8 | | | me: 1 | 5-21 | 23.89 71.49 | | | | | , | Rebouni 3,2 |
| | | | Total | 3-Ptr | | | ounds | | | | | | | |
| - | Player | | FG-FGA | FG-FGA | FT-FTA | Off | Def T | ot PF | TP. | A | TO | Blk | Sti | Min |
| | | | | | | | | | | | | | | |
| | Holmes, Jonathan | f | 2-6 | 1-2 | 4-5 | 3 | 4 | 7 4 | | 1 | - 1 | 3 | 2 | 24 |
| 10 | Holmes, Jonathan Ridley, Cameron | f c | 2-6 2-5 | 0-0 | 4-5 2-4 | 2 | 4 | 6 3 | 6 | 1 | 1 | 3 | 0 | 24 25 |
| 10 55 | Ridley, Cameron Yancy, Kendal | | 2-5 4-6 | 0-0 | 2-4 2-6 | 2 | 4 | 6 2 | 1 6 | 0 | 3 | 1 | 0 | 25 20 |
| 10 55 00 | Ridley, Cameron Yancy, Kendal Taylor, Isaiah | C | 2-5 4-6 6-11 | 0-0 1-1 0-1 | 2-4 2-6 2-5 | 1 0 | 5 5 | 6 2 5 2 | 11 | 0 0 8 | 1 2 | 0 0 | 1 0 | 25 20 31 |
| 10 55 00 01 02 | Ridley, Cameron Yancy, Kendal Taylor, Isaiah Holland, Demarcus | c g | 2-5 4-6 6-11 4-11 | 0-0 1-1 0-1 1-3 | 2-4 2-6 2-5 3-7 | 1 0 0 | 4 5 5 3 | 6 2 5 2 3 2 | 11 14 12 | 0 0 8 2 | 3 1 2 | 0 0 | 0 1 0 2 | 25 20 31 32 |
| 10 55 00 01 02 03 | Ridley, Cameron Yancy, Kendal Taylor, Isaiah Holland, Demarcus Felix, Javan | g 9 | 2-5 4-6 6-11 4-11 4-8 | 0-0 1-1 0-1 1-3 2-3 | 2-4 2-6 2-5 3-7 2-2 | 2 1 0 0 | 4 5 5 3 1 | 6 2 5 2 3 2 1 0 | 1 6 11 14 12 12 | 0 0 8 2 2 | 3 1 2 1 3 | 1 0 0 0 | 0 1 0 2 | 25 20 31 32 29 |
| 10 55 00 01 02 03 05 | Ridley, Cameron Yancy, Kendal Taylor, Isaiah Holland, Demarcus Fellx, Javan Croaker, Damarcus | g 9 | 2-5 4-6 6-11 4-11 4-8 0-1 | 0-0 1-1 0-1 1-3 2-3 0-1 | 2-4 2-6 2-5 3-7 2-2 0-0 | 2 1 0 0 0 | 4 5 5 3 1 | 6 2 5 2 3 2 1 0 | 11 11 14 12 12 12 10 10 | 0 0 8 2 2 | 3 1 2 1 3 1 | 1 0 0 0 0 | 0 1 0 2 1 0 | 25 20 31 32 29 6 |
| 10 55 00 01 02 03 05 21 | Ridley, Cameron Yancy, Kendal Taylor, Isaiah Holland, Demarcus Felix, Javan Croaker, Damarcus Lammert, Connor | g 9 | 2-5 4-6 6-11 4-11 4-8 0-1 2-4 | 0-0 1-1 0-1 1-3 2-3 0-1 0-1 | 2-4 2-6 2-5 3-7 2-2 0-0 0-0 | 2 1 0 0 0 0 | 4 5 5 3 1 1 4 | 6 2 5 2 3 2 1 0 6 1 | 11 14 12 12 12 10 10 | 0 0 8 2 2 0 2 | 3 1 2 1 3 1 0 | 1 0 0 0 0 0 0 0 | 0 1 0 2 1 0 | 25 20 31 32 29 6 22 |
| 10 55 00 01 02 03 05 21 24 | Ridley, Cameron Yancy, Kendal Taylor, Isaiah Holland, Demarcus Felix, Javan Croaker, Damarcus Lammert, Connor Walker, Martez | g 9 | 2-5 4-6 6-11 4-11 4-8 0-1 2-4 0-1 | 0-0 1-1 0-1 1-3 2-3 0-1 0-1 0-1 | 2-4 2-6 2-5 3-7 2-2 0-0 0-0 0-0 | 2 1 0 0 0 0 0 2 | 4 5 5 3 1 1 4 0 | 6 3 2 5 2 3 2 1 0 0 0 0 0 0 0 0 0 0 0 0 0 0 0 0 0 0 | 1 6 11 14 12 12 12 10 12 10 10 10 | 0 0 8 2 2 0 2 | 3 1 2 1 3 1 0 0 | 1 0 0 0 0 0 0 0 0 | 0 1 0 2 1 0 1 | 25 20 31 32 29 6 22 2 |
| 10 55 00 01 02 03 05 21 24 | Ridley, Cameron Yancy, Kendal Taylor, Isaiah Holland, Demarcus Felix, Javan Croaker, Damarcus Lammert, Connor Walker, Martez Ibeh, Prince | g 9 | 2-5 4-6 6-11 4-11 4-8 0-1 2-4 | 0-0 1-1 0-1 1-3 2-3 0-1 0-1 | 2-4 2-6 2-5 3-7 2-2 0-0 0-0 | 2 1 0 0 0 0 2 0 | 4 5 5 3 1 1 4 0 | 6 3 6 2 5 2 3 1 0 0 0 0 1 4 4 | 1 6 11 14 12 12 1 12 1 0 1 4 | 0 0 8 2 2 0 2 | 3 1 2 1 3 1 0 | 1 0 0 0 0 0 0 0 | 0 1 0 2 1 0 | 25 20 31 32 29 6 22 |
| 10 55 00 01 02 03 05 21 24 | Ridley, Cameron Yancy, Kendal Taylor, Isaiah Holland, Demarcus Felix, Javan Croaker, Damarcus Lammert, Connor Walker, Martez Ibeh, Prince Team | g 9 | 2-5 4-6 6-11 4-11 4-8 0-1 2-4 0-1 1-3 | 0-0 1-1 0-1 1-3 2-3 0-1 0-1 0-1 0-0 | 2-4 2-6 2-5 3-7 2-2 0-0 0-0 0-0 0-0 | 2 1 0 0 0 0 2 0 1 4 | 4 5 5 3 1 1 4 0 0 | 6 2 5 2 3 1 0 0 0 0 1 4 5 | 6 6 11 12 14 12 12 12 12 12 12 12 12 12 12 12 12 12 | 0 0 8 2 2 0 2 0 | 3 1 2 1 3 1 0 0 2 | 1 0 0 0 0 0 0 0 | 0 1 0 2 1 0 1 0 | 25 20 31 32 29 6 22 2 |
| 10 55 00 01 02 03 05 21 24 44 | Ridley, Cameron Yancy, Kendal Taylor, Isalah Holland, Demarcus Felix, Javan Croaker, Damarcus Lammert, Connor Walker, Martez Ibeh, Prince Team Totals | g 9 9 | 2-5 4-6 6-11 4-11 4-8 0-1 2-4 0-1 1-3 | 0-0 1-1 0-1 1-3 2-3 0-1 0-1 0-1 0-0 | 2-4 2-6 2-5 3-7 2-2 0-0 0-0 0-0 0-0 | 2 1 0 0 0 0 2 0 1 4 | 4 5 5 3 1 1 4 0 0 1 28 | 6 3 6 2 5 2 3 2 1 0 0 0 0 1 4 4 1 18 | 6 6 11 12 14 12 12 12 12 12 12 12 12 12 12 12 12 12 | 0 0 8 2 2 0 2 0 | 3 1 2 1 3 1 0 0 | 1 0 0 0 0 0 0 0 0 | 0 1 0 2 1 0 1 0 | 25 20 31 32 29 6 22 2 9 |
| 10 55 00 01 02 03 05 21 24 44 | Ridley, Cameron Yancy, Kendal Taylor, Isaiah Holland, Demarcus Felix, Javan Croaker, Damarcus Lammert, Connor Walker, Martez Ibeh, Prince Team | 2r 2r 2r | 2-5 4-6 6-11 4-11 4-8 0-1 2-4 0-1 1-3 25-56 | 0-0 1-1 0-1 1-3 2-3 0-1 0-1 0-1 0-0 5-13 | 2-4 2-6 2-5 3-7 2-2 0-0 0-0 0-0 0-0 15-29 2% Gan 3% Gan | 2 1 0 0 0 0 2 0 1 4 | 4 5 5 3 1 1 4 0 0 1 28 4 28 5 5-13 | 6 2 5 2 3 1 0 0 0 0 1 4 5 | 6 6 11 12 11 12 12 12 12 12 12 12 12 12 12 | 0 0 8 2 2 0 2 0 | 3 1 2 1 3 1 0 0 2 | 1 0 0 0 0 0 0 0 | 0 1 0 2 1 0 1 0 0 | 25 20 31 32 29 6 22 2 9 |
| 10 55 00 01 02 03 05 21 24 44 Tec Atte Big | Ridley, Cameron Vanoy, Kendal Taylor, Isalah Holland, Demarcus Felix, Javan Croaker, Damarcus Lammert, Comor Welker, Martez Lammert, Comor Totals Company Comp | g g g g g | 2-5 4-6 6-11 4-11 4-8 0-1 2-4 0-1 1-3 25-56 id half: 11 id half: 12 id half: 12 id half: 12 | 0-0 1-1 0-1 1-3 2-3 0-1 0-1 0-1 0-0 5-13 3-24 54: 13 33: 2-23 52: | 2-4 2-6 2-5 3-7 2-2 0-0 0-0 0-0 0-0 15-29 2% Gan 3% Gan | 2 1 0 0 0 0 2 0 1 4 13 | 4 5 5 3 1 1 4 0 0 1 28 4 28 5 5-13 | 6 3 6 2 5 2 3 2 1 0 6 1 0 0 1 4 5 41 18 44.69 38.59 | 63 662 11 2 14 2 122 122 122 122 120 0 0 0 0 0 0 0 0 0 | 0 0 8 2 2 0 2 0 0 | 3 1 2 1 3 1 0 0 0 2 | 1 0 0 0 0 0 0 0 0 2 | 0 1 0 2 1 0 1 0 0 | 25 20 31 32 29 6 22 2 9 |
| 10 55 00 01 02 03 05 21 24 44 3 Offi Tun | Ridley, Cameron Yancy, Kendal Taylor, Isaiah Holland, Demarcus Felix, Jawan Croaker, Damarcus Lammert, Connor Walker, Martez Ibeh, Prince Team Totals Co %, 1st Hatt. 12-32 37.5% FG %, 1st Hatt. 12-32 37.5% Socials: Job DeRosa, Rick Hartzel, Instituted Socials Social Soci | C 9 9 9 9 Patric | 2-5 4-6 6-11 4-11 4-8 0-1 2-4 0-1 1-3 25-56 id half: 1 dhalf: 1 ck Adams | 0-0 1-1 0-1 1-3 2-3 0-1 0-1 0-1 0-0 5-13 | 2-4 2-6 2-5 3-7 2-2 0-0 0-0 0-0 0-0 15-29 2% Gan 3% Gan | 2 1 0 0 0 0 2 0 1 4 13 | 4 5 5 3 1 1 4 0 0 1 28 4 28 5 5-13 | 6 3 6 2 5 2 3 2 1 0 6 1 0 0 1 4 5 41 18 44.69 38.59 | 11 14 14 14 14 14 14 14 14 14 14 14 14 1 | 0 0 8 2 2 0 2 0 0 | 3 1 2 1 3 1 0 0 2 | 1 0 0 0 0 0 0 0 0 2 | 0 1 0 2 1 0 1 0 0 | 25 20 31 32 29 6 22 2 9 |

AUSTIN - Isaiah Taylor had 14 points and eight assists and Texas won its first game against a power conference team this season in a 70-64 victory over Vanderbilt on Monday.

Demarcus Holland and Javan Felix each scored 12 points for Texas (7-1). Felix went 2 of 3 from beyond the arc and Kendal Yancy contributed 11 points and six rebounds.

The Longhorns led by as many as 13 points in the second half and were able to hold off Vanderbilt (4-3), which trimmed the Longhorns lead to one point in the final minute after an Eric McClellan steal and dunk.

Felix sunk a pair of key free throws to make it 65-62 before Holland's three-point play with 12.6 seconds left sealed the win.

Austin native McClellan scored a team-high 22 points for Vanderbilt while Josh Henderson scored 12 points on 5 of 8 shooting and Rod Odom had 11 points.

Texas needed second-half comebacks in four of its previous six wins this year but started the game on an 8-2 run and never looked back. The Longhorns led for the final 39 minutes of the game, using a 16-3 run to take a 31-25 halftime lead.

Vanderbilt trimmed Texas' lead to three points when Henderson knocked down a jumper to make it 57-54 with 2:30 left to play.

Then, Taylor helped the Longhorns take control of the game down the stretch. He completed a three-point play and hit a floater following a steal by Holland all in less than 30 seconds to give Texas a 62-54 lead with 1:47 to go.

The Longhorns initially struggled from the free throw line, making just 10 of 16 attempts before knocking down five straight in the final 24 seconds.

Texas, whose victory Monday came in the first-ever Big 12-SEC challenge, has now won 46 consecutive home games against unranked non-conference opponents. The Longhorns have also won seven of their first eight games for the first time in three years.

| Game 8 • Dec. 5, 2013 | |
|---------------------------------|---|
| Marshall 6 | 7 |
| at Vanderbilt6 | 9 |
| Nashville, Tenn. (Memorial Gvm) | |

| | | | Total | 3-Ptr | | Ret | ooune | ds | | | | | | | |
|---|---|---|---|---|---|--|---|--|--|---|--|--|--|--|--|
| au | Player | | FG-FGA | FG-FGA | FT-FTA | Off | Def | Tot | PF | TP | Α | то | Blk | StI | Mir |
| 13 | SANE Cheikh | f | 2-4 | 0-0 | 0-0 | 2 | 0 | 2 | 2 | 4 | 0 | 0 | 1 | 4 | 17 |
| 21 | GOARD, TyQuane | f | 3-5 | 0-0 | 3-4 | 3 | 2 | 5 | 2 | 9 | 0 | 0 | 2 | 0 | 26 |
| 24 | PITTMAN, Elijah | f | 6-15 | 2-7 | 3-10 | 2 | 4 | 6 | 1 | 17 | 0 | 2 | 0 | 2 | 3 |
| 01 | CANTY, Kareem | 9 | 7-17 | 3-5 | 1-1 | 1 | 2 | 3 | 2 | 18 | 4 | 4 | 0 | 2 | 3 |
| 02 | THOMAS Chris | g | 1-8 | 0-2 | 0-0 | 0 | 2 | 2 | 3 | 2 | 3 | - 1 | 0 | 0 | 20 |
| 00 | SMITH, Shawn | | 4-6 | 0-0 | 7-8 | 2 | 2 | 4 | 2 | 15 | 0 | - 1 | 0 | 0 | 24 |
| 15 | BOYKINS, DeVince | | 0-1 | 0-1 | 0-0 | 0 | 5 | 5 | 2 | 0 | 1 | - 1 | 0 | 0 | - |
| 32 | MANNING, Tamron | | 0-3 | 0-1 | 0-0 | 0 | 1 | 1 | 3 | 0 | 1 | - 1 | 0 | 3 | 24 |
| 34 | MBAO Yous | | 1-1 | 0-0 | 0-0 | 0 | - 1 | -1 | 2 | 2 | 0 | 2 | 1 | 0 | 11 |
| - | Team | | | 0.0 | | 3 | 2 | 5 | - | - [| | - | | Ŭ | |
| _ | Totals | | 24-60 | 5-16 | 14-23 | 13 | 21 | 34 | 19 | 67 | 9 | 12 | 4 | 11 | 200 |
| | FT % 1st Half: 4-8 50.0% nderbilt 69 • 5-3 | 2r | nd half: 10 | | 7% Gar | me: 1 | | - | 0.9% | | | | | | 4 |
| | | | Total | 3-Ptr | | | ooun | | | | | | | | |
| | | | | | | | | | | | | | | | |
| au | Player | | FG-FGA | | | | | Tot | | TP | | | Blk | | |
| ## 00 | Player ODOM, Rod | f | 3-8 | 2-5 | 3-4 | 2 | 4 | 6 | 2 | 11 | 0 | 2 | 1 | 0 | 35 |
| | | f | 3-8 3-4 | 2-5 0-0 | | 2 | 4 2 | 6 | 2 | 11 15 | 0 | 2 | 1 2 | 0 | 35 |
| 00 | ODOM, Rod | | 3-8 | 2-5 0-0 0-0 | 3-4 9-11 3-7 | 2 2 1 | 4 2 5 | 6 4 6 | 2 4 3 | 11 15 15 | 0 0 | 2 3 2 | 1 2 0 | 0 1 0 | 35 26 28 |
| 00 35 | ODOM, Rod SIAKAM, James JONES, Damian MCCLELLAN, Eric | f | 3-8 3-4 6-8 4-9 | 2-5 0-0 0-0 0-2 | 3-4 9-11 3-7 1-2 | 2 2 1 0 | 4 2 5 7 | 6 4 6 7 | 2 4 3 3 | 11 15 15 9 | 0 0 0 4 | 2 3 2 5 | 1 2 0 0 | 0 1 0 | 35 26 28 3 |
| 00 35 30 | ODOM, Rod SIAKAM, James JONES, Damian | f | 3-8 3-4 6-8 4-9 1-9 | 2-5 0-0 0-0 0-2 1-4 | 3-4 9-11 3-7 1-2 2-2 | 2 2 1 0 | 4 2 5 7 | 6 4 6 7 | 2 4 3 3 0 | 11 15 15 9 5 | 0 0 4 1 | 2 3 2 5 | 1 2 0 0 | 0 1 0 1 | 35 26 28 3 |
| 00 35 30 01 | ODOM, Rod SIAKAM, James JONES, Damian MCCLELLAN, Eric | f c g | 3-8 3-4 6-8 4-9 | 2-5 0-0 0-0 0-2 1-4 1-2 | 3-4 9-11 3-7 1-2 | 2 2 1 0 0 | 4 2 5 7 1 | 6 4 6 7 1 | 2 4 3 3 0 2 | 11 15 15 9 5 | 0 0 0 4 1 0 | 2 3 2 5 2 | 1 2 0 0 0 2 | 0 1 0 1 0 0 | 35 26 28 3 |
| 00 35 30 01 11 03 | ODOM, Rod SIAKAM, James JONES, Damian MCCLELLAN, Eric FULLER, Kyle KORNET, Luke JOSEPHS, Carter | f c g | 3-8 3-4 6-8 4-9 1-9 2-3 0-0 | 2-5 0-0 0-0 0-2 1-4 1-2 0-0 | 3-4 9-11 3-7 1-2 2-2 0-0 0-0 | 2 2 1 0 0 0 | 4 2 5 7 1 1 0 | 6 4 6 7 1 1 | 2 4 3 3 0 2 | 11 15 15 9 5 0 | 0 0 0 4 1 0 | 2 3 2 5 2 0 0 | 1 2 0 0 0 2 | 0 1 0 1 0 0 | 35 26 27 31 26 |
| 00 35 30 01 11 | ODOM, Rod SIAKAM, James JONES, Damian MCCLELLAN, Eric FULLER, Kyle KORNET, Luke JOSEPHS, Carter PARKER, Dai-Jon | f c g | 3-8 3-4 6-8 4-9 1-9 2-3 0-0 3-8 | 2-5 0-0 0-0 0-2 1-4 1-2 0-0 1-3 | 3-4 9-11 3-7 1-2 2-2 0-0 0-0 0-0 | 2 2 1 0 0 0 0 3 | 4 2 5 7 1 1 0 3 | 6 4 6 7 1 1 0 6 | 2 4 3 3 0 2 1 | 11 15 15 9 5 0 7 | 0 0 0 4 1 0 0 5 | 2 3 2 5 2 0 0 | 1 2 0 0 0 2 0 | 0 1 0 1 0 0 0 | 35 26 27 3 26 1 |
| 00 35 30 01 11 03 14 24 34 | ODOM, Rod SIAKAM, James JONES, Damian MCCLELLAN, Eric FULLER, Kyle KORNET, Luke JOSEPHS, Carter PARKER, Dai-Jon MOATS, Shelby | f c g | 3-8 3-4 6-8 4-9 1-9 2-3 0-0 3-8 1-2 | 2-5 0-0 0-0 0-2 1-4 1-2 0-0 1-3 0-1 | 3-4 9-11 3-7 1-2 2-2 0-0 0-0 0-0 | 2 2 1 0 0 0 0 0 3 | 4 2 5 7 1 1 0 3 | 6 4 6 7 1 1 0 6 0 | 2 4 3 3 0 2 1 1 | 11 15 15 9 5 0 7 | 0 0 0 4 1 0 0 5 | 2 3 2 5 2 0 0 2 | 1 2 0 0 0 2 0 1 | 0 1 0 1 0 0 0 | 38 28 28 31 28 11 |
| 00 35 30 01 11 03 14 24 | ODOM, Rod SIAKAM, James JONES, Damian MCCLELLAN, Eric FULLER, Kyle KORNET, Luke JOSEPHS, Carter PARKER, Dai-Jon MOATS, Shelby HENDERSON, Josh | f c g | 3-8 3-4 6-8 4-9 1-9 2-3 0-0 3-8 | 2-5 0-0 0-0 0-2 1-4 1-2 0-0 1-3 | 3-4 9-11 3-7 1-2 2-2 0-0 0-0 0-0 | 2 2 1 0 0 0 0 3 0 | 4 2 5 7 1 1 0 3 0 2 | 6 4 6 7 1 1 0 6 0 2 | 2 4 3 3 0 2 1 | 11 15 15 9 5 0 7 | 0 0 0 4 1 0 0 5 | 2 3 2 5 2 0 0 2 0 | 1 2 0 0 0 2 0 | 0 1 0 1 0 0 0 | 38 28 28 31 28 11 |
| 00 35 30 01 11 03 14 24 34 | ODOM, Rod SIAKAM, James JONES, Damlan MCCLELLAN, Eric FULLER, Kyle KORNET, Luke JOSEPHS, Carter PARKER, Dai-Jon MOATS, Shelby HENDERSON, Josh Team | f c g | 3-8 3-4 6-8 4-9 1-9 2-3 0-0 3-8 1-2 0-0 | 2-5 0-0 0-0 0-2 1-4 1-2 0-0 1-3 0-1 0-0 | 3-4 9-11 3-7 1-2 2-2 0-0 0-0 0-0 0-0 | 2 2 1 0 0 0 0 3 0 0 3 | 4 2 5 7 1 1 0 3 0 2 3 | 6 4 6 7 1 1 0 6 0 2 | 2 4 3 3 0 2 1 1 2 | 11 15 15 9 5 5 0 7 2 | 0 0 0 4 1 0 0 5 0 | 2 3 2 5 2 0 0 2 0 1 | 1 2 0 0 0 2 0 1 0 | 0 1 0 1 0 0 0 0 | 35 26 27 3° 26 1° 4 25 1° |
| 00 35 30 01 11 03 14 24 34 | ODOM, Rod SIAKAM, James JONES, Damian MCCLELLAN, Eric FULLER, Kyle KORNET, Luke JOSEPHS, Carter PARKER, Dai-Jon MOATS, Shelby HENDERSON, Josh | f c g | 3-8 3-4 6-8 4-9 1-9 2-3 0-0 3-8 1-2 | 2-5 0-0 0-0 0-2 1-4 1-2 0-0 1-3 0-1 | 3-4 9-11 3-7 1-2 2-2 0-0 0-0 0-0 | 2 2 1 0 0 0 0 3 0 | 4 2 5 7 1 1 0 3 0 2 | 6 4 6 7 1 1 0 6 0 2 | 2 4 3 3 0 2 1 1 2 | 11 15 15 9 5 0 7 | 0 0 0 4 1 0 0 5 0 | 2 3 2 5 2 0 0 2 0 | 1 2 0 0 0 2 0 1 | 0 1 0 1 0 0 0 | 35 26 27 3° 26 1° 4 25 |
| 00 35 30 01 11 03 14 24 34 40 | ODOM, Rod SIAKAM, James JONES, Damian MCCLELLAN, Eric FULLER, Kyle KORNET, Luke JOSEPHS, Carter PARKER, DaJJon MOATS, Shelby HENDERSON, Josh Team Team FE % 1st Haif: 12-27 44-4% GS % 1st Haif: 34 36-78 GS % 1st Haif: 34 26-78 GS % 1st Haif: 34 26-78 | f c g g | 3-8 3-4 6-8 4-9 1-9 2-3 0-0 3-8 1-2 0-0 23-51 ad half: 11 ad half: 2 ad half: 10 | 2-5 0-0 0-0 0-2 1-4 1-2 0-0 1-3 0-1 0-0 5-17 | 3-4 9-11 3-7 1-2 2-2 0-0 0-0 0-0 0-0 18-26 | 2 2 1 0 0 0 0 3 0 0 3 | 4 2 5 7 1 1 0 3 0 2 3 28 28 | 6 4 6 7 1 1 1 0 6 0 2 6 39 | 2 4 3 3 0 2 1 1 2 | 11 15 15 9 5 5 0 7 2 | 0 0 0 4 1 0 0 5 0 | 2 3 2 5 2 0 0 2 0 1 | 1 2 0 0 0 2 0 1 0 | 0 1 0 1 0 0 0 0 1 0 | 35 26 27 3° 26 1° 4 25 |
| 00 35 30 01 11 03 14 24 34 40 Offic Tecl | ODOM, Rod SIAKAM, James JONES, Damian MCCLELLAN, Eric FULLER, Kyle KORNET, Luke JOSEPHS, Carter PARKER, Dai-Jon MOATS, Shelby Totals FG % tal Haif: 12-27 FG % tal Haif: 3-9 9 33.3% FF % tal Haif: 12-27 FF % tal Haif: 2-12 FF % tal Haif: 12-27 FF % tal Haif: 12- | f c g g g g s 2r 2r 2r t, Lestilderbilt | 3-8 3-4 6-8 4-9 1-9 2-3 0-0 3-8 1-2 0-0 23-51 23-51 24 d half: 11 64 half: 12 64 d half: 12 65 d half: 15 | 2-5 0-0 0-0 0-2 1-4 1-2 0-0 1-3 0-1 0-1 0-0 5-17 | 3-4 9-11 3-7 1-2 2-2 0-0 0-0 0-0 0-0 18-26 | 2 2 1 0 0 0 0 3 0 0 3 11 | 4 2 5 7 1 1 0 3 0 2 3 28 28 | 6 4 6 7 1 1 1 0 6 0 2 6 39 | 2 4 3 3 0 2 1 1 2 0 1 8 8.1% | 11 15 15 9 5 5 0 7 2 0 | 0 0 0 4 1 0 0 5 0 0 | 2 3 2 5 2 0 0 2 0 1 1 1 18 | 1 2 0 0 0 0 2 0 1 0 0 0 | 0 1 0 0 1 0 0 0 0 0 1 0 | 35 26 28 3 26 1 4 25 1 20 20 20 20 20 20 20 20 20 20 20 20 20 |
| 00 35 30 01 11 03 14 24 34 40 Offic Tecl Atte | ODOM, Rod SIAKAM, James JONES, Damian MCCLELLAN, Eric FULLER, Kyle KORNET, Luke JOSEPE, Canter JOSEPE, Canter JOSEPE, Canter MOATS, Shelby HENDERSON, Josh Team Totals Communication of the Communicat | f c g g g g g g g g g g g g g g g g g g | 3-8 3-4 6-8 4-9 1-9 2-3 0-0 3-8 1-2 0-0 23-51 ad half: 11 ad half: 12 ad half: 10 e Jones | 2-5 0-0 0-0 0-2 1-4 1-2 0-0 1-3 0-1 0-0 5-17 | 3-4 9-11 3-7 1-2 2-2 0-0 0-0 0-0 0-0 18-26 | 2 2 1 0 0 0 0 3 0 0 3 11 | 4 2 5 7 1 1 0 3 0 2 3 28 3-51 5-17 8-26 | 6 4 6 7 1 1 0 6 0 2 6 39 | 2 4 3 3 3 0 2 1 1 1 2 0 1 8 8 8 8 8 9 9 9 9 9 9 9 9 9 9 9 9 9 9 | 11 15 15 9 5 5 0 7 2 0 | 0 0 0 4 1 0 0 5 0 0 | 2 3 2 5 2 0 0 2 0 1 1 1 18 | 1 2 0 0 0 0 2 0 1 0 0 0 | 0 1 0 1 0 0 0 0 0 0 1 0 0 3 | 35 26 28 3 26 11 4 25 11 3 |
| 00 35 30 01 11 03 14 24 34 40 Offic Tecl Atte | ODOM, Rod SIAKAM, James JONES, Damian MCCLELLAN, Eric FULLER, Kyle KORNET, Luke JOSEPHS, Carter PARKER, Dai-Jon MOATS, Shelby Totals FG % tal Haif: 12-27 FG % tal Haif: 3-9 9 33.3% FF % tal Haif: 12-27 FF % tal Haif: 2-12 FF % tal Haif: 12-27 FF % tal Haif: 12- | f c g g g g s 2r 2r 2r t, Lestilderbilt | 3-8 3-4 6-8 4-9 1-9 2-3 0-0 3-8 1-2 0-0 23-51 ind half: 11 ind half: 12 ind half: 10 ind half: 10 ind half: 11 | 2-5 0-0 0-0 0-2 1-4 1-2 0-0 1-3 0-1 0-1 0-0 5-17 | 3-4 9-11 3-7 1-2 2-2 0-0 0-0 0-0 0-0 18-26 | 2 2 1 0 0 0 0 3 0 0 3 11 11 me: 1 | 4 2 5 7 1 1 0 3 0 2 3 28 28 | 6 4 6 7 1 1 0 6 0 2 6 39 | 2 4 3 3 0 2 1 1 2 0 1 8 8.1% | 11 15 15 9 5 5 0 7 2 0 | 0 0 0 4 1 0 0 5 0 0 | 2 3 2 5 2 0 0 2 0 1 1 1 18 | 1 2 0 0 0 0 2 0 1 0 0 0 | 0 1 0 1 0 0 0 0 0 1 0 0 3 | 35 26 28 3 26 1 4 25 1 20 20 20 20 20 20 20 20 20 20 20 20 20 |

NASHVILLE - Vanderbilt held on to win the game with a money shot and a big stop, but also lost a seasoned player to injury in a 69-67 victory over Marshall.

Dai-Jon Parker sank a 3-pointer just inside the final minute to give the Commodores (5-3) a 69-65 lead over the hard-charging Thundering Herd (4-4). Shawn Smith sank his final two free throws and Marshall had a chance to tie it on a drive into the paint before James Siakam stole the ball.

"We changed and had a small lineup, not knowing they also changed and had a small lineup," VU Coach Kevin Stallings said. "James (Siakam) came off and defended on a ball screen. He tends to give guards trouble because he has a seven-foot wingspan. Obviously their coach thought he got fouled.

"James made a very good defensive play. I'm proud of him for that nine seconds - at that point anything can happen."

Siakam and freshman center Damian Jones scored 15 points apiece, and Rod Odom added 11 points including two 3-pointers.

Vanderbilt junior center Josh Henderson, however, suffered a knee injury at 11:15 of the first half right after back-to-back blocks by his teammates on a Herd fast break. Initial indications are a torn ACL and MCL, with an MRI scheduled to confirm the damage.

"It's tough because he was playing well," Stallings said. "He really improved in the offseason and had three really good games in a row. I'm disappointed for him."

Jones, starting his fifth straight game, played a career-high 28 minutes and was a force inside. Marshall Coach Tom Herrion said the freshman from Baton Rouge, La., had the chance to be "something special" and played like he had even more points and rebounds than Jones actually did.

Jones' 3-point play a half-second before intermission handed Vanderbilt the largest lead of the first half at 35-26. He powered in a basket after halftime, then slammed in a dunk on a loose ball for a 41-30 advantage.

Point guard Kareem Canty, last week's Conference USA freshman of the week, led the Thundering Herd with 18 points. His third 3-pointer of the game cut what had been a 13-point lead to 66-65, and Marshall put the ball in Canty's hands for the chance to tie.

| Αu | stin Peay 56 • 5-6 | | | | | | | | | | | | | | |
|---|---|---|--|--|---|---|---|--|---|---|--------------------------------------|--|--------------------------------------|---|--|
| | | | Total | 3-Ptr | | | oun | | | | | | | | |
| 22 | | | | FG-FGA | | | | | | TP | | | Blk | | |
| 10 | TRIGGS, Will | f | 3-15 | 0-1 | 5-6 | 4 | 4 | 8 | 3 | 11 | 1 | 3 | 0 | 1 | 31 |
| 24 | DYSON, Ed | f | 1-9 | 0-3 | 0-0 | 0 | 6 | 6 | 2 | 2 | 2 | 2 | 0 | 0 | 36 |
| 05 | HORTON, Chris | С | 8-11 | 0-0 | 0-0 | 5 | 5 | 10 | 1 | 16 | 0 | 0 | 1 | 1 | 32 |
| 04 | BETRAN, Travis | g | 3-13 | 1-4 | 1-1 | 0 | 1 | 1 | 1 | 8 | 0 | 0 | 0 | 1 | 29 |
| 22 | SMITH, Demarius | g | 3-5 | 2-2 | 1-2 | 1 | 1 | 2 | 5 | 9 | 1 | 4 | 0 | 3 | 2: |
| 01 | GARMON, Fred | | 0-0 | 0-0 | 0-0 | 0 | 1 | 1 | 2 | 0 | 2 | 2 | 0 | 1 | 15 |
| 02 | WILLIAMS, Zavion | | 4-9 | 0-3 | 0-1 | 0 | 1 | 1 | 3 | 8 | 1 | 0 | 0 | 1 | 20 |
| 15 | FREEMAN, Chris | | 0-1 | 0-0 | 0-0 | 0 | 1 | 1 | 0 | 0 | 0 | 1 | 1 | 1 | - 6 |
| 23 | MBOUP, Serigne | | 1-4 | 0-0 | 0-0 | 3 | 3 | 6 | 2 | 2 | 1 | 2 | 1 | 0 | 10 |
| | Team | | | | | 2 | 0 | 2 | | | | | | | |
| | Totals | | 23-67 | 3-13 | 7-10 | 15 | 23 | 38 | 19 | 56 | 8 | 14 | 3 | 9 | 200 |
| ۷a | nderbilt 58 • 6-3 | | Total | 3-Ptr | | D-1 | | | | | | | | | |
| | | | | | | | oun | | | | | | | | |
| | Player | | | FG-FGA | FT-FTA | | | | PF | TP | А | то | Blk | Stl | Mir |
| | Player ODOM, Rod | f | | | FT-FTA 2-2 | | | | PF 1 | TP | A 2 | TO | Blk 0 | Stl 0 | |
| 00 | ODOM, Rod MOATS, Shelby | f | FG-FGA | FG-FGA | | Off 3 0 | Def | Tot 9 4 | 1 3 | 11 0 | | | 0 | 0 | 39 |
| ## 00 34 30 | ODOM, Rod | | FG-FGA 4-12 | FG-FGA 1-8 | 2-2 | Off 3 0 3 | 6 4 4 | 9 4 7 | 1 3 2 | 11 0 12 | 1 0 | 1 0 1 | 2 2 | 0 | 39 15 |
| 00 34 30 | ODOM, Rod MOATS, Shelby JONES, Damian MCCLELLAN, Eric | f | FG-FGA 4-12 0-2 4-6 4-10 | FG-FGA 1-8 0-1 | 2-2 0-0 4-7 1-2 | Off 3 0 3 1 | 6 4 4 7 | 9 4 7 8 | 1 3 2 2 | 11 0 12 9 | 2 1 0 2 | 1 0 1 6 | 0 2 2 0 | 0 0 0 2 | 39 15 27 26 |
| 00 34 | ODOM, Rod MOATS, Shelby JONES, Damian MCCLELLAN, Eric PARKER, Dai-Jon | f c | FG-FGA 4-12 0-2 4-6 | 1-8 0-1 0-0 0-1 0-2 | 2-2 0-0 4-7 | Off 3 0 3 1 | 6 4 4 7 2 | 7 8 2 | 1 3 2 2 0 | 11 0 12 9 | 2 1 0 2 3 | 1 0 1 6 3 | 0 2 2 0 1 | 0 0 0 2 0 | 39 15 27 26 |
| 00 34 30 01 | ODOM, Rod MOATS, Shelby JONES, Damian MCCLELLAN, Eric PARKER, Dai-Jon KORNET, Luke | f c g | FG-FGA 4-12 0-2 4-6 4-10 1-5 2-4 | FG-FGA 1-8 0-1 0-0 0-1 0-2 2-3 | 2-2 0-0 4-7 1-2 0-0 0-0 | Off 3 0 3 1 0 | Def 6 4 4 7 2 | 9 4 7 8 2 | 1 3 2 2 0 1 | 11 0 12 9 2 6 | 2 1 0 2 3 0 | 1 0 1 6 3 | 0 2 2 0 1 | 0 0 0 2 0 | 39 15 27 26 30 14 |
| 00 34 30 01 24 | ODOM, Rod MOATS, Shelby JONES, Damian MCCLELLAN, Eric PARKER, Dai-Jon KORNET, Luke FULLER, Kyle | f c g | FG-FGA 4-12 0-2 4-6 4-10 1-5 2-4 2-8 | FG-FGA 1-8 0-1 0-0 0-1 0-2 2-3 1-5 | 2-2 0-0 4-7 1-2 0-0 0-0 5-6 | 0 3 1 0 1 0 0 0 0 0 0 0 0 0 0 0 0 0 0 0 | Def 6 4 7 2 1 | 7 8 2 2 | 1 3 2 2 0 1 | 11 0 12 9 2 6 10 | 2 1 0 2 3 0 0 | 1 0 1 6 3 1 | 0 2 2 0 1 1 | 0 0 0 2 0 1 | 39 1! 20 20 30 14 2! |
| 00 34 30 01 24 | ODOM, Rod MOATS, Shelby JONES, Damian MCCLELLAN, Eric PARKER, Dai-Jon KORNET, Luke FULLER, Kyle SIAKAM, James | f c g | FG-FGA 4-12 0-2 4-6 4-10 1-5 2-4 | FG-FGA 1-8 0-1 0-0 0-1 0-2 2-3 | 2-2 0-0 4-7 1-2 0-0 0-0 | Off 3 0 3 1 0 1 0 3 | Def 6 4 7 2 1 2 4 | 7 8 2 2 7 | 1 3 2 2 0 1 | 11 0 12 9 2 6 | 2 1 0 2 3 0 | 1 0 1 6 3 1 3 | 0 2 2 0 1 | 0 0 0 2 0 | 39 15 27 26 30 |
| 00 34 30 01 24 03 | ODOM, Rod MOATS, Shelby JONES, Damian MCCLELLAN, Eric PARKER, Dai-Jon KORNET, Luke FULLER, Kyle SIAKAM, James Team | f c g | FG-FGA 4-12 0-2 4-6 4-10 1-5 2-4 2-8 2-4 | FG-FGA 1-8 0-1 0-0 0-1 0-2 2-3 1-5 0-0 | 2-2 0-0 4-7 1-2 0-0 0-0 5-6 4-7 | 0 3 0 3 1 0 1 0 3 1 | Def 6 4 7 2 1 2 4 | 7 8 2 2 7 | 1 3 2 2 0 1 3 2 | 11 0 12 9 2 6 10 8 | 2 1 0 2 3 0 0 | 1 0 1 6 3 1 3 1 | 0 2 2 0 1 1 0 3 | 0 0 0 2 0 1 1 | 39 1! 2: 26 30 14 2! 24 |
| 00 34 30 01 24 03 | ODOM, Rod MOATS, Shelby JONES, Damian MCCLELLAN, Eric PARKER, Dai-Jon KORNET, Luke FULLER, Kyle SIAKAM, James | f c g | FG-FGA 4-12 0-2 4-6 4-10 1-5 2-4 2-8 | FG-FGA 1-8 0-1 0-0 0-1 0-2 2-3 1-5 0-0 | 2-2 0-0 4-7 1-2 0-0 0-0 5-6 | Off 3 0 3 1 0 1 0 3 | Def 6 4 7 2 1 2 4 | 7 8 2 2 7 | 1 3 2 2 0 1 | 11 0 12 9 2 6 10 | 2 1 0 2 3 0 0 | 1 0 1 6 3 1 3 | 0 2 2 0 1 1 | 0 0 0 2 0 1 | 3! 2: 2: 3: 1: 2: 2: |
| 00 34 30 01 24 03 11 35 FG 3FG | ODOM, Rod MOATS, Shelby JONES, Damian MCCLELLAN, Eric PARKER, Dai-Jon KORNET, Luke FULLER, Kyle SIAKAM, James Team Totals %, 1st Half: 8-26 30.8% % 1st Half: 2-12 16.7% % 1st Half: 2-5 40.0% | f C g q q | FG-FGA 4-12 0-2 4-6 4-10 1-5 2-4 2-8 2-4 19-51 half: 11 half: 12 | FG-FGA 1-8 0-1 0-0 0-1 0-2 2-3 1-5 0-0 4-20 4-20 1-8 25.6 1-19 73.2 | 2-2 0-0 4-7 1-2 0-0 0-0 5-6 4-7 16-24 | 0 3 0 3 1 0 1 0 3 1 | Def 6 4 7 2 1 2 4 1 31 9-51 1-20 | Tot 9 4 7 8 2 2 2 7 2 43 | 1 3 2 2 0 1 3 2 | 11 0 12 9 2 6 10 8 | 2 1 0 2 3 0 0 | 1 0 1 6 3 1 3 1 | 0 2 2 0 1 1 0 3 | 0 0 0 2 0 1 1 1 | 3! 1! 2: 3: 1: 2: 2: 2: 2: 2: 2: 2: 2: 2: 2: 2: 2: 2: |
| 00 34 30 01 24 03 11 35 FG 3FG FI Office | ODOM, Rod MOATS, Shelby JONES, Damian MCCLELLAN, Eric PARKER, Dai-Jon KORNET, Luke FULLER, Kyle SIAKAM, James Team Totals % 1st Half: 8-26 30.8% % 1st Half: 2-12 16.7% % 1st Half: 2-5 40.0% slab: Kenin Fahr, Byron Jam | f C g q q 2nc | FG-FGA 4-12 0-2 4-6 4-10 1-5 2-4 2-8 2-4 19-51 1 half: 14 1 half: 14 1 half: 14 | FG-FGA 1-8 0-1 0-0 0-1 0-2 2-3 1-5 0-0 4-20 4-20 1-8 25.0 1-9 73.0 1-9 1-9 1-9 1-9 1-9 1-9 1-9 1-9 | 2-2 0-0 4-7 1-2 0-0 0-0 5-6 4-7 16-24 | Off 3 0 3 1 0 1 0 3 1 1 0 3 1 1 0 2 | Def 6 4 7 2 1 2 4 1 31 9-51 1-20 | Tot 9 4 7 8 2 2 2 7 2 43 | 1 3 2 2 0 1 3 2 | 11 0 12 9 2 6 10 8 | 2 1 0 2 3 0 0 1 | 1 0 1 6 3 1 3 3 1 19 | 0 2 2 0 1 1 0 3 | 0 0 0 2 0 1 1 1 5 | 3! 1! 2: 3: 1: 2: 2: 2: 2: 2: 2: 2: 2: 2: 2: 2: 2: 2: |
| 00 34 30 01 24 03 11 35 FG 3FG FI Office Atte | ODOM, Rod MOATS, Shelby JONES, Damian MCCLELLAN, Eric PARKER, Dai-Jon KCNPET, Luke FULLER, Kyle SIJAKAM, James Team Totals 9, 94 set Half: 8-26 30.9% is 1st Half: 2-25 40.9% is 1st Half: 2-25 40.9% is 1st Half: 2-26 40.9% | G Q Q Q Q Q Q Q Q Q Q Q Q Q Q Q Q Q Q Q | FG-FGA 4-12 0-2 4-6 4-10 1-5 2-4 2-8 2-4 19-51 1 half: 11 half: 2 1 half: 14 | FG-FGA 1-8 0-1 0-0 0-1 0-2 2-3 1-5 0-0 4-20 4-20 1-8 25.0 1-9 1-9 1-9 1-9 1-9 1-9 1-9 1-9 | 2-2 0-0 4-7 1-2 0-0 0-0 5-6 4-7 16-24 | Off 3 0 3 1 0 1 0 3 1 1 0 3 1 1 0 2 | Def 6 4 4 7 2 1 2 4 1 31 9-51 4-20 6-24 | Tot 9 4 7 8 2 2 2 7 2 43 37 20 66 | 1 3 2 2 0 1 3 2 14 .3% .0% .7% | 11 0 12 9 2 6 10 8 | 2 1 0 2 3 0 0 1 | 1 0 1 6 3 1 3 3 1 1 19 | 0 2 2 0 1 1 0 3 | 0 0 0 2 0 1 1 1 5 | 39 1! 2: 26 30 14 2! 24 200 Deadth tebour 5,1 |
| 00 34 30 01 24 03 11 35 FG 3FG FI Office Auto | ODOM, Rod MOATS, Shelby JONES, Damian MCCLELLAN, Eric PARKER, Dai-Jon KORNET, Luke FULLER, Kyle SIAKAM, James Team Totals % 1st Half: 8-26 30.8% % 1st Half: 2-12 16.7% % 1st Half: 2-5 40.0% slab: Kenin Fahr, Byron Jam | f C g q q 2nc | FG-FGA 4-12 0-2 4-6 4-10 1-5 2-4 2-8 2-4 19-51 1 half: 11 half: 2 half: 14 mar Simpnderbilt-P | FG-FGA 1-8 0-1 0-0 0-1 0-2 2-3 1-5 0-0 4-20 4-20 1-8 25.0 1-9 73.0 1-9 1-9 1-9 1-9 1-9 1-9 1-9 1-9 | 2-2 0-0 4-7 1-2 0-0 0-0 5-6 4-7 16-24 | Off 3 0 3 1 0 1 0 3 1 1 0 3 1 1 0 2 | Def 6 4 7 2 1 2 4 1 31 9-51 1-20 | Tot 9 4 7 8 2 2 2 7 2 43 37 20 66 | 1 3 2 0 1 3 2 14 .3% | 11 0 12 9 2 6 10 8 | 2 1 0 2 3 0 0 1 1 9 | 1 0 1 6 3 1 3 3 1 1 19 | 0 2 2 0 1 1 0 3 | 0 0 0 2 0 1 1 1 5 | 39 1! 2: 26 30 14 2! 24 200 Deadthebour |

NASHVILLE - Kyle Fuller scored all 10 of his points in the final 6:22 including 5 of 6 free throws to help host Vanderbilt defeat neighboring Austin Peay 58-56.

Freshman Damian Jones scored 12 points, and Rod Odom added 11 points and nine rebounds for the Commodores (6-3).

Chris Horton's 16 points and 10 rebounds led the Governors (5-6), while Will Triggs chipped in 11 points.

Fuller sank a pair of free throws with 15.8 seconds remaining for a 57-53 advantage. But Travis Betran hit a long 3-pointer to trim it to 58-56 before Fuller hit his final foul shot with 8.2 seconds left. Peay missed a chance at the buzzer.

Demarius Smith's 3-pointer pulled Austin Peay even at 50-50, but Fuller made a steal and drove the lane for the go-ahead score. After a James Siakam block, Fuller's first free throws gave the Commodores a 54-50 lead with 1:23 to play.

The Governors' Zavion Williams had three straight baskets including two transition scores to push Peay ahead 43-41. Fuller's 3-pointer ended the drought for a 44-43 cushion and Siakam scored Vanderbilt's next six points for a 50-47 margin.

Siakam didn't play the first 10 minutes for Vanderbilt, which was already down to eight scholarship players after losing redshirt junior Josh Henderson for the season. Henderson suffered a severe knee injury in the Commodores' last outing, 12 days ago in a win over Marshall.

Austin Peay extended its 22-20 halftime lead to 24-20 on Triggs' basket to open the second half. But Vanderbilt went on a 6-0 spurt to retake the lead on two straight baskets by Jones.

Peay's Smith picked up back-to-back fouls for his third and fourth fouls with 13:37 to play, and Jones hit both free throws for a 33-30 lead.

Vanderbilt's Eric McClellan opened the game by scoring the first four points on fast breaks including a dunk.

Smith, however, hit a 3-pointer for Peay and Horton's bucket gave the Govs a 5-4 lead.

Seven-foot freshman Luke Kornet, playing center, hit a pair of 3 pointers that put the Commodores back up 7-5 and ahead 14-11 after Horton's baseline jumper tied it 11-11. The second trey started a 6-0 Commodores run for the biggest lead of the first half at 17-11.





THE LAST TIME...

VANDERBILT

INDIVIDUALS

Scoring:

Scored 25 points – Eric McClellan (29), at Butler, 11/19/2013

Scored 30 points – Jeffery Taylor (30), at Davidson, 12/7/2011

Scored 35 points – Billy McCaffrey (35), vs. Georgia, 2/24/1993

Scored 40 points – Shan Foster (42) vs. Mississippi State, 3/5/2008

Two Players Had 20 Points -

Jeffery Taylor (28) and John Jenkins (26) at Ole Miss, 2/16/2012

Three Players Had 20 Points – Derrick Byars (28), Shan Foster (21) and Ross Neltner (20) vs. Toledo, 12/2/2006

Scored 20 Points in Two Straight Games – John Jenkins at Ole Miss (26), 2/16/2012, at

Georgia (28), 2/19/2012

Scored 20 Points in Three Straight Games

– John Jenkins at Ole Miss (26), 2/16/2012, at Georgia (28), 2/19/2012, vs. S. Carolina (21), 2/22/2012

Scored 20 Points in Four Straight Games – John Jenkins vs. Monmouth (25), 11/25/11, vs. Xavier (20), 11/28/11, at Louisville (27), 12/2/2011, at Davidson (22), 12/7/2011

Scored 20 Points in Five Straight Games -

Shan Foster vs. Georgia (29), 2/23/2008; vs. Tennessee (32), 2/26/2008; at Arkansas (22), 3/1/2008; vs. Mississippi State (42), 3/5/2008; at Alabama (21), 3/8/2008

Scored 20 Points in Six Straight Games -

Shan Foster vs. Georgia (29), 2/23/2008; vs. Tennessee (32), 2/26/2008; at Arkansas (22), 3/1/2008; vs. Mississippi State (42), 3/5/2008; at Alabama (21), 3/8/2008; vs. Auburn (26), 3/13/2008

Five Players Scored in Double Figures -

Kyle Fuller (16), Damian Jones (13), Eric McClellan (12), Rod Odom (11) and Luke Kornet (11) vs. Morgan State 11/23/13

Six Players Scored in Double Figures -

Jeffery Taylor (16), George Drake (14), Jermaine Beal (12), Festus Ezeli (11), Brad Tinsley (11), and A.J. Ogilvy (10) vs. Central Arkansas, 11/26/2008

Four Players with 15 or more points – Jeffery Taylor (20), John Jenkins (17), Brad Tinsley (16), Lance Goulbourne (16), Festus Ezeli (15) at LSU, 2/26/2011

Double-Doubles:

Double-Double –James Siakam (18 points, 13 rebounds) vs. Lipscomb 11/15/13 **20-10 game** – Jeffery Taylor (21 points, 11 rebounds) vs. LSU, 3/10/11

30-10 game – A.J. Ogilvy (33 points, 10 rebounds) vs. Oregon, 11/11/2011

Back-to-back 20-10 games – Matt Freije vs. South Carolina (26 points, 11 rebounds)

1/28/04; vs. Kentucky (20 points, 11 rebounds) 1/31/04

Double-Double in Points and Rebounds – James Siakam (18 points, 13 rebounds) vs. Lipscomb 11/15/13

Double-Double in Points and Assists –

Brad Tinsley (11 points, 10 assists) vs. Presbyterian, 11/12/2010

Double-Double in Points and Blocks – Never

Double-Double in Points and Steals – Never

Double-Double in Two Consecutive games - Kovin Bright vs. Villanova (12 points, 12

Kevin Bright vs. Villanova (12 points, 12 rebounds) 12/1/2012, at Xavier (11 points, 10 rebounds) 12/6/2011

Double-Double in three consecutive games – Dan Langhi vs. Notre Dame (33 points, 10 rebounds) 11/21/1998; vs. Morehead State (18 points, 10 rebounds) 11/24/1998; vs. Ohio State (14 points, 17 rebounds) 11/28/1998

Two players record double-double -

A.J. Ógilvy (12 points, 10 rebounds), Jeffrey Taylor (16 points, 10 rebounds) vs. Arkansas, 3/8/2009

Triple-Doubles:

Triple-Double – Brad Tinsley (11 points, 10 rebounds, 10 assists) vs. Presbyterian, 11/12/2010

Field Goals:

Made 10 FG in a game – Jeffery Taylor (10) at Ole Miss, 2/16/2012

Made 11 FG in a game – Kedren Johnson (11) vs. Davidson, 11/22/2012

Made 12 FG in a game – Jeffery Taylor (12) vs. Longwood, 12/19/2011

Made 16 FG in a game - Shan Foster (16) vs. Mississippi State, 3/5/2008

Attempted 15 FG in a game – Eric McClellan (21), at Butler, 11/19/2013

Attempted 16 FG in a game – Eric McClellan (21), at Butler, 11/19/2013

Attempted 17 FG in a game – Eric McClellan (21), at Butler, 11/19/2013

Attempted 18 FG in a game -

Eric McClellan (21), at Butler, 11/19/2013 Attempted 19 FG in a game —

Eric McClellan (21), at Butler, 11/19/2013

Attempted 20 FG in a game -

Eric McClellan (21), at Butler, 11/19/2013

Three-Pointers:

Made 5 3-pointers in a game – Rod Odom (5) vs. Providence (11/22/13)

Made 6 3-pointers in a game – John Jenkins (6) vs. Florida, 2/28/2012

Made 7 3-pointers in a game – John Jenkins (7) vs. Lafayette, 12/21/2011

Made 8 3-pointers in a game – Shan Foster (8) vs. UMass, 1/5/2008

Made 9 3-pointers in a game – Shan Foster (9) vs. Mississippi State, 3/5/2008

Attempted 10 3-pointers in a game – Kedren Johnson (11) vs. Ole Miss. 1/15/2013

Attempted 15 3-pointers in a game – John Jenkins (16) vs. Oregon, 11/11/2011

Free Throws:

Made 8 FT in a game – James Siakam (9) vs. Marshall (12/5/13)

Made 9 FT in a game – James Siakam (9) vs. Marshall (12/5/13)

Made 10 FT in a game – Eric McClellan (11) at Texas, 12/2/2013

Made 12 FT in a game – John Jenkins (12) at Ole Miss, 2/16/2012

Made 13 FT in a game – A.J. Ogilvy (13) vs. DePaul, 12/5/2009

Made 18 FT in a game – Matt Freije (18) vs. Indiana, 11/24/2003

Attempted 12 FT in a game – Eric McClellan (15) at Texas, 12/2/2013

Attempted 14 FT in a game – Eric McClellan (15) at Texas, 12/2/2013

Attempted 15 FT in a game – Eric McClellan (15) at Texas, 12/2/2013

Rebounds:

10 Rebounds in a game – James Siakam (13) vs. Lipscomb 11/15/13

15 Rebounds in a game – Lance Goulbourne (16) at Marquette, 12/29/2011

10+ Rebounds in Three Consecutive

Games – Lance Goulbourne (16) vs. Ole Miss,1/19/2011; (10) vs. St. Mary's, 1/22/2011; (12) at Miss. State, 1/27/2011

Assists:

8 Assists – Kedren Johnson (8) at Auburn, 3/2/2013

9 Assists – Brad Tinsley (9) at S. Carolina, 1/10/2012

10 Assists – Brad Tinsley (10), vs. Lafayette, 12/21/2011

11 Assists – Mario Moore (13) vs. Arkansas, 2/19/2005

12 Assists – Mario Moore (13) vs. Arkansas, 2/19/2005

13 Assists – Mario Moore (13) vs. Arkansas, 2/19/2005

14 Assists – Billy McCaffrey (14) vs. Kentucky, 1/13/1993

5+ Assists in Four Consecutive Games

- Jermaine Beal (6) vs. South Carolina, 1/9/2008; at Kentucky (5), 1/12/2008; at Tennessee (5), 1/17/2008; vs. LSU (9), 1/19/2008

8+ Assists in Two Consecutive Games-Atiba Prater (9) at Georgia, 2/2/2000; (9) vs. Boston College, 2/6/2000

Blocks:

4 Blocked Shots – Kedren Johnson (4), vs. Alabama, 2/2/2013

5 Blocked Shots – Festus Ezeli (5) vs. S. Carolina, 2/22/2012

6 Blocked Shots – Festus Ezeli (6) at LSU, 2/26/2011

7 Blocked Shots – Festus Ezeli (7) at Georgia, 2/16/11

Steals:

4 Steals – Kedren Johnson (4) vs. Kentucky, 1/10/2013

5 Steals – Jeffery Taylor (5) vs. Oregon, (11/11/2011)

6 Steals – Dan Cage (6) vs. Furman, 11/28/2006

7 Steals - James Strong (8) vs. Morehead State, 11/24/1998

8 Steals – James Strong (8) vs. Morehead State, 11/24/1998

Minutes:

Played every minute – Jermaine Beal (40), vs. Alabama (2/5/2009)

Played over 40 minutes – Kedren Johnson (41) vs. Ole Miss, 1/15/2013

All 5 starters played 40 minutes —Steve Tchiengang (40), Brad Tinsley (40), Lance Goulbourne (41), Jeffery Taylor (41), and John Jenkins (41), at Louisville, 12/2/2011

Fouls:

Technical Foul – Festus Ezeli, vs. Kentucky, 3/11/12

Fouled Out – James Siakam, Eric McClellan, Damian Jones at Butler, 11/19/2013

Two Players Fouled Out – James Siakam, Eric McClellan, Damian Jones at Butler, 11/19/2013

Three Players Fouled Out – James Siakam, Eric McClellan, Damian Jones at Butler, 11/19/2013

TFAM

Started the game with Opponent Technical Foul – Furman bench, 12/22/2008

Scored 95 or more points – 99 vs. Longwood 12/19/11 (W, 99-71)

Scored 100 or more points – 102 at Ole Miss, 2/16/2012 (W, 102-76)

Scored 100 or more points (SEC game) – 102 at Ole Miss, 2/16/2012 (W, 102-76)

Scored 110 or more points – 113 vs. Alabama A&M 12/30/1998 (W, 113-71)
Scored 110 or more points (SEC game) –

111 vs. Alabama 2/21/1972 (W, 111-91) Scored 120 or more points – 130 vs.

Ole Miss 12/22/1970 (W, 130-112) Scored 120 or more points (SEC game) —

130 vs. Ole Miss 12/22/1970 (W, 130-112) **Scored 130 or more points** – 130 vs. Ole Miss 12/22/1970 (W, 130-112)

Scored Less than 50 points - 40 at Florida 3/6/2013 (L, 66-40) Scored Less than 40 points - 33 at Arkan-

sas 1/12/2013 (L, 56-33) Scored 20 or less points in half -20 (1st

half) vs. Austin Peay, 12/17/13, (W, 58-56) Scored 90+ points in three consecutive games - 95 vs. Bradley, 11/24/2007 (W, 95-86); 91 vs. South Alabama, 11/29/2007 (W, 91-88); vs. Georgia Tech, 12/1/2007 (W,

92-79) **Allowed 90 or more points** – 94,
Florida, 1/25/2009 (L, 69-94)

Allowed 100 or more points – 106, Kentucky, 3/5/2003 (L, 44-106)

Allowed Less than 50 points – 49, Arkansas, 2/9/2013 (W, 67-49)

Allowed 40 or Less points – 31, at Mississippi State, 2/23/2013 (W, 72-31) Shot 60% or better – .625 at Ole Miss.

2/16/2012 (W, 102-76)





THE LAST TIME...

Shot over 67% FG - .679 vs. TSU, 12/19/2009 (W, 84-71)

Shot 50% or better – .532 vs. Lipscomb, 11/15/2013 (W, 80-69)

Shot lower than 30% - .269 at Florida 3/6/2013 (L. 66-40)

Allowed 60% shooting - .612 at Florida, 2/21/2009 (L. 68-82)

Scored 100 points in two

consecutive games – 111 vs. North Alabama 12/20/1980 (W, 111-79) and 111 vs. Memphis 12/23/1980 (W, 111-96)

Scored 100 points in three consecutive games – Never

Scored 100 points in Consecutive SEC games – 104 vs. LSU 2/19/1972 (W, 104-83) and 111 vs. Alabama 2/21/1972 (W, 111-91) Won game by 70 points or more – 71 vs. Union (Tenn.) (W, 95-24), 1911-12 Won game by 60 points or more – 71 vs.

Union (Tenn.) (W, 95-24), 1911-12 **Won game by 50 points or more** – 51 vs.

Army (W, 92-41) 11/14/1998 **Lost by 25 or More Points** – at Florida,

Lost by 25 or More Points – at Florida, 3/6/2013 (L, 40-66)

Game decided by one point – vs. Georgia, 2/27/2013 (W, 63-62)

Two consecutive games decided by one point – at South Carolina (L, 70-71) 1/7/1998 and Tennessee (W, 80-79) 1/10/1998

Three consecutive games decided by one point – Never

Shot 90% or Better from Free Throw Line — 94.4% vs. Georgia (17-18) 2/27/2013
Shot less than 50% from Free Throw Line — 46.9% vs. Morgan State (15-32) 11/23/13

Shot less than 20% from 3PT - .167 (4-24) at Florida 3/6/2013 (L, 66-40) Attempted 30 FT - 32 (24-32) vs. LMU,

11/25/2013 **Attempted 35 FT** – 37 (22-37) vs. Lipscomb,

11/15/2013

Attempted 40 FT - 45 (30-45) vs. Georgia, 1/14/2012

Attempted five or less FT -3 vs. Chaminade, 11/24/2009

Made 20 FT – 24, (24-32) vs. LMU 11/25/2013 Made 30 FT – 30 at Ole Miss, 2/16/2012 Made 15 3FG – 17 vs. Ole Miss, 1/15/2013

Won an Overtime Game – at Xavier, 12/6/2012 (W, 66-64)

Lost an Overtime Game - at Butler, 11/19/2013 (L, 85-77)

Played Two Overtimes – at Kentucky, 1/12/2008 (L. 79-73)

Played Three Overtimes – at Ole Miss 2/17/1982 (L. 51-48)

Played Four Overtimes – at Ole Miss

2/17/1982 (L, 51-48) Played consecutive games that went to

overtime – vs. Xavier 11/28/2011 (L, 82-70) and at Louisville, 12/2/2011 (L, 62-60) **Had 20 Turnovers** – 26 at Arkansas, 1/12/2013

Had fewer than 10 Turnovers in two straight games – at Florida (9) 3/6/2013, vs. South Carolina (9) 3/9/2013

OPPONENT - INDIVIDUALS

Scoring:

Scored 25 points – Khyle Marshall (26) at Butler 11/19/2013

Scored 30 points – Casey Mitchell (31) vs. West Virginia, 11/19/2010

Scored 35 points – Rotnei Clarke (36), Butler, 1/29/2011

Scored 40 points – Morris Almond (44), Rice, 1/3/2007

Two Players Had 20 Points -- Ryan Harrow (27) and RJ Hunter (21) vs. Ga. State, 11/12/2013 Five Players Scored in Double Figures
Rickey Scott (18) Julysses Nobles (17) R.

Rickey Scott (18), Julysses Nobles (17), BJ Young (12), Mardracus Wade (10), Rashad Madden (10) at Arkansas, 1/31/2012

Six Players Scored in Double Figures – Bam Doyne (22), Dwayne Curtis (12), Todd Abernethy (11), Clarence Sanders (11), Polynice (10) and Williams (10), vs. Ole Miss, 1/27/2007

Four Players with 15 or more points — Erik Daniels (20), Marquis Estill (17), Kelenna Azubuike (16) and Gerald Fitch (15) vs. Kentucky, 3/5/2003

Double-Doubles:

Double-Double – Chris Horton, Austin Peay (16 points, 10 rebounds), 12/17/13

Triple-Double — Sam Muldrow (16 points, 14 rebounds and 10 blocks) at South Carolina, 1/8/2010

20-10 game – Kentavious Caldwell-Pope (20 points, 14 rebounds), 2/27/13

30-10 game – Morris Almond (44 points, 12 rebounds) at Rice, 1/3/2007

Double-Double in Points and Rebounds

- Chris Horton, Austin Peay (16 points, 10 rebounds), 12/17/13

Double-Double in Points and Assists – Nick Calathes (15 points, 10 assists) at Florida, 1/27/2008

Two players record double-doubles -

Yancy Gates (16 points, 10 rebounds), Dion Dixon (12 points, 10 rebounds) vs. Cincinnati, 11/23/2009

Field Goals:

Made 10 FG in a game – Khyle Marshall (11), at Butler, 11/19/2013

Made 11 FG in a game – Khyle Marshall (11), at Butler, 11/19/2013

Made 12 FG in a game – Storm Warren, (12) at LSU, 2/26/2011

Made 13 FG in a game - Lester Hudson (13) vs. Tennessee-Martin, 12/29/2007

Attempted 15 FG in a game –Will Triggs (15) vs. Austin Peay (12/17/13)

Attempted 16 FG in a game – Kareem Canty (17) vs. Marshall (12/5/13)

Attempted 17 FG in a game – Kareem Canty (17) vs. Marshall (12/5/13)

Attempted 18 FG in a game – Anthony Ireland (21) vs. LMU, 11/25/2013

Attempted 19 FG in a game — Anthony Ireland (21) vs. LMU, 11/25/2013
Attempted 20 FG in a game — Anthony Ireland (21) vs. LMU, 11/25/2013

Attempted 25 FG in a game - Courtney Fortson (27) vs. Arkansas, 3/8/2009

Three-Pointers:

 $\label{eq:made 5 3-pointers in a game} \textbf{-} JC \ Hampton \\ \textbf{(5), vs. Lipscomb}, \ 11/15/2013$

Made 6 3-pointers in a game —Rotnei Clarke vs. Butler, 12/29/2012

Made 7 3-pointers in a game – Chandler Parsons (7) vs. Florida, 1/25/2009 Made 8 3-pointers in a game—Brian Sullivan (8) vs. Miami (0H), 1/2/2012 Attempted 10 3-pointers in a game — JC Hampton (12) vs. Lipscomb 11/15/13

Free Throws:

Made 8 FT in a game – Marshall Henderson (8) vs. Ole Miss, 1/15/2013

Made 9 FT in a game – E.J. Singler (9), at Oregon, 11/16/2012

Made 10 FT in a game — Mouphtaou Yarou (10) vs. Villanova, 12/1/2012

Made 11 FT in a game – Iman Shumpert (11) at Georgia Tech, 12/6/2008

Made 17 FT in a game – Morris Almond (17) at Rice, 1/3/2007

Attempted 10 FT in a game – Elijah Pittman (10) vs. Marshall (12/5/13)

Attempted 13 FT in a game - DeMarcus Cousins (13) at Kentucky, 1/30/2010

Attempted 14 FT in a game - Jae Crowder (14) at Marquette, 12/29/2011

Attempted 15 FT in a game – Morris Almond (19) at Rice, 1/3/2007

Rebounds:

10 Rebounds in a game – Chris Horton (10) vs. Austin Peay (12/17/13)

15 Rebounds in a game – Shonn Miller (15) vs. Cornell. 12/17/12

18 Rebounds in a game – Daniel Northern (18) vs. Tennessee Tech, 12/20/2008 **19 Rebounds in a game** – Omar Samhan

(19) at St. Mary's, 11/20/2009 **20 Rebounds in a game** – Roy Rogers (20) at Alabama, 1/3/1996

Assists

8 Assists – Isaiah Taylor (8) at Texas, 12/2/2013

9 Assists – John Wall (9) at Kentucky, 1/30/2010

10 Assists – Nick Calathes (10) at Florida, 1/27/2008

11 Assists – Dee Bost (11) vs. Mississippi State, 3/11/2011

12 Assists – G.G. Smith (12) vs. Georgia, 2/3/1999

Blocks:

4 Blocked Shots –Kameron Woods (4), at Butler, 11/19/2013

5 Blocked Shots – Jarnell Stokes (5) vs. Tennessee, 2/13/2013

6 Blocked Shots – Anthony Davis (6) at Kentucky, 2/25/2012

7 Blocked Shots –Anthony Davis (7), vs. Kentucky, 2/11/2012

8 Blocked Shots – Jarvis Varnado (9) vs. Mississippi State, 2/3/2010

10 Blocked Shots - Sam Muldrow (10) at South Carolina, 1/8/2011

Steals:

11/22/1996

5 Steals – Justin Black (5) vs. Morgan State. 11/23/13

6 Steals – Marshawn Powell (6) at Arkansas, 1/12/13

7 Steals – Aaron Lucas (7) at South Carolina, 1/19/2002 8 Steals – Steve Wojoechowski (8) at Duke, Two players with 3 steals –Ed Waite (4) and Andrew Nicholas (4) vs Monmouth, 11/25/201

Minutes:

Played every minute – Arnett Moultrie (45) vs. Miss. St., 1/21/2012

Played over 40 minutes – Kameron Woods (41), Kellen Dunham (44) at Butler, 11/19/2013

Fouls:

Technical Foul – Marcus Thornton vs. William & Mary, 1/2/2013

Fouled Out - Alex Barlow at Butler, 11/19/2013

Three Players Fouled Out – Donte' Williams, Nemanja Djuristic, John Florveus vs. Georgia, 1/14/2012

OPPONENT - TEAM

Scored 90 or more points at Memorial Gym – 94 vs. Georgia, 2/25/2010 (VU 96, UGA 94 (OT))

Scored 100 or more points – 106 at Kentucky 3/5/2003 (L, 44-106)

Scored 110 or more points – 120 vs. Kentucky 2/7/1996 (L, 81-120)

Scored 120 or more points – 120 vs. Kentucky 2/7/1996 (L. 81-120)

Scored 130 or more points – Never Scored Less than 50 points – 49 vs. Arkansas, 2/9/2013 (W, 67-49)

Scored Less than 40 points – 31 at Mississippi State, 2/23/2013 (W, 72-31)

Shot 50% or Better - .518 at Kentucky, 2/20/2013

Shot 60% or Better - .612 at Florida (UF 82, VU 68), 2/21/2009

Shot 60% or Better from 3PT - .600 (15-25) vs. Florida, 1/25/2009 (L, 69-94)

Shot less than 30% FG-.175 (7-of-40), at Miss. St., 2/23/2013 (W, 72-31)

Shot less than 15% from 3PT- .105 (2-19), at Miss. State (2/23/13) (W, 72-31) Held Opponent Without a 3-Pointer - vs.

Nebraska, 11/18/10 (W, 59-49) Shot 90% or Better from Free Throw Line

-90.0, at Arkansas (9-10), 1/12/2013
 Shot less than 50% from Free Throw Line –
 .450 at Arkansas, 2/27/2010

Attempted 30 FT – Butler (31), at Butler 11/19/2013

Attempted 40 FT – 42 at Mississippi State, 2/12/2007
Attempted 45 or More FT – 49 at South

Carolina, 1/28/2009 Attempted five or less FT – 1 vs. Miami

(OH), 1/2/2012 **Made 20 FT** – 23 at Tennessee, 3/3/2012

Made 20 FT – 23 at Tennessee, 3/3/2 **Made 30 FT** – 32 at South Carolina, 1/28/2009

Made 0 FT — Georgia, 1/14/2009 Made 12 3PT — 12 at Kentucky, 1/30/2010

Made 15 3PT – 15 vs. Florida, 1/25/2009 **Attempted 30 or more 3PT** – 34 vs. Mississing State 2/3/2010

Had 20 Turnovers – 20 vs. MTSU, 12/21/2012









KYLE FULLER

Senior, Guard 6'1" 188 lbs. Moreno Valley, Calif. Rancho Verde HS

SEASON HIGHS

Points: 20, vs. Loyola Marymount (11/25/13) FG Made: 5, vs. Loyola Marymount (11/25/13)

FG Atts: 9, vs. Marshall (12/5/13)

3FG Made: 2, vs. Loyola Marymount (11/25/13) 3FG Atts: 5, vs. Austin Peay (12/17/13) FT Made: 11, vs. Lipscomb (11/15/13) FT Atts: 14, vs. Lipscomb (11/15/13) Rebounds: 6, vs. Morgan State (11/23/13) Assists: 7, vs. Georgia State (11/12/13)

Turnovers: 5, vs. Loyola Marymount (11/23/13)

Steals: 2, 3x, last vs. Loyola Marymount (11/23/13) Minutes: 31, vs. Loyola Marymount (11/23/13)

<u>Career Highs</u>

Points: 25, at Xavier (12/6/12) FG Made: 8, at Xavier (12/6/12) **FG Atts**: 16, at Xavier(12/6/12)

3FG Made: 3, 2x, last vs. Arkansas (3/14/13)

3FG Atts: 7, at Xavier (12/6/12) FT Made: 11, vs. Lipscomb (11/15/13) FT Atts: 14, vs. Lipscomb (11/15/13)

Rebounds: 6, 2x, last vs. Morgan State (11/23/13)

Assists: 7, vs. Georgia State (11/12/13) **Turnovers:** 6, at Oregon (11/16/1) **Blocks:** 1, 3x, last vs. Cornell (12/17/12) Steals: 3, 2x, last vs. MTSU (12/21/12) Minutes: 40, at Xavier (12/6/12)

MISCELLANEOUS

2013-14 Career 5+ Assists

FULLER NOTEBOOK

- ☼ Tallied a season-high 20 points in win over LMU at Paradise Jam; averaged 14 ppg in three games.
- Dished out a career-high seven assists vs. Georgia State (11/12/13).
- O Point guard who scored a career-high 25 points at Xavier (12/6) in 2012-13 won SEC Player of the Week for his performance. Also added career-high three steals, and a career-high in free throws made (7) and field goals made (8), and scored all 12 of the team's points in overtime.
- Averaged 8.7 points in 2012-13, second leading returning scorer.
- Tallied 14 points in 24 minutes at Kentucky (2/20).
- Tied a career high with six assists vs. Texas A&M (2/16).
- O Made career-high three three-pointers vs. Alabama (2/2) and vs. Arkansas (3/14).
- Only player from Californian on roster.
- O Played in 18 games in 2011-12, averaged 0.9 points, 0.9 rebounds, and 0.9 points per game.
- Played in all 34 games in 2010-11, and averaged 1.9 points and 1.6 assists per game in 15 minutes of action.
- Averaged 27.6 points, eight assists, six rebounds, and four steals per game as a point guard at Rancho Verde High School.
- O Winningest player in Rancho Verde history, was a four-year captain, and a three-year starter.
- O Nickname is Zoomey.

FULLER GAME-BY-GAME (SENIOR)

| Op | ponent | M | FG-A | 3P-A | FT-A | Reb | PF | Α | Т | В | S | PTS |
|-----|-------------------------|----|------|------|-------|-----|----|---|---|---|---|-----|
| N12 | 2 Georgia State | 28 | 1-7 | 0-2 | 3-4 | 3 | 3 | 7 | 3 | 0 | 2 | 5 |
| N1: | 5 Lipscomb | 30 | 2-5 | 1-1 | 11-14 | 4 | 1 | 6 | 2 | 0 | 0 | 16 |
| N19 | 9 @Butler* | 29 | 4-6 | 0-0 | 0-2 | 5 | 4 | 1 | 3 | 0 | 0 | 8 |
| N2: | 2 vs. Providence | 15 | 3-6 | 0-1 | 0-0 | 3 | 2 | 1 | 1 | 0 | 0 | 6 |
| N2 | 3 vs. Morgan State | 25 | 4-8 | 1-3 | 7-8 | 6 | 1 | 5 | 2 | 0 | 2 | 16 |
| N2 | 5 vs. Loyola Marymount* | 31 | 5-7 | 2-2 | 8-10 | 5 | 0 | 4 | 5 | 0 | 2 | 20 |
| D2 | @Texas* | 29 | 1-5 | 0-1 | 0-0 | 3 | 1 | 4 | 1 | 0 | 0 | 2 |
| D5 | Marshall* | 26 | 1-9 | 1-4 | 2-2 | 1 | 0 | 1 | 2 | 0 | 0 | 5 |
| D17 | 7 Austin Peay | 25 | 2-8 | 1-5 | 5-6 | 2 | 3 | 0 | 3 | 0 | 1 | 10 |
| | | | | | | | | | | | | |

- D21 Georgia Tech
- D30 St. Louis
- Northeastern
- J7 @Alabama
- J11 Kentucky
- Missouri J16
- .118 @1511
- J22 Ole Miss
- J25 @Texas A&M
- .129 @Georgia
- F1 Mississippi State
- F5 Tennessee
- F8 Arkansas
- @South Carolina
- F15 Texas A&M
- F19 @Missouri
- F22 @Auburn
- F25 Florida
- @Tennessee
- M6 LSU
- M8 @Ole Miss

Fuller's Overall Statistics at Vanderbilt

| <u>Year</u> | GP | GS | Min | Avg | FG | FGA | Pct | 3pt | 2ptA | Pct | FT | FTA | Pct | Off | Def | Tot | Avg | PF | F0 | Ast | TO | Blk | Stl | Pts | Avg |
|-------------|----|----|------|------|-----|-----|------|-----|------|------|-----|-----|------|-----|-----|-----|-----|-----|----|-----|-----|-----|-----|-----|-----|
| 2010-11 | 34 | 0 | 499 | 14.7 | 24 | 78 | .308 | 7 | 29 | .241 | 8 | 16 | .500 | 8 | 38 | 46 | 1.4 | 44 | 0 | 55 | 34 | 1 | 13 | 63 | 1.9 |
| 2011-12 | 18 | 1 | 125 | 6.9 | 6 | 22 | .273 | 0 | 8 | .000 | 5 | 8 | .625 | 2 | 14 | 16 | 0.9 | 7 | 0 | 17 | 10 | 0 | 5 | 17 | 0.9 |
| 2012-13 | 33 | 14 | 866 | 26.2 | 96 | 248 | .387 | 28 | 103 | .272 | 66 | 94 | .702 | 5 | 72 | 77 | 2.3 | 45 | 0 | 65 | 47 | 2 | 20 | 286 | 8.7 |
| 2013-14 | 9 | 4 | 238 | 26.4 | 23 | 61 | .377 | 6 | 19 | .316 | 36 | 46 | .783 | 1 | 31 | 32 | 3.6 | 15 | 0 | 29 | 22 | 0 | 7 | 88 | 9.8 |
| TOTAL | 94 | 19 | 1728 | 18.4 | 149 | 409 | .364 | 41 | 159 | .258 | 115 | 164 | .701 | 16 | 155 | 171 | 1.8 | 111 | 0 | 166 | 113 | 3 | 45 | 454 | 4.8 |

Fuller's SFC Statistics at Vanderbilt

| <u>Year</u> | GP | GS | Min | Avg | FG | FGA | Pct. | 3pt | 3ptA | Pct | FT | FTA | Pct | Off | Def | Tot | Avg | PF | F0 | Ast | T0 | Blk | Stl | Pts | Avg |
|-------------|----|----|-----|------|----|-----|------|-----|------|------|----|-----|------|-----|-----|-----|-----|----|----|-----|----|-----|-----|-----|-----|
| 2010-11 | 16 | 0 | 218 | 13.6 | 7 | 28 | .250 | 4 | 8 | .500 | 5 | 10 | .500 | 4 | 18 | 22 | 1.4 | 18 | 0 | 21 | 11 | 0 | 5 | 23 | 1.4 |
| 2011-12 | 8 | 0 | 24 | 3.0 | 1 | 5 | .200 | 0 | 1 | .000 | 1 | 2 | .500 | 0 | 3 | 3 | 0.4 | 0 | 0 | 4 | 3 | 0 | 0 | 3 | 0.4 |
| 2012-13 | 18 | 2 | 393 | 21.8 | 36 | 108 | .333 | 13 | 47 | .277 | 25 | 35 | .714 | 2 | 35 | 37 | 2.1 | 18 | 0 | 30 | 23 | 0 | 6 | 110 | 6.1 |
| TOTAL | 42 | 2 | 635 | 15.1 | 44 | 141 | .312 | 17 | 56 | .304 | 31 | 47 | .660 | 6 | 56 | 62 | 1.5 | 36 | 0 | 55 | 37 | 0 | 11 | 136 | 3.2 |





JOSH HENDERSON

40

RS Junior, Center 6'11" 231 lbs. Roanoke, Va. Cave Spring HS

SEASON HIGHS

Points:12, at Texas (12/2/13)

FG Made: 5, 2x, last at Texas (12/2/13) **FG Atts**: 9, 2x, last vs. Morgan State (11/23/13)

3FG Made: N/A 3FG Atts: N/A

FT Made: 5, vs. Loyola Marymount (11/25/13) FT Atts: 8, vs. Loyola Marymount (11/25/13) Rebounds: 7, vs. Providence (11/22/13) Assists: 1, 3x, last vs. Providence (11/22/13) Turnovers: 2, vs. Providence (11/22/13) Blocks: 2, vs. Providence (11/22/13)

Steals: 3, at Texas (12/2/13)

Minutes: 28, vs. Loyola Marymount (11/25/13)

CAREER HIGHS

Points: 13, 2x, last at Tennessee (1/29/13) **FG Made:** 6, 2x, last at Tennessee (1/29/13)

FG Atts: 10, at Tennessee (1/29/13)

3FG Made: N/A

3FG Atts: 1, at Auburn (3/2/13)

FT Made: 5, 2x, last vs. Loyola Marymount (11/25/13) FT Atts: 8, vs. Loyola Marymount (11/25/13) Rebounds: 7, 2x, last vs. Providence (11/22/13)

Assists: 4, vs Bucknell (11/15/11)
Turnovers: 4, 2x, last vs. Alabama (2/2/13)
Blocks: 3, 2x, last vs. South Carolina (3/9/13)

Steals: 3, at Texas (12/2/13)

Minutes: 32, 2x, last at Auburn (3/2/13)

HENDERSON NOTEBOOK

- Tore his ACL, MCL in his left knee vs. Marshall will miss the remainder of the season.
- Scored 12 points at Texas, and has averaged 10.5 points per game in his last four games.
- Tallied six points in season opener vs. Georgia State.
- O Played in all 33 games and started 21 in 2012-13... Averaged 5.4 points and 3.4 rebounds per game.
- Started 21 games at center position, scored in double figures in seven 13 vs. Alabama A&M (12/15), 11 vs. Cornell (12/17), 13 at Tennessee (1/29), 11 vs. Arkansas (2/9), 11 vs. Texas A&M (2/16), 13 at Kentucky (2/20), 11 at Auburn (3/2). Vanderbilt is 5-2 in those games.
- Scored career-high 13 points on three occasions in 2012-13.
- O Played in eight games in 2011-12 and averaged 2.6 points and 2.9 rebounds.
- Played in first game as a collegian against Oregon last year scored four points and had four rebounds in 11 minutes.
- Scored a career-high 10 points vs. Monmouth (11/25); was 4-4 from the floor.
- Has team-high four assists vs. Bucknell (11/15)
- Redshirted in 2010-11.
- Signed in the spring of 2010 with the Commodores.
- 3 6'11 center chose Vanderbilt over Virginia, Wake Forest, Davidson, Cincinnati, Maryland, and Penn State.

HENDERSON GAME-BY-GAME (RS-JUNIOR)

| Opponent | M | FG-A | 3P-A | FT-A | Reb | PF | Α | Т | В | S | PTS |
|--------------------------|-------|------|------|------|-----|----|---|---|---|---|-----|
| N12 Georgia State* | 16 | 3-4 | 0-0 | 0-0 | 1 | 1 | 1 | 0 | 0 | 0 | 6 |
| N15 Lipscomb* | 20 | 0-2 | 0-0 | 1-2 | 4 | 2 | 1 | 1 | 0 | 0 | 1 |
| N19 @Butler* | 19 | 2-6 | 0-0 | 0-0 | 6 | 2 | 0 | 0 | 1 | 0 | 4 |
| N22 vs. Providence | 26 | 5-9 | 0-0 | 1-1 | 7 | 4 | 1 | 2 | 2 | 0 | 11 |
| N23 vs. Morgan State | 19 | 3-9 | 0-0 | 2-4 | 5 | 2 | 0 | 0 | 0 | 2 | 8 |
| N25 vs. Loyola Marymount | 28 | 3-5 | 0-0 | 5-8 | 6 | 2 | 0 | 1 | 0 | 0 | 11 |
| D2 @Texas | 21 | 5-8 | 0-0 | 2-2 | 3 | 3 | 0 | 1 | 0 | 3 | 12 |
| D5 Marshall | 3 | 0-0 | 0-0 | 0-0 | 2 | 0 | 0 | 1 | 0 | 0 | 0 |
| D17 Austin Peay | -DNP- | | | | | | | | | | |

- D17 Austin Peay
 D21 Georgia Tech
- D30 St. Louis
- J4 Northeastern
- J7 @Alabama
- J11 Kentucky
- J16 Missouri
- J18 @LSU
- J22 Ole Miss
- J25 @Texas A&M J29 @Georgia
- J29 @deorgia
- F1 Mississippi State
- F5 Tennessee
- F8 Arkansas
- F12 @South Carolina
- F15 Texas A&M
- F19 @Missouri F22 @Auburn
- F25 Florida
- M1 @Tennessee
- M6 LSU
- M8 @Ole Miss

Henderson's Overall Statistics at Vanderbilt

| 110110010 | 0 | 0.0 | | cation | | AL . U | | O C | | | | | | | | | | | | | | | | | |
|-----------|------|-----|------|--------|------|--------|--------|-------|-----|------|----|-----|------|-----|-----|-----|-----|-----|----|-----|----|-----|-----|-----|-----|
| Year | GP | GS | Min | Avg | FG | FGA | Pct | 3FG 3 | FGA | Pct | FT | FTA | Pct | Off | Def | Tot | Avg | PF | F0 | Ast | T0 | Blk | Stl | Pts | Avg |
| 2011-12 | 8 | 0 | 69 | 8.6 | 8 | 17 | .471 | 0 | 0 | .000 | 5 | 9 | .556 | 12 | 11 | 23 | 2.9 | 15 | 0 | 5 | 5 | 0 | 1 | 21 | 2.6 |
| 2012-13 | 33 | 21 | 678 | 20.5 | 73 | 157 | .465 | 0 | 1 | .000 | 31 | 60 | .517 | 47 | 66 | 113 | 3.4 | 75 | 1 | 27 | 49 | 29 | 18 | 177 | 5.4 |
| 2013-14 | 8 | 3 | 152 | 19.0 | 21 | 43 | .488 | 0 | 0 | .000 | 11 | 17 | .647 | 14 | 20 | 34 | 4.3 | 16 | 0 | 3 | 6 | 3 | 5 | 53 | 6.6 |
| TOTAL | 49 | 24 | 899 | 18.3 | 102 | 217 | .470 | 0 | 1 | .000 | 47 | 86 | .547 | 73 | 97 | 170 | 3.5 | 106 | 1 | 35 | 60 | 32 | 24 | 251 | 5.1 |
| Henderso | on's | SEC | Stat | istics | at \ | /and | erbilt | | | | | | | | | | | | | | | | | | |
| Year | GP | GS | Min | Avg | FG | FGA | Pct | 3FG 3 | FGA | Pct | FT | FTA | Pct | Off | Def | Tot | Avg | PF | F0 | Ast | T0 | Blk | Stl | Pts | Avg |
| 2012-13 | 18 | 10 | 359 | 19.9 | 47 | 91 | .516 | 0 | 1 | .000 | 17 | 32 | .531 | 22 | 37 | 59 | 3.3 | 42 | 1 | 9 | 30 | 17 | 8 | 111 | 6.2 |
| TOTAL | 18 | 10 | 359 | 19.9 | 47 | 91 | .516 | 0 | 1 | .000 | 17 | 32 | .531 | 22 | 37 | 59 | 3.3 | 42 | 1 | 9 | 30 | 17 | 8 | 111 | 6.2 |





DAMIAN JONES



Senior, Center 6'10" 235 lbs. Baton Rouge, La. Scotlandville Magnet HS

SEASON HIGHS

Points: 19, vs. Georgia State (11/12/13) FG Made: 7, vs. Georgia State (11/12/13) FG Atts: 10, vs. Morgan State (11/23/13)

3FG Made: N/A 3FG Atts: N/A

FT Made: 6, at Butler (11/19/13)

FT Atts: 8, 3x, last vs. Morgan State (11/12/13) Rebounds: 7, 2x last vs. vs. Austin Peay (12/17/13)

Assists: N/A

Turnovers: 3, 2x, last vs. Providence (11/22/13) **Blocks**: 2, 3x, last vs. Austin Peay (12/17/13) Steals: 1, vs. Morgan State (11/23/13) Minutes: 28, vs. Marshall (12/5/13)

CAREER HIGHS

Points: 19, vs. Georgia State (11/12/13) FG Made: 7, vs. Georgia State (11/12/13) FG Atts: 10, vs. Morgan State (11/23/13)

3FG Made: N/A 3FG Atts: N/A

FT Made: 6, at Butler (11/19/13)

FT Atts: 8, 3x, last vs. Morgan State (11/12/13) Rebounds: 7, 2x last vs. vs. Austin Peay (12/17/13)

Assists: N/A

Turnovers: 3, 2x, last vs. Providence (11/22/13) **Blocks:** 2, 3x, last vs. Austin Peay (12/17/13) Steals: 1, vs. Morgan State (11/23/13) Minutes: 28, vs. Marshall (12/5/13)

MISCELLANEOUS

2012-13 Career

Double-Digit Pts. 5

JONES NOTEBOOK

Led team in scoring with 12 points in win over Austin Peay - team is 3-0 on season when he leads team in scor

- Tied team lead in scoring with 15 points against Marshall was 6-8 from the floor.
- Tied a team-high with 19 points vs. Georgia State in collegiate debut (11/12)...also had team-high seven re
- Made last six starts at center.
- 3 6'10 post player who won two Louisiana state championships for his Scotlandville Magnet High School team in Baton Rouge who is expecting to study electrical engineering at Vanderbilt.
- Ochose the Commodores over LSU, Oklahoma, Oklahoma State, Duke, Syracuse, Kansas, Stanford, Florida, and
- Averaged 15.4 points, 8.0 rebounds, 4.0 blocks, and 2.0 assists in his senior season at Scotlandville Magnet.
- O His Scotlandville teams won back-to-back state championships in his junior and senior seasons, and he was named Louisiana's 5A Player of the Year as a senior.
- Scotlandville also captured four district championships...Was a member of the A Honor Roll.
- ② Advice to youngsters: "Do your best in what you put most of your interest in."

<u>JONES GAME-BY-GAME (FRESHMAN)</u>

| Opponent | М | FG-À | 3P-A | FT-A | Reb | PF | Α | T | В | S | PTS |
|---------------------------|----|------|------|------|-----|----|---|---|---|---|-----|
| N12 Georgia State | 24 | 7-8 | 0-0 | 5-8 | 7 | 2 | 0 | 0 | 2 | 0 | 19 |
| N15 Lipscomb | 19 | 2-2 | 0-0 | 0-3 | 2 | 1 | 0 | 2 | 1 | 0 | 4 |
| N19 @Butler | 18 | 3-6 | 0-0 | 6-8 | 3 | 5 | 0 | 3 | 0 | 0 | 12 |
| N22 vs. Providence* | 13 | 1-3 | 0-0 | 1-4 | 1 | 4 | 0 | 3 | 0 | 0 | 3 |
| N23 vs. Morgan State* | 21 | 6-10 | 0-0 | 1-8 | 5 | 2 | 0 | 1 | 0 | 1 | 13 |
| N25 vs. Loyola Marymount* | 12 | 2-3 | 0-0 | 0-0 | 5 | 4 | 0 | 0 | 0 | 0 | 4 |
| D2 @Texas* | 18 | 2-5 | 0-0 | 0-0 | 6 | 3 | 0 | 1 | 2 | 0 | 4 |
| D5 Marshall* | 28 | 6-8 | 0-0 | 3-7 | 6 | 3 | 0 | 2 | 0 | 0 | 15 |
| D17 Austin Peay* | 27 | 4-6 | 0-0 | 4-7 | 7 | 2 | 0 | 1 | 2 | 0 | 12 |

D21 Georgia Tech

D30 St. Louis

.14 Northeastern

@Alabama

J11 Kentucky

J16 Missouri

@LSU

J22 Ole Miss

@Texas A&M

J29 @Georgia

F1

Mississippi State F5 Tennessee

F8 Arkansas

@South Carolina F12

Texas A&M

F19 @Missouri

F22 @Auburn

F25 Florida

M1 @Tennessee

M6 LSU

M8 @0le Miss

Jones' Overall Statistics at Vanderbilt

| Year | GP | GS | Min | Avg | FG | FGA | Pct | 3pt 2 | ptA | Pct | FT | FTA | Pct | Off | Def | Tot | Avg | PF | F0 | Ast | T0 | Blk | Stl | Pts | Avg |
|----------|------|--------|-------|-------|------|-------|------|-------|-----|------|----|-----|------|-----|-----|-----|-----|----|----|-----|----|-----|-----|-----|-----|
| 2013-14 | 9 | 6 | 180 | 20.0 | 33 | 51 | .647 | 0 | 0 | .000 | 20 | 45 | .444 | 10 | 32 | 42 | 4.7 | 27 | 1 | 0 | 13 | 7 | 1 | 86 | 9.6 |
| TOTAL | 9 | 6 | 180 | 20.0 | 33 | 51 | .647 | 0 | 0 | .000 | 20 | 45 | .444 | 10 | 32 | 42 | 4.7 | 27 | 1 | 0 | 13 | 7 | 1 | 86 | 9.6 |
| Jones' S | EC S | Statis | stics | at Va | ndei | rbilt | | | | | | | | | | | | | | | | | | | |

GP GS Min Avg FG FGA Pct. 3pt 3ptA Pct FT FTA Pct Off Def Tot Avg PF FO Ast TO Blk Stl Pts Avg





LUKE KORNET

Freshman, Forward 7'0" 216 lbs. Lantana, Texas Liberty Christian HS

SEASON HIGHS

Points: 11, vs. Morgan State (11/23/13) FG Made: 5, vs. Morgan State (11/23/13) FG Atts: 8, vs. Morgan State (11/23/13) 3FG Made: 2, vs. Austin Peay (12/17/13) 3FG Atts: 3, 2x, last vs. Austin Peay (12/17/13)

FT Made: N/A

FT Atts: 1, vs. Morgan State (11/23/13) Rebounds: 6, vs. Morgan State (11/23/13) Assists: 2, vs. Morgan State (11/23/13) Turnovers: 3, vs. Morgan State (11/23/13) Blocks: 2, vs. Marshall (12/5/13)

Steals: 1, 2x, last vs. Austin Peay (12/17/13) Minutes: 26, vs. Morgan State (11/25/13)

<u>CAREER HIGHS</u>

Points: 11, vs. Morgan State (11/23/13) FG Made: 5, vs. Morgan State (11/23/13) FG Atts: 8, vs. Morgan State (11/23/13) 3FG Made: 2, vs. Austin Peay (12/17/13) 3FG Atts: 3, 2x, last vs. Austin Peay (12/17/13)

FT Made: N/A

FT Atts: 1, vs. Morgan State (11/23/13) Rebounds: 6, vs. Morgan State (11/23/13) Assists: 2, vs. Morgan State (11/23/13) Turnovers: 3, vs. Morgan State (11/23/13) Blocks: 2, vs. Marshall (12/5/13)

Steals: 1, 2x, last vs. Austin Peay (12/17/13) Minutes: 26, vs. Morgan State (11/25/13)

KORNET NOTEBOOK

- Will back up Damian Jones at the five position, while also playing the four.
- Made career-high two threes against Austin Peay.
- ② 7'0 forward who signed in the late signing period with the Commodores.
- Scored a career-high 11 points in win over Morgan State in career-best 26 minutes.
- Grew seven inches in his senior season and then two more when he arrived on campus.
- O Son of Frank Kornet, a former Vanderbilt basketball standout of his own from 1986-89.
- Averaged 15.0 points, 8.0 rebounds, 3.0 blocks, and 3.0 steals at Liberty Christian School in Argyle, Texas.
- Team was a state finalist in 2013, and were District TAPPS 5A-1 Champions in 2013.
- O Named to TAPPS 5A First Team All-State in 2012-13, and was an honorable all-state selection in 2011-12.
- Named to TAPPS 5A-1 First Team All-District team in 2011-12 and 2012-13...Denton Record Chronicle Defensive Player of the Area in 2012-13...Selected to the 2013 TAPPS State All-Tournament Team, and was also a member of the 2012 and 2013 Academic All-State Team.
- Advice to youngsters: "Your life is a gift from God, so do everything possible to give back to Him."

KORNET GAME-BY-GAME (FRESHMAN)

| IVO IIIVE I ORIVIE | | 2/ \I V I E | | | <u> </u> | | | | | | |
|--------------------------|-------|-------------|--------|------|----------|----|---|---|---|---|-----|
| Opponent | M | FG-A | ` 3P-A | FT-A | Reb | PF | Α | Т | В | S | PTS |
| N12 Georgia State | -DNP- | | | | | | | | | | |
| N15 Lipscomb | 7 | 1-3 | 0-2 | 0-0 | 3 | 0 | 0 | 0 | 0 | 0 | 2 |
| N19 @Butler | 7 | 2-3 | 1-2 | 0-0 | 0 | 0 | 0 | 1 | 1 | 0 | 5 |
| N22 vs. Providence | 8 | 0-5 | 0-3 | 0-0 | 2 | 2 | 0 | 1 | 1 | 0 | 0 |
| N23 vs. Morgan State | 26 | 5-8 | 1-2 | 0-1 | 6 | 0 | 2 | 3 | 0 | 0 | 11 |
| N25 vs. Loyola Marymount | 10 | 1-3 | 0-2 | 0-0 | 0 | 0 | 0 | 0 | 0 | 1 | 2 |
| D2 @Texas | 12 | 2-5 | 0-2 | 0-0 | 4 | 1 | 1 | 0 | 0 | 0 | 4 |
| D5 Marshall | 11 | 2-3 | 1-2 | 0-0 | 1 | 2 | 0 | 0 | 2 | 0 | 5 |
| D17 Austin Peay | 14 | 2-4 | 2-3 | 0-0 | 2 | 1 | 0 | 1 | 1 | 1 | 6 |
| D21 Georgia Tech | | | | | | | | | | | |

₃eorgia lech

D30 St. Louis J4

Northeastern J7 @Alahama

J11 Kentucky

J16 Missouri

J18 @LSU

Ole Miss J22

@Texas A&M .125

@Georgia

Mississippi State

F5 Tennessee

F8 Arkansas

@South Carolina F12 F15 Texas A&M

F19 @Missouri

F22 @Auburn

F25 Florida

@Tennessee

M6 LSU

@0le Miss

| 1/ornatio | Overell | Ctatiation | o+ \ | /anderbilt |
|-----------|---------|------------|------|------------|
| NOTHEL S | Overall | SIMISHUS | ai i | vanuerom |

| Year | GP | GS | Min | Avg | FG | FGA | Pct | 3FG 3 | FGA | Pct | FT | FTA | Pct | Off | Def | Tot | Avg | PF | F0 | Ast | T0 | Blk | Stl | Pts | Avg |
|---------|----|----|-----|------|----|-----|------|-------|-----|------|----|-----|------|-----|-----|-----|-----|----|----|-----|----|-----|-----|-----|-----|
| 2013-14 | 8 | 0 | 95 | 11.9 | 15 | 34 | .441 | 5 | 18 | .278 | 0 | 1 | .000 | 6 | 12 | 18 | 2.3 | 6 | 0 | 3 | 6 | 5 | 2 | 35 | 4.4 |
| TOTAL | 8 | 0 | 95 | 11.9 | 15 | 34 | .441 | 5 | 18 | .278 | 0 | 1 | .000 | 6 | 12 | 18 | 2.3 | 6 | 0 | 3 | 6 | 5 | 2 | 35 | 4.4 |

Kornet's SEC Statistics at Vanderbilt

GP GS Min Avg FG FGA Pct 3FG 3FGA Pct FT FTA Pct Off Def Tot Avg PF FO Ast TO Blk Stl Pts Avg





CARTER JOSEPHS

14

Sophomore, Guard 6'0" 185 lbs. San Antonio, Texas Tom C. Clark HS

SEASON HIGHS

Points:
FG Made:
FG Atts:
3FG Made:
3FG Atts:
FT Made:
FT Atts:
Rebounds:
Assists:
Turnovers:
Blocks:
Steals:

Minutes: 7, vs. Morgan State (11/23/13)

CAREER HIGHS

Points: 2, at Mississippi State (2/23/13) FG Made: 1, at Mississippi State (2/23/13) FG Atts: 1, at Mississippi State (2/23/13)

3FG Made: 3FG Atts: FT Made: FT Atts: Rebounds: Assists: Turnovers: Blocks: Steals:

Minutes: 7, vs. Morgan State (11/23/13)

MISCELLANEOUS

JOSEPHS NOTEBOOK

- Walk-on guard from San Antonio, Texas, who played at Tom C. Clark High School.
- ☼ Tallied the first points of his collegiate career with a layup against Mississippi State (2/23).
- Was his high school team's captain and defensive MVP in 2011-12, where he averaged 7.8 points, 5.2 assists, and 3.7 rebounds per game.
- Academically, he was a member of the National Honor Society and the Spanish National Honor Society, and was a National Achievement Scholar Semifinalist, and won the Clark Principal's Award from 2009-12.
- O Plans to major in mechanical engineering.
- Advice to youngsters: "Work harder than everyone else."

-DNP-

INSEDIE CYME BY CYME (SUDHUMUDE)

| <u></u> | JEPI IJ GAIVI | <u> </u> | <u>CAIVIL</u> | JUP | IOIVIC | | | | | | | |
|---------|----------------------|----------|---------------|------|--------|-----|----|---|---|---|---|-----|
| Орр | onent | M | FG-A | 3P-A | FT-A | Reb | PF | Α | Т | В | S | PTS |
| N12 | Georgia State | -DNP- | | | | | | | | | | |
| N15 | Lipscomb | -DNP- | | | | | | | | | | |
| N19 | @Butler | -DNP- | | | | | | | | | | |
| N22 | vs. Providence | -DNP- | | | | | | | | | | |
| N23 | vs. Morgan State | 7 | 0-0 | 0-0 | 0-0 | 0 | 0 | 0 | 0 | 0 | 0 | 0 |
| N25 | vs. Loyola Marymount | 0+ | 0-0 | 0-0 | 0-0 | 0 | 0 | 0 | 0 | 0 | 0 | 0 |
| D2 | @Texas | -DNP- | | | | | | | | | | |
| D5 | Marshall | 4 | 0-0 | 0-0 | 0-0 | 0 | 1 | 0 | 0 | 0 | 0 | 0 |

- D17 Austin Peay D21 Georgia Tech
- D30 St. Louis
- J4 Northeastern
- J7 @Alabama
- J11 Kentucky
- J16 Missouri
- J18 @LSU
- J22 Ole Miss
- JZZ OIE IVIISS
- J25 @Texas A&M
- J29 @Georgia
- F1 Mississippi State
- F5 Tennessee
- F8 Arkansas
- F12 @South Carolina
- F15 Texas A&M
- F19 @Missouri
- F22 @Auburn
- F25 Florida
- M1 @Tennessee
- M6 LSU
- M8 @Ole Miss

| Josephs' | Ove | rall | Statis | stics | at V | ande | rbilt | | | | | | | | | | | | | | | | | | |
|-------------|-----|------|---------|-------|------|--------|-------|-------|------|------|----|-----|------|-----|-----|-----|-----|----|----|-----|----|-----|-----|-----|-----|
| Year | GP | GS | Min | Avg | FG | FGA | Pct | 3FG 3 | FGA | Pct | FT | FTA | Pct | Off | Def | Tot | Avg | PF | F0 | Ast | T0 | Blk | Stl | Pts | Avg |
| 2012-13 | 6 | 0 | 6 | 1.0 | 1 | 1 ' | 1.000 | 0 | 0 | .000 | 0 | 0 | .000 | 0 | 0 | 0 | 0.0 | 1 | 0 | 0 | 0 | 0 | 0 | 2 | 0.3 |
| 2013-14 | 3 | 0 | 11 | 3.7 | 0 | 0 | .000 | 0 | 0 | .000 | 0 | 0 | .000 | 0 | 0 | 0 | 0.0 | 1 | 0 | 0 | 0 | 0 | 0 | 0 | 0.0 |
| TOTAL | 9 | 0 | 17 | 1.9 | 1 | 1 ′ | 1.000 | 0 | 0 | .000 | 0 | 0 | .000 | 0 | 0 | 0 | 0.0 | 2 | 0 | 0 | 0 | 0 | 0 | 2 | 0.2 |
| Josephs' | SEC | Sta | atistic | cs at | Van | derbil | t | | | | | | | | | | | | | | | | | | |
| <u>Year</u> | GP | GS | Min | Avg | FG | FGA | Pct | 3FG 3 | FGA_ | Pct | FT | FTA | Pct | Off | Def | Tot | Avg | PF | F0 | Ast | T0 | Blk | Stl | Pts | Avg |
| 2012-13 | 2 | 0 | 2 | 1.0 | 1 | 1 ' | 1.000 | 0 | 0 | .000 | 0 | 0 | .000 | 0 | 0 | 0 | 0.0 | 1 | 0 | 0 | 0 | 0 | 0 | 2 | 1.0 |
| TOTAL | 2 | 0 | 2 | 1.0 | 1 | 1 ′ | 1.000 | 0 | 0 | .000 | 0 | 0 | .000 | 0 | 0 | 0 | 0.0 | 1 | 0 | 0 | 0 | 0 | 0 | 2 | 1.0 |





ERIC MCCLELLAN

R-Sophomore, Guard 6'4" 188 lbs. Austin, Texas Tulsa/Austin HS

SEASON HIGHS

Points: 29, at Butler (11/19/13) FG Made: 9, at Butler (11/19/13) FG Atts: 21, at Butler (11/19/13)

3FG Made: 2, vs. Georgia State (11/12/13)

3FG Atts: 7, at Texas (12/2/13) FT Made: 11, 2x, last at Texas (12/2/13) FT Atts: 16, at Butler (11/19/13) Rebounds: 8, vs. Austin Peay (12/17/13)

Assists: 6, vs. Providence (11/22/13) Turnovers: 6, 2x, last vs. Austin Peay (12/17/13) Blocks: 1, 2x, last vs. Morgan State (11/23/13) **Steals:** 2, 3x, last vs. Austin Peay (12/17/13)

Minutes: 40, at Butler (11/19/13)

CAREER HIGHS

Points: 29. at Butler (11/19/13) FG Made: 9, at Butler (11/19/13) FG Atts: 21, at Butler (11/19/13) 3FG Made: 3, vs. Arizona St. (12/3/11)

3FG Atts: 6, at Butler (11/19/13) FT Made: 11, 2x, last at Texas (12/2/13) FT Atts: 16. at Butler (11/19/13) Rebounds: 9, vs. SMU (1/7/12) Assists: 6, vs. Providence (11/22/13)

Turnovers: 6, 3x, last vs. Austin Peay (12/17/13)

Blocks: 2, at TCU (12/31/11)

Steals: 2, 9x, last vs. Austin Peay (12/17/13) Minutes: 46, vs. Marshall (3/8/12)

MISCELLANEOUS

Double-Digit Pts. 18 20-point games

MCCLELLAN NOTEBOOK

- Point guard who transferred from the University of Tulsa in the spring of 2012.
- Scored in double figures in all but two games in 2013-14, including career-high 29-point effort at Butler.
- Scored 22 points in a hometown visit to Austin at Texas.
- Scored 18 points in Vanderbilt debut vs. Georgia State (11/12)
- Averaged 8.5 points, 2.5 rebounds and 2.2 assists in 23.1 minutes per game in 30 contests for the Golden Hur ricane...Started 16 games for Tulsa in his freshman campaign.
- Finished ninth among TU freshman in scoring with 256 points.
- Scored in double digits in 11 games.
- Scored a career-high 25 points on 7-of-11 shooting from the field, and made a career-high 10 free throws (10for-13), and added seven rebounds, five assists and two steals in 46 minutes in a triple overtime game against Marshall in the quarterfinals of the C-USA Tournament (3/8).
- O Matched his career highs with 15 points and two steals, and set a new mark with five assists; made two free throws in the final seconds to help seal a win at Tulane (2/25).
- Advice to youngsters: "Learn from your struggle and never give up. Stay humble, keep God first, work hard, and anything can happen."

MCCLELLAN GAME-BY-GAME (SOPHOMORE)

| Opponent | М | FG-A | 3P-À | FT-A | Reb | ΡF | Α | T | В | S | PTS |
|---------------------------|----|------|------|-------|-----|----|---|---|---|---|-----|
| N12 Georgia State* | 33 | 6-12 | 2-5 | 4-7 | 5 | 3 | 3 | 3 | 0 | 0 | 18 |
| N15 Lipscomb* | 28 | 3-9 | 1-3 | 6-11 | 6 | 4 | 2 | 1 | 0 | 1 | 13 |
| N19 @Butler* | 40 | 9-21 | 0-6 | 11-16 | 6 | 5 | 3 | 3 | 1 | 1 | 29 |
| N22 vs. Providence* | 36 | 6-11 | 0-1 | 1-3 | 3 | 0 | 6 | 3 | 0 | 2 | 13 |
| N23 vs. Morgan State* | 34 | 4-12 | 0-2 | 4-8 | 5 | 2 | 5 | 6 | 1 | 0 | 12 |
| N25 vs. Loyola Marymount* | 26 | 6-12 | 0-1 | 4-5 | 3 | 4 | 4 | 3 | 0 | 0 | 16 |
| D2 @Texas* | 37 | 5-14 | 1-7 | 11-15 | 2 | 2 | 2 | 5 | 0 | 2 | 22 |
| D5 Marshall* | 31 | 4-9 | 0-2 | 1-2 | 7 | 3 | 4 | 5 | 0 | 1 | 9 |
| D17 Austin Peay* | 26 | 4-10 | 0-1 | 1-2 | 8 | 2 | 2 | 6 | 0 | 2 | 9 |

- D21 Georgia Tech
- D30 St. Louis
- Northeastern
- .17 @Alabama
- J11 Kentucky
- Missouri J16
- J18 @LSU
- J22 Ole Miss
- J25 @Texas A&M
- J29 @Georgia
- Mississippi State
- F5 Tennessee
- F8 Arkansas
- @South Carolina
- F15 Texas A&M F19 @Missouri
- F22 @Auburn
- Florida F25
- @Tennessee
- LSU
- M8 @Ole Miss

Career 13-14

McClellan's Overall Statistics

| Moordia | | VOIC | A11 O C | ationi | 00 | | | | | | | | | | | | | | | | | | | | |
|-----------------|------|------|---------|--------|-------|------|-------|--------|-----|------|----|-----|------|-----|-----|-----|-----|----|----|-----|----|-----|-----|-----|------|
| Year | GP | GS | Min | Avg | FG | FGA | Pct | 3FG 3I | FGA | Pct | FT | FTA | Pct | Off | Def | Tot | Avg | PF | F0 | Ast | TO | Blk | Stl | Pts | Avg |
| 2011-12 (Tulsa) | 30 | 16 | 694 | 23.1 | 78 | 183 | .426 | 18 | 47 | .383 | 82 | 111 | .739 | 12 | 63 | 75 | 2.5 | 44 | 0 | 67 | 93 | 5 | 20 | 256 | 8.5 |
| 2013-14 | 9 | 9 | 291 | 32.3 | 47 | 110 | .427 | 4 | 28 | .143 | 43 | 69 | .623 | 6 | 39 | 45 | 5.0 | 25 | 1 | 31 | 35 | 2 | 9 | 141 | 15.7 |
| TOTAL | 9 | 9 | 291 | 32.3 | 47 | 110 | .427 | 4 | 28 | .143 | 43 | 69 | .623 | 6 | 39 | 45 | 5.0 | 25 | 1 | 31 | 35 | 2 | 9 | 141 | 15.7 |
| McClellan | 's S | EC S | Statis | stics | at Va | ande | rbilt | | | | | | | | | | | | | | | | | | |
| Voor | CD | CC | Min | Λva | EC | ECΛ | Dot | SEC 31 | ECΛ | Det | FT | EΤΛ | Dot | Ωff | Dof | Tot | Λva | DE | EΩ | Λct | TΩ | RIL | Ctl | Dtc | Λva |





GAME TEN/GEORGIA TECH



SHELBY MOATS

Junior, Forward 6'8" 227 lbs. Waconia, Minn. Waconia HS

SEASON HIGHS

Points: 4, vs. Georgia State (11/12/13) FG Made: 2, vs. Georgia State (11/12/13) FG Atts: 3, vs. Georgia State (11/12/13)

3FG Made: N/A

3FG Atts: 1, 6x, last vs. Austin Peay (12/17/13)

FT Made: N/A

FT Atts: 2, vs. Georgia State (11/12/13) Rebounds: 4, vs. Austin Peay (12/17/13) Assists: 1, 3x, last vs. Austin Peay (12/17/13)

Turnovers: 4, at Butler (11/19/13) Blocks: 2, vs. Austin Peay (12/17/13) Steals: 1, 2x, last vs. Austin Peay (12/17/13) Minutes: 17, vs. Georgia State (11/12/13)

CAREER HIGHS

Points: 9, vs. Kentucky (1/10/13) FG Made: 4, vs. Kentucky (1/10/13) FG Atts: 7, 2x, last vs. Kentucky (1/10/13) 3FG Made: 2, vs. Nicholls State (11/10/12) **3FG Atts**: 5, vs. Nicholls State (11/10/12) FT Made: 3, vs. Butler (12/29/12) FT Atts: 5, vs. Butler (12/29/12) **Rebounds:** 10, vs. Kentucky (1/10/13)

Assists: 4, vs. Ole Miss (1/15/13) **Turnovers:** 4, 2x, last at Butler (11/19/13) Blocks: 2, 2x last vs. Austin Peay (12/17/13)

Steals: 2, at Arkansas (1/12/13) Minutes: 36, vs. Ole Miss (1/15/13)

MOATS NOTEBOOK

- Made his first start of the season against Austin Peay.
- Tallied four points and three rebounds in season debut vs. Ga. State (11/12).
- O Played in 31 games and made nine starts in 2012-13... Averaged 3.0 points and 2.9 rebounds.
- Scored career-high 10 points and had career-best nine rebounds vs. UK (1/10).
- Played 30 minutes in first collegiate start vs. Nicholls State scored eight points and had two rebounds.
- O Played career-high 36 minutes vs. Ole Miss in fifth career start grabbed eight rebounds.
- Played in 16 games last season as a true freshman and averaged 0.5 points and 0.9 rebounds per game.
- Had first two blocks of his collegiate career at Ole Miss (2/16/12).
- Made first career 3-pointer vs Monmouth (11/25); also added career-high six boards vs. Monmouth.
- ② Powerfully-built power forward who has excellent shooting touch from beyond-the-arc.
- Was the valedictorian of his Waconia High School senior class in 2011.
- German Four-year varsity letterwinner in basketball, two-year captain, and a two-year letterman in football at Waconia
- Averaged 22 points and 12 rebounds in his senior year at Waconia and ended his career with 1,772 points and 985 rebounds.
- Plans on majoring in Economics at Vanderbilt.
- Chose the Commodores over Washington State and Northwestern.

MOATS GAME-BY-GAME (JUNIOR)

| Opponent | M | FG-A | 3P-A | FT-A | Reb | PF | Α | Т | В | S | PTS |
|--------------------------|----|------|------|------|-----|----|---|---|---|---|-----|
| N12 Georgia State | 17 | 2-3 | 0-1 | 0-2 | 3 | 2 | 0 | 1 | 0 | 0 | 4 |
| N15 Lipscomb | 4 | 0-1 | 0-1 | 0-0 | 0 | 1 | 0 | 1 | 0 | 0 | 0 |
| N19 @Butler | 15 | 0-0 | 0-0 | 0-0 | 2 | 4 | 1 | 4 | 0 | 0 | 0 |
| N22 vs. Providence | 6 | 0-1 | 0-1 | 0-0 | 1 | 1 | 0 | 0 | 0 | 0 | 0 |
| N23 vs. Morgan State | 5 | 0-0 | 0-0 | 0-1 | 1 | 0 | 0 | 0 | 0 | 0 | 0 |
| N25 vs. Loyola Marymount | 5 | 0-2 | 0-1 | 0-0 | 2 | 1 | 1 | 0 | 0 | 0 | 0 |
| D2 @Texas | 4 | 0-0 | 0-0 | 0-0 | 1 | 0 | 0 | 0 | 0 | 1 | 0 |
| D5 Marshall | 11 | 1-2 | 0-1 | 0-0 | 0 | 2 | 0 | 0 | 0 | 1 | 2 |
| D17 Austin Peay* | 15 | 0-2 | 0-1 | 0-0 | 4 | 3 | 1 | 0 | 2 | 0 | 0 |

D21 Georgia Tech

D30 St. Louis

Northeastern . 14

.17 @Alabama

J11 Kentucky

J16 Missouri

J18 @LSU

J22 Ole Miss J25 @Texas A&M

@Georgia

Mississippi State

F5 Tennessee

F8 Arkansas

F12 @South Carolina

F15 Texas A&M

F19 @Missouri F22 @Auburn

Florida F25

@Tennessee M1

M6 LSU

@0le Miss

Moats' Overall Statistics at Vanderbilt

| <u>Year</u> | GP | GS | Min | Avg | FG | FGA | Pct | 3FG 3I | FGA | Pct | FT | FTA | Pct | Off | Def | Tot | Avg | PF | F0 | Ast | T0 | Blk | Stl | Pts | Avg |
|--------------------|----------|----------|-------|----------------|----------------------|-----------------|------|-------------------------|--------------|------|-------------|--------------|------|-----------------|----------|-----------------|----------------|----------------|---------------|----------------|----------------|--------------|-------------------|---------------------|----------------|
| 2011-12 | 16 | 0 | 65 | 4.1 | 3 | 13 | .231 | 2 | 11 | .182 | 0 | 1 | .000 | 3 | 12 | 15 | 0.9 | 8 | 0 | 5 | 6 | 3 | 1 | 8 | 0.5 |
| 2012-13 | 31 | 9 | 514 | 16.6 | 35 | 89 | .393 | 11 | 38 | .289 | 13 | 30 | .433 | 38 | 52 | 90 | 2.9 | 67 | 2 | 23 | 21 | 2 | 10 | 94 | 3.0 |
| 2013-14 | 9 | 1 | 82 | 9.1 | 3 | 11 | .273 | 0 | 6 | .000 | 0 | 3 | .000 | 4 | 10 | 14 | 1.6 | 14 | 0 | 3 | 6 | 2 | 2 | 6 | 0.7 |
| TOTAL | 56 | 10 | 661 | 11.8 | 41 | 113 | .363 | 13 | 55 | .236 | 13 | 34 | .382 | 45 | 74 | 119 | 2.1 | 89 | 2 | 31 | 33 | 7 | 13 | 108 | 1.9 |
| Moats' | SEC S | Stati | stics | at Va | nde | rbilt | | | | | | | | | | | | | | | | | | | |
| Year | GP | GS | | - | | | | | | | | | | | | | | | | | | | | | |
| | <u> </u> | <u> </u> | Min | Avg | FG | FGA | Pct | 3FG 3I | FGA | Pct | FT | FTA | Pct | Off | Def | Tot | Avg | PF | F0 | Ast | T0 | Blk | Stl | Pts | Avg |
| 2011-12 | 7 | 0 | 16 | Avg 2.3 | FG 0 | FGA 2 | .000 | 3FG 3I | FGA 2 | .000 | FT 0 | FTA 0 | .000 | Off 0 | Def 4 | Tot 4 | Avg 0.6 | PF 1 | FO | Ast 0 | T0 | Blk 3 | <u>Stl</u> | <u>Pts</u> 0 | Avg 0.0 |
| 2011-12 2012-13 | 7 16 | 0 5 | | 2.3 15.1 | FG 0 18 | FGA 2 37 | | 3FG 3I 0 4 | 2 13 | | | | | | | Tot 4 44 | | PF 1 29 | FO 0 0 | Ast 0 8 | T0 1 10 | 3 1 | Stl 0 4 | Pts 0 43 | |







ROD ODOM



Senior, Forward 6'9" 212 lbs. Central Islip, N.Y. Middlesex School (Mass.)

SEASON HIGHS

Points: 20, vs. Lipscomb (11/15/13)
FG Made: 8, vs. Lipscomb (11/15/13)
FG Atts: 13, vs. Lipscomb (11/15/13)
3FG Made: 5, 2x, last vs. Providence (11/22/13)
3FG Made: 5, 2x, last vs. Austin Peay (12/17/13)
FT Made: 4, 2x, last vs. LMU (11/25/13)
FT Atts: 4, 4x last vs. Marshall (12/5/13)
Rebounds: 9, vs. Austin Peay (12/17/13)
Assists: 3, vs. Georgia State (11/12/13)
Turnovers: 3, at Texas (12/2/13)
Blocks: 1, 3x, last vs. Marshall (12/5/13)
Steals: 1, vs. Providence (11/22/13)
Minutes: 39, 2x, last vs. Austin Peay (12/17/13)

CAREER HIGHS

Points: 20, 3x, last vs. Lipscomb (11/15/13) FG Made: 8, vs. Lipscomb (11/15/13) FG Atts: 16, vs. Kentucky (1/10/13)

3FG Made: 5, 3x, last vs. Providence (11/22/13) **3FG Atts:** 9, 3x, last vs. Arkansas (3/14/13)

FT Made: 7, at LSU (2/6/13)
FT Atts: 11, vs. Arkansas (3/14/13)
Rebounds: 9, vs. Austin Peay (12/17/13)
Assists: 4, vs. Texas A&M (2/16/13)
Turnovers: 5 vs. Belmont (12/4/10)
Blocks: 4, vs. Arkansas (3/14/13)
Steals: 4, at Missouri (12/8/10)

Minutes: 39, 2x, last vs. Austin Peay (12/17/13)

MISCELLANEOUS

| | 2013-14 | Career | |
|----------------------|---------|--------|--|
| Double-Digit Scoring | 7 | 26 | |
| 3+ 3-Pt FG's | 4 | 15 | |
| 20-point scoring | 1 | 3 | |

ODOM NOTEBOOK

- Played in all 112 games in his Commodores career, tied a team-high with 19 points vs. Ga State in season 2013-14 season opener.
- Grabbed career high nine rebounds vs. Austin Peay.
- Scored 20 points vs. Lipscomb, which tied a career-high.
- Second in the SEC in 3-point percentage (.429) and third in three's made (2.7/game).
- Started in 32 of 33 games in 2012-13, leading returning scorer with 10.4 ppg.
- Scored in double figures in 14 games in 2012-13, including career-high 20-point performance at LSU (2/6) and vs. Arkansas in the SEC Tournament (3/14).
- Scored 19 points vs. Texas A&M (2/16) tied career highs in field goals made (6), threes made (4), threes at tempted (9), and rebounds (7). Set new career high in assists with four.
- Averaged 2.4 points and 2.0 rebounds per game in 2011-12.
- Recorded a career-high of eight rebounds vs. Oregon in 2011 (11/11/11). His previous best was seven vs. Kentucky on February 12, 2011.
- Scored five points and had six rebounds in 27 minutes against Harvard in NCAA Tournament (3/15/12).
- Scored in double-figures vs. Bucknell with 10 points (11/15/11)
- Made first start of his career vs. Monmouth (11/25/11).
- O Power forward who played in all 34 games as a true freshman... Started eight games.
- Averaged 3.9 points and 2.6 rebounds per game as a freshman.
- 🗴 Scored in double-figures in five games in 2010-11, and tallied a career-high 12 points against Arkansas (1/29/11).
- Scored 10 points and had five rebounds off of the bench vs. Florida (3/5/11).
- Scored five points in collegiate debut vs. Presbyterian in 2010; made his first three-point basket on Brad Tinsley's 10th assist, which capped off the school's first ever triple-double.
- Chose the Commodores over Harvard, West Virginia, Arizona, UConn, Louisville, Boston College, Michigan, and Oklahoma State.

ODOM GAME-BY-GAME (SENIOR)

| Opponent | М | FG-À | 3P-A | FT-A | Reb | PF | Α | Т | В | S | PTS |
|---------------------------|----|------|------|------|-----|----|---|---|---|---|-----|
| N12 Georgia State* | 34 | 5-9 | 5-7 | 4-4 | 5 | 3 | 3 | 1 | 0 | 0 | 19 |
| N15 Lipscomb* | 35 | 8-13 | 4-7 | 0-2 | 4 | 3 | 1 | 0 | 1 | 0 | 20 |
| N19 @Butler* | 38 | 3-8 | 3-7 | 0-0 | 6 | 4 | 1 | 2 | 0 | 0 | 9 |
| N22 vs. Providence* | 39 | 5-12 | 5-7 | 2-4 | 5 | 0 | 0 | 1 | 0 | 1 | 17 |
| N23 vs. Morgan State* | 32 | 4-11 | 2-8 | 1-2 | 1 | 2 | 2 | 0 | 0 | 0 | 11 |
| N25 vs. Loyola Marymount* | 36 | 1-7 | 0-1 | 4-4 | 8 | 3 | 2 | 1 | 1 | 0 | 6 |
| D2 @Texas* | 31 | 4-10 | 2-6 | 1-2 | 6 | 3 | 0 | 3 | 0 | 0 | 11 |
| D5 Marshall* | 35 | 3-8 | 2-5 | 3-4 | 6 | 2 | 0 | 2 | 1 | 0 | 11 |
| D17 Austin Peay* | 39 | 4-12 | 1-8 | 2-2 | 9 | 1 | 2 | 1 | 0 | 0 | 11 |

D21 Georgia Tech

D30 St. Louis

J4 Northeastern

J7 @Alabama

J11 Kentucky

J16 Missouri

J18 @LSU

J22 Ole Miss

J25 @Texas A&M J29 @Georgia

F1 Mississippi State

r Tonnassa

F5 Tennessee

F8 Arkansas

F12 @South Carolina

F15 Texas A&M

F19 @Missouri

F22 @Auburn

F25 Florida

M1 @Tennessee

M6 LSU M8 @Ole Miss

Odom's Overall Statistics at Vanderbilt

| Year | GP | GS | Min | Avg | FG | FGA | Pct | 3FG | 3FGA | Pct | FT | FTA | Pct | Off | Def | Tot | Avg | PF | F0 | Ast | T0 | Blk | Stl | Pts | Avg |
|---------|-----|------|---------|------|------|--------|------|-----|------|------|-----|-----|------|-----|-----|-----|-----|-----|----|-----|-----|-----|-----|-----|------|
| 2010-11 | 34 | 8 | 533 | 15.7 | 47 | 115 | .409 | 28 | 75 | .373 | 10 | 16 | .625 | 35 | 53 | 88 | 2.6 | 71 | 1 | 12 | 38 | 4 | 15 | 132 | 3.9 |
| 2011-12 | 36 | 2 | 517 | 14.4 | 30 | 77 | .390 | 15 | 40 | .375 | 12 | 22 | .545 | 25 | 48 | 73 | 2.0 | 70 | 0 | 19 | 20 | 8 | 7 | 87 | 2.4 |
| 2012-13 | 33 | 32 | 999 | 30.3 | 109 | 299 | .365 | 55 | 156 | .353 | 70 | 109 | .642 | 57 | 92 | 149 | 4.5 | 74 | 2 | 28 | 43 | 26 | 16 | 343 | 10.4 |
| 2013-14 | 9 | 9 | 319 | 35.4 | 37 | 90 | .411 | 24 | 56 | .429 | 17 | 24 | .708 | 15 | 35 | 50 | 5.6 | 21 | 0 | 11 | 11 | 3 | 1 | 115 | 12.8 |
| TOTAL | 112 | 51 | 2368 | 21.1 | 223 | 581 | .384 | 122 | 327 | .373 | 109 | 171 | .637 | 132 | 228 | 360 | 3.2 | 236 | 3 | 70 | 112 | 41 | 39 | 677 | 6.0 |
| Odom's | SEC | Stat | tistics | at V | ande | erbilt | | | | | | | | | | | | | | | | | | | |
| Year | GP | GS | Min | Avg | FG | FGA | Pct. | 3pt | 3ptA | Pct | FT | FTA | Pct | Off | Def | Tot | Avg | PF | F0 | Ast | T0 | Blk | Stl | Pts | Avg |

| Year | GP | GS | Min | Avg | FG | FGA | Pct. | 3pt | 3ptA | Pct | FT | FTA | Pct | Off | Def | Tot | Avg | PF | F0 | Ast | T0 | Blk | Stl | Pts | Avg |
|---------|----|----|------|------|----|-----|------|-----|------|------|----|-----|------|-----|-----|-----|-----|----|----|-----|----|-----|-----|-----|------|
| 2010-11 | 16 | 4 | 268 | 16.8 | 24 | 51 | .471 | 13 | 32 | .406 | 4 | 6 | .667 | 15 | 25 | 40 | 2.5 | 37 | 1 | 6 | 20 | 0 | 6 | 65 | 4.1 |
| 2011-12 | 16 | 0 | 205 | 12.8 | 9 | 25 | .360 | 6 | 15 | .400 | 8 | 13 | .615 | 6 | 21 | 27 | 1.7 | 24 | 0 | 13 | 7 | 3 | 2 | 32 | 2.0 |
| 2012-13 | 18 | 17 | 547 | 30.4 | 59 | 158 | .373 | 31 | 85 | .365 | 43 | 61 | .705 | 33 | 48 | 81 | 4.5 | 36 | 1 | 15 | 21 | 10 | 5 | 192 | 10.7 |
| TOTAL | 50 | 21 | 1020 | 20.4 | 92 | 234 | .393 | 50 | 132 | .379 | 55 | 80 | .688 | 54 | 94 | 148 | 3.0 | 97 | 2 | 34 | 48 | 13 | 13 | 289 | 5.8 |





DAI-JON PARKER

24

Junior, Guard 6'3" 190 lbs. Baton Rouge, La. Milton HS (Ga.)

SEASON HIGHS

Points: 9, vs. Georgia State (11/12/13) **FG Made:** 3, 4x, last vs. Marshall (12/5/13)

FG Atts: 9, at Texas (12/2/13)

3FG Made: 3, vs. Georgia State (11/12/13) **3FG Atts:** 6, vs. Georgia State (11/12/13)

FT Made: N/A

FT Atts: 1, vs. Loyola Marymount (11/25/13) Rebounds: 6, 3x, last vs. Marshall (12/5/13) Assists: 5, 3x, last vs. Marshall (12/5/13) Turnovers: 4, vs. Lipscomb (11/15/13) Blocks: 1, 4x, last vs. Austin Peay (12/17/13) Steals: 1, 5x, last at Texas (12/2/13) Minutes: 37, at Butler (11/19/13)

CAREER HIGHS

Points: 18, vs. South Carolina (3/9/13)
FG Made: 6, vs. Texas A&M (2/16/13)
FG Atts: 10, vs. Bucknell (11/15/11)
3FG Made: 5, vs. Texas A&M (2/16/13)
3FG Atts: 7, 2x, last vs. Texas A&M (2/16/13)
FT Made: 6, at South Carolina (1/19/13)
FT Atts: 7, 2x, last at South Carolina (1/19/13)
FT Atts: 7, 2x, last at South Carolina (1/19/13)
Rebounds: 13, at Mississippi State (2/23/13)
Assists: 6, at Mississippi State (2/23/13)
Turnovers: 5, at South Carolina (1/19/13)
Blocks: 3, vs. William & Mary (1/2/13)
Steals: 3, vs. Georgia (2/27/13)

Minutes: 38, 2x, last vs. Texas A&M (2/16/13)

PARKER NOTEBOOK

- Scored nine points and had five assists in win over Georgia State (11/12).
- Averaged 7.2 points and 4.4 rebounds per game in 2012-13 and made 19 starts.
- Tallied career-high 18 points in season finale win over South Carolina (3/9).
- Scored a then-career high 17 points against Texas A&M (2/16) and made a new career high five threes. Also had two blocks.
- Had 13 rebounds and six assists, both new career highs, against Miss. State (2/23). The 13 rebounds were a season-best for a Commodore in 2012-13.
- Made first collegiate start against Ole Miss (1/15) and had then career bests in points (16), then-best rebounds (6), assists (4), and minutes (38).
- Played in all 36 games as a true freshman, and averaged 1.7 points and 1.0 rebounds per game.
- Tied a career high with two made threes against Auburn (1/7/12).
- Had career high four free throws made and five rebounds vs. Georgia (1/14/12).
- Scored career-high 10 points vs. Monmouth (11/25/11), his first double-digit scoring game.
- Athletic shooting guard whose Milton High School team in Alpharetta, Ga., had three other Division I players in the starting five.
- Standout three-sport athlete in high school.
- Averaged 14 points, six rebounds, five assists, two blocks and two steals in his senior season at Milton.
- His 2010 Milton team captured the Class 5A state championship, and the 2011 team won the regional champion ship.
- Milton teammates Shannon Scott (Ohio State), Julian Royal (George Mason), and Jordan Loyd (Furman) all signed to play Division I basketball.
- Advice to youngsters: "Get the grades, basketball isn't going anywhere."

PARKER GAME-BY-GAME (JUNIOR)

| | | | COLVIC | <u> </u> | | | | | | | |
|--------------------------|----|------|--------|----------|-----|----|---|---|---|---|-----|
| Opponent | M | FG-A | 3P-A | FŤ-A | Reb | PF | Α | Т | В | S | PTS |
| N12 Georgia State* | 29 | 3-7 | 3-6 | 0-0 | 2 | 4 | 5 | 1 | 0 | 1 | 9 |
| N15 Lipscomb* | 26 | 2-3 | 2-3 | 0-0 | 3 | 3 | 1 | 4 | 0 | 0 | 6 |
| N19 @Butler | 37 | 2-2 | 1-1 | 0-0 | 4 | 2 | 3 | 2 | 1 | 1 | 5 |
| N22 vs. Providence* | 31 | 2-3 | 0-1 | 0-0 | 5 | 2 | 1 | 2 | 0 | 1 | 4 |
| N23 vs. Morgan State* | 27 | 1-2 | 0-0 | 0-0 | 6 | 3 | 4 | 2 | 1 | 1 | 2 |
| N25 vs. Loyola Marymount | 28 | 3-7 | 1-3 | 0-1 | 3 | 1 | 1 | 3 | 0 | 0 | 7 |
| D2 @Texas | 26 | 3-9 | 2-5 | 0-0 | 6 | 4 | 5 | 3 | 0 | 1 | 8 |
| D5 Marshall | 25 | 3-8 | 1-3 | 0-0 | 6 | 1 | 5 | 2 | 1 | 0 | 7 |
| D17 Austin Peay* | 30 | 1-5 | 0-2 | 0-0 | 2 | 0 | 3 | 3 | 1 | 0 | 2 |
| | | | | | | | | | | | |

- D21 Georgia Tech
- D30 St. Louis
- J4 Northeastern
- J7 @Alabama
- J11 Kentucky
- J16 Missouri
- J18 @LSU
- J22 Ole Miss
- J25 @Texas A&M
- J29 @Georgia
- F1 Mississippi State
- F5 Tennessee
- F8 Arkansas
- F12 @South Carolina
- F15 Texas A&M
- F19 @Missouri
- F22 @Auburn
- F25 Florida
- M1 @Tennessee
- M6 LSU
- M8 @Ole Miss

| V | CD | CC | B4: | Λ | EC | EC A | Das | 250 2 | DEC A | Das | ET | ETA | Das | Ott | D-4 | T-4 | A | DE | EΩ | A -4 | TΩ | DIL | C4I | Dia | Λ |
|---|-----------|------------------|----------------|---------------|------|----------------------|------|--------------|-------------------|-----------------|-------------|--------------|-----------------|----------------|---------------|---------------|--------------------|--------------|---------------|--------------|-----------|----------------|-----------------|---------------|----------------|
| Year | GP | GS | Min | Avg | Ի | FGA | Pct | 3FG 3 | SFGA | Pct | <u>FT</u> | FTA | Pct | Off | Def | Tot | Avg | PF | F0 | Ast | <u>T0</u> | Blk | Stl | Pts | Avg |
| 2011-12 | 36 | 0 | 398 | 11.1 | 22 | 71 | .310 | 11 | 44 | .250 | 6 | 9 | .667 | 5 | 30 | 35 | 1.0 | 28 | 0 | 25 | 17 | 6 | 9 | 61 | 1.7 |
| 2012-13 | 25 | 19 | 713 | 28.5 | 60 | 145 | .414 | 29 | 73 | .397 | 31 | 50 | .620 | 12 | 99 | 111 | 4.4 | 51 | 0 | 60 | 38 | 7 | 17 | 180 | 7.2 |
| 2013-14 | 9 | 5 | 259 | 28.8 | 20 | 46 | .435 | 10 | 24 | .417 | 0 | 1 | .000 | 4 | 33 | 37 | 4.1 | 20 | 0 | 28 | 22 | 4 | 5 | 50 | 5.6 |
| TOTAL | 70 | 24 | 1370 | 19.6 | 102 | 262 | .389 | 50 | 141 | .355 | 37 | 60 | .617 | 21 | 162 | 183 | 2.6 | 99 | 0 | 113 | 77 | 17 | 31 | 291 | 4.2 |
| | | | | | | | | | | | | | | | | | | | | | | | | | |
| Parker's SEC Statistics at Vanderbilt | | | | | | | | | | | | | | | | | | | | | | | | | |
| Parker's | SEC | Sta | tistics | s at \ | /and | erbilt | | | | | | | | | | | | | | | | | | | |
| | SEC GP | Sta GS | tistics Min | s at \ Avg | | erbilt FGA | | 3FG 3 | BFGA | Pct | FT | FTA | Pct | Off | Def | Tot | Avg | PF | F0 | Ast | TO | Blk | Stl | Pts | Avg |
| Year | | | | | | | | 3FG 3 | BFGA 16 | Pct .375 | FT 4 | FTA 5 | Pct .800 | Off | Def 18 | Tot 19 | Avg 1.2 | PF 16 | FO | Ast 9 | TO | Blk 0 | Stl 2 | Pts 30 | Avg 1.9 |
| Parker's <u>Year</u> 2011-12 2012-13 | GP | | | Avg | FG | FGA | Pct | | | | | | | Off 1 9 | | | Avg 1.2 4.5 | | FO 0 0 | | | Blk 0 4 | Stl 2 10 | | |





JAMES SIAKAM

RS Junior, Forward 6'7" 215 lbs. Douala, Cameroon Brehm Prep (III.)

SEASON HIGHS

Points: 18, vs. Lipscomb (11/15/13) FG Made: 7, vs. Lipscomb (11/15/13) FG Atts: 9, vs. Lipscomb (11/15/13)

3FG Made: N/A

3FG Atts: 1, vs. Lipscomb (11/15/13) FT Made: 9, vs. Marshall (12/5/13) FT Atts: 11, vs. Marshall (12/5/13) Rebounds: 13, vs. Lipscomb (11/15/13) **Assists:** 3, 2x, last at Butler (11/19/13) Turnovers: 4, vs. Providence (11/22/13) **Blocks:** 3, vs. Austin Peay (12/17/13) Steals: 1, 6x, last vs. Austin Peay (12/17/13) Minutes: 31 vs. Lipscomb (11/15/13)

CAREER HIGHS

Points: 18 vs. Lipscomb (11/15/13) FG Made: 7 vs. Lipscomb (11/15/13) FG Atts: 9 vs. Lipscomb (11/15/13)

3FG Made: N/A

3FG Atts: 1, 2x, last vs. Lipscomb (11/15/13)

FT Made: 9, vs. Marshall (12/5/13) FT Atts: 11, vs. Marshall (12/5/13) Rebounds: 13 vs. Lipscomb (11/15/13) Assists: 3, 2x, last at Butler (11/19/13) Turnovers: 4, vs. Providence (11/22/13) Blocks: 3, vs. Austin Peay (12/17/13) Steals: 2, vs. Marist (11/23/12) Minutes: 31 vs. Lipscomb (11/15/13)

SIAKAM NOTEBOOK

- Started eight games this season this season.
- Tied for team lead in scoring with 15 points vs. Marshall...made career high nine free throws.
- Tallied first double-double of his career with 18 points and 11 rebounds vs. Lipscomb.
- O Scored in double figures with 11 points against LMU, all in the second half.
- Played in 26 games in 2012-13 and made the first and only start of his career at Tennessee (1/29); averaged 2.0 points and 1.9 rebounds per contest.
- ② Played 19 minutes at Arkansas (1/12), scored four points and had seven rebounds vs. Razorbacks.
- Played 16 minutes at Missouri (1/26), tallied seven points in 16 minutes.
- O Scored career high eight points and grabbed career high eight rebounds vs. Marist (11/23).
- Was a dominant force around the basket vs. St. Xavier in an exhibition game, posting a 22-point, 17-rebound ef fort - both would have been career highs. He had 11 offensive rebounds, and had a double-double before the first half was complete. Averaged 11 points and 12 rebounds in the two exhibition contests.
- Played in 13 games in 2011-12, and averaged 0.5 points and 0.2 rebounds per game.
- Appeared in first game of his college career against Cleveland St. (11/13/11); scored first point of career against Bucknell (11/15/11).
- Tallied his first collegiate field goal against LSU (2/9/12).
- Redshirted in 2010-11.
- Averaged 18 points, 10 rebounds, and five blocks per game for his Brehm (III.) Prep team.
- O Chose the Commodores over Southern Illinois, Marquette, Illinois, Florida, Virginia, and UCLA.
- Advice to youngsters: "Work hard for whatever you want because nothing is free. Stay humble, and above all, put God first in any of your endeavors."

SIAKAM GAME-BY-GAME (RS-JUNIOR)

| Opponent | M | FG-A | 3P-A | FT-A | Reb | PF | Α | Т | В | S | PTS |
|---------------------------|----|------|------|------|-----|----|---|---|---|---|-----|
| N12 Georgia State* | 19 | 3-4 | 0-0 | 0-2 | 2 | 2 | 1 | 0 | 1 | 1 | 6 |
| N15 Lipscomb* | 31 | 7-9 | 0-1 | 4-5 | 13 | 4 | 3 | 0 | 1 | 0 | 18 |
| N19 @Butler* | 22 | 1-2 | 0-0 | 3-4 | 4 | 5 | 3 | 1 | 2 | 1 | 5 |
| N22 vs. Providence* | 26 | 3-5 | 0-0 | 0-0 | 6 | 1 | 2 | 4 | 0 | 1 | 6 |
| N23 vs. Morgan State* | 4 | 1-2 | 0-0 | 0-0 | 2 | 3 | 0 | 0 | 0 | 0 | 2 |
| N25 vs. Loyola Marymount* | 24 | 4-6 | 0-0 | 3-4 | 3 | 4 | 1 | 0 | 0 | 0 | 11 |
| D2 @Texas* | 22 | 0-2 | 0-0 | 1-2 | 1 | 4 | 1 | 1 | 1 | 1 | 1 |
| D5 Marshall* | 26 | 3-4 | 0-0 | 9-11 | 4 | 4 | 0 | 2 | 2 | 1 | 15 |
| D17 Austin Peay | 24 | 2-4 | 0-0 | 4-7 | 7 | 2 | 1 | 3 | 3 | 1 | 8 |
| | | | | | | | | | | | |

D21 Georgia Tech

D30 St. Louis

Northeastern

J7 @Alabama

J11 Kentucky

J16 Missouri

J18 @LSU

J22 Ole Miss

J25 @Texas A&M

.129 @Georgia

Mississippi State

F5 Tennessee

F8 Arkansas

@South Carolina

F15 Texas A&M

F19 @Missouri

F22 @Auburn

F25 Florida

M1 @Tennessee


Siakam's Overall Statistics at Vanderbilt

| 0.00.00 | | | O | | ••• | | | | | | | | | | | | | | | | | | | | |
|---------|-----|----|-----|------|-----|-----|------|---------|----|------|-----|-----|------|-----|-----|-----|-----|----|----|-----|----|-----|-----|-----|-----|
| Year | GP | GS | Min | Avg | FG | FGA | Pct | 3FG 3FG | GΑ | Pct | FT | FTA | Pct | Off | Def | Tot | Avg | PF | F0 | Ast | T0 | Blk | Stl | Pts | Avg |
| 2011-12 | 13 | 0 | 25 | 1.9 | 2 | 5 | .400 | 0 | 0 | .000 | 2 | 4 | .500 | 1 | 1 | 2 | 0.2 | 3 | 0 | 0 | 1 | 1 | 0 | 6 | 0.5 |
| 2012-13 | 26 | 1 | 229 | 8.8 | 19 | 40 | .475 | 0 | 1 | .000 | 15 | 30 | .500 | 27 | 23 | 50 | 1.9 | 30 | 0 | 7 | 16 | 7 | 7 | 53 | 2.0 |
| 2013-14 | 9 | 8 | 198 | 22.0 | 24 | 38 | .632 | 0 | 1 | .000 | 24 | 35 | .686 | 16 | 26 | 42 | 4.7 | 29 | 1 | 12 | 12 | 10 | 6 | 72 | 8.0 |
| TOTAL | /10 | a | /52 | 9./ | 45 | 83 | 5/12 | n | 2 | nnn | //1 | 60 | E0/I | 44 | EO | 0/1 | 2.0 | 62 | 1 | 10 | 20 | 10 | 12 | 121 | 27 |

Siakam's SEC Statistics at Vanderbilt

| Year | GP | GS | Min | Avg | FG | FGA | Pct | 3FG 3FG | ìΑ | Pct | FT | FTA | Pct | Off | Def | Tot | Avg | PF | F0 | Ast | T0 | Blk | Stl | Pts | Avg |
|---------|----|----|-----|-----|----|-----|-------|---------|----|------|----|-----|------|-----|-----|-----|-----|----|----|-----|----|-----|-----|-----|-----|
| 2011-12 | 6 | 0 | 9 | 1.5 | 2 | 2 | 1.000 | 0 | 0 | .000 | 0 | 0 | .000 | 1 | 1 | 2 | 0.3 | 3 | 0 | 0 | 0 | 0 | 0 | 4 | 0.7 |
| 2012-13 | 11 | 1 | 92 | 8.4 | 12 | 26 | .462 | 0 | 1 | .000 | 7 | 16 | .438 | 13 | 12 | 25 | 2.3 | 11 | 0 | 3 | 6 | 3 | 3 | 31 | 2.8 |
| TOTAL | 17 | 1 | 101 | 5.9 | 14 | 28 | .500 | 0 | 1 | .000 | 7 | 16 | .438 | 14 | 13 | 27 | 1.6 | 14 | 0 | 3 | 6 | 3 | 3 | 35 | 2.1 |





NATHAN WATKINS

Sophomore, Guard 6'5" 195 lbs. Brentwood, Tenn. Ensworth School

SEASON HIGHS

Points: FG Made: FG Atts:

3FG Made:

3FG Atts: FT Made:

FT Atts: Rebounds:

Assists:

Turnovers:

Blocks: Steals:

Minutes:

CAREER HIGHS

Points: FG Made:

FG Atts: 1, at Mississippi State (2/23/13)

3FG Made:

3FG Atts: 1, at Mississippi State (2/23/13)

FT Made: FT Atts:

Rebounds: 1, vs. Alabama A&M (12/15/12)

Assists:

Turnovers: 2, vs. Alabama A&M (12/15/12)

Blocks:

Steals: 1, at Mississippi State (2/23/13) Minutes: 2, at Mississippi State (2/23/13)

MISCELLANEOUS

WATKINS NOTEBOOK

- Walk-on guard from Brentwood, Tenn., who played at Ensworth School in Nashville.
- Averaged 13 points and five rebounds in his senior season at Ensworth, where he was team captain.
- O In his junior and senior years, he was a part of two state and regional championship teams, and his Ensworth squad claimed the 2012 Naples Daily News Tournament Championship.
- ♦ Individually, he was named to the TSSAA State All-Tournament team and the Tennessee Prep Hoops All-Region team in his senior season, while also being named a finalist for the Moss-Oliver Award, an award the Nashville City Civitan Club presents annually to a girl and boy basketball player from a Nashville high school who excels in athletics, academics, school activities and community involvement.
- O Undecided on major at Vanderbilt.
- O Nickname is Swatkins.
- Advice to youngsters: "Never be satisfied with where you're at."

WATKINS GAME-BY-GAME (SOPHOMORE)

| | | <u> </u> | | | | | | | | | |
|--------------------------|-------|----------|------|------|-----|----|---|---|---|---|-----|
| Opponent | M | FG-A | 3P-A | FT-A | Reb | PF | Α | Т | В | S | PTS |
| N12 Georgia State | -DNP- | | | | | | | | | | |
| N15 Lipscomb | -DNP- | | | | | | | | | | |
| N19 @Butler | -DNP- | | | | | | | | | | |
| N22 vs. Providence | -DNP- | | | | | | | | | | |
| N23 vs. Morgan State | -DNP- | | | | | | | | | | |
| N25 vs. Loyola Marymount | 0+ | 0-0 | 0-0 | 0-0 | 0 | 0 | 0 | 0 | 0 | 0 | 0 |
| D2 @Texas | -DNP- | | | | | | | | | | |
| D5 Marshall | -DNP- | | | | | | | | | | |
| D17 Austin Peay | -DNP- | | | | | | | | | | |
| D21 Georgia Tech | | | | | | | | | | | |

D30 St. Louis

Northeastern

@Alabama

J11 Kentucky

J16 Missouri

J18 @LSU

J22 Ole Miss

J25 @Texas A&M

@Georgia

Mississippi State F1

F5 Tennessee

F8 Arkansas

F12 @South Carolina

F15 Texas A&M

@Missouri F19

@Auburn F22

F25 Florida

M1 @Tennessee

M6 LSU

M8 @0le Miss

| \\/a+ldina' | $\bigcap_{i \in \mathcal{I}} (a_i c_i)$ | Ctatiatian at | \/andarhil+ |
|-------------|---|---------------|-------------|
| Watkins' | Overali | Statistics at | vanuerbiit |

| Year | GP | GS | Min | Avg | FG | FGA | Pct | 3FG | 3FGA | Pct | FT | FTA | Pct | Off | Def | Tot | Avg | PF | F0 | Ast | T0 | Blk | Stl | Pts | Avg |
|----------|-----|-----|---------|--------|------|--------|------|-----|------|------|----|-----|------|-----|-----|-----|-----|----|----|-----|----|-----|-----|-----|-----|
| 2012-13 | 5 | 0 | 5 | 1.0 | 0 | 1 | .000 | 0 | 1 | .000 | 0 | 0 | .000 | 0 | 1 | 1 | 0.2 | 0 | 0 | 0 | 2 | 0 | 1 | 0 | 0.0 |
| 2013-14 | 1 | 0 | 0 | 0.0 | 0 | 0 | .000 | 0 | 0 | .000 | 0 | 0 | .000 | 0 | 0 | 0 | 0.0 | 0 | 0 | 0 | 0 | 0 | 0 | 0 | 0.0 |
| TOTAL | 6 | 0 | 5 | 8.0 | 0 | 1 | .000 | 0 | 1 | .000 | 0 | 0 | .000 | 0 | 1 | 1 | 0.2 | 0 | 0 | 0 | 2 | 0 | 1 | 0 | 0.0 |
| Watkins' | SEC | Sta | itistic | s at \ | Vanc | derbil | t | | | | | | | | | | | | | | | | | | |
| Year | GP | GS | Min | Avg | FG | FGA | Pct | 3FG | 3FGA | Pct | FT | FTA | Pct | Off | Def | Tot | Avg | PF | F0 | Ast | T0 | Blk | Stl | Pts | Avg |
| 2012-13 | 2 | 0 | 2 | 1.0 | 0 | 1 | .000 | 0 | 1 | .000 | 0 | 0 | .000 | 0 | 0 | 0 | 0.0 | 0 | 0 | 0 | 0 | 0 | 1 | 0 | 0.0 |
| TOTAL | 2 | 0 | 2 | 1.0 | 0 | 1 | .000 | 0 | 1 | .000 | 0 | 0 | .000 | 0 | 0 | 0 | 0.0 | 0 | 0 | 0 | 0 | 0 | 1 | 0 | 0.0 |



2013-14 Vanderbilt Basketball Vanderbilt Combined Team Statistics (as of Dec 18, 2013) All games



| RECORD: | OVERALL | HOME | AWAY | NEUTRAL |
|----------------|---------|------|------|---------|
| ALL GAMES | 6-3 | 4-0 | 0-2 | 2-1 |
| CONFERENCE | 0-0 | 0-0 | 0-0 | 0-0 |
| NON-CONFERENCE | 6-3 | 4-0 | 0-2 | 2-1 |

| | | | | | Total | | 3-Poi | nt | F-Thro | W | | Rebou | ınds | | | | | | | | | |
|----|-----------------|-------|------|------|---------|------|---------|------|---------|------|-----|-------|------|------|-----|----|-----|-----|-----|-----|-----|------|
| ## | Player | gp-gs | min | avg | fg-fga | fg% | 3fg-fga | 3fg% | ft-fta | ft% | off | def | tot | avg | pf | dq | a | to | blk | stl | pts | avg |
| 01 | MCCLELLAN, Eric | 9-9 | 291 | 32.3 | 47-110 | .427 | 4-28 | .143 | 43-69 | .623 | 6 | 39 | 45 | 5.0 | 25 | 1 | 31 | 35 | 2 | 9 | 141 | 15.7 |
| 00 | ODOM, Rod | 9-9 | 319 | 35.4 | 37-90 | .411 | 24-56 | .429 | 17-24 | .708 | 15 | 35 | 50 | 5.6 | 21 | 0 | 11 | 11 | 3 | 1 | 115 | 12.8 |
| 11 | FULLER, Kyle | 9-4 | 238 | 26.4 | 23-61 | .377 | 6-19 | .316 | 36-46 | .783 | 1 | 31 | 32 | 3.6 | 15 | 0 | 29 | 22 | 0 | 7 | 88 | 9.8 |
| 30 | JONES, Damian | 9-6 | 180 | 20.0 | 33-51 | .647 | 0-0 | .000 | 20-45 | .444 | 10 | 32 | 42 | 4.7 | 27 | 1 | 0 | 13 | 7 | 1 | 86 | 9.6 |
| 35 | SIAKAM, James | 9-8 | 198 | 22.0 | 24-38 | .632 | 0-1 | .000 | 24-35 | .686 | 16 | 26 | 42 | 4.7 | 29 | 1 | 12 | 12 | 10 | 6 | 72 | 8.0 |
| 40 | HENDERSON, Josh | 8-3 | 152 | 19.0 | 21-43 | .488 | 0-0 | .000 | 11-17 | .647 | 14 | 20 | 34 | 4.3 | 16 | 0 | 3 | 6 | 3 | 5 | 53 | 6.6 |
| 24 | PARKER, Dai-Jon | 9-5 | 259 | 28.8 | 20-46 | .435 | 10-24 | .417 | 0-1 | .000 | 4 | 33 | 37 | 4.1 | 20 | 0 | 28 | 22 | 4 | 5 | 50 | 5.6 |
| 03 | KORNET, Luke | 8-0 | 95 | 11.9 | 15-34 | .441 | 5-18 | .278 | 0-1 | .000 | 6 | 12 | 18 | 2.3 | 6 | 0 | 3 | 6 | 5 | 2 | 35 | 4.4 |
| 34 | MOATS, Shelby | 9-1 | 82 | 9.1 | 3-11 | .273 | 0-6 | .000 | 0-3 | .000 | 4 | 10 | 14 | 1.6 | 14 | 0 | 3 | 6 | 2 | 2 | 6 | 0.7 |
| 14 | JOSEPHS, Carter | 3-0 | 11 | 3.7 | 0-0 | .000 | 0-0 | .000 | 0-0 | .000 | 0 | 0 | 0 | 0.0 | 1 | 0 | 0 | 0 | 0 | 0 | 0 | 0.0 |
| 10 | WATKINS, Nathan | 1-0 | 0 | 0.0 | 0-0 | .000 | 0-0 | .000 | 0-0 | .000 | 0 | 0 | 0 | 0.0 | 0 | 0 | 0 | 0 | 0 | 0 | 0 | 0.0 |
| | Team | | | | | | | | | | 17 | 12 | 29 | | | | | 2 | | | | |
| | Total | 9 | 1825 | | 223-484 | .461 | 49-152 | .322 | 151-241 | .627 | 93 | 250 | 343 | 38.1 | 174 | 3 | 120 | 135 | 36 | 38 | 646 | 71.8 |
| | Opponents | 9 | 1825 | | 227-548 | .414 | 52-172 | .302 | 122-197 | .619 | 105 | 211 | 316 | 35.1 | 188 | - | 101 | 100 | 36 | 62 | 628 | 69.8 |

| TEAM STATISTICS | VU | OPP |
|------------------------|---------|---------|
| SCORING | 646 | 628 |
| Points per game | 71.8 | 69.8 |
| Scoring margin | +2.0 | - |
| FIELD GOALS-ATT | 223-484 | 227-548 |
| Field goal pct | .461 | .414 |
| 3 POINT FG-ATT | 49-152 | 52-172 |
| 3-point FG pct | .322 | .302 |
| 3-pt FG made per game | 5.4 | 5.8 |
| FREE THROWS-ATT | 151-241 | 122-197 |
| Free throw pct | .627 | .619 |
| F-Throws made per game | 16.8 | 13.6 |
| REBOUNDS | 343 | 316 |
| Rebounds per game | 38.1 | 35.1 |
| Rebounding margin | +3.0 | - |
| ASSISTS | 120 | 101 |
| Assists per game | 13.3 | 11.2 |
| TURNOVERS | 135 | 100 |
| Turnovers per game | 15.0 | 11.1 |
| Turnover margin | -3.9 | - |
| Assist/turnover ratio | 0.9 | 1.0 |
| STEALS | 38 | 62 |
| Steals per game | 4.2 | 6.9 |
| BLOCKS | 36 | 36 |
| Blocks per game | 4.0 | 4.0 |
| ATTENDANCE | 33319 | 18868 |
| Home games-Avg/Game | 4-8330 | 2-7024 |
| Neutral site-Avg/Game | - | 3-1607 |

| Score by Periods | 1st | 2nd | OT | Totals |
|------------------|-----|-----|----|--------|
| Vanderbilt | 280 | 359 | 7 | 646 |
| Opponents | 260 | 353 | 15 | 628 |

| _ | Date | Opponent | | Score | Att. |
|---|----------|-----------------|-----|-------|------|
| | 11/12/13 | GEORGIA STATE | W | 86-80 | 8241 |
| | 11/15/13 | LIPSCOMB | W | 80-69 | 8416 |
| | 11/19/13 | at BUTLER | Lot | 77-85 | 6617 |
| | 11/22/13 | vs Providence | L | 60-67 | 2275 |
| | 11/23/13 | vs Morgan State | W | 75-66 | 1323 |
| | 11/25/13 | vs LMU | W | 77-68 | 1222 |
| # | 12/02/13 | at Texas | L | 64-70 | 7431 |
| | 12/05/13 | MARSHALL | W | 69-67 | 8240 |
| | 12/17/13 | AUSTIN PEAY | W | 58-56 | 8422 |

^{* -} Conference game

2013-14 Vanderbilt Basketball Vanderbilt Team Game-by-Game (as of Dec 18, 2013) All games



TEAM STATISTICS

| | | | | Total | | 3-Point | ers | Free thr | ows | | Rebou | ınds | | | | | | | | |
|-----------------|----------|-------|-----|---------|------|---------|------|----------|------|-----|-------|------|------|-----|-----|-----|-----|-----|-----|------|
| Opponent | Date | Score | | fg-fga | pct | 3fg-fga | pct | ft-fta | pct | off | def | tot | avg | pf | a | t/o | blk | stl | pts | avg |
| GEORGIA STATE | 11/12/13 | 86-80 | W | 30-54 | .556 | 10-21 | .476 | 16-27 | .593 | 7 | 23 | 30 | 30.0 | 20 | 20 | 9 | 3 | 4 | 86 | 86.0 |
| LIPSCOMB | 11/15/13 | 80-69 | W | 25-47 | .532 | 8-18 | .444 | 22-37 | .595 | 8 | 34 | 42 | 36.0 | 19 | 14 | 11 | 3 | 1 | 80 | 83.0 |
| at BUTLER | 11/19/13 | 77-85 | Lot | 26-54 | .481 | 5-16 | .313 | 20-30 | .667 | 10 | 28 | 38 | 36.7 | 31 | 12 | 19 | 6 | 3 | 77 | 81.0 |
| vs Providence | 11/22/13 | 60-67 | L | 25-55 | .455 | 5-14 | .357 | 5-12 | .417 | 8 | 27 | 35 | 36.2 | 16 | 11 | 17 | 3 | 5 | 60 | 75.8 |
| vs Morgan State | 11/23/13 | 75-66 | W | 28-62 | .452 | 4-15 | .267 | 15-32 | .469 | 16 | 27 | 43 | 37.6 | 16 | 18 | 14 | 2 | 6 | 75 | 75.6 |
| vs LMU | 11/25/13 | 77-68 | W | 25-52 | .481 | 3-10 | .300 | 24-32 | .750 | 11 | 27 | 38 | 37.7 | 19 | 13 | 13 | 1 | 3 | 77 | 75.8 |
| at Texas | 12/02/13 | 64-70 | L | 22-58 | .379 | 5-21 | .238 | 15-21 | .714 | 10 | 25 | 35 | 37.3 | 21 | 13 | 15 | 3 | 8 | 64 | 74.1 |
| MARSHALL | 12/05/13 | 69-67 | W | 23-51 | .451 | 5-17 | .294 | 18-26 | .692 | 11 | 28 | 39 | 37.5 | 18 | 10 | 18 | 6 | 3 | 69 | 73.5 |
| AUSTIN PEAY | 12/17/13 | 58-56 | W | 19-51 | .373 | 4-20 | .200 | 16-24 | .667 | 12 | 31 | 43 | 38.1 | 14 | 9 | 19 | 9 | 5 | 58 | 71.8 |
| Vanderbilt | | 646 | | 223-484 | .461 | 49-152 | .322 | 151-241 | .627 | 93 | 250 | 343 | 38.1 | 174 | 120 | 135 | 36 | 38 | 646 | 71.8 |
| Opponents | | 628 | | 227-548 | .414 | 52-172 | .302 | 122-197 | .619 | 105 | 211 | 316 | 35.1 | 188 | 101 | 100 | 36 | 62 | 628 | 69.8 |

Games played: 9 Points/game: 71.8 FG Pct: 46.1 3FG Pct: 32.2 FT Pct: 62.7 Rebounds/game: 38.1 Assists/game: 13.3 Turnovers/game: 15.0 Assist/turnover ratio: 0.9 Steals/game: 4.2 Blocks/game: 4.0

2013-14 Vanderbilt Basketball Vanderbilt Opponent Game-by-Game (as of Dec 18, 2013) All games



OPPONENT STATISTICS

| | | | | Total | | 3-Poin | ters | Free thr | ows | | Rebou | ınds | | | | | | | | |
|-----------------|----------|-------|-----|---------|------|---------|------|----------|------|-----|-------|------|------|-----|-----|-----|-----|-----|-----|------|
| Opponent | Date | Score | | fg-fga | pct | 3fg-fga | pct | ft-fta | pct | off | def | tot | avg | pf | a | t/o | blk | stl | pts | avg |
| GEORGIA STATE | 11/12/13 | 86-80 | W | 28-61 | .459 | 6-22 | .273 | 18-25 | .720 | 12 | 22 | 34 | 34.0 | 19 | 12 | 7 | 5 | 4 | 80 | 80.0 |
| LIPSCOMB | 11/15/13 | 80-69 | W | 24-60 | .400 | 10-28 | .357 | 11-19 | .579 | 6 | 20 | 26 | 30.0 | 29 | 13 | 7 | 0 | 2 | 69 | 74.5 |
| at BUTLER | 11/19/13 | 77-85 | Lot | 30-64 | .469 | 7-19 | .368 | 18-31 | .581 | 13 | 23 | 36 | 32.0 | 23 | 12 | 10 | 6 | 6 | 85 | 78.0 |
| vs Providence | 11/22/13 | 60-67 | L | 25-61 | .410 | 5-21 | .238 | 12-17 | .706 | 11 | 23 | 34 | 32.5 | 14 | 13 | 10 | 5 | 6 | 67 | 75.2 |
| vs Morgan State | 11/23/13 | 75-66 | W | 23-57 | .404 | 7-22 | .318 | 13-22 | .591 | 11 | 30 | 41 | 34.2 | 24 | 12 | 16 | 5 | 10 | 66 | 73.4 |
| vs LMU | 11/25/13 | 77-68 | W | 25-62 | .403 | 4-18 | .222 | 14-21 | .667 | 11 | 21 | 32 | 33.8 | 23 | 7 | 10 | 2 | 7 | 68 | 72.5 |
| at Texas | 12/02/13 | 64-70 | L | 25-56 | .446 | 5-13 | .385 | 15-29 | .517 | 13 | 28 | 41 | 34.9 | 18 | 15 | 14 | 6 | 7 | 70 | 72.1 |
| MARSHALL | 12/05/13 | 69-67 | W | 24-60 | .400 | 5-16 | .313 | 14-23 | .609 | 13 | 21 | 34 | 34.8 | 19 | 9 | 12 | 4 | 11 | 67 | 71.5 |
| AUSTIN PEAY | 12/17/13 | 58-56 | W | 23-67 | .343 | 3-13 | .231 | 7-10 | .700 | 15 | 23 | 38 | 35.1 | 19 | 8 | 14 | 3 | 9 | 56 | 69.8 |
| Opponents | | 628 | | 227-548 | .414 | 52-172 | .302 | 122-197 | .619 | 105 | 211 | 316 | 35.1 | 188 | 101 | 100 | 36 | 62 | 628 | 69.8 |
| Vanderbilt | | 646 | | 223-484 | .461 | 49-152 | .322 | 151-241 | .627 | 93 | 250 | 343 | 38.1 | 174 | 120 | 135 | 36 | 38 | 646 | 71.8 |

Games played: 9 Points/game: 69.8 FG Pct: 41.4 3FG Pct: 30.2 FT Pct: 61.9 Rebounds/game: 35.1 Assists/game: 11.2 Turnovers/game: 11.1 Assist/turnover ratio: 1.0 Steals/game: 6.9 Blocks/game: 4.0

2013-14 Vanderbilt Basketball Vanderbilt Points-Rebounds-Assists (as of Dec 18, 2013) All games



| | | | 00 | 01 | 03 | 10 | 11 | 14 | 24 |
|-----------------|----------|---------|----------|------------|------------|------------|------------|------------|------------|
| Opponent | Date | Score | ODOM,ROD | MCCLELLAN, | KORNET,LUK | WATKINS,NA | FULLER,KYL | JOSEPHS,CA | PARKER,DAI |
| GEORGIA STATE | 11/12/13 | 86-80 \ | v 19-5-3 | 18-5-3 | DNP | DNP | 5-3-7 | DNP | 9-2-5 |
| LIPSCOMB | 11/15/13 | 80-69 N | v 20-4-1 | 13-6-2 | 2-3-0 | DNP | 16-4-6 | DNP | 6-3-1 |
| at BUTLER | 11/19/13 | 77-85 | L 9-6-1 | 29-6-3 | 5-0-0 | DNP | 8-5-1 | DNP | 5-4-3 |
| vs Providence | 11/22/13 | 60-67 | L 17-5-0 | 13-3-6 | 0-2-0 | DNP | 6-3-1 | DNP | 4-5-1 |
| vs Morgan State | 11/23/13 | 75-66 N | v 11-1-2 | 12-5-5 | 11-6-2 | DNP | 16-6-5 | 0-0-0 | 2-6-4 |
| vs LMU | 11/25/13 | 77-68 \ | v 6-8-2 | 16-3-4 | 2-0-0 | 0-0-0 | 20-5-4 | 0-0-0 | 7-3-1 |
| at Texas | 12/02/13 | 64-70 | L 11-6-0 | 22-2-2 | 4-4-1 | DNP | 2-3-4 | DNP | 8-6-5 |
| MARSHALL | 12/05/13 | 69-67 \ | v 11-6-0 | 9-7-4 | 5-1-0 | DNP | 5-1-1 | 0-0-0 | 7-6-5 |
| AUSTIN PEAY | 12/17/13 | 58-56 \ | v 11-9-2 | 9-8-2 | 6-2-0 | DNP | 10-2-0 | DNP | 2-2-3 |

| | | | | 30 | 34 | 35 | 40 |
|-----------------|----------|-------|---|------------|------------|------------|------------|
| Opponent | Date | Score | | JONES,DAMI | MOATS,SHEL | SIAKAM,JAM | HENDERSON, |
| GEORGIA STATE | 11/12/13 | 86-80 | W | 19-7-0 | 4-3-0 | 6-2-1 | 6-1-1 |
| LIPSCOMB | 11/15/13 | 80-69 | W | 4-2-0 | 0-0-0 | 18-13-3 | 1-4-1 |
| at BUTLER | 11/19/13 | 77-85 | L | 12-3-0 | 0-2-1 | 5-4-3 | 4-6-0 |
| vs Providence | 11/22/13 | 60-67 | L | 3-1-0 | 0-1-0 | 6-6-2 | 11-7-1 |
| vs Morgan State | 11/23/13 | 75-66 | W | 13-5-0 | 0-1-0 | 2-2-0 | 8-5-0 |
| vs LMU | 11/25/13 | 77-68 | W | 4-5-0 | 0-2-1 | 11-3-1 | 11-6-0 |
| at Texas | 12/02/13 | 64-70 | L | 4-6-0 | 0-1-0 | 1-1-1 | 12-3-0 |
| MARSHALL | 12/05/13 | 69-67 | W | 15-6-0 | 2-0-0 | 15-4-0 | 0-2-0 |
| AUSTIN PEAY | 12/17/13 | 58-56 | W | 12-7-0 | 0-4-1 | 8-7-1 | DNP |

2013-14 Vanderbilt Basketball Vanderbilt Game-by-Game Highs (as of Dec 18, 2013) All games



| Opponent | Date | Score | Points | Rebounds | Assists | Steals | Blocked shots |
|-----------------|----------|-------|-----------------------------------|---|---|---|---|
| GEORGIA STATE | 11/12/13 | 86-80 | 19-JONES, Damian ODOM, Rod | 7-JONES, Damian | 7-FULLER, Kyle | 2-FULLER, Kyle | 2-JONES, Damian |
| LIPSCOMB | 11/15/13 | 80-69 | 20-ODOM, Rod | 13-SIAKAM, James | 6-FULLER, Kyle | 1-MCCLELLAN, Eric | 1-SIAKAM, James JONES, Damian ODOM, Rod |
| at BUTLER | 11/19/13 | 77-85 | 29-MCCLELLAN, Eric | 6-MCCLELLAN, Eric HENDERSON, Josh ODOM, Rod | 3-PARKER, Dai-Jon SIAKAM, James MCCLELLAN, Eric | 1-MCCLELLAN, Eric PARKER, Dai-Jon SIAKAM, James | 2-SIAKAM, James |
| vs Providence | 11/22/13 | 60-67 | 17-ODOM, Rod | 7-HENDERSON, Jos | 6-MCCLELLAN, Eric | 2-MCCLELLAN, Eric | 2-HENDERSON, Jos |
| vs Morgan State | 11/23/13 | 75-66 | 16-FULLER, Kyle | 6-FULLER, Kyle PARKER, Dai-Jon KORNET, Luke | 5-FULLER, Kyle MCCLELLAN, Eric | 2-HENDERSON, Jos FULLER, Kyle | 1-PARKER, Dai-Jon MCCLELLAN, Eric |
| vs LMU | 11/25/13 | 77-68 | 20-FULLER, Kyle | 8-ODOM, Rod | 4-MCCLELLAN, Eric FULLER, Kyle | 2-FULLER, Kyle | 1-ODOM, Rod |
| at Texas | 12/02/13 | 64-70 | 22-MCCLELLAN, Eric | 6-PARKER, Dai-Jon ODOM, Rod JONES, Damian | 5-PARKER, Dai-Jon | 3-HENDERSON, Jos | 2-JONES, Damian |
| MARSHALL | 12/05/13 | 69-67 | 15-SIAKAM, James JONES, Damian | 7-MCCLELLAN, Eric | 5-PARKER, Dai-Jon | 1-MCCLELLAN, Eric SIAKAM, James MOATS, Shelby | 2-SIAKAM, James KORNET, Luke |
| AUSTIN PEAY | 12/17/13 | 58-56 | 12-JONES, Damian | 9-ODOM, Rod | 3-PARKER, Dai-Jon | 2-MCCLELLAN, Eric | 3-SIAKAM, James |