



2018-19	9 Vanderbilt Bas	ketball Notes	Game	16: South Carolina 🗴
Ο		PPG         RPG         APG         SPG         BPG         MPG           12.0         3.2         3.6         0.8         0.1         28.3	<b>NOTES:</b> Leading returning scorer from 2017-18 Scored a season-high 23 points against Tenn. St Scored in double figures in 10 games this yearCurrently 9th in SEC in assists, and 2nd in FTs made and at- temptedSon of former FSU/NFL great Amp Lee.	CAREER HIGHS Pts 24, vs. Ariz. St. (12/17/17) Rebs 9, vs. TAMU (2/24/18) Ast 9, vs. TAMU (2/24/18) Min 38, vs. Ariz. St. (12/17/17)
1		Product         Auge         Auge	<b>NOTES:</b> Made first start of VU career vs. Tenn. St Scored Commodore-high of 16 points against UNC AshevilleTallied 12 points in win over nationally- ranked Arizona StateAveraged 15.5 points and 6.8 rebounds in his final season at St. Mary's.	CAREER HIGHS Pts 29, vs. Newman (2/23/17) Rebs 12, vs. Newman (1/21/17) Ast 5, vs. Okla. Christian (2/9/17) Min 42, vs. Rogers St.(12/16/16)
2		PPG         RPG         APG         SPG         BPG         MPG           10.5         3.7         0.8         0.6         0.5         26.3	<b>NOTES:</b> Only senior on this year's rosterTallied 15 points vs. Kent StScored 16 points in win at USC; also added a career-high nine reboundsScored in double figures in three straight games to start the season and nine games this season, including 12 vs. Ole Miss.	CAREER HIGHS Pts 18, 2x last vs. TSU (12/29/18) Rebs 9, at USC (11/11/18) Ast 4, 2x, last vs. MSU (2/14/18) Min 38, vs. Florida (3/10/17)
3		Maxwell Evans           G ★ 6-2 ★ 192 ★ So. ★ Houston, Texas           PPG         RPG         APG         SPG         BPG         MPG           6.1         2.3         1.6         0.1         0.1         16.2	<b>NOTES:</b> Played season-high 26 minutes and scored career-high 16 points against Savannah StateScored in double figures in four games this year, including 10 against GeorgiaPlayed in 29 games and made 15 starts as a true freshman in 2017-18	CAREER HIGHS Pts 16, vs. Savannah State (11/27/17) Rebs 9, at Arkansas (02/10/18) Ast 6, vs. USC (11/19/17) Min 32, vs. USC (11/19/17)
10		DARIUS GARLAND           G ★ 6-2 ★ 175 ★ Fr. ★ Nashville, Tenn.           PPG         RPG         APG         SPG         BPG         MPG           16.2         3.8         2.6         0.8         0.4         27.8	<b>NOTES:</b> Injured meniscus vs. Kent St., out for the seasonScored a SEC-best 33 points against LibertyWon SEC Freshman of the week honors in the two VU wins Named a 2018 McDonald's All-AmericanOn 2018 Wooden and Naismith Award Watch Lists.	CAREER HIGHS Pts 33, vs Liberty (11/19/18) Rebs 7, vs. Alcorn St. (11/16/18) Ast 4, 3x, last vs Liberty (11/19/18) Min 37, vs. Liberty (11/19/18)
11		PrC ★ 6-10 ★ 240 ★ Fr. ★ Burlington, Ont.           PPG         RPG         APG         SPG         BPG         MPG           14.1         8.1         2.1         0.8         0.8         28.7	<b>NOTES:</b> Tallied double doubles in first two collegiate games against Winthrop and USCLeads team in scoring and reboundingThird-leading freshmen scorer in the SEC and leading freshmen rebounderTallied career-high 21 vs. Ole Miss.	CAREER HIGHS Pts 21, vs. Ole Miss (01/5/19) Rebs 15, at USC (11/11/18) Ast 5, vs Savannah State (11/27/18) Min 32, vs. Winthrop (11/6/18)
13		MATTHEW MOYER           F★6-8★217★R-So.★Gahanna, Ohio           PPG         RPG         APG         SPG         BPG         MPG           4.8         3.1         0.9         0.3         0.6         15.2	<b>NOTES:</b> Transferred from SyracuseGranted immediate eligibility on Nov. 15Scored most points as a Commodore against Middle Tennessee (14 points)Played in 2017-18 after redshirting in 2016-17Named the Conn. Gatorade POY as a senior at South Kent Prep.	CAREER HIGHS Pts 18. vs. UConn (12/5/17) Rebs 10, at Fla. St. (1/13/18) Ast 5, vs. Savannah State (11/27/18) Min 36, vs. UConn (12/5/17)
15		Preserve         APG         SPG         BPG         MPG         APG         SPG         BPG         MPG         2.9         2.5         0.4         0.3         1.3         13.4	<b>NOTES:</b> Scored eight points in win at USC Played 19 minutes vs. Winthrop in season opener, had six points, six rebounds and two blocksHad three or more blocks in seven career games, including three against UNC Asheville.	CAREER HIGHS Pts 13, vs. Austin Peay (11/10/17) Rebs 6, 2x, last at UF (12/30/17) Ast 2 vs NC State (12/01/18) Min 31, at UK (1/30/18)
24		Pr≤6+5213 ★ Fr. ★ Charleston, S.C.           PPG         RPG         APG         SPG         BPG         MPG           8.1         5.8         1.5         0.7         0.7         23.8	<b>NOTES:</b> Started last two gamesPosted career highs in points (20) and rebounds (13) in win over Savannah StateTallied 13 points in win over ASUNamed the S.C. Gatorade Player of the Year as a seniorScored over 2,000 career points at Porter Gaud High School.	CAREER HIGHS Pts 20, vs Savannah State (11/27/18) Rebs 13, vs Savannah State (11/27/18) Ast 4, at USC (11/11/18) Min 29, vs Savannah State (11/11/18)
32		MATT RYAN           F ★ 6-8 ★ 209 ★ Jr. ★ Cortlandt Manor, N.Y.           PPG         RPG         APG         SPG         BPG         MPG           9.7         2.9         1.3         0.1         0.1         24.9	<b>NOTES:</b> Transfer from Notre Dame who transferred after 2016-17 seasonScored season-high 19 points vs. UNC AshevilleScored in double figures in seven games this yearWhile at ND, the team advanced to the 2nd round (2017) and the Elite Eight (2016).	CAREER HIGHS Pts 23, vs. Chicago St. (11/26/16) Rebs 7, 2x last vs. Liberty (11/19/18) Ast 4, vs. Alcorn St. (11/16/18) Min 35, vs. Georgia Tech (1/13/16)

Ibas	Suttons	Drews
Henry Gene Moe Clarence 1,630 Wins	Eddie Scott Sean 1,171 Wins	Homer Scott Bryce 1,129 Wins

**QUICK FACTS** 

Location ...... Columbia, S.C.

Conference......SEC

Colors .......Garnet and Black

Home Arena .....Colonial Life Arena (18,000)

President......Dr. Harris Pastides

Athletics Director......Ray Tanner

Head Coach ...... Frank Martin

South Carolina Record: ...... 121-97 (7)

Assistant Coaches ...... Chuck Martin, Perry Clark,

...... Bruce Shingler

**Basketball Staff** 

# **All-Time** Winningest Collegiate Coaching Families

The Drew family is now third on the all-time winningest collegiate coaching family in college basketball history with 1,129 wins.

Homer Drew - 640 (Bethel College - 252; IU-South Bend - 17; Valparaiso - 371) Scott Drew - 325 (Valparaiso - 20; Baylor - 305) Bryce Drew - 164

(Valparaiso - 124; Vanderbilt - 39)

# ABOUT SOUTH CAROLINA

★ South Carolina enters the game with an 8-7 overall record and a 3-0 mark in Southeastern Conference play after notching an 85-75 win over Missouri on Sunday.

★ Chris Silva leads the Gamecocks in scoring and rebounding with 12.9 points and 6.9 rebounds per game. A.J. Lawson (12.6) and Hassani Gravett (11.3) also average double digits.

★ VU leads the overall series, 30-27, and 17-10 at home in Memorial Gym. The Commodores have won their last five games against the Gamecocks at home, dating back to 2010.

★ Freshman Aaron Nesmith hails from Charleston, S.C. and was named the Gatorade South Carolina Player of the Year in 2018.

#### STAT COMPARISON VU SC All All SEC SEC 3-0 Record 9-6 0-3 Scoring Offense 60.3 Scoring Defense 75.3 FG% Defense .484 .271 3FG% 3FG% Defense Free Throw % 32.3 37.3 Rebounding Rebounding Margin Turnovers/game **Opponent Turnovers** Steals Blocks

# **Garland In Rarefied Air**

Darius Garland is one of five major conference freshmen with 20+ Pts and 2+ Threes Made, Steals & Blocks in collegiate debut in the last 20 years (Since 1998-99).

Player	Date, Opp	Pts,3's,Stls	,Blocks
Darius Rice, Miami	11/18/00 vs Fla.	At.	26,5,3,2
Kevin Durant, Texas	11/9/06 vs. Alcore	l	20,3,3,2
Terrence Jones, UK	11/12/10 vs. ETS	J	25,2,3,2
Ethan Thompson, Ore. St.	11/10/17 vs. So.	Jtah	20,2,2,3
Darius Garland, VU	11/6/18 vs. Win	hrop	24,3,2,2

# **3-Point U**

The Commodores are one of only three schools (UNLV and Princeton) to have made a three-point basket in every game since the inception of the threepoint line in the 1986-87 season.

With a made three against South Carolina, Vanderbilt will move to 1,047 consecutive games with a three-pointer.

# **VU Staff Can Score**

The Vanderbilt men's basketball staff has combined to score a total of 5,486 collegiate points, with head coach Bryce Drew leading the way with 2,142 points. Here's a breakdown of the staff's scoring totals. Head Coach Brvce Drew, Valparaiso 2.142 A

Game 16: South Carolina

Total	5,468
Asst. Coach Jake Diebler, Valparaiso	586
Assoc. Head Coach Roger Powell, Jr., Illinois	1,178
Asst. Coach Casey Shaw, Toledo	1,562
	_, · · _

# **Garland Superlatives**

Most Points by Freshman i	in De	but, SEC Since 2010-11
Tremont Waters, LSU	27	11/10/17 vs. Alcorn
Terrence Jones, UK	25	11/12/10 vs. EastTn
Darius Garland, VU	24	11/6/18 vs. Win
Keldon Johnson, UK	23	11/6/18 vs. Duke
Frankie Hughes, Mizzou	23	11/13/16 vs. AlaA&M
Julius Randle, UK	23	11/8/13 vs. NC-Ash
Anthony Davis, UK	23	11/11/11 vs. Marist

# Three Commodores on **NBA Rosters**

Former Commodores Damian Jones, Luke Kornet, and Wade Baldwin IV are currently on NBA active rosters. Jones averaged 17.1 minutes and 5.4 points per game with the Golden State Warriors this season before being sidelined with a torn left pectoral muscle. He has won two championships with the team in his three seasons in the Bay Area. Kornet is a two-way player with the New York Knicks and is averaging 14.7 minutes and 6.8 points per game in 21 games and seven starts. Baldwin is averaging 5.5 minutes per game in 13 games with the Portland Trail Blazers.

# Three Freshman - 20+ Points

The Commodores are one of only four programs (Duke, UNC Asheville, Pittsburgh) in the nation to have three separate freshman score 20 points or more in a game (Darius Garland, Aaron Nesmith, Simisola Shittu)

# **Replacing Three 1,000 Point Scorers**


Matthew Fisher-Davis, Riley LaChance and Jeff Roberson each departed Vanderbilt in 2018 as 1,000-point scorers. Each were four-year players for the Commodores who advanced to the postseason on three different occasions (2015 NIT, 2016 and 2017 NCAA Tournaments). There has been only one other class of Vanderbilt players to have three 1.000-point scorers - the vaunted "F Troop" - Butch Feher, Joe Ford and Jeff Fosnes in 1976. Roberson and Fisher-Davis are now playing in the NBA G League, while LaChance has taken his talents to play professionally in Poland.

# Against the SEC

An inaugural member of the SEC, Vanderbilt has a career 716-711 record against current members of the SEC.

2	Sutton	S	Drews	
	Eddie Scott Sean		Homer Scott Bryce	






# **Darius Garland**

- ★ 16th in ESPN 100 ranking
- ★ McDonald's All-American
- Jordan Brand All-American
- ★ Ranked 15th according to the Recruiting Services Consensus Index
- Ranked 17th nationally by Rivals and second as point guard
- ★ Ranked 14th nationally by 247 Sports and second-best point quard
- ★ Five star recruit
- ★ Named one of top 20 Freshmen to Watch by CBSSports.com
- ★ Named to Naismith and Wooden Award Preseason Watch Lists
- Out for season with left knee injury.

# VANDERBILT

# **Aaron Nesmith**

- ★ Ranked 63rd according to the Recruiting Services Consensus Index
- ★ 64th ranked nationally and 12th ranked shooting guard according to 247 Sports
- 69th ranked nationally and 15th ranked shooting guard according to Rivals
- ★ Four star recruit
- ★ Named Gatorade South Carolina Player of the Year over prized recruit Zion Williamson



# Simisola Shittu

- ★ Ranked 10th according to the Recruiting Services Consensus Index
- ★ 19th ESPN 100 rankings and 6th best power forward
- ★ Ranked 11th nationally by 247 Sports and 3rd at power forward
- ★ Ranked 7th nationally by Rivals and 1st as a power forward
- ★ Five star recruit
- ★ Named one of top 20 Freshmen to Watch by CBSSports.com
- ★ Named to Karl Malone Award Watch List, an award given to the nation's top power forward.

# Game 16: South Carolina

# SUPERLATIVES

# Most Points Scored By VU Freshman

- 1. Mike Rhodes vs. Virginia Tech, 12/22/77 34 2. Darius Garland vs. Liberty, 11/19/18 33
- 31 3. Charles Davis vs. Michigan, 12/6/1976
- 30 4. Alex Gordon vs. Tennessee, 2/2/2005

#### Most Points Scored By VU Player Since 1996-97

- 1. Shan Foster vs. Miss. State, 3/5/2008 42
- 2. Darius Garland vs. Liberty, 11/19/2018 33
- 2. Matthew Fisher-Davis vs. Auburn, 1/4/2017 33
- 2. Shan Foster vs. S. Carolina. 2/28/2017 33
- 2. Dan Langhi vs. Notre Dame, 11/21/1998 33
- 2. Dan Langhi vs. Ole Miss, 2/26/2000 33
- 33 2. Drew Maddux vs. Alabama, 1/14/1998 33
- 2. A.J. Ogilvy vs. LSU, 3/4/2009

#### Most Rebounds By VU Player Since 1996-97

- 1. Lance Goulbourne vs. LSU, 2/26/2011
- 1. Dan Langhi vs. Ohio State, 11/28/1998 17

17

- 3. Lance Goulbourne vs. Ole Miss, 1/19/2011 16
- 3. Lance Goulbourne vs. Marguette, 12/29/2011 16
- 3. Damian Jones vs. Georgia, 2/20/2016 16
- 3. Dawid Przybyszeski vs. Toledo, 11/19/2004 16
- 3. Jeff Roberson vs. Minnesota, 12/3/2016 16 3. Anthony Williams vs. W. Kentucky, 11/28/2000 16
- 9. Damian Jones vs. Tennessee, 3/12/2015 15
- 9. Damian Jones vs. Arkansas, 1/5/2016 15
- 9. Simisola Shittu vs. USC, 11/11/2018 15

## Most FG Made By VU Player Since 1996-97

- 1. Shan Foster vs. Miss. State, 3/5/2008 16
- 2. Drew Maddux vs. Alabama, 1/14/1998 13
- 3. Austin Bates vs. Evansville, 12/29/1996 12
- 4. Austin Bates vs. Kansas, 12/29/1997 12
- 4. Matt Freije vs. Tenn. Tech, 12/13/2003 12
- 4. Darius Garland vs. Liberty, 11/19/2018 12
- 4. Damian Jones vs. Florida, 2/23/2016 12
- 4. Damian Jones vs. Texas, 1/30/2016 12
- 4. A.J. Ogilvy vs. Auburn, 3/13/2008 12 12
- 4. A.J. Ogilvy vs. S. Carolina, 2/28/2009
- 4. A.J. Ogilvy vs. LSU, 3/4/2009 12 4. Jeffery Taylor vs. Davidson, 12/7/2011
- 12 4. Jeffery Taylor vs. Longwood, 12/19/2011 12

# Last Time Out

# Box Score vs. Georgia



Official Basketball Box Score -- Game Totals -- Final Statistics Vanderbilt vs Kentucky 01/12/19 8:30pm at Rupp Arena - Lexington, KY



Min

35 0

32

31

A TO Blk Stl

1 1

0 0 1 0 24

0 3 1

2 0 0

0

1

# Recap

LEXINGTON, Ky. - Ashton Hagans and Keldon Johnson each scored 15 points and combined to rally No. 18 Kentucky from another slow start in a 56-47 win over Vanderbilt on Saturday night.

Perimeter shooting propelled the Commodores to a 16-5 lead and 30-28 edge at the break. Johnson and Hagans then combined to score the first seven points of the second half for the Wildcats' first lead at 35-30. Kentucky (12-3, 2-1 Southeastern Conference) steadily pulled away for its second consecutive win despite a season low in points.

Kentucky shot 53 percent after halftime and 50 percent overall, while holding Vanderbilt to just 6 of 25 (24 percent) in the final 20 minutes. The Wildcats also outrebounded the Commodores 38-21, with Reid Travis' 12 boards leading the way. Immanuel Quickley added 12 points for the Wildcats.

Aaron Nesmith had 11 points, while Saben Lee and Joe Toye added nine apiece for Vanderbilt (9-6, 0-3), which shot below 40 percent for the second consecutive game.

Everything started well enough for the Commodores, who started 5 of 11 from long range and seemed to thwart every Kentucky attempt to go ahead in the first half. Poor shooting was only part of their second-half woes, as they struggled to slow Kentucky on offense and couldn't stop the 'Cats on the glass.

Vanderbilt hosts South Carolina on Wednesday night, looking to avenge last year's 71-60 loss.

Va	nderbilt 47 • 9-6, 0-3									
			Total	3-Ptr		Reb	oun	ds		
##	Player		FG-FGA	FG-FGA	FT-FTA	Off	Def	Tot	PF	TP
24	NESMITH, Aaron	f	5-11	1-6	0-0	2	3	5	3	11
32	RYAN, Matt	f	1-7	1-6	0-0	0	1	1	3	3
11	SHITTU, Simisola	с	4-10	0-1	0-1	3	2	5	2	8
00	LEE, Saben	g	2-6	1-2	4-6	0	1	1	2	9
02	TOYE, Joe	g	3-7	2-6	1-3	1	5	6	0	9
01	WETZELL, Yanni		0-1	0-0	0-0	0	0	0	1	0
03	EVANS, Maxwell		0-1	0-0	0-0	0	1	1	2	0

02	TOYE, Joe	g	3-7	2-6	1-3	1	5	6	0	9	1	0	0	0	36
01	WETZELL, Yanni		0-1	0-0	0-0	0	0	0	1	0	0	1	1	0	9
03	EVANS, Maxwell		0-1	0-0	0-0	0	1	1	2	0	2	4	0	1	15
13	MOYER, Matthew	,	2-4	2-4	1-2	0	1	1	1	7	0	1	1	1	14
15	BROWN, Clevon		0-0	0-0	0-0	0	0	0	0	0	0	0	0	0	4
	Team					1	0	1				2			
	Totals		17-47	7-25	6-12	7	14	21	14	47	6	12	4	4	200
3FG		45.5% 2r	d half: 6 d half: 2 d half: 3		3% Gan	ne: 1 ne: 7 ne: 6	7-25	28	.2% .0% .0%						Deadball ebounds 3

#### Kentucky 56 • 12-3, 2-1

			Total	3-Ptr		Rel	ooun	ds							
##	Player		FG-FGA	FG-FGA	FT-FTA	Off	Def	Tot	PF	TP	Α	то	Blk	Stl	Min
22	Travis, Reid	f	2-6	0-0	1-2	3	9	12	2	5	1	2	2	0	30
25	Washington, PJ	f	1-4	0-1	1-4	5	3	8	3	3	1	0	1	1	32
02	Hagans, Ashton	g	7-9	0-1	1-2	1	3	4	1	15	4	5	0	3	33
03	Johnson, Keldon	g	6-8	1-2	2-2	0	1	1	5	15	1	4	0	0	24
14	Herro, Tyler	g	1-3	0-2	2-2	0	6	6	2	4	3	3	1	0	36
04	Richards, Nick		1-2	0-0	0-0	0	1	1	1	2	0	0	0	1	10
05	Quickley, Immanuel		4-9	3-7	1-2	0	0	0	0	12	0	0	0	0	20
13	Baker, Jemarl		0-3	0-3	0-0	0	0	0	0	0	0	0	0	0	7
23	Montgomery, EJ		0-0	0-0	0-0	0	3	3	0	0	0	0	1	0	8
	Team					3	0	3				1			
	Totals		22-44	4-16	8-14	12	26	38	14	56	10	15	5	5	200
FG % 1st Half:         12-25         48.0%         2nd half:         10-19         52.6%         Game:         22-44         50.0%         Deadball           3FG % 1st Half:         2-9         22.2%         2nd half:         2-7         28.6%         Game:         4-16         25.0%         Rebounds           FT % 1st Half:         2-4         50.0%         2         2         2															

Officials: Steven Anderson, Olandis Poole, Garrick Shannon Technical fouls: Vanderbilt-None. Kentucky-None. Attendance: 22504

e by periods	1st	2nd	Total		In	Off	2nd	
bilt	30	17	47	Points	Paint	T/O	Chance	Br
Jcky	28	28	56	VU UK	16 32	4 16	4 10	1
FG - VU 2nd-00:48, U est lead - VU by 12 1s		11 2n	d-05:09.				- 2 times aed - 1 ti	

Largest lead - VU by 12 1st-15:12, UK by 11 2nd-05:09. VU led for 19:52, UK led for 18:48, Game was tied for 01:20.

Ŵ

# A 1

X	Official Basketball Box Score – Game Totals – Final Statistics Winthrop vs Vanderbilt 11/06/18 8:30 p.m. at Nashville, Tenn. (Memorial Gym)	(1)	Official Basketball Box Score Game Totals Final Statistics Vanderbilt vs Southern California 11/11/18 6:00 pm at		
Winthrop 79 • 0-1		Vanderbilt 82			
## Player		TO Blk Stl Min 1 0 0 20 <u>## Player</u> 02 TOYE, Joe		A TO Blk Stl Min 1 1 0 1 31	
<ul> <li>ANUMBA, Micheal</li> <li>FERGUSON, Josh</li> <li>SMITH, Nych</li> </ul>		1 0 0 20 02 TOYE, Joe 1 0 0 36 11 SHITTU, Sin 2 0 0 33 32 RYAN, Matt	nisola f 5-12 0-0 4-7 8 7 15 5 14	1 1 0 1 31 3 3 0 3 26 2 1 0 0 27	
13 BROMAN, Bjorn 21 ZUNIC, Kyle	g 2-5 1-4 0-0 1 5 6 2 5 0	1 0 2 30 00 LEE, Saben 1 0 1 18 10 GARLAND, I	g 3-13 0-4 3-3 1 1 2 3 9	3 2 0 1 30 1 6 0 1 36	
11 FALDEN, Charles 14 PICKETT, Adam		1 0 0 21 01 WETZELL, Y 5 0 1 28 03 EVANS, Max	anni         1-1         0-0         0-2         0         1         1         2         2           well         0-1         0-1         0-1         0         0         0         0	$\begin{array}{cccccccc} 0 & 1 & 0 & 0 & 7 \\ 0 & 0 & 0 & 0 & 3 \end{array}$	
15 UKAEGBU, Jermai Team	ne 3-3 0-0 1-2 2 1 3 4 7 0 2 1 3 1	1 0 0 14 15 BROWN, Cle 24 NESMITH, A	aron 3-6 2-5 2-2 1 3 4 2 10	0 0 1 1 18 4 0 0 0 21	
Totals FG % 1st Half: 17-35 4	29-68   5-24   16-24   13 28 41   19 79   10  8.6% 2nd half: 12-33 36.4% Game: 29-68 42.6%	Deadball Totals		14 14 1 7 199	
FT % 1st Half: 4-5 8	2.2% 2nd half: 3-15 20.0% Game: 5-24 20.8% 0.0% 2nd half: 12-19 63.2% Game: 16-24 66.7%	Rebounds         FG % 1st Half: 16           4         3FG % 1st Half: 6           FT % 1st Half: 4	-18 33.3% 2nd half: 3-8 37.5% Game: 9-26 34.6%	Deadball Rebounds 5,3	
Vanderbilt 92 • 1-0	Total 3-Ptr Rebounds	Southern Calif	ornia 78 • 1-1 Total 3-Ptr Rebounds		
11 SHITTU, Simisola	f 6-12 0-1 6-9 0 10 10 3 18 1	TO         Blk         Stl         Min           1         2         2         32         ##         Player           0         1         0         30         01         Jordan Ushe	FG-FGA FG-FGA FT-FTA Off Def Tot PF TP	A TO Blk Stl Min 2 0 1 0 22	
32 RYAN, Matt 00 LEE, Saben 02 TOYE, Joseph	f         5-12         4-11         2-3         0         2         2         16         1           g         6-8         0-1         0-0         0         6         6         4         12         5           g         4-7         2-5         2-2         1         5         6         3         12         3	0 1 0 30 01 Jordan Usne 2 0 0 30 31 Nick Rakoce 0 0 0 29 00 Shaqquan A	vic f 8-16 0-0 3-6 9 9 18 4 19	0 3 2 2 39 1 2 0 3 35	
10 GARLAND, Darius 01 WETZELL, Yanni		2 2 2 36 02 Jonah Mathe 2 0 0 4 05 Derryck Tho	rnton g 7-17 0-2 3-5 2 1 3 5 17	2 2 0 2 40- 2 1 0 0 33	
03 EVANS, Maxwell 15 BROWN, Clevon	0-0         0-0         0-0         0         0         1         0           3-5         0-1         0-0         4         2         6         3         6         0	0 0 0 3 2 2 0 19 04 Kevin Porter 12 Devin Flemin	ng 0-0 0-0 0-0 0 0 0 1 0	2 2 2 1 23 0 0 0 0 0+	
24 NESMITH, Aaron Team		2 0 0 17 11 7 4 200 33 J'Raan Broo 34 Victor Uyael Team		0 0 0 0 7 0 1 0 0 1	
3FG % 1st Half: 4-14 2	34-63   10-30   14-20   5         30         35   19         92   15           7.1% 2nd half:         14-28         50.0% Game:         34-63         54.0%           8.6% 2nd half:         6-16         37.5% Game:         10-30         33.3%           0.0% 2nd half:         11-15         73.3% Game:         14-20         70.0%	Deadball Rebounds 2 3FG % 1st Half: 1 3FG % 1st Half: 3	32-81         4-19         10-18         21         26         47         26         78           I-36         38.9%         2nd half:         18-45         40.0%         Game:         32-81         39.5%           -10         30.0%         2nd half:         1-9         11.1%         Game:         4-19         21.1%	9 11 5 8 200 Deadball Rebounds	
Officials: Jason Baker, K.B. Technical fouls: Winthrop- Attendance: 8387	Burdett Jr., Hunter Allen TEAM. Vanderbilt-None.	FT % 1st Half: 9 Officials: Technical fouls: Van Attendance: 3804	5-9 55.6% 2nd half: 5-9 55.6% Game: 10-18 55.6% derbilt-None. Southern California-None.	3,5	
Score by periods Winthrop	40 39 <b>79</b> 47 45 02 Points Paint T/O Ch WINTHR 42 15	2nd     Fast     2018-19 Men's Bask       hance     Break     Bench       6     4     28   Score by periods	etball. Round: 0. Southern California vs Vanderbilt. Played	2nd Fast	
Vanderbilt Last FG - WINTHROP 2nd-03:	06, VU 2nd-03:22. Score tied - 4		42         40         82         Points         Paint         T/O           36         42         78         USC         42         5	Chance Break Bench 22 16 20 17 13 14	
Largest lead - WINTHROP by WINTHROP led for 08:29. VU	3 1st-10:26, VU by 16 2nd-07:48. Lead changed led for 28:03. Game was tied for 03:28.	Last FG - VU 2nd-01:0 Largest lead - VU by 1	0 1st-01:02, USC by 2 1st-19:03. Lead chan	d - 5 times. nged - 11 times.	
		VU led for 30:56. USC	led for 05:42. Game was tied for 03:22.		
<u> </u>	Official Basketball Box Score – Game Totals – Final Statistics		Official Basketball Box Score Game Totals Final Statistics		
*	Official Basketball Box Score – Game Totals – Final Statistics Alcorn State vs Vanderbilt 11/16/18 7:00 p.m. at Nashville, Tenn. (Memorial Gym)		Official Basketball Box Score Game Totals Final Statistics Liberty vs Vanderbilt 11/19/18 7:00 at Memorial Gym		
Alcorn State 54 • 14	Alcorn State vs Vanderbilt 11/16/18 7:00 p.m. at Nashville, Tenn. (Memorial Gym) -2	Liberty 70 • 3	Liberty vs Vanderbilt 11/19/18 7:00 at Memorial Gym -1		
## Player	Alcorn State vs Vanderbilt 11/16/18 7:00 p.m. at Nashville, Tenn. (Memorial Gym) -2 Total 3-Ptr Rebounds FG-FGA FG-FGA FT-FTA Off Def Tot PF TP A T	TO Blk Stl Min Player	Liberty vs Vanderbilt 11/19/18 7:00 at Memorial Gym -1 Total 3-Ptr Rebounds FG-FGA FG-FGA FG-FGA FT-FTA Off Def Tot PF TP	A TO BIK Stl Min 0 4 1 1 30	
## Player	Alcorn State vs Vanderbilt           11/16/18 7:00 p.m. at Nashville, Tenn. (Memorial Gym)           -2           Total 3-Ptr Rebounds           FG-FGA         FG-FGA         FT-FTA         Off Def Tot         PF         TP         A T           r         4-8         2-3         0-1         1         6         7         3         10         0           c         1-1         0-0         0-0         1         0         1         3         2         0	TO Blk Stl Min Player	Liberty vs Vanderbilt 11/19/18 7:00 at Memorial Gym -1 Total 3-Ptr Rebounds FG-FGA FG-FGA FT-FTA Off Def Tot PF TP rell * 5-13 3-9 3-6 0 1 1 3 16 enan * 3-9 0-3 2-4 1 0 1 2 8 ah * 3-8 1-4 0-0 1 2 3 3 7		
<ul> <li>Player</li> <li>Andrews, Deshaw</li> <li>Campbell, Alonzo</li> <li>Crosby, Troymain</li> <li>Allen, Khari Jabrie</li> <li>Howard, Maurice</li> </ul>	Alcorn State vs Vanderbilt           11/16/18 7:00 p.m. at Nashville, Tenn. (Memorial Gym)           •2           Total 3-Ptr         Rebounds           FG-FGA         FG-FGA         FT-FTA         Off Def Tot         PF         TP         A T           r         4-8         2-3         0-1         1         6         7         3         0         0           g         3-11         0-1         5-6         0         3         3         0         11         1           g         3-11         3-8         0-0         0         1         2         9         1           g         2-11         1-6         0-0         1         3         2         5         4	TO         Bik         Sti         Min         ##         Player           0         0         1         21         03         CABBIL, Lox           0         0         0         9         05         GUMBS, Ker           2         0         2         28         10         CUFFEE, Elij           1         0         1         29         11         PACHECO-C           3         0         1         36         31         JAMES, Sco	Liberty vs Vanderbilt 11/19/18 7:00 at Memorial Gym -1 Total 3-Ptr Rebounds FG-FGA FG-FGA FT-FTA Off Def Tot PF TP rell * 5-13 3-9 3-6 0 1 1 3 16 enan 3-9 0-3 2-4 1 0 1 2 8 ah * 3-8 1-4 0-0 1 2 3 3 7 RTIZ,G. * 1-3 0-2 0-0 0 1 1 2 2 RTIZ,G. * 5-7 0-0 2-4 3 6 9 3 12	$\begin{array}{cccccccccccccccccccccccccccccccccccc$	
<ul> <li>Player</li> <li>Andrews, Deshaw</li> <li>Campbell, Alonzo</li> <li>Crosby, Troymain</li> <li>Allen, Khari Jabrie</li> <li>Howard, Maurice</li> <li>Givens, Harold</li> <li>Scott, Jael</li> </ul>	Alcorn State vs Vanderbilt           11/16/18 7:00 p.m. at Nashville, Tenn. (Memorial Gym)           2           Total 3-Ptr Rebounds           FG-FGA         FG-FGA         FT-FTA         Off Def Tot         PF         TP         A T           r         r         r         r         r         6         7         3         10         0           c         1-1         0-0         0-0         1         0         1         3         2         0           g         3-11         0-1         5-6         0         3         0         11         1           g         2-11         1-6         0-0         1         3         4         2         5         4           1-1         0-0         0-0         1         3         4         2         5         4           1-5         0-1         0-0         3         2         3         1         2         1	TO         Bik         Stil         Min         ##         Player           0         0         1         21         03         CABBIL, Lov           0         0         0         9         05         GUMBS, Kei           2         0         2         28         10         CUFFEE, Elij           1         0         1         29         11         PACHECO-C           3         0         1         36         31         JAMES, Sco           1         0         1         8         00         BAXTER-BE           3         0         20         01         HOMESLEY,	Liberty vs Vanderbilt 11/19/18 7:00 at Memorial Gym Total 3-Ptr Rebounds FG-FGA FG-FGA FT-FTA Off Def Tot PF TP rell • 5-13 3-9 3-6 0 1 1 3 3 16 enan • 3-9 0-3 2-4 1 0 1 2 3 3 76 ah • 3-8 1-4 0-0 1 2 3 3 71 RTIZ, G. • 1-3 0-2 0-0 0 1 1 2 2 2 tite • 5-7 0-0 2-4 3 6 9 3 122 L, Myo 4-5 0-0 0-0 0 5 5 2 8 Caleb 1-6 0-1 0-0 0 4 4 4 2	$\begin{array}{cccccccccccccccccccccccccccccccccccc$	
<ul> <li>Player</li> <li>Andrews, Deshaw</li> <li>Campbell, Alonzo</li> <li>Crosby, Troymain</li> <li>Allen, Khari Jabrie</li> <li>Howard, Maurice</li> <li>Givens, Harold</li> <li>Scott, Jael</li> <li>Wilson, Kobe</li> <li>Robinson</li> </ul>	Alcorn State vs Vanderbilt 11/16/18 7:00 p.m. at Nashville, Tenn. (Memorial Gym)           •••••••••••••••••••••••••••••••••••	TO BIK Stil         Min         ##         Player           0         0         1         21         03         CABBIL, Lox           0         0         0         9         05         GUMBS, Kei           2         0         2         28         10         CLFEE, Elij           1         0         1         29         11         PACHECO-C           3         0         1         36         31         JAMES, Sco           3         0         20         01         HOMESLEY,         MCHEE, Dig           3         0         20         01         HOMESLEY,         MCGHEE, Dig           0         0         5         02         MCGHEE, Dig         FARQUHAR,	Liberty vs Vanderbilt 11/19/18 7:00 at Memorial Gym           Total 3-Ptr Rebunds           FG-FGA         FG-FGA         FFI-FTA         Off Def Tot         PF         TP           rell         * 5-13         3-9         3-6         0         1         1         3         16           enan         * 3-9         0-3         2-4         1         0         1         2         8           ah         * 3-8         1-4         0-0         1         1         2         2           RTIZ, G.         * 1-3         0-2         0-0         0         1         1         2         2           title         * 5-7         0-0         0-0         0         5         2         8           Caleb         1-6         0-1         0-0         0         5         2         8           Caleb         5-11         3-7         2-2         0         3         1         1           Zach         0-0         0         0         0         0         4         4         2		
<ul> <li>Player</li> <li>Andrews, Deshaw</li> <li>Campbell, Alonzo</li> <li>Crosby, Troymain</li> <li>Allen, Khari Jabrie</li> <li>Howard, Maurice</li> <li>Givens, Harold</li> <li>Scott, Jael</li> <li>Wilson, Kobe</li> <li>Robinson</li> <li>Smith, TyQuaylon</li> <li>Johnson, Reginal</li> </ul>	Alcorn State vs Vanderbilt 11/16/18 7.00 p.m. at Nashville, Tenn. (Memorial Gym)	TO BIK Stil         Min         ##         Player           0         0         1         21         03         CABBIL, Lox           0         0         9         05         GUMBS, Ket           1         0         1         29         11         PACHECO-C           3         0         1         29         11         PACHECO-C           3         0         1         26         31         JAMES, Sco           3         0         20         0         01         BAXTER-BE           3         0         20         01         HOMESLEY,         02           0         0         5         02         MCGHEE,         D           0         0         2         15         FARQUHAR,         0           0         0         3         20         MCDOWELL         Team	Liberty vs Vanderbilt 11/19/18 7:00 at Memorial Gym           -1           Total 3-Ptr Rebunds           FG-FGA FG-FGA FT-FTA Off Def Tot PF         TP           rell         -           rell         -         P           rell         -         P         TP           rell         -         Rel Colspan="2">Rel Colspan="2"         Rel Colspan="2"         Rel Colspan="2"         Rel Colspan="2"         Rel Colspan="2"            Liper Colspan="2"         Colspan="2"            Liper Colspan="2" <td col<="" td=""><td></td></td>	<td></td>	
<ul> <li>Player</li> <li>Andrews, Deshaw</li> <li>Campbell, Alonzo</li> <li>Crosby, Troymain</li> <li>Allen, Khari Jabrie</li> <li>Howard, Maurice</li> <li>Givens, Harold</li> <li>Scott, Jael</li> <li>Wilson, Kobe</li> <li>Robinson</li> <li>Smith, TyQuaylon</li> </ul>	Alcorn State vs Vanderbilt 11//6/18 7:00 p.m. at Nashville, Tenn. (Memorial Gym)	TO         Bik         Stil         Min         ##         Player           0         0         1         21         03         CABBIL, Lov           0         0         9         05         GUMBS, Kei           2         0         2         28         10         CUFFE, Ellip           1         0         1         29         11         PACHECO-C           3         0         1         36         31         JAMES, Sco           1         0         1         8         00         BAXTER-BE           3         0         20         01         HOMESLEY,         0           0         0         2         15         FARQUHAR,           0         0         3         20         MCDOWELL           2         0         1         4         Team           1         1         25         Totals         1	Liberty vs Vanderbilt 11/19/18 7:00 at Memorial Gym           I           Total 3-Ptr Rebounds           FG-FGA         FG-F		
##       Player         12       Andrews, Deshaw         42       Campbell, Alonzo         00       Crosby, Troymain         05       Allen, Khari Jabrie         11       Howard, Maurice         01       Givens, Harold         02       Scott, Jael         10       Wilson, Kobe         15       Robinson         23       Smith, TyQuaylon         24       Johnson, Reginal         38       Brewer, Devon         Team       Totals         FG % 1st Half:       11-135         3FG % 1st Half:       4-13	Alcorn State $\lor$ Svanderbilt 11/16/18 7:00 p.m. at Nashville, Tenn. (Memorial Gym) 2 Total 3-Ptr Rebounds FG-FGA FG-FGA FT-FTA Off Def Tot PF TP A T r 4-8 2-3 0-1 1 6 7 3 100 0 g 3-11 0-1 5-6 0.3 3 0 11 1 g 3-11 0-1 5-6 0.3 3 0 11 1 g 3-11 1-6 0-0 1 1 3 4 2 5 4 1-1 0-0 0-0 1 2 3 1 2 1 1-5 0-1 0-0 3 2 5 4 2 0 0 0-0 0-0 0-0 0 1 1 1 0 0 0 0-0 0-0 0-0 0 0 0 0 0 0 0 0 0-1 1 0-0 0-0 0 0 0 0 0 0 0 0-0 0-0 0-0 0 0 0 0 0 0 0 0 0-1 0-0 0-0 0 0 0 0 0 0 0 0 0-1 0-0 0-0 0 0 0 0 0 0 0 0 0-1 0-0 0-0 0 0 0 0 0 0 0 0 0-1 0-0 0-0 0 0 0 0 0 0 0 0 0-0 1 1 2 2 4 2 1 2 2 4 2 2 4 2 2 4 2 1-66 6-22 6-9 12 27 39 18 54 9 1 1.4% 2nd half: 10-31 32.3% Game: 21-66 31.8%	TO BIK Stl         Min         ##         Player           0         0         1         21         03         CABBIL, Lox           0         0         9         05         GUMBS, Ket           1         0         1         29         10         CUFEE, Elij           1         0         1         29         11         PACHECOC           3         0         1         36         31         JAMES, Sco           3         0         20         01         HOMESLEY,         00           0         0         20         01         HOMESLEY,         02           0         0         2         15         FARQUHAR,         0           0         0         3         20         MCDOWELL         Totals           1         0         1         25         Totals         FG % 1st Half: 11         3G % 1st Half: 11           1         0         8         200         FG % 1st Half: 11         3G % 1st Half: 11           1         0         8         200         FG % 1st Half: 11         3G % 1st Half: 11	Liberty vs Vanderbilt 11/19/18 7:00 at Memorial Gym		
##       Player         12       Andrews, Deshaw         42       Campbell, Alonzo         00       Crosby, Troymain         05       Allen, Khari Jabrie         11       Howard, Maurice         01       Givens, Harold         02       Scott, Jael         10       Wilson, Kobe         15       Robinson         23       Smith, TyQuaylon         24       Johnson, Reginal         38       Brewer, Devon         Team       Totals         FG % 1st Half:       11-135         3FG % 1st Half:       4-13	Alcorn State $\vee$ Subset $V$ and $V$ by $V$ and $V$ by $V$ . at Nashville, Tenn. (Memorial Gym) Algorithm of the formation of	TO         Bik         Stil         Min         ##         Player           0         0         1         21         03         CABBIL, Lov         05         GUMBS, Kei           2         0         2         28         10         CUFFE, Ellip         11         PACHECO-C           3         0         1         36         31         JAMES, Sco         31         JAMES, Sco           1         0         1         8         00         BAXTER-BE         01         HOMESLEY,           0         0         0         2         15         FARQUHAR,         20         MCDOWELL           2         0         1         4         Team         Totals         FG % ist Half: 1         3FG % ist Half: 1         3FG % ist Half: 1         3FG % ist Half: 2         Yanderbilt 79	Liberty vs Vanderbilt 11/19/18 7:00 at Memorial Gym Total 3-Ptr Rebounds FG-FGA FG-FGA FT-FTA Off Def Tot PF TP rell * 5-13 3-9 3-6 0 1 1 3 3 16 anan * 3-9 0-3 2-4 1 0 1 2 8 ah * 3-8 1-4 0-0 1 2 3 3 7 RTIZ, G. * 1-3 0-2 0-0 0 1 1 1 2 2 L, Myo 4-5 0-0 0-0 0 5 5 2 8 Caleb 1-6 0-1 0-0 0 4 4 4 2 arius 5-11 3-7 2-2 0 3 1 1 15 Zach 0-0 0-0 0-0 0 0 5 5 2 8 Caleb 1-6 0-1 0-0 0 4 4 4 2 arius 5-11 3-7 2-2 0 3 1 1 5 Zach 0-0 0-0 0-0 0 0 0 0 0 , Keegan 0-0 0-0 0-0 0 0 0 0 , Keegan 0-0 0-0 0-0 0 0 0 1 27-62 9-16 7 22 29 21 -0 - 2 0 - 2 0 - 2 -10 45.7% 2nd half: 3-10 30.0% Game: 7-26 25.9% -16 25.0% 2nd half: 3-14 57.1% Game: 9-15 55.3% • 4-0	0         4         1         1         30           1         1         0         1         16           3         1         0         0         30           1         0         0         30         1           0         3         0         0         21           0         3         0         0         24           1         1         1         2         26           3         1         0         0         24           0         0         1         3         25           0         0         1         3         25           0         0         0         1         1           0         0         0         1         0           9         11         3         8         200	
<ul> <li>Player</li> <li>Andrews, Deshaw</li> <li>Campbell, Alonzo</li> <li>Corsby, Troymain</li> <li>Allen, Khari Jabrie</li> <li>Howard, Maurice</li> <li>Givens, Harold</li> <li>Scott, Jael</li> <li>Wilson, Kobe</li> <li>Robinson</li> <li>Smith, TyQuaylon</li> <li>Johnson, Reginal</li> <li>Brewer, Devon</li> <li>Team</li> <li>Totals</li> <li>FG % 1st Half: 11-35 3</li> <li>FG % 1st Half: 11-35 4</li> <li>Ff % 1st Half: 3-4 7</li> <li>Vanderbilt 79 • 3-0</li> </ul>	Alcorn State vs Vanderbilt 11/16/13 7:00 p.m. at Nashville, Tenn. (Memorial Gym) -2 -2 	TO BIK Stl         Min         ##         Player           0         0         1         21         03         CABBIL, Lox           0         0         9         05         GUMBS, Ket           1         0         1         29         10         CUFEE, Elij           1         0         1         29         11         PACHECOC           3         0         1         36         31         JAMES, Sco           3         0         20         01         HOMESLEY,         00           0         0         20         01         HOMESLEY,         02           0         0         2         15         FARQUHAR,         0           0         0         3         20         MCDOWELL         Totals           1         0         1         25         Totals         FG % 1st Half: 11         3G % 1st Half: 11           1         0         8         200         FG % 1st Half: 11         3G % 1st Half: 11           1         0         8         200         FG % 1st Half: 11         3G % 1st Half: 11	Liberty vs Vanderbilt 11/19/18 7:00 at Memorial Gym -1 Total 3-Ptr Rebounds FG-FGA FG-FGA FT-FTA Off Def Tot PF TP rell * 5-13 3-9 3-6 0 1 1 3 3 16 enan * 3-9 0-3 2-4 1 0 1 2 8 ah * 3-8 1-4 0-0 1 2 3 3 7 RTIZ,G. * 1-3 0-2 0-0 0 1 1 1 2 2 the * 5-7 0-0 2-4 3 6 9 3 12 the * 5-7 0-0 2-4 3 6 9 3 12 the * 5-7 0-0 0-0 0 5 5 2 8 Caleb 1-6 0-1 0-0 0 4 4 4 2 the * 5-7 0-0 0-0 0 5 5 2 8 Caleb 1-6 0-1 0-0 0 4 4 4 2 the * 5-7 0-0 0-0 0 0 0 0 0 0 Caleb 1-6 0-1 0-0 0 4 4 4 2 Caleb 1-6 0-1 0-0 0 4 4 4 2 Total 3-7 22 0 2 1 0 - 20 2 1 0 - 20 2 1 - 20 2 1 0 - 20 2 1 - 20 2 1 0 - 20 2 1 - 20 2 1 1 0 - 20 2 2 1 1 0 - 20 2 1 1 0 - 20 2 1 1 0 - 20 2 2 1 1 0 - 20 1 1 0 - 20 1 2 1 1 0 - 20 1 1 0 - 20 1 1 0 1 0 0 - 20 1 0 0 0 - 20 0 0 - 0 - 20 0 0 0 0 0 0 - 20 0 0 0 0 0 0 - 20 0 0 0 0 0 0 - 20 0 0 0	0 4 1 1 3 1 1 0 1 16 3 1 0 1 30 3 0 0 30 1 0 0 1 21 0 3 0 0 24 1 1 1 2 26 3 1 0 0 24 1 1 1 2 26 3 1 0 0 24 1 1 2 26 3 1 0 0 24 1 20 0 0 1 3 25 0 0 0 1 3 25 0 0 0 0 1 9 11 3 8 200 Peadball Rebounds 6	
<ul> <li>Player</li> <li>Andrews, Deshaw</li> <li>Campbell, Alonzo</li> <li>Crosby, Troymain</li> <li>Allen, Khari Jabrie</li> <li>Howard, Maurice</li> <li>Givens, Harold</li> <li>Scott, Jael</li> <li>Wilson, Kobe</li> <li>Robinson</li> <li>Smith, TyQuaylon</li> <li>Johnson, Reginal</li> <li>Brewer, Devon</li> <li>Team</li> <li>Totals</li> <li>FG % 1st Half: 11-35</li> <li>FG % 1st Half: 4-13</li> <li>FG % 1st Half: 4-3-4</li> <li><b>Vanderbilt 79 e 3-0</b></li> <li>## Player</li> <li>SHITU, Simisola</li> <li>RVAN, Matt</li> </ul>	Alcorn State vs Vanderbilt 11/16/18 7:00 p.m. at Nashville, Tenn. (Memorial Gym) 2 Total 3-Ptr Rebounds FG-FGA FG-FGA FT-FTA Off Def Tot PF TP A T r 4-8 2-3 0-1 1 6 7 3 10 0 c 1-1 0-0 0-0 1 0 1 3 2 0 g 3-11 0-1 5-6 0.3 3 0 11 1 g 3-11 0-1 5-6 0.0 1 1 2 9 1 g 1-1 0-0 0-0 1 2 3 1 2 1 1-5 0-1 0-0 3 2 5 4 2 0 0 0-0 0-0 0-0 0 1 1 2 0 1 1-5 0-1 0-0 3 2 5 4 2 0 0 0-0 0-0 0-0 0 1 1 1 2 0 0 0-0 0-0 0-0 0 0 0 0 0 0 0 0 3-9 0-3 0-0 1 1 1 2 2 6 0 0 0-0 0-0 0-0 0 0 0 0 0 0 0 0 0 3-9 0-3 0-0 1 1 2 2 6 6 0 0 0-0 0-0 0-0 0 0 0 0 0 0 0 0 0 3-9 0-3 0-0 1 1 2 2 4 7 2 1-66 6-22 6-9 12 27 39 18 54 9 1 1.4% 2nd half: 10-31 32.3% Game: 21-66 31.8% 5.0% 2nd half: 2-9 22.2% Game: 6-9 66.7% Total 3-Ptr Rebounds FG-FGA FG-FGA FT-FTA Off Def Tot PF TP A T r 9-11 0-0 2-3 1 5 6 0 20 0 r 4 -8 4-7 0-0 0 0 2 2 12 4	$ \begin{array}{c c c c c c c c c c c c c c c c c c c $	Liberty vs Vanderbilt 11/19/18 7:00 at Memorial Gym           I Total 3-Ptr Rebunds           FG-FGA FG-FGA FT-FTA Off Def Tot PF         TP           rell         *           *         Off Def Tot PF         TP           rell         *           *         3-9         0-3         2-4         1         0         1         2         8           anan         *         3-9         0-3         2-4         1         0         1         2         2           ah         *         3-9         0-2         0-0         0         1         1         2         2           RTIZ, G.         *         1-3         0-2         0-0         0         1         1         2         2           Lh Myo         4-5         0-0         0         0         5         5         2         8           Caleb         1-6         0-1         0-0         0         0         0         0         0         0         0         0         0         0         0         0         0         0         0         0         0	$ \begin{array}{cccccccccccccccccccccccccccccccccccc$	
<ul> <li>Player</li> <li>Andrews, Deshaw</li> <li>Campbell, Alonzo</li> <li>Crosby, Troymain</li> <li>Allen, Khari Jabrie</li> <li>Howard, Maurice</li> <li>Givens, Harold</li> <li>Scott, Jael</li> <li>Wilson, Kobe</li> <li>Robinson</li> <li>Smith, TyQuaylon</li> <li>Smith, TyQuaylon</li> <li>Brewer, Devon</li> <li>Team</li> <li>Totals</li> <li>FG % 1st Half: 4-13 3</li> <li>FG % 1st Half: 4-13 3</li> <li>FG % 1st Half: 4-14 3</li> <li>FT % 1st Half: 3-4 7</li> <li>Vanderbilt 79 • 3-0</li> <li>## Player</li> <li>SHITTU, Simisola</li> <li>RYAN, Matt</li> <li>LEE, Saben</li> <li>TOYE, Joe</li> </ul>	Alcorn State vs Vanderbilt 11/16/13 7.00 p.m. at Nashville, Tenn. (Memorial Gym) 2 7 7 7 7 7 7 7 7 7 7 7 7 7	$ \begin{array}{c c c c c c c c c c c c c c c c c c c $	Liberty vs Vanderbilt 11/19/18 7:00 at Memorial Gym           -1           Total 3-Ptr Rebounds           FG-FGA FG-FGA FT-FTA         Off Def Tot         PF         TP           rell         *         3-9         3-6         0         1         1         3         16           enan         *         3-9         3-6         0         1         1         2         8           ah         *         3-9         0-2         0-0         0         1         1         2         8           Caleb         1-6         0-1         0         5         5         2         8           Caleb         1-6         0-1         0         5         5         2         8           Caleb         1-6         0-1         0         0         0         0         0           Keegan         0-0         0         0         0         0         0         0         0         0           46.7%         2nd half:         13-32         40.6%         Game:         7-22         2         2         70           2.0         2         0         0         0         <	$\begin{array}{c ccccccccccccccccccccccccccccccccccc$	
<ul> <li>Player</li> <li>Andrews, Deshaw</li> <li>Campbell, Alonzo</li> <li>Crosby, Troymain</li> <li>Allen, Khari Jabrie</li> <li>Howard, Maurice</li> <li>Givens, Harold</li> <li>Scott, Jael</li> <li>Wilson, Kobe</li> <li>Robinson</li> <li>Smith, TyQuaylon</li> <li>Brewer, Devon</li> <li>Totals</li> <li>FG % 1st Half: 11-35</li> <li>FG % 1st Half: 4-13</li> <li>FG % 1st Half: 4-13</li> <li>FFG % 1st Half: 4-33</li> <li>FT % 1st Half: 4-13</li> <li>SHITTU, Simisola</li> <li>RYAN, Matt</li> <li>E, Saben</li> <li>TOYE, Joe</li> <li>GARLAND, Darius</li> <li>WENDAL ANDING</li> </ul>	Alcorn State vs Vanderbilt 11/16/13 7:00 p.m. at Nashville, Tenn. (Memorial Gym) 2 Total 3-Ptr Rebounds FG-FGA FG-FGA FT-FTA Off Def Tot PF TP A T r 4-8 2-3 0-1 1 6 7 3 10 0 g 3-11 0-1 5-6 0 3 3 0 11 1 g 3-11 3-8 0-0 0 1 1 1 2 9 1 g 2-11 1-6 0-0 1 3 4 2 5 4 1-1 0-0 0-0 1 2 3 1 2 1 1-5 0-1 0-0 3 2 5 4 2 0 0-0 0-0 0-0 0 0 1 1 1 2 0 g 2-11 1-6 0-0 1 2 3 1 2 1 1-5 0-1 0-0 3 2 5 4 2 0 0-0 0-0 0-0 0 0 1 1 1 2 0 0-0 0-0 0-0 0 0 0 0 0 0 0 0-1 0-0 0-0 0 0 0 0 0 0 0 0-1 1 0-0 0-0 1 2 2 3 1 2 1 1-5 0-1 0-0 3 2 5 4 2 0 0-0 0-0 0-0 0 0 0 0 0 0 0 0-1 1 2 2 2 6 8 0 0 0 0 0 0 0 0 0 0 0 0 0 0 0 0 0 0 0	TO         Bik         Stil         Min         ##         Player           0         0         1         21         03         CABBIL, Lov           0         0         9         05         GUMBS, Ket           1         0         29         11         PACHECO-C           3         0         129         11         PACHECO-C           3         0         136         31         JAMES, Sco           0         0         20         20         20         MCGHEF, Elij           0         0         20         01         HOMESLEY,         MCGHEF, Di           0         0         2         15         FARQUHAR,         20           0         0         14         Totals         1         366         11.41f: 1           1         0         125         7         6% Ist Half: 41         1           14         0         8         200         2         ## Player           0         0         2         1         36         32         RYARN, Matt           1         0         21         11         SHITTU, Sit         10         GARLAND, D	Liberty vs Vanderbilt 11/19/18 7:00 at Memorial Gym           1           Total 3-Ptr Rebounds           Rebounds           rell           1           Total 3-9         0-3         0-1         1           rell         5           rell         5           ad 3-9         0-3         2-4         1         0           rell         5         5         1         3         7         0 <td><math display="block"> \begin{array}{cccccccccccccccccccccccccccccccccccc</math></td>	$ \begin{array}{cccccccccccccccccccccccccccccccccccc$	
<ul> <li>Player</li> <li>Andrews, Deshaw</li> <li>Campbell, Alonzo</li> <li>Crosby, Troymain</li> <li>Allen, Khari Jabrie</li> <li>Howard, Maurice</li> <li>Givens, Harold</li> <li>Scott, Jael</li> <li>Wilson, Kobe</li> <li>Robinson</li> <li>Smith, TyQuaylon</li> <li>Smith, TyQuaylon</li> <li>Brewer, Devon Team</li> <li>Totals</li> <li>FG % 1st Half: 11-35 3</li> <li>FG % 1st Half: 11-35 3</li> <li>FG % 1st Half: 4-13 3</li> <li>FT % 1st Half: 3-4 7</li> <li>Vanderbilt 79 • 3-0</li> <li>Player</li> <li>SHITTU, Simisola</li> <li>RYAN, Matt</li> <li>LEE, Saben</li> <li>TOYE, Joe</li> <li>GARLAND, Darius</li> <li>WETZELL, Yanni</li> <li>EVANS, Maxwell</li> <li>MCPR, Matthew</li> </ul>	Alcorn State vs varderbilt 11/16/13 7:00 p.m. at Nashville, Tenn. (Memorial Gym) 2 2 Total 3-Ptr Rebounds FG-FGA FG-FGA FT-FTA Off Def Tot PF TP A T r 4-8 2-3 0-1 1 6 7 3 10 0 c 1-1 0-0 0-0 1 0 1 3 2 0 g 3-11 0-1 5-6 0 3 3 0 11 1 g 2-11 1-6 0-0 1 3 4 22 5 4 1-1 0-0 0-0 1 3 4 22 5 4 g 2-11 1-6 0-0 0 1 1 1 2 9 1 1 1-5 0-1 0-0 3 2 5 4 2 0 0 0-0 0-0 0-0 0 1 1 1 2 2 1 1 1-5 0-1 0-0 3 2 5 4 2 0 0 0-0 0-0 0-0 0 1 1 1 2 2 6 10 0 0-0 0-0 0-0 0 0 0 0 0 0 0 0 0 0-1 0-0 0-0 0 0 0 0 0 0 0 0 0 0-1 1 2 2 6 8 0 7 2 2 4 2 1-66 6-22 6-9 12 27 39 18 54 9 1 1.4% 2nd hafr 2-9 222% Game: 6-9 66.7% 5.0% 2nd hafr 2-9 322% Game: 6-9 66.7% 5.0% 2nd hafr 2-9 322% Game: 6-9 66.7% 5.0% 2nd hafr 2-9 322 4 7 9-11 0-0 2-3 1 5 6 0 20 0 r 4-8 4-7 0 0 2 2 0 12 4 0 g 4-9 1-6 5-6 0 4 4 1 14 0 g 1-6 0-3 1-2 4 0 2 2 0 1-6 0-3 1-2 4 0 2 2 0 2 -3 0-1 0-0 0-0 0 1 1 1 0 2 0 1 -6 0-3 1-2 1 6 7 0 0 2 0 0 1 -6 0-3 1-2 1 6 7 0 0 2 0 1 -6 0-3 1-2 0-0 0 1 1 1 0 0 2 -3 0-1 0-0 0-1 1 1 0 0 2 -3 0-1 0-0 0-1 1 1 0 0 2 -3 0-1 0-0 0 0 1 1 0 0 2 -3 0-1 0-0 0 0 1 0 0 1 -4 0 0 2 -3 0-1 0-0 0 0 0 0 0 1 -5 0 0 0 1 -5 0 0 0 0 1 -5 0 0 1 -5 0 0 0 1 -5 0 0	TO BIK Stl         Min         ##         Player           0         0         1         21         0         CABBIL, Lo           0         0         9         05         GUMBS, Ket           2         0         2         28         10         CUFFE, Elij           1         0         1         29         11         PACHECO-C           3         0         1         29         11         PACHECO-C           3         0         1         0         0         0         00           0         0         20         0         1         HOMESLEY,           0         0         0         2         15         FARQUHAR,           0         0         2         15         FARQUHAR,           0         0         2         15         FARQUHAR,           0         0         125         Totals         Totals           1         0         125         FG % Ist Half:         176 % Ist Half:           14         0         8         200         LEE, Saben         02           0         0         2         11         SHTHIT, Si	Liberty vs Vanderbilt 11/19/18 7:00 at Memorial Gym           -1           Total 3-Ptr Rebounds           Representation of the period of the peri	$ \begin{array}{cccccccccccccccccccccccccccccccccccc$	
<ul> <li>Player</li> <li>Andrews, Deshaw</li> <li>Campbell, Alonzo</li> <li>Corsby, Troymain</li> <li>Allen, Khari Jabrie</li> <li>Howard, Maurice</li> <li>Givens, Harold</li> <li>Scott, Jael</li> <li>Wilson, Kobe</li> <li>Robinson</li> <li>Smith, TyQuaylon</li> <li>Johnson, Reginal</li> <li>Brewer, Devon Team</li> <li>Totals</li> <li>FG % 1st Haif: 11-35 3</li> <li>FG % 1st Haif: 11-35 3</li> <li>FG % 1st Haif: 11-35 3</li> <li>FG % 1st Haif: 3-4 7</li> <li>Vanderbilt 79 • 3-0</li> <li>Player</li> <li>SHITTU, Simisola</li> <li>RYAN, Matt</li> <li>LEE, Saben</li> <li>TOYE, Joe</li> <li>GALAND, Darius</li> <li>WETZELL, Yanni</li> <li>ERZMN, Clevon</li> <li>BROWN, Clevon</li> <li>MOSMITH, Aaron</li> </ul>	Alcorn State vs Vanderbilt 11/16/13 7:00 p.m. at Nashville, Tenn. (Memorial Gym) 2 2 2 2 3 5 5 5 5 5 5 5 5 5 5 5 5 5	$ \begin{array}{c c c c c c c c c c c c c c c c c c c $	Liberty vs Vanderbilt 11/19/18 7:00 at Memorial Gym           I           Total 3-Ptr Rebounds           FG-FGA         FF-FFA         Off Def Tot         PF         TP           rell         5-13         3-9         3-6         0         1         1         3         16           anan         3-9         0-3         2-4         1         0         1         2         8           ah         3-9         0-3         2-4         1         0         1         2         8           Ah         3-8         1-4         0-0         1         2         3         3         7           RTIZ, G.         1-3         0-2         0-0         0         1         1         2         2           Lh Myo         4-5         0-0         0-0         0         5         5         2         8           Caleb         1-6         0-1         0-0         0	0 4 1 1 3 1 1 0 1 1 1 0 1 3 1 0 1 3 1 0 0 3 0 0 1 1 2 3 1 0 0 3 0 0 24 1 1 1 2 2 0 0 0 1 2 1 2 0 0 0 1 0 0 1 0 0 0 0 7 9 11 3 8 20 0 0 1 0 0 0 0 7 9 15 4 6 200 0 1 1 0 0 2 0 0 1 0 1 0 0 2 1 0 0 0 1 0 1 0 1 0 1 0 1 0 1 0	
<ul> <li>Player</li> <li>Andrews, Deshaw</li> <li>Campbell, Alonzo</li> <li>Corsby, Troymain</li> <li>Allen, Khari Jabrie</li> <li>Howard, Maurice</li> <li>Givens, Harold</li> <li>Scott, Jael</li> <li>Wilson, Kobe</li> <li>Robinson</li> <li>Smith, TyQuaylon</li> <li>Johnson, Reginal</li> <li>Brewer, Devon</li> <li>Team</li> <li>Totals</li> <li>FG % 1st Half: 11-35 3</li> <li>FG % 1st Half: 13-29 4</li> </ul>	Alcorn State vs Vanderbilt 11/16/13 7:00 p.m. at Nashville, Tenn. (Memorial Gym) 2 Total 3-Ptr Rebounds FG-FGA FG-FGA FT-FTA Off Def Tot PF TP A T r 4-8 2-3 0-1 1 6 7 3 100 0 g 3-11 0-1 5-6 0.0 1 1 3 2 0 g 3-11 0-1 5-6 0.0 1 1 2 2 9 1 g 2-11 1-6 0-0 0 1 1 3 4 2 5 4 g 2-11 1-6 0-0 0 1 2 3 1 2 2 1 1-5 0-1 0-0 3 2 5 4 2 0 0 0-0 0-0 0-0 0 1 1 2 2 1 2 2 1 1-5 0-1 0-0 3 2 5 4 2 0 0 0-0 0-0 0-0 0 0 0 0 0 0 0 0 0 3-9 0-3 0-0 1 1 1 2 2 6 8 0 7 2 21-66 6-22 6-9 12 27 39 18 54 9 1 1.4% 2nd haft: 2-9 22.2 4 21-66 6-22 6-9 12 27 39 18 54 9 1 1.4% 2nd haft: 2-9 22.2 4 21-66 6-22 6-9 12 27 39 18 54 9 1 1.4% 2nd haft: 2-9 22.2 4 Total 3-Ptr Rebounds FG-FGA FG-FGA FT-FTA Off Def Tot PF TP A T r 9 -11 0-0 2-3 1 5 6 0 20 0 4 -9 1-6 0-3 1-2 1 6 7 0 3 4 0 9 3-7 1-2 3-4 0 2 2 10 10 6 9 4-9 1-6 5-6 0 0 4 4 1 14 0 9 1-3 0-0 0-0 0 1 1 1 0 2 0 2-3 0-1 0-0 0 1 1 1 0 2 0 2-3 0-1 0-0 0 1 1 1 0 2 0 2-3 0-1 0-0 0 1 1 1 0 2 0 2 2 4 2 2 4 2 2 4	$ \begin{array}{c c c c c c c c c c c c c c c c c c c $	Liberty vs Vanderbilt 11/19/18 7:00 at Memorial Gym           I           Tota 3-Ptr Rebounds           FG-FGA FG-FGA FT-FTA Off Def Tot         PF         TP           rell         3-9         3-6         0         1         1         3         16           anan         3-9         0-3         2-4         1         0         1         2         8           ah         3-8         1-4         0-0         1         2         3         3         7           RTIZ, G.         1-3         0-2         0-0         0         1         1         2         2         8           Caleb         1-6         0-1         0-0         1         4         2         8           Lymyo         4-5         0-0         0-0         0         5         2         8           Caleb         1-6         0-1         0-0         0         4         4         2           Junyo         4-5         0-0         0-0         0         0         0         0         0         0           Keegan         0-0         0-0         0-0         0         0         0		
<ul> <li>Player</li> <li>Andrews, Deshaw</li> <li>Campbell, Alonzo</li> <li>Crosby, Troymain</li> <li>Allen, Khari Jabrie</li> <li>Howard, Maurice</li> <li>Givens, Harold</li> <li>Scott, Jael</li> <li>Wilson, Kobe</li> <li>Robinson</li> <li>Smith, TyQuaylon</li> <li>Johnson, Reginal</li> <li>Brewer, Devon</li> <li>Totals</li> <li>FG % 1st Half: 11-35</li> <li>FG % 1st Half: 4-13</li> <li>FG % 1st Half: 4-33</li> <li>FT % 1st Half: 3-4</li> <li>Vanderbilt 79 • 3-0</li> <li>Explayer</li> <li>SHITTU, Simisola</li> <li>RYAN, Matt</li> <li>Explayen</li> <li>GARLAND, Darius</li> <li>WESE, Saben</li> <li>TOYE, Joe</li> <li>GARLAND, Darius</li> <li>BROWN, Clevon</li> <li>MCYER, Matthew</li> <li>BROWN, Clevon</li> <li>NESMITH, Aaron</li> <li>Team</li> <li>Totals</li> <li>FG % 1st Half: 13-29</li> <li>AFG % 1st Half: 13-29</li> </ul>	Alcor State v Vanderbilt 11/16/18 7:00 p.m. at Nashville, Tenn. (Memorial Gym) To Forma A Section 2016 and 2017 and	TO         Bik         Stil         Min         ##         Player           0         0         1         21         03         CABBIL, Lo           0         0         9         05         GUMBS, Kei           1         0         1         29         02         28           1         0         1         29         1         PACHECOC           3         0         1         36         31         JAMES, Sco           0         0         3         0         04         06         06         04XTER-BE           0         0         0         3         20         01         HOMESLEY, Or         02         06         064Dell           0         0         0         2         15         FARQUHAR,         0700WELL         070WELL         070WELL         070WEL         070WELL         070WEL         070WEL <td< td=""><td>Liberty vs Vanderbilt 11/19/18 7:00 at Memorial Gym           I           Total 3-Ptr Rebounds           For-FGA         F-F-FA         F-FA         F-FA<td>0 4 1 1 3 1 1 0 1 1 3 1 0 0 30 1 0 0 1 1 1 1 1 2 26 3 1 0 0 24 1 1 1 2 26 3 1 0 0 20 0 0 1 325 0 0 0 0 0 1 9 11 3 8 200 Peadball Rebounds 6 A TO Blk Stl Min 2 5 0 2 30 1 0 0 1 31 4 4 0 1 37 0 2 0 0 28 0 1 0 1 4 1 0 1 28 1 0 0 128 0 1 0 128 1 0 128 1 0 0 28 0 1 0 1 28 0 1 0 0 28 0 1 0 1 28 0 1 0 1 28 0 1 0 0 28 0 1 0 1 28 0 1 0 0 0 28 0 1 0 1 20 0 1 20 0</td></td></td<>	Liberty vs Vanderbilt 11/19/18 7:00 at Memorial Gym           I           Total 3-Ptr Rebounds           For-FGA         F-F-FA         F-FA         F-FA <td>0 4 1 1 3 1 1 0 1 1 3 1 0 0 30 1 0 0 1 1 1 1 1 2 26 3 1 0 0 24 1 1 1 2 26 3 1 0 0 20 0 0 1 325 0 0 0 0 0 1 9 11 3 8 200 Peadball Rebounds 6 A TO Blk Stl Min 2 5 0 2 30 1 0 0 1 31 4 4 0 1 37 0 2 0 0 28 0 1 0 1 4 1 0 1 28 1 0 0 128 0 1 0 128 1 0 128 1 0 0 28 0 1 0 1 28 0 1 0 0 28 0 1 0 1 28 0 1 0 1 28 0 1 0 0 28 0 1 0 1 28 0 1 0 0 0 28 0 1 0 1 20 0 1 20 0</td>	0 4 1 1 3 1 1 0 1 1 3 1 0 0 30 1 0 0 1 1 1 1 1 2 26 3 1 0 0 24 1 1 1 2 26 3 1 0 0 20 0 0 1 325 0 0 0 0 0 1 9 11 3 8 200 Peadball Rebounds 6 A TO Blk Stl Min 2 5 0 2 30 1 0 0 1 31 4 4 0 1 37 0 2 0 0 28 0 1 0 1 4 1 0 1 28 1 0 0 128 0 1 0 128 1 0 128 1 0 0 28 0 1 0 1 28 0 1 0 0 28 0 1 0 1 28 0 1 0 1 28 0 1 0 0 28 0 1 0 1 28 0 1 0 0 0 28 0 1 0 1 20 0	

Last FG - LIBERTY 2nd-00:20, VU 2nd-02:08. Largest lead - LIBERTY by 4 1st-07:31, VU by 17 2nd-06:48. LIBERTY led for 03:16. VU led for 35:21. Game was tied for 01:16.

Officials: Jason Ba Technical fouls: Al Attendance: 9193 
 1st
 2nd
 Total

 29
 25
 54

 37
 42
 79

 Off
 2nd
 Fast

 T/O
 Chance
 Break
 Bench

 1
 15
 2
 17

 12
 2
 16
 20
 Score by periods In Paint 22 42 Points ALCN VU Alcorn State Vanderbilt Last FG - ALCN 2nd-03:46, VU 2nd-00:18. Largest lead - ALCN None, VU by 25 2nd-00:18. ALCN led for 00:00. VU led for 39:00. Game was tied for 01:00. Score tied - 2 times. Lead changed - 0 times.

www.vucommodores.com

# @VandyMBB

Score tied - 3 times. Lead changed - 4 times.

6-13 5-10 2-5 3-4

1-2 0-1

0-1

8-18

Total 3-Ptr

 FG % 1st Half:
 15-28
 53.6%
 2nd half:
 10-28
 35.7%

 3FG % 1st Half:
 9-15
 60.0%
 2nd half:
 3-9
 33.3%

 FT % 1st Half:
 2-2
 100.0
 2nd half:
 13-18
 72.2%

Ŵ

# 2018-19 Box Scores



## Player

25

00

01 04

13

02

11

15 23 WHITTINGTON, Philip

AVERY, Jalen

DULING, BJ HARRIS, Kain

Team

Totals

## Plaver

11

32

00

02

10

03

13

15

24

WILLIAMSON, CI

WILLIAMSON, CJ WILLIAMS, Antonio PETERSON, Mitch

ROBERTS, Anthony

WALKER, Jaylin

Vanderbilt 75 • 4-1

Official Basketball Box Score -- Game Totals -- Final Statistics Kent State vs Vanderbilt 11/23/18 4 p.m. at Nashville, Tenn. (Memorial Gym)

 FG-FGA
 FG-FGA
 FT-FTA
 Off
 Def
 Tot
 PF

 0-2
 0-0
 0-4
 2
 4
 6
 5

 6-13
 4-8
 2-2
 0
 1
 1
 1

5-6 4-4 2-2

0-0

0-0 2-2 0

FG-FGA FG-FGA FT-FTA Off Def Tot PF

Rebounds

5 3

1

Game: 25-56 44.6% Game: 12-24 50.0% Game: 15-20 75.0%

Rebounds

4 20 24 20

8

0

1 0 2 0

0

4 4

1

3 2

0 0

TP

0

1 2 0 0 2 0

3 2 3

2 0 1 0

0 02 0 1

77 15

TP

A TO Blk Stl

2 1

1

8

0 1 0

1 0

A TO Blk Stl Min

0

1 0 0 1 14

0

0

2 2 200

Fast Break 12 9

3-Ptr Total

3-6 0-0

1-1

0-1

0-1

0-0 4-7

25-56 12-24 15-20

0-1

Min

18

39

31 29 23

15

11 30

Deadball Rebounds 3,1

31 29

31

11 21

6 23

Deadball Rebounds 6

Bench 24 17

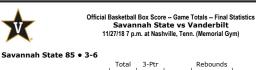
⊕

0 0 0

2

4

5 13 200



			Total	3-Ptr		Re	bour	nds							
##	Player		FG-FG	A FG-FG	FT-FTA	Off	Def	Tot	PF	TP	Α	то	Blk	Stl	Min
00	HARPER, Tyrell	f	2-7	1-4	0-0	0	0	0	4	5	1	5	0	5	21
04	GRANT JR., John	f	1-8	0-5	0-0	1	0	1	2	2	0	0	0	1	17
12	SMITH, Jahlin	f	4-10	1-5	2-4	1	4	5	0	11	1	2	0	0	22
03	SELLERS,Zach	q	4-13	3-7	0-0	1	0	1	2	11	3	3	0	2	31
11	DOTSON, Jaquan	g	5-9	5-9	2-2	0	2	2	3	17	1	0	0	1	35
01	SMITH,Zaquavian		2-4	2-3	0-0	1	0	1	2	6	0	1	0	0	12
02	JOSEPH, Collins		8-10	3-5	2-3	2	1	3	0	21	5	2	0	0	22
05	HANSEN, Romani		0-5	0-2	3-4	2	3	5	4	3	3	0	2	3	18
10	SAEED,Adam		4-9	1-3	0-1	1	4	5	1	9	1	5	0	0	22
	Team					2	2	4				1			
	Totals		30-75	16-43	9-14	11	16	27	18	85	15	19	2	12	200
3FC FT	5 % 1st Half:         14-36         38.9%           5 % 1st Half:         6-24         25.0%           7 % 1st Half:         3-5         60.0%	6 2nd		.6-39 41 .0-19 52 6-9 66	.6% Gar	ne: 1 ne: 1 ne:	16-43	3 37							Deadball Lebounds 2
Va	nderbilt 120 • 5-1		-												
			Total	3-Ptr	1	1	bour								
##	Player				A FT-FTA		Def			TP			Blk		
11	SHITTU, Simisola	f	6-7	0-1	5-6	1	2	3	2	17	5	5	0	0	19
15	BROWN, Clevon	f	1-2	0-0	2-2	0	1	1	0	4	0	0	4	1	20
32	RYAN, Matt	f	3-8	3-8	2-2	1	2	3	0	11	3	3	0	0	20
00	LEE, Saben	g	4-6	0-1	3-5	1	3	4	1	11	4	0	0	3	20
02	TOYE, Joe	g	5-6	3-3	0-0	0	2	2	3	13	1	0	1	1	13
01	WETZELL, Yanni		5-7	2-2	3-4	1	6	7	1	15	2	2	1	1	23
03	EVANS, Maxwell		6-9	2-4	2-2	1	3	4	1	16	3	3	1	0	26
13	MOYER, Matthew		4-9	2-5	0-0	3	3	6	0	10	5	2	1	0	24
14	RICE, Isaiah		0-0	0-0	0-0	0	0	0	0	0	0	1	0	0	3
24	NESMITH, Aaron		7-12	2-5	4-4	2	11		4	20	3	3	2	3	29
30	HUNT, Mac		1-1	1-1	0-0	0	0	0	0	3	1	0	0	0	3
	Team		42.67	15.20	21.25	2	4	6	12	120	27	1	10		200
	Totals		42-67	15-30	21-25	12	37	49	12	120	27	20	10	9	200
3FC	6 % 1st Half: 23-37 62.29 6 % 1st Half: 6-15 40.09 7 % 1st Half: 13-17 76.59	6 2nd	i half: 1 i half: i half:		.0% Gar	ne: 4 ne: 1 ne: 1	15-30	50	.0%						Deadball Bebounds 1
Tech	cials: Pat Adams, Brian Shey nnical fouls: Savannah State ndance: 8271			rbilt-None											
	ore by periods	1st	2nd '	Fotal			Poin	to	In Pain	0 t T/		2nd		ast	Bench

Sc 
 37
 48
 85

 65
 55
 120
 Savannah State Vanderbilt



Last FG - SSUM 2nd-02:04, VU 2nd-00:31. Largest lead - SSUM by 1 1st-16:32, VU by 43 2nd-04:53. SSUM led for 00:23. VU led for 39:26. Game was tied for 00:11.



		-													
			Total	3-Ptr		Reb	oun	ds .							
##	Player		FG-FGA	FG-FGA	FT-FTA	Off	Def	Tot	PF	TP	Α	то	Blk	Stl	Min
22	SCURRY, Reggie	f	6-9	0-0	2-6	4	3	7	3	14	0	4	1	0	24
25	GAMBLE, Karl	f	3-10	0-2	0-3	4	4	8	3	6	0	1	2	1	29
03	SIMS, Donovan	g	1-3	0-2	0-0	0	1	1	3	2 5	2	1	0	0	21
10	JOHNSON, Jayce	g	1-9	0-2	3-6	1	3	4	2	5	2	1	0	0	33
55	GREEN, Antonio	g	6-16	2-8	4-4	1	3	4	1	18	1	3	0	1	32
00	CRUMP, Anthony		0-0	0-0	0-0	0	1	1	2	0	0	2	0	0	10
01	FARQUHAR, Junior		2-5	0-0	0-0	0	1	1	2	4	3	1	1	1	20
04	HAWTHORNE, James		0-0	0-0	0-0	1	0	1	2	0	0	0	0	0	10
11	MOSLEY, Lawrence		0-0	0-0	0-0	0	0	0	0	0	0	0	0	0	1
14	MILLER, Chase		0-0	0-0	0-0	0	0	0	0	0	0	0	0	0	1
15	MASSENBURG, TJ		1-3	0-0	0-0	1	2	3	0	2	0	1	0	0	17
24	BUTLER Jr., Darnell		0-1	0-0	0-0	0	0	0	1	0	0	0	0	0	1
35	LEWIS, Kydjana		0-0	0-0	0-0	0	0	0	0	0	0	0	0	0	1
	Team					2	0	2							
	Totals		20-56	2-14	9-19	14	18	32	19	51	8	14	4	3	200
50	5 % 1st Half: 8-26 30.8%	200	half: 12	-30 40.0	194 Con	ne: 2	0 54		.7%						Deadball
	5 % 1st Half: 0-6 0.0%			-8 25.0			2-14		.3%						ebounds
	5 % 1st Half: 5-13 38.5%			-6 66.7			9-19		.4%						4,2
Va	nderbilt 79 • 6-2														

٧a															
			Total	3-Ptr		Reb	oun	ids _							
##	Player		FG-FGA	FG-FGA	FT-FTA	Off	Def	Tot	PF	TP	Α	то	Blk	Stl	Min
11	SHITTU, Simisola	f	6-13	0-3	3-4	2	4	6	3	15	0	2	0	1	21
13	MOYER, Matthew	f	4-6	2-3	4-4	1	1	2	2	14	1	1	1	0	20
32	RYAN, Matt	f	3-5	2-4	1-1	0	0	0	0	9	2	1	0	0	21
00	LEE, Saben	g	2-9	1-3	2-2	0	4	4	1	7	3	0	0	2	28
)2	TOYE, Joe	g	2-3	0-0	2-2	1	2	3	3	6	0	3	0	1	22
01	WETZELL, Yanni		1-3	1-2	2-2	1	2	3	1	5	1	4	1	2	17
3	EVANS, Maxwell		3-8	1-3	2-2	2	2	4	2	9	3	1	0	0	22
14	RICE, Isaiah		0-0	0-0	0-0	0	0	0	0	0	0	0	0	0	1
15	BROWN, Clevon		2-4	1-1	0-0	0	2	2	3	5	1	1	1	0	21
24	NESMITH, Aaron		3-4	1-2	2-2	0	8	8	1	9	2	0	2	1	26
30	HUNT, Mac		0-0	0-0	0-0	0	0	0	0	0	0	0	0	0	1
	Team					3	3	6							
	Totals		26-55	9-21	18-19	10	28	38	16	79	13	13	5	7	200
FC	% 1st Half: 11-26 42.3%	200	half: 15	-29 51.7	% Gan	ne: 2	6-55	5 47	.3%					г	Deadball
	6 % 1st Half: 5-9 55.6%			-12 33.3		ne: 9			.9%						ebound
FT	% 1st Half: 15-15 100.0	2nd	d half: 3	-4 75.0	)% Gan	ne: 1	8-19	9 94	.7%						0
Sec.	ials: Pat Adams, Byron Jarret	- 0-	ort Lonov												
	lais. Fat Auditis, byton Jarret														

Technical fouls: Middle Tennessee-None. Vanderbilt-None. Attendance: 8513

ore by periods	1st	2nd	Total		In	Off	2nd	Fast	
iddle Tennessee	21	30	51	Points	Paint	T/0	Chance	Break	B
anderbilt	42	37	79	MT VU	28 34	9 17	14 18	12	
ast FG - MT 2nd-02:30, VU 2n argest lead - MT by 1 1st-17:0 T led for 01:52. VU led for 36	04, VU by 3						- 1 time. ged - 2 ti		

SHITTU, Simisola RYAN, Matt LEE, Saben TOYE, Joe 8-15 3-5 4-5 0-0 6 4 4 20 8 13 3 2 5 5 2 1 3 0 2-4 5 5 6 0 2 4 3 2 0 6 2 0 4-10 1-4 4-8 6-11 0-4 3-5 0 6 15 1 1-1 1-1 3-7 GARLAND, Darius 0-0 0-0 0 0 2 8 2 0 5 WETZELL, Yanni EVANS, Maxwell MOYER, Matthew BROWN, Clevon 0-0 1-1 0-0 1-4 1 2 0 0 1 2-2 0-0 2 3 1 0-1 0-1 1 3 3 6 2 3 1 4 1 0 0-2 0-0 0 0 0 NESMITH, Aaron 1-5 1-3 2-3 2 1 Team Totals 27-58 5-18 16-27 15 29 44 18 75 15 15 FG % 1st Half: 10-29 34.5% 2nd half: 17-29 58.6% Game: 27-58 46.6% 3FG % 1st Half: 2-9 22.2% 2nd half: 3-9 33.3% Game: 5-18 27.8% FT % 1st Half: 12-17 70.6% 2nd half: 4-10 40.0% Game: 16-27 59.3% Officials: Todd Austin, John Hampton, Hunter Allen Technical fouls: Kent State-WILLIAMSON, CJ. Vanderbilt-None. Attendance: 9061 
 1st
 2nd
 Total

 41
 36
 77

 34
 41
 75
 In Paint 24 42 2nd Chance 3 14 Score by periods Off T/O 16 11 Points KENT Kent State Vanderbilt VU Last FG - KENT 2nd-01:33, VU 2nd-00:03. Largest lead - KENT by 13 1st-13:03, VU by 2 1st-19:43. KENT led for 34:25. VU led for 00:57. Game was tied for 04:38. Score tied - 4 times. Lead changed - 5 times. Official Basketball Box Score -- Game Totals -- Final Statistics Vanderbilt vs NC State 12/01/18 5:00 PM at AmericanAirlines Arena, Miami, Fla. Vanderbilt 65 • 5-2 3-Ptr Total Rebounds 
 FG-FGA
 FG-FGA
 FT-FTA
 Off Def
 Tot
 PF
 TP
 A
 TO
 Blk
 Stl
 Min

 r
 6-12
 0-2
 3-5
 2
 4
 6
 3
 15
 2
 3
 1
 33

 r
 0-2
 1
 1
 1
 1
 1
 1
 1
 1
 1
 1
 1
 1
 1
 1
 1
 1
 1
 1
 1
 1
 1
 1
 1
 1
 1
 1
 1
 1
 1
 1
 1
 1
 1
 1
 1
 1
 1
 1
 1
 1
 1
 1
 1
 1
 1
 1
 1
 1
 1
 1
 1
 1
 1
 1
 1
 1
 1
 1
 1
 1
 1
 1
 1
 1
 1
 1
 1
 1
 1
 1
 1
 1
 1
 1
 1
 1</t ## Player 11 SHITTU, Simisola

15	BROWN, Clevon	t	2-2	0-0	0-2	1	1	21	3	4	2	1	1	1	10
32	RYAN, Matt	f	3-9	1-5	2-2	2	3	5	0	9	0	3	0	1	21
00	LEE, Saben	g	3-7	0-0	9-13	0	1	1	3	15	3	2	0	0	32
02	TOYE, Joe	g	0-6	0-4	1-2	0	1	1	2	1	0	0	1	0	26
01	WETZELL, Yanni		1-5	0-3	0-2	0	3	3	2	2	0	0	0	0	13
03	EVANS, Maxwell		4-7	1-3	1-2	2	1	3	3	10	1	2	0	0	20
13	MOYER, Matthew		0-2	0-1	0-0	2	2	4	1	0	0	0	1	0	14
24	NESMITH, Aaron		3-6	1-4	2-2	3	2	5	4	9	1	1	1	1	25
	Team					0	3	3							
	Totals		22-56	3-22	18-30	12	21	33	21	65	9	12	7	4	200
3F0	5 % 1st Half: 12-27 44.4% 5 % 1st Half: 1-9 11.1% 7 % 1st Half: 9-13 69.2%	2nd	d half: 10 d half: 2- d half: 9-	13 15.4	1% Gan	ne: 2 ne: 3 ne: 1	3-22	13	.6%						Deadball ebounds 6

Rebounds

 Off
 2nd
 Fast

 T/O
 Chance
 Break

 11
 11
 7

 12
 18
 2

Score tied - 0 times. Lead changed - 0 times

Bench 21 37

NC State 80 • 7-1

			Total	510			oun	us .							
##	Player		FG-FGA	FG-FGA	FT-FTA	Off [	Def	Tot	PF	TP	Α	то	Blk	Stl	Min
33	WALKER, Wyatt	f	2-2	0-0	0-0	1	3	4	5	4	1	2	0	0	18
02	DORN, Torin	g	4-8	0-1	2-3	1	6	7	2	10	0	2	0	0	32
10	BEVERLY, Braxton	g	1-7	1-3	1-2	0	3	3	2	4	3	1	0	0	30
11	JOHNSON, Markell	g	7-10	1-2	4-6	3	3	6	3	19	7	2	0	0	26
24	DANIELS, Devon	g	2-5	1-3	1-2	0	1	1	3	6	0	1	0	1	14
00	FUNDERBURK, DJ		5-10	0-1	6-7	3	2	5	4	16	1	1	0	1	22
04	HELLEMS, Jericole		4-10	1-2	0-0	1	2	3	2	9	2	0	0	0	23
05	LOCKETT, Eric		0-0	0-0	0-0	0	0	0	0	0	0	0	0	0	7
13	BRYCE, CJ		4-11	1-3	0-0	1	5	6	1	9	2	2	0	0	24
55	HARRIS, Blake		1-1	0-0	1-2	0	1	1	2	3	0	1	0	1	4
	Team					7	3	10							
	Totals		30-64	5-15	15-22	17	29	46	24	80	16	12	0	3	200
3FC Fl Offic Tech	6 % 1st Half: 1-5 20.0%	2nd 2nd sor	l half: 6- , Vlad Tao	-10 40.0 -10 60.0 ial	% Gan	ne: 3 ne: 5 ne: 1	-15	33	.9% .3% .2%						Deadball ebounds 2

Total 3-Ptr

2018 Air Force Reserve HoopHall Invitational presented by Citi

#### 1st 2nd Total 34 31 65 46 34 80 Score by periods Points VU ST Paint 36 30 Vanderbilt NC State

Last FG - VU 2nd-01:01, ST 2nd-00:18. Largest lead - VU None, ST by 16 2nd-01:49. VU led for 00:00. ST led for 39:03. Game was tied for 00:54.

# 2018-19 Box Scores

Vanderbilt 58 • 7-3



Official Basketball Box Score -- Game Totals -- Final Statistics Arizona State vs Vanderbilt 12/17/18 6 p.m. at Nashville, Tenn. (Memorial Gym)



#### Arizona State 65 • 8-2

#### 3-Ptr Total Rebounds FG-FGA FG-FGA FT-FTA Off Def Tot PF 3-12 1-4 0-0 3 5 8 3 2-4 0-0 5-6 2 3 5 1 TP ## Player A TO Blk Stl Min 2 0 1 0 30 22 14 Lawrence,Kimani 8 5 14 1 3 3 1 7 9 10 9 14 0 7 1 0 1 0 2-4 3-6 3-13 White,Romello 23 0-1 2-4 1-5 3-4 2-3 2-2 3 3 0 0 3 1 1 0 0 33 29 29 Cheatham, Zylan 1 0 13 45 1 3 0 1 0 1 1 0 Dort,Luguentz 00 1 01 Martin, Remy 3-12 1 1 2 5 0 0 0 4 1 3 3 3 4 2 1 4 4-10 0-0 2-4 0-0 4-4 0-1 0 2 1 25 12 Edwards,Rob 3 0 0 0 02 32 Lake, De'Quon 1 0 Cherry, Taeshon Team 3-8 1-6 0-0 1 1 0 20 35 21-65 7-24 16-20 13 29 42 19 65 9 10 4 200 1 Totals FG % 1st Half: 11-33 33.3% 2nd half: 10-32 31.3% Game: 21-65 32.3% 3FG % 1st Half: 3-11 27.3% 2nd half: 4-13 30.8% Game: 7-24 29.2% FT % 1st Half: 3-4 75.0% 2nd half: 13-16 81.3% Game: 16-20 80.0% Deadball Rebounds Vanderbilt 81 • 7-2 Total 3-Ptr Rebounds A TO Blk Stl Min 4 2 0 1 37 0 1 0 0 10 1 0 0 0 24 3 4 0 0 29 0 0 0 2 23 1 1 2 0 31 TP 9 0 ## Player 11 SHITTU, Simisola FG-FGA FG-FGA FT-FTA Off Def Tot 4-10 0-1 1-2 0 7 7 PF 0-1 0 0 0 1 11 13 SHITTU, Simisola MOYER, Matthew RYAN, Matt LEE, Saben TOYE, Joe WETZELL, Yanni 0-2 0-2 0-0 0 0 1 2-9 1-2 3-4 1-2 2-3 0-0 1 2 3 3 11 14 11 0 0 0 2 32 2-11 5-6 0 2 0 0 0 24 29 23 21 17 12 27 1 5 1 4 4 1 1 5 2 5 4 2 5 8 2-3 4-8 9-12 00 0-0 5-5 02 3-5 3-5 1-1 01 12 1 3 0 1 12 8 3 13 EVANS, Maxwell BROWN, Clevon 0-0 1-2 0 2 3 0 1 0 1 03 15 1 1 24 NESMITH, Aaron 5-10 3-5 0-2 1 4 5 1 0 1 0 Team 3 3 200 24-55 12-28 21-29 81 13 10 Totals 32 39 18 4 FG % 1st Half: 14-34 41.2% 2nd half: 10-21 47.6% 3FG % 1st Half: 6-16 37.5% 2nd half: 6-12 50.0% FT % 1st Half: 0-2 0.0% 2nd half: 21-27 77.8% Game: 24-55 43.6% Game: 12-28 42.9% Game: 21-29 72.4% Deadball Rebounds Officials: Doug Sirmons, Keith Kimble, Michael Roberts Technical fouls: Arizona State-Dort,Luguentz. Vanderbilt-None. Attendance: 9271

ore by periods	1st	2nd	Total		In	Off	2nd	Fast	
rizona State	28	37	65	Points	Paint	T/O	Chance	Break	В
anderbilt	34	47	81	ASU VU	24 24	6	11	4	

ASU led for 14:50. VU led for 24:07. Game was tied for 01:02.

V	12/29	Tenne	Box Scor ssee St p.m. at Na	ate vs '	Van	dert	oilt		cs					D
		Total	3-Ptr		Rel	ooun	ds							
Player		FG-FGA	FG-FGA	FT-FTA	Off	Def	Tot	PF	TP	А	то	Blk	Stl	Min
EGBUTA, Emmanuel	f	2-4	0-0	2-6	4	1	5	5	6	0	1	0	0	12
CHAFFEE JR., Stokley	f	2-5	0-0	5-6	2	6	8		9	1	1	1	1	27
CHANEY, Armani	g	6-8	4-4	0-0	0	3	3	2	16	3	0	0	2	26
DAVIS, Tripp	g	2-7	1-5	0-0	0	1	1	3	5	0	0	0	0	19
McKNIGHT, Kamar	g	3-16	2-6	2-2	1	4	5	2	10	2	3	0	0	31
LITTLEJOHN, Michael		2-9	2-6	0-0	0	0	0	1	6	1	0	0	0	19
FITPATRICK-DORSEY		4-8	1-2	7-8	0	4	4	2	16	1	3	0	0	27
MOORE, Damarri		0-1	0-0	2-4	0	3	3	2	2	2	1	2	1	18
CUMMINGS, Daniel		0-0	0-0	0-0	0	0	0	0	0	0	0	0	0	5
HENDERSON, DaJion		3-5	0-0	0-0	2	2	4	3	6	0	2	0	0	16
Team					1	1	2							
Totals		24-63	10-23	18-26	10	25	35	23	76	10	11	3	4	200

 FG % 1st Half:
 12-33
 36.4%
 2nd half:
 12-30
 40.0%
 Game:
 24-63
 38.1%

 3FG % 1st Half:
 7.5
 45.7%
 2nd half:
 3-8
 37.5%
 Game:
 10-23
 43.5%

 FT % 1st Half:
 4-6
 6.5.7%
 2nd half:
 14-8
 37.5%
 Game:
 12-23
 43.5%

#### Vanderbilt 95 • 8-3

Те

##

30 00 10

11 01

03 04

22

23

			Total	3-Ptr		Reb	ooun	ds							
##	Player		FG-FGA	FG-FGA	FT-FTA	Off	Def	Tot	PF	TP	Α	то	Blk	Stl	Min
01	WETZELL, Yanni	f	1-4	0-2	2-2	0	0	0	3	4	0	1	1	3	25
11	SHITTU, Simisola	f	2-9	0-1	6-7	1	7	8	2	10	1	3	0	0	27
32	RYAN, Matt	f	3-8	2-6	0-0	1	2	3	2	8	0	0	0	0	22
00	LEE, Saben	g	8-9	0-1	7-9	1	3	4	0	23	3	2	0	1	27
02	TOYE, Joe	g	6-11	4-8	2-4	1	2	3	0	18	0	1	1	0	23
03	EVANS, Maxwell		2-5	1-3	5-6	0	2	2	1	10	4	0	0	1	19
13	MOYER, Matthew		3-4	1-2	3-4	2	2	4	3	10	0	1	0	0	23
15	BROWN, Clevon		1-1	0-0	1-2	1	5	6	3	3	1	0	2	0	13
24	NESMITH, Aaron		3-7	1-4	2-2	0	5	5	4	9	2	0	1	0	21
	Team					0	5	5				1			
	Totals		29-58	9-27	28-36	7	33	40	18	95	11	9	5	5	200
3FG	6 % 1st Half: 3-13 23.1%	2nd	i half: 15 i half: 6- i half: 19	14 42.9	% Gan	ne: 2 ne: 1 ne: 2	9-27	33	.0% .3% .8%						Deadball ebounds 5
Offic	ials: Brian Shey, Jason Baker,	Joł	nn Hampto	on											

Technical fouls: Tennessee State-None. Vanderbilt-None Attendance: 9505

ore by periods	1st	2nd	Total		In	Off	2nd	Fast	
ennessee State	35	41	76	Points	Paint	T/0	Chance	Break	Bench
anderbilt	40	55	95	TSUMBB VU	24 32	10 17	14 15	2 8	30 32
ast FG - TSUMBB 2nd-00:53, VL argest lead - TSUMBB by 10 1st SUMBB led for 11:34, VU led for	-13:05,	VU by					- 1 time. ged - 4 ti		

vanderbilt 58 • 7-3														
		Total	3-Ptr		Reb	ouno	ds .							
## Player	F	FG-FGA	FG-FGA	FT-FTA	Off	Def '	Tot	PF	TP	Α	TO	Blk	Stl	Min
11 SHITTU, Simisola	f	3-9	0-0	4-4	0	7	7	3	10	2	1	0	0	27
13 MOYER, Matthew	f	0-2	0-2	0-0	0	1	1	3	0	0	0	1	1	9
32 RYAN, Matt	f	4-8	4-7	2-3	0	4	4	4	14	0	2	0	0	29
00 LEE, Saben	g	1-5	0-3	6-6	1	1	2	1	8	4	3	1	0	22
02 TOYE, Joe	g	3-7	3-6	2-3	0	2	2	3	11	2	3	0	0	24
01 WETZELL, Yanni		3-6	0-2	2-2	3	6	9	3	8	0	2	0	0	29
03 EVANS, Maxwell		0-3	0-1	5-9	0	2	2	0	5	2	2	0	0	24
15 BROWN, Clevon		1-1	0-0	0-0	1	0	1	0	2	0	0	0	0	13
24 NESMITH, Aaron		0-6	0-4	0-0	1	4	5	5	0	1	2	0	1	23
Team					0	2	2							
Totals		15-47	7-25	21-27	6	29	35	22	58	11	15	2	2	200
3FG % 1st Half: 3-13 23.1% 2	2nd	half: 4-	-21 33.3 -12 33.3 -23 87.0	3% Gan	ne: 1 ne: 1 ne: 2	7-25	28	.9% .0% .8%						Deadball ebounds 3,1
		Total	3-Ptr		Reb	oun	ds							
## Player	l F	FG-FGA	FG-FGA	FT-FTA	Off	Def '	Tot	PF	TP	А	то	Blk	Stl	Min
14 MAWIEN, Makol	f .	7-10	1-1	0-0	2	3	5	4	15	0	0	1	0	29
20 SNEED, Xavier	f	2-11	1-4	2-2	2	7	9	3	7	4	0	0	1	31
02 DIARRA, Cartier	9	2-6	2-3	4-6	1	6	7	2	10	1	1	1	1	32
03 STOKES, Kamau	q	2-8	0-4	8-12	Ô	2	2	2	12	5	4	Ô	Ō	35
05 BROWN, Barry	9	5-12	1-3	1-2	0	5	5	5	12	2	1	0	3	34
00 McGUIRL, Mike	1	3-6	0-2	0-0	0	2	2	0	6	1	0	0	1	19
01 NEAL-WILLIAMS, Shau	Т	0-0	0-0	0-0	0	0	0	0	0	0	0	0	0	0+
21 LOVE III, James		0-0	0-0	0-0	0	0	0	0	0	0	0	0	0	0+
23 TRICE, Austin	Т	3-5	0-0	1-5	0	2	2	3	7	0	1	0	1	15
34 STOCKARD III, Levi		0-0	0-0	0-0	0	0	0	0	0	0	0	0	0	5
Team					2	0	2							
Totals		24-58	5-17	16-27	7	27	34	19	69	13	7	2	7	200
3FG % 1st Half: 3-10 30.0% 2	2nd	half: 2	-29 41.4 -7 28.6 -23 56.5	5% Gan	ne: 2 ne: 1 ne: 1	5-17	29	.4%						Deadball ebounds 8,2
Officials: Joe DeRosa, Byron Jarrett Technical fouls: Vanderbilt-None. K Attendance: 14062 Ninth Wildcat Classic at the Sprint O	ansa	as State-												
Score by periods 1s		2nd To	otal					In	0	ff	2nd	Fa	st	
Vanderbilt 20														
Kansas State 30	) :	38 5	58 59			Point VU	s	Paint 16	T/	0 0	Chanc 4	e Bre		Bench 15

Official Basketball Box Score -- Game Totals -- Final Statistics

Vanderbilt vs Kansas State 12/22/18 6:01 p.m. CT at Kansas City, Mo. - Sprint Center

Kansas State Last FG - VU 2nd-00:53, KS 2nd-03:10. Largest lead - VU None, KS by 22 2nd-11:02. VU led for 00:00. KS led for 39:46. Game wa

was tied for 00:13.





Score tied - 0 times. Lead changed - 0 times

#### UNC Asheville 59 • 2-12 3-Ptr Total Rebounds ## Player 00 GILMORE, Donovan FG-FGA FG-FGA FT-FTA Off Def Tot TP TO Blk Stl Min 0 13 PF 3-4 0-0 1-1 0 1 5 3 0 4 0 0 3 7 7 5 3 0 0 1 0 0 0 0 0 0 0 0 0 3-4 3-9 2-7 1-2 5-14 2-3 5-11 1 1 1 28 30 17 22 JUDE, Coty 03 JONES, Tajion 1-4 1-3 0-0 0-0 3 0 4 1 1 2 6 2 2 2 2 1 0 1 0 2 0 1 11 SEEGARS, Jalen 1-2 0-0 0 13 7 17 BAKER, DeVon WORTHY, Cress 1-2 0-1 2-3 3-3 33 19 1 1 1 1 20 01 1 5 g 3 1 0 04 THORPE, LJ 3-6 4-4 1 2 3 1 4 0 0 2 0 21 17 LAWSON, Luke HEATH, Deacon 0-2 0-0 0-1 0-0 0-0 0-0 14 0 1 0 1 0 0 0 3 19 30 0 0 34 PECK, Jeremy 0-1 0-0 0-0 0 0 0 0 0 Team 0 4 200 21-53 7-19 10-11 6 14 20 27 59 7 0 16 Totals FG % 1st Half: 12-29 41.4% 2nd half: 3FG % 1st Half: 5-11 45.5% 2nd half: FT % 1st Half: 5-5 100.0 2nd half: 9-24 2-8 5-6 37.5% 25.0% 83.3% Game: Game: Game: 21-53 39.6% 7-19 36.8% 10-11 90.9% Deadball Rebounds 0

**UNC Asheville vs Vanderbilt** 12/31/18 1 p.m. at Nashville, Tenn. (Memorial Gym)

#### Vanderbilt 90 • 9-3

Deadball Rebounds 4

			Total	3-Ptr		Reb	oun	ds							
##	Player		FG-FGA	FG-FGA	FT-FTA	Off	Def	Tot	PF	TP	Α	то	Blk	Stl	Min
01	WETZELL, Yanni	f	5-6	0-0	6-7	1	5	6	2	16	1	1	2	0	23
11	SHITTU, Simisola	f	5-7	0-0	7-9	3	6	9	1	17	4	4	1	1	30
32	RYAN, Matt	f	7-14	3-9	2-2	1	3	4	3	19	2	1	0	0	30
00	LEE, Saben	g	2-3	0-0	7-8	0	2	2	3	11	4	1	0	1	27
02	TOYE, Joe	g	2-5	0-3	5-6	2	0	2	4	9	0	2	0	2	19
03	EVANS, Maxwell		1-4	0-2	3-5	3	0	233	0	5	1	1	0	0	16
13	MOYER, Matthew		1-2	0-0	1-2	3	0		0	3	1	0	1	0	10
14	RICE, Isaiah		0-0	0-0	0-0	0	0	0	0	0	0	0	0	0	1
15	BROWN, Clevon		1-1	0-0	0-0	1	2	3	0	2	0	1	3	0	16
24	NESMITH, Aaron		2-5	2-5	0-1	0	7	7	2	6	3	2	0	0	27
30	HUNT, Mac		1-1	0-0	0-0	0	0	0	0	2	0	0	0	0	1
	Team					0	2	2							
	Totals		27-48	5-19	31-40	14	27	41	15	90	16	13	7	4	200
3FG FT Offic Tech	9 % 1st Half: 14-26 53.8% 9 % 1st Half: 2-10 20.0% 9 % 1st Half: 10-13 76.9% cials: Jeffrey Anderson, Todd nnical fouls: UNC Asheville-N ndance: 8350	2nd 2nd Aust	i half: 21	-9 33.3 -27 77.8 orke	% Gan	ne: 2 ne: ! ne: 3	5-19	26	.3% .3% .5%						Deadball ebounds 2
	re by periods	1st		otal					In	0		2nd		st	
UNC	C Asheville	34		59			Point AVL	S	Paint 16	T/ 1		hanci 7	e Bre		Bench 24
Van	derbilt	40	50 9	90			VU		38	2		14			18

Last FG - AVL 2nd-07:01, VU 2nd-00:24. Largest lead - AVL by 5 1st-13:29, VU by 31 2nd-00:24. AVL led for 04:52, VU led for 32:23, Game was tied for 02:45.

Total

 FG % 1st Half:
 13-31
 41.9%
 2nd half:
 15-26
 57.7%
 Game:
 28-57
 49.1%

 3FG % 1st Half:
 4-10
 40.0%
 2nd half:
 2-8
 25.0%
 Game:
 6-18
 33.3%

 FT % 1st Half:
 5-7
 71.4%
 2nd half:
 14-15
 93.3%
 Game:
 19-22
 86.4%

3-Ptr

28-57 6-18 19-22

# 2018-19 Box Score



Deadball Rebounds 3

Ŵ

Official Basketball Box Score -- Game Totals -- Final Statistics Ole Miss vs Vanderbilt 01/05/19 7:30 p.m. at Nashville, Tenn. (Memorial Gym)

Rebounds

8 28 36 21

TP

81 15 12

Score tied - 10 times. Lead changed - 13 times.



6

6 200

Deadball Rebounds 2

	Scores													
7	V	Basketball Va /19 6:30 PM	anderbi	lt vs Ge	eorg	ia			cs				6	D
Va	nderbilt 63 • 9-5, 0-2	Total	3-Ptr		Pol	ooun	de							
##	Player		FG-FGA	ET-ETA		Def		PF	TP	Δ	то	Blk	Sti	Min
01	WETZELL, Yanni f	3-7	1-2	1-1	3	2	5	1	8	0	1	0	0	22
11	SHITTU, Simisola f	5-15	0-0	0-2	4	10	14	1	10	3	2	1	1	28
24	NESMITH, Aaron f	3-10	1-6	2-4	5	3	8	4	9	0	2		2	29
32	RYAN, Matt f		1-6	0-0	0	1	1	3	3	1	0	0	0	18
00	LEE, Saben g	4-9	1-1	3-3	0	2	2	2	12	2	2	0	2	28
02	TOYE, Joe	2-9	0-4	2-2	0	0	0	3	6	1	0	0	0	28
03	EVANS, Maxwell	3-7	2-5	2-2	0	4	4	3	10	1	1	0	2	25
13	MOYER, Matthew	2-6	0-1	1-1	1	0	1	2	5	0	1	0	1	17
15	BROWN, Clevon	0-1	0-0	0-0	0	1	1	1	0	0	1	0	0	5
	Team				5	0	5	1						
	Totals	23-70	6-25	11-15	18	23	41	21	63	8	10	2	8	200
3FC F	G % 1st Half: 3-10 30.0% 2n		-35 28.6 -15 20.0 -7 100	% Gan	ne: 2 ne: 1 ne: 1	6-25	24	.9% .0% .3%						eadball ebounds
														2
Ge	orgia 82 • 5-5, 1-1	Total	3-Ptr		Rel	ooun	ds							2
	-	Total	3-Ptr	FT-FTA		boun Def		PF	тр	Δ	то	Bik	Sti	-
##	Player	FG-FGA	FG-FGA		Off	Def	Tot	PF	TP 19			Blk 2		Min
	Player HAMMONDS, RAYSHAU f			FT-FTA 5-5 3-7			Tot 6	PF 3 4	TP 19 9	A 0 1	3	2	0	<u>Min</u> 29
## 20	Player HAMMONDS, RAYSHAU f CLAXTON, NICOLAS f	FG-FGA 6-13	FG-FGA 2-6	5-5	Off 2	Def 4	Tot 6	3	19	0		2 5		Min
## 20 33	Player HAMMONDS, RAYSHAU f CLAXTON, NICOLAS f	FG-FGA 6-13 3-10	FG-FGA 2-6 0-3	5-5 3-7	Off 2 2	Def 4 10	Tot 6 12	3 4	19 9	0 1	3 1	2 5 1	0 2	Min 29 29
## 20 33 34	Player HAMMONDS, RAYSHAU f CLAXTON, NICOLAS f OGBEIDE, DEREK f JACKSON II, WILLIAM g	FG-FGA 6-13 3-10 7-9	FG-FGA 2-6 0-3 0-0	5-5 3-7 1-2	Off 2 2 3	Def 4 10 6	Tot 6 12 9	3 4 1	19 9 15	0 1 1	3 1 2	2 5 1	0 2 0	Min 29 29 29
## 20 33 34 00	Player HAMMONDS, RAYSHAU f CLAXTON, NICOLAS f OGBEIDE, DEREK f JACKSON II, WILLIAM g	FG-FGA 6-13 3-10 7-9 2-2	FG-FGA 2-6 0-3 0-0 2-2	5-5 3-7 1-2 2-2	Off 2 2 3 1	Def 4 10 6 0	Tot 6 12 9	3 4 1 2	19 9 15 8	0 1 1 2	3 1 2 0	2 5 1	0 2 0	Min 29 29 29 28
## 20 33 34 00 01	Player HAMMONDS, RAYSHAU f CLAXTON, NICOLAS f OGBEIDE, DEREK JACKSON II, WILLIAM g HIGHTOWER, TESHAUN g	FG-FGA 6-13 3-10 7-9 2-2 4-8	FG-FGA 2-6 0-3 0-0 2-2 1-4	5-5 3-7 1-2 2-2 2-3	Off 2 2 3 1 0	Def 4 10 6 0 4	Tot 6 12 9 1 4	3 4 1 2 0	19 9 15 8 11	0 1 1 2 2	3 1 2 0	2 5 1 1 0	0 2 0 0	Min 29 29 29 29 28 21
## 20 33 34 00 01 02	Player HAMMONDS, RAYSHAU f CLAXTON, NICOLAS f OGBEIDE, DEREK f JACKSON II, WILLIAM g HIGHTOWER, TESHAUN g HARRIS, JORDAN	FG-FGA 6-13 3-10 7-9 2-2 4-8 0-0	FG-FGA 2-6 0-3 0-0 2-2 1-4 0-0	5-5 3-7 1-2 2-2 2-3 0-0	Off 2 3 1 0 0	Def 4 10 6 0 4 0	Tot 6 12 9 1 4 0 1 0	3 4 1 2 0 0 0 0	19 9 15 8 11 0 8 0	0 1 2 2 0 4 0	3 1 2 0 0 1 0 0	2 5 1 1 0 1	0 2 0 0 1	Min 29 29 29 28 21 1
## 20 33 34 00 01 02 04	Player HAMMONDS, RAYSHAU f CLAXTON, NICOLAS f OGBEIDE, DEREK f JACKSON II, WILLIAM g HIGHTOWER, TESHAUN g HARRIS, JORDAN CRUMP, TYREE	FG-FGA 6-13 3-10 7-9 2-2 4-8 0-0 2-5	FG-FGA 2-6 0-3 0-0 2-2 1-4 0-0 2-4	5-5 3-7 1-2 2-2 2-3 0-0 2-2	Off 2 2 3 1 0 0 0 0 1	Def 4 10 6 0 4 0 1 0 1 0	Tot 6 12 9 1 4 0 1 0 2	3 4 1 2 0 0 0 0 0 2	19 9 15 8 11 0 8 0 4	0 1 2 2 0 4	3 1 2 0 0 1 0	2 5 1 0 1 0	0 2 0 1 0 0 0 0 0	Min 29 29 29 28 21 1 18 2 19
## 20 33 34 00 01 02 04 11	Player HAMMONDS, RAYSHAU f CLAXTON, NICOLAS f OGBEIDE, DEREK f JACKSON II, WILLIAM g HIGHTOWER, TESHAUN g HARRIS, JORDAN CRUMP, TYREE HARRISON, CHRISTIAN WILRIDGE, E'TORRION FAGAN, TYE	FG-FGA 6-13 3-10 7-9 2-2 4-8 0-0 2-5 0-0 1-4 1-3	FG-FGA 2-6 0-3 0-0 2-2 1-4 0-0 2-4 0-0 0-1 0-1	5-5 3-7 1-2 2-2 2-3 0-0 2-2 0-0 2-2 0-0	Off 2 3 1 0 0 0 0 1 1	Def 4 10 6 0 4 0 1 0 1 3	Tot 6 12 9 1 4 0 1 0 2 4	3 4 1 2 0 0 0 0 0 2 0	19 9 15 8 11 0 8 0 4 2	0 1 2 2 0 4 0 3 0	3 1 2 0 1 0 1 0 2 1	2 5 1 0 1 0 0 2 0	0 2 0 1 0 0 0 0 0 0	Min 29 29 28 21 1 18 2 19 7
## 20 33 34 00 01 02 04 11 13	Player HAMMONDS, RAYSHAU f CLAXTON, NICOLAS f OGBEIDE, DEREK f JACKSON II, WILLIAM HIGHTOWER, TESHAUN HARRIS, JORDAN CRUMP, TYREE HARRISON, CHRISTIAN WILRIDGE, E'TORRION FAGAN, TYE NGUMEZI, AMANZE	FG-FGA 6-13 3-10 7-9 2-2 4-8 0-0 2-5 0-0 1-4 1-3 0-2	FG-FGA 2-6 0-3 0-0 2-2 1-4 0-0 2-4 0-0 0-1 0-1 0-2	5-5 3-7 1-2 2-2 2-3 0-0 2-2 0-0 2-2 0-0 0-0 0-0	Off 2 3 1 0 0 0 0 1 1 1	Def 4 10 6 0 4 0 1 0 1 3 0	Tot 6 12 9 1 4 0 1 0 2 4 1	3 4 1 2 0 0 0 0 2 0 2	19 9 15 8 11 0 8 0 4 2 0	0 1 2 2 0 4 0 3 0 0 0	3 1 2 0 1 0 1 0 2 1 1	2 5 1 0 1 0 2 0 0	0 2 0 1 0 0 0 0 0 0 0	Min 29 29 29 28 21 1 18 2 19 7 9
## 20 33 34 00 01 02 04 11 13 14 25 32	Player HAMMONDS, RAYSHAU f CLAXTON, NICOLAS f OGBEIDE, DEREK f HIGHTOWER, TESHAUN 9 HIGHTOWER, TESHAUN 9 HARRIS, JORDAN CRUMP, TYREE HARRISON, CHRISTIAN WILRIDGE, ETTORRION FAGAN, TYE NGUMEZI, AMANZE EDWARDS, MIKE	FG-FGA 6-13 3-10 7-9 2-2 4-8 0-0 2-5 0-0 1-4 1-3 0-2 0-0	FG-FGA           2-6           0-3           0-0           2-2           1-4           0-0           2-4           0-0           0-1           0-2           0-1           0-2           0-0	5-5 3-7 1-2 2-2 2-3 0-0 2-2 0-0 2-2 0-0 0-0 0-0	Off 2 2 3 1 0 0 0 0 1 1 1 1 0	Def 4 10 6 0 4 0 1 0 1 3 0 0 0	Tot 6 12 9 1 4 0 1 0 2 4 1 0 2 4	3 4 1 2 0 0 0 0 2 0 2 0	19 9 15 8 11 0 8 0 4 2 0 0 0	0 1 2 2 0 4 0 3 0 0 0 0	3 1 2 0 1 0 1 0 2 1 1 0	2 5 1 0 1 0 2 0 0 0 0 0	0 2 0 1 0 0 0 0 0 0 0 0 0 0	Min 29 29 29 28 21 1 18 2 19 7 9 1
## 20 33 34 00 01 02 04 11 13 14 25	Player HAMMONDS, RAYSHAU f CLAXTON, NICOLAS f OGBEIDE, DEREK f JACKSON II, WILLIAM 9 HIGHTOWER, TESHAUN 9 HARRIS, JORDAN CRUMP, TYREE HARRISON, CHRISTIAN WILRIDGE, E'TORRION FAGAN, TYE NGUMEZI, AMANZE EDWARDS, MIKE SARGIUNAS, IGNAS	FG-FGA 6-13 3-10 7-9 2-2 4-8 0-0 2-5 0-0 1-4 1-3 0-2	FG-FGA 2-6 0-3 0-0 2-2 1-4 0-0 2-4 0-0 0-1 0-1 0-2	5-5 3-7 1-2 2-2 2-3 0-0 2-2 0-0 2-2 0-0 0-0 0-0	Off 2 3 1 0 0 0 0 0 1 1 1 1 0 0	Def 4 10 6 0 4 0 1 0 1 3 0 0 0 0	Tot 6 12 9 1 4 0 1 0 2 4 1 0 0 0	3 4 1 2 0 0 0 0 2 0 2	19 9 15 8 11 0 8 0 4 2 0	0 1 2 2 0 4 0 3 0 0 0	3 1 2 0 1 0 1 0 2 1 1	2 5 1 0 1 0 2 0 0	0 2 0 1 0 0 0 0 0 0 0	Min 29 29 29 28 21 1 18 2 19 7 9
## 20 33 34 00 01 02 04 11 13 14 25 32	Player HAMMONDS, RAYSHAU f CLAXTON, NICOLAS f OGBEIDE, DEREK f HIGHTOWER, TESHAUN 9 HIGHTOWER, TESHAUN 9 HARRIS, JORDAN CRUMP, TYREE HARRISON, CHRISTIAN WILRIDGE, ETTORRION FAGAN, TYE NGUMEZI, AMANZE EDWARDS, MIKE	FG-FGA 6-13 3-10 7-9 2-2 4-8 0-0 2-5 0-0 1-4 1-3 0-2 0-0	FG-FGA 2-6 0-3 0-0 2-2 1-4 0-0 2-4 0-0 0-1 0-1 0-2 0-0 2-3	5-5 3-7 1-2 2-2 2-3 0-0 2-2 0-0 2-2 0-0 0-0 0-0	Off 2 3 1 0 0 0 0 1 1 1 0 0 1	Def 4 10 6 0 4 0 1 0 1 3 0 0 0	Tot 6 12 9 1 4 0 1 0 2 4 1 0 2 4	3 4 1 2 0 0 0 2 0 2 0 0 0	19 9 15 8 11 0 8 0 4 2 0 0 0 6	0 1 2 2 0 4 0 3 0 0 0 0	3 1 2 0 0 1 0 0 2 1 1 1 0 1	2 5 1 0 1 0 2 0 0 0 0 0	0 2 0 1 0 0 0 0 0 0 0 0 0 0	Min 29 29 29 28 21 1 18 2 19 7 9 1 7 9 1 7

 
 FG % 1st Half:
 12-32
 37.5%
 2nd half:
 16-28
 57.1%

 3FG % 1st Half:
 2-12
 16.7%
 2nd half:
 7-14
 50.0%

 FT % 1st Half:
 8-13
 61.5%
 2nd half:
 9-10
 90.0%
 Officials: Michael Stephens, Tony Green, Brian O'Connell Technical fouls: Vanderbilt-TEAM. Georgia-None. Attendance: 9429

ore by periods	1st	2nd	Total		In	Off	2nd	Fast	
anderbilt	33	30	63	Points	Paint	T/O	Chance		
Georgia	34	48	82	VU UGA	34 36	23 11	17	11 5	
Last FG - VU 2nd-02:53, UGA 2nd- Largest lead - VU by 5 1st-11:34, I VU led for 06:48. UGA led for 28:1	UGA by	/ 21 2n					- 8 times iged - 6 ti		

Game: 28-60 46.7% Game: 9-26 34.6% Game: 17-23 73.9%

va	nderbiit /1 • 9-4 0-1	L .													
			Total	3-Ptr		Reb	oun	ds							
##	Player		FG-FGA	FG-FGA	FT-FTA	Off I	Def	Tot	PF	TP	Α	то	Blk	Stl	Min
01	WETZELL, Yanni	f	3-6	0-1	1-3	1	2	3	3	7	0	2	1	2	28
11	SHITTU, Simisola	f		0-0	9-15	2	7	9	2	21	3	1	1	1	33
32	RYAN, Matt	f	3-7	3-5	0-0	0	0	0	2	9	1	1	0	2	28
00	LEE, Saben	g	3-12	0-2	3-6	0	5	5	2	9	5	2	0	1	35
02	TOYE, Joe	g	4-12	1-6	3-3	3	4	7	2	12	1	0	1	0	33
03	EVANS, Maxwell		0-1	0-1	0-0	0	0	0	0	0	1	0	0	0	9
13	MOYER, Matthew		0-0	0-0	1-2	1	1	2	0	1	1	1	0	0	8
15	BROWN, Clevon		2-4	0-0	0-0	2	0	2	0	4	0	0	1	0	8
24	NESMITH, Aaron		3-9	2-5	0-0	1	2	3	5	8	1	1	1	1	18
	Team					3	1	4				2			
	Totals		24-60	6-20	17-29	13	22	35	16	71	13	10	5	7	200
3FG FT Offic Tech	6 % 1st Half: 13-31 41.9% 6 % 1st Half: 1-7 14.3% 7 % 1st Half: 5-10 50.0% cials: Pat Adams, R.B. Clybu nnical fouls: Ole Miss-Buffen ndance: 10422	6 2n 6 2n		-13 38.5 -19 63.2 er	5% Gan	ne: 2 ne: 6 ne: 1	5-20	30	1.0% 1.0% 1.6%						Deadbal tebound 7
Sco	ore by periods	1st	2nd T	otal					In	Of		2nd		ast	
	Miss	35		<u>31</u> 71			Point OM	S	Paint 28	T/ 7		Chanco 6		eak 2	Bench 9
oic		32	39 3												

Last FG - OM 2nd-01:24, VU 2nd-03:46. Largest lead - OM by 10 2nd-00:31, VU by 6 1st-18:36. OM led for 15:36. VU led for 17:02. Game was tied for 07:22.

Ole Miss 81 • 11-2 1-0

Player
Hinson,Blake
Olejniczak, Dominik

Shuler, Devontae Davis, Terence

Vanderbilt 71 • 9-4 0-1

Tyree,Breein Naylor,Zach Stevens, Bruce

Buffen, KJ Davis, D.C. Team Totals

02 03 04

	nderbilt 47 • 9-6, 0-3	;													
			Total	3-Ptr		Reb	oun	ds							
#	Player		FG-FGA	FG-FGA	FT-FTA	Off	Def <sup>·</sup>	Tot	PF	TP	А	то	Blk	Stl	Mi
4	NESMITH, Aaron	f	5-11	1-6	0-0	2	3	5	3	11	1	1	0	0	3
2	RYAN, Matt	f	1-7	1-6	0-0	0	1	1	3	3	0	0	1	0	2
1	SHITTU, Simisola	с	4-10	0-1	0-1	3	2	5	2	8	0	3	1	1	3
0	LEE, Saben	g	2-6	1-2	4-6	0	1	1	2	9	2	0	0	1	3
2	TOYE, Joe	g	3-7	2-6	1-3	1	5	6	0	9	1	0	0	0	3
1	WETZELL, Yanni		0-1	0-0	0-0	0	0	0	1	0	0	1	1	0	
3	EVANS, Maxwell		0-1	0-0	0-0	0	1	1	2	0	2	4	0	1	1
	MOYER, Matthew		2-4	2-4	1-2	0	1	1	1	7	0	1	1	1	1
5	BROWN, Clevon Team		0-0	0-0	0-0	0	0	0	0	0	0	0 2	0	0	
	Totals		17-47	7-25	6-12	7	14	21	14	47	6	12	4	4	20
é	ntucky 56 • 12-3, 2-1	L													
			Total	3-Ptr		Reb	oun	ds							
#	Plaver			3-Ptr FG-FGA	FT-FTA		oun Def		PF	TP	А	то	Blk	Stl	Mi
	Player Travis, Reid	f			FT-FTA 1-2				PF 2	TP 5	A 1	то 2	Blk 2	Stl 0	
# 2 5		f	FG-FGA	FG-FGA		Off	Def	Tot							3
2 5	Travis, Reid		FG-FGA 2-6	FG-FGA 0-0	1-2	Off 3	Def 9	Tot 12	2 3 1	5	1	2	2	0	3
2 5 2	Travis, Reid Washington, PJ	f	FG-FGA 2-6 1-4	FG-FGA 0-0 0-1	1-2 1-4 1-2 2-2	Off 3 5	Def 9 3 3 1	Tot 12 8 4 1	2 3 1 5	5 3 15 15	1 1 4 1	2 0 5 4	2 1 0 0	0 1 3 0	3 3 3 2
2	Travis, Reid Washington, PJ Hagans, Ashton Johnson, Keldon Herro, Tyler	f	FG-FGA 2-6 1-4 7-9 6-8 1-3	FG-FGA 0-0 0-1 0-1 1-2 0-2	1-2 1-4 1-2 2-2 2-2	Off 3 5 1 0 0	Def 9 3 3 1 6	Tot 12 8 4 1 6	2 3 1 5 2	5 3 15 15 4	1 4 1 3	2 0 5 4 3	2 1 0 0 1	0 1 3 0 0	3 3 2 3
2 5 2 3 4 4	Travis, Reid Washington, PJ Hagans, Ashton Johnson, Keldon Herro, Tyler Richards, Nick	f g g	FG-FGA 2-6 1-4 7-9 6-8 1-3 1-2	FG-FGA 0-0 0-1 0-1 1-2 0-2 0-0	1-2 1-4 1-2 2-2 2-2 0-0	Off 3 5 1 0 0 0	Def 9 3 3 1 6 1	Tot 12 8 4 1 6 1	2 3 1 5 2 1	5 3 15 15 4 2	1 4 1 3 0	2 0 5 4 3 0	2 1 0 0 1 0	0 1 3 0 0 1	3 3 2 3 1
2 5 2 3 4 4 5	Travis, Reid Washington, PJ Hagans, Ashton Johnson, Keldon Herro, Tyler Richards, Nick Quickley, Immanuel	f g g	FG-FGA 2-6 1-4 7-9 6-8 1-3 1-2 4-9	FG-FGA 0-0 0-1 0-1 1-2 0-2 0-0 3-7	1-2 1-4 1-2 2-2 2-2 0-0 1-2	Off 3 5 1 0 0 0 0	Def 9 3 1 6 1 0	Tot 12 8 4 1 6 1 0	2 3 1 5 2 1 0	5 3 15 15 4 2 12	1 4 1 3 0 0	2 0 5 4 3 0 0	2 1 0 1 1 0 0	0 1 3 0 0 1 0	3 3 2 3 1 2
2 2 3 4 5 3	Travis, Reid Washington, PJ Hagans, Ashton Johnson, Keldon Herro, Tyler Richards, Nick Quickley, Immanuel Baker, Jemarl	f g g	FG-FGA 2-6 1-4 7-9 6-8 1-3 1-2 4-9 0-3	FG-FGA 0-0 0-1 0-1 1-2 0-2 0-0 3-7 0-3	1-2 1-4 1-2 2-2 2-2 0-0 1-2 0-0	Off 3 5 1 0 0 0 0 0 0	Def 9 3 1 6 1 0 0	Tot 12 8 4 1 6 1 0 0	2 3 1 5 2 1 0 0	5 3 15 15 4 2 12 0	1 4 1 3 0 0 0	2 0 5 4 3 0 0 0	2 1 0 1 0 0 0 0	0 1 3 0 0 1 0 0	3 3 2 3 1 2
2 2 3 4 5 3	Travis, Reid Washington, PJ Hagans, Ashton Johnson, Keldon Herro, Tyler Richards, Nick Quickley, Immanuel Baker, Jemarl Montgomery, EJ	f g g	FG-FGA 2-6 1-4 7-9 6-8 1-3 1-2 4-9	FG-FGA 0-0 0-1 0-1 1-2 0-2 0-0 3-7	1-2 1-4 1-2 2-2 2-2 0-0 1-2	Off 3 5 1 0 0 0 0 0 0 0 0	Def 9 3 1 6 1 0 0 3	Tot 12 8 4 1 6 1 0 0 3	2 3 1 5 2 1 0	5 3 15 15 4 2 12	1 4 1 3 0 0	2 0 5 4 3 0 0 0 0 0	2 1 0 1 1 0 0	0 1 3 0 0 1 0	3 3 2 3 1 2
2 5 3 4 5 3	Travis, Reid Washington, PJ Hagans, Ashton Johnson, Keldon Herro, Tyler Richards, Nick Quickley, Immanuel Baker, Jemarl Montgomery, EJ Team	f g g	FG-FGA 2-6 1-4 7-9 6-8 1-3 1-2 4-9 0-3 0-0	FG-FGA 0-0 0-1 1-2 0-2 0-0 3-7 0-3 0-0	1-2 1-4 1-2 2-2 2-2 0-0 1-2 0-0 0-0	Off 3 5 1 0 0 0 0 0 0 0 3	Def 9 3 1 6 1 0 0 3 0 3 0	Tot 12 8 4 1 6 1 0 0 3 3 3	2 3 1 5 2 1 0 0 0	5 3 15 4 2 12 0 0	1 4 1 3 0 0 0 0 0	2 0 5 4 3 0 0 0 0 0 1	2 1 0 1 0 0 0 1	0 1 3 0 0 1 0 0 0 0	3 3 2 3 1 2
2 5 2 3 4 4 5 3 3 7 5 7 6 7 6	Travis, Reid Washington, PJ Hagans, Ashton Johnson, Keldon Herro, Tyler Richards, Nick Quickley, Immanuel Baker, Jemarl Montgomery, EJ	f g g g 2nc 2nc	FG-FGA 2-6 1-4 7-9 6-8 1-3 1-2 4-9 0-3 0-0 22-44 half: 10	FG-FGA 0-0 0-1 0-1 1-2 0-2 0-0 3-7 0-3 0-0 0-0 4-16 -19 52.6 -7 28.6	1-2 1-4 1-2 2-2 2-2 0-0 1-2 0-0 0-0 8-14 % Gan	Off 3 5 1 0 0 0 0 0 0 0 0	Def 9 3 1 6 1 0 3 0 26 2-44 4-16	Tot 12 8 4 1 6 1 0 0 0 3 3 3 8 50 25	2 3 1 5 2 1 0 0 0 14	5 3 15 15 4 2 12 0	1 4 1 3 0 0 0 0 0	2 0 5 4 3 0 0 0 0 0	2 1 0 1 0 0 0 0	0 1 3 0 1 0 0 0 5	3 3 2 3 1 2 20 20
2 5 4 4 5 3 7 7 7 7 7 7 7 7 7 7 7 7 7 7 7 7 7 7	Travis, Reid Washington, PJ Haqans, Ashton Johnson, Keldon Herro, Tyler Richards, Nick Quickley, Immanuel Baker, Jemarl Montgomery, EJ Team Totals % 1st Half: 12-25 48.0% % 1st Half: 2-9 22.2% % 1st Half: 2-4 50.0% als: Steven Anderson, Olan als: Steven Anderson, Olan	f g g g g g 2nc 2nc 2nc 2nc 2nc 2nc 2nc 2nc 2nc 2nc	FG-FGA 2-6 1-4 7-9 6-8 1-3 1-2 4-9 0-3 0-0 22-44 1 half: 10 1 half: 2 1 half: 2 1 half: 6 	FG-FGA           0-0           0-1           0-2           0-0           3-7           0-3           0-0           4-16           -7           28.6           10           60.0           ck Shannee.	1-2 1-4 1-2 2-2 2-2 0-0 1-2 0-0 0-0 0-0 8-14 % Gan % Gan	Off 3 5 1 0 0 0 0 0 0 0 0 0 12 ne: 2 ne: 4	Def 9 3 1 6 1 0 0 3 0 26 2-44 4-16 3-14	Tot 12 8 4 1 6 1 0 0 3 3 3 8 50 25 57	2 3 1 5 2 1 0 0 0 0 0 14 .0% .0% .1%	5 3 15 15 4 2 12 0 0 56	1 1 4 1 3 0 0 0 0 0 10	2 0 5 4 3 0 0 0 0 1 15	2 1 0 1 0 0 0 1 1 5	0 1 3 0 0 1 0 0 0 5 5	Deadl ebou 2
2 5 4 5 3 3 FG FG FT ffic ech tter	Travis, Reid Washington, PJ Hagans, Ashton Johnson, Keldon Herro, Tyler Richards, Nick Quickley, Immanuel Baker, Jemarl Montgomery, EJ Team Totals % 1st Half: 12-25 48.0% % 1st Half: 2-9 22.2% % 1st Half: 2-9 23.2% % 1st Half: 2-4 50.0% alak: Steven Anderson, Olannical fouls: Vonderbilt-None. ndance: 22504	f g g g g g g g g g g g c no c 2 c 2 c 2 c 2 c 2 c 2no c 2 c 2 c 2 c 2 c 2 c 2 c 2 c 2 c 2 c	FG-FGA           2-6           1-4           7-9           6-8           1-3           1-2           4-9           0-3           0-0           22-44           half: 10           half: 2           half: 6-           hole, Garritucky-Nor           2nd           17	FG-FGA           0-0           0-1           0-1           0-2           0-0           3-7           0-3-7           0-0           4-16          7           28.6           -10           60.0           ck Shannute.	1-2 1-4 1-2 2-2 2-2 0-0 1-2 0-0 0-0 0-0 8-14 % Gan % Gan	Off 3 5 1 0 0 0 0 0 0 0 0 0 12 ne: 2 ne: 4	Def 9 3 1 6 1 0 3 0 26 2-44 4-16	Tot 12 8 4 1 6 1 0 0 3 3 3 8 50 25 57	2 3 1 5 2 1 0 0 0 0 1 1 4 .0% .0% .1%	5 3 15 15 4 2 12 0 0 56	1 4 1 3 0 0 0 0 0 10	2 0 5 4 3 0 0 0 0 1 15	2 1 0 1 0 0 1 1 5	0 1 3 0 0 1 0 0 0 0 1 0 0 0 1 0 0 0 1 8 8	3 3 2 3 1 2 20 20

# www.vucommodores.com

# @VandyMBB



THE DREW FILE High School: Valparaiso (Ind.), 94 College: Bachelor of Arts In Sports Management, Valparaiso, '98 Family: Wife, Tara, son Bryson (4)



		DREV	V THROUGH	THE YEARS	
Year	School	Position	W-L	Conf.	Postseason
2019	Vanderbilt	Head Coach	9-6	0-3	-
2018	Vanderbilt	Head Coach	12-20	6-12	-
2017	Vanderbilt	Head Coach	19-16	10-8	NCAA First Round
2016	Valparaiso	Head Coach	30-7	16-2	NIT Finals
2015	Valparaiso	Head Coach	28-6	13-3	NCAA Second Round
2014	Valparaiso	Head Coach	18-16	9-7	CollegeInsider.com First Round
2013	Valparaiso	Head Coach	26-8	13-3	NCAA Second Round
2012	Valparaiso	Head Coach	22-12	14-4	NIT First Round
2011	Valparaiso	Assistant Coach	23-12	12-6	CollegeInsider.com First Round
2010	Valparaiso	Assistant Coach	15-17	10-8	-
2009	Valparaiso	Assistant Coach	9-22	5-13	-
2008	Valparaiso	Assistant Coach	22-14	9-9	College Basketball Invite 2nd Rd.
2007	Valparaiso	Assistant Coach	16-15	9-5	-
2006	Valparaiso	Assistant Coach	17-12	8-8	-
2005	Valencia (Spain)	Player	38-14		Champions League Second Round
2004	New Orleans (NBA)		41-41		East 1st round
2003	New Orleans (NBA)	Player	47-35		East 1st round
2002	Charlotte (NBA)	Player	44-38		East Semifinals
2001	Chicago (NBA)	Player	15-67		-
2000	Houston (NBA)	Player	34-48		-
1999	Houston (NBA)	Player	31-19		West 1st round
1998	Valparaiso	Player	23-10	13-3	NCAA Regional Semifinals
1997	Valparaiso	Player	24-7	13-3	NCAA First Round
1996	Valparaiso	Player	22-10	13-5	NCAA First Round
1995	Valparaiso	Player	20-8	14-4	-
	Coach Totals		164-91	81-42	
	at Vanderbilt (Hea		40-42	16-23	
	at Valparaiso (Hea		124-49	65-19	
	at Valparaiso (Ass		102-92	53-49	
	at Valparaiso (play	/ing)	89-35	53-15	
Totals	as NBA Player		212-248		

3	Three-time Conference Coach of the Year
25	Averaged 25 wins a year in five years at Valparaiso
27	27th coach in Vanderbilt basketball history, and ninth of the modern era.
5	Postseason appearances as a head coach, including three in the NCAA Tournament and two in the NIT.
16	Coached 16 All-Conference honorees.
30	Won 30 games with Valparaiso in 2015-16.
2,142	Career points scored at Valparaiso - the 2nd most in the program's history. He is also the program's leader in 3-pointers made (364) and assists (626).
2	Two-time NABC District 12 Coach of the Year
6	Played six seasons in the NBA Two with Houston, one with Chicago, and three with Charlotte/ New Orleans
1,000	Scored over 1,000 points in his NBA career.
12	Played alongside 12 NBA All-Stars
3	Played with three players named among the Top 50 NBA Players of All Time - Charles Barkley, Hakeem Olajuwon, and Scottie Pippin
10	Recruited a consensus Top 10 recruiting class for the class of 2018.

# 2018-19 Vanderbilt Basketball Notes

# VANDERBILT ATHLETIC COMMUNICATIONS

# INTERVIEW POLICY

Vanderbilt head coach Bryce Drew and selected Vanderbilt players will be available to the media before practice on a weekly basis during the non-conference season, and bi-weekly during the SEC season.

The times for those media sessions will be emailed to media members in advance of those pre-practice interviews.

Media may photograph the first 20 minutes of practice. All practices are closed to the public.

#### **POSTGAME INTERVIEW POLICY**

Vanderbilt head coach Bryce Drew will enter the Memorial Gym interview room after the NCAA-mandated 10-minute cooling off period, and after the visiting team makes an appearance in the interview room.

#### VUCOMMODORES.COM

The official website of Vanderbilt athletics, vucommodores.com, includes pregame notes, season statistics, videos of press conferences and meetings with the media, live stats, twitter feeds, and streaming audio and video of everything that is Commodore athletics.

#### @VANDYMBB

The official Twitter feed of Vanderbilt men's basketball, follow the latest information and get breaking news on Commodore basketball.

# **VU QUICK FACTS**

Location	Nashville, Tenn.
Founded	
Conference	Southeastern
Enrollment	
Nickname	Commodores
Colors	Black and Gold
Home Arena	Memorial Gymnasium (14,316)
Chancellor	Nicholas Zeppos
Vice Chancellor	David Williams II
Faculty Rep.	Dr. Susan Wente
Athletic Communica	tions
Men's Basketball SID	Andy Boggs
Media Relations Address	s 2601 Jess Neely Dr.

Media Relations Address	2601 Jess Neely Dr.
	Nashville, TN 37212
Office Phone	(615) 343-1847
E-Mail	. Andy.Boggs@Vanderbilt.edu

# E-Mail.....Andy.Boggs

Matthew Moyer Saben Lee Maxwell Evans Aaron Nesmith Simisola Shittu Darius Garland Isaiah Rice Mac Hunt	74 50 47 43 15 15 5 5 3	64 23 44 15 2 15 5 -
Double-Digi Player Care Joe Toye Saben Lee Matt Ryan Simisola Shittu Maxwell Evans Aaron Nesmith Darius Garland Matthew Moyer Clevon Brown Yanni Wetzell		<b>*18-19</b> 9 (6-3) 10 (7-3) 7 (6-1) 12 (8-4) 4 (2-2) 4 (3-1) 3 (3-0) 3 (3-0)
Double-Digi Player Simisola Shittu Aaron Nesmith	t Reboundir Career 3 (2-1) 1 (1-0)	ng Games '18-19 3 (2-1) 1 (1-0)
Double-Dou Player Simisola Shittu Aaron Nesmith	bles Career 2 (2-1) 1 (1-0)	<b>'18-19</b> 2 (2-1) 1 (1-0)
SEC Preseason Mer 1. Kentucky 2. Tennessee		ASON PO
Preseason Mee 1. Kentucky	dia Poll, Pts	ASON PO
Preseason Mer 1. Kentucky 2. Tennessee 3. Auburn 4. Mississippi St 5. Florida 6. LSU	<b>dia Poll, Pts</b> ate	ASON PO
Preseason Mer 1. Kentucky 2. Tennessee 3. Auburn 4. Mississippi St 5. Florida 6. LSU 7. Alabama 8. Vanderbilt 9. Missouri 10. Arkansas 11. South Caroli 12. Texas A&M 13. Georgia	dia Poll, Pts ate na SEC - Arkansas ntucky – LSU uth Carolina - Tennessee	ASON PO

**INS AND OUTS** 

Starts

36 19 6

64

**Cons. Starts** 

15

\_

40

2

15

\_

-

Cons.

1 (0-1)

Cons.

Cons.

Games

112 87

81

74

Career Games Played

Player

Joe Toye Matt Ryan

Clevon Brown

Yanni Wetzell

#### SEC Player of the Year

Grant Williams – Tennessee

# Game 16: South Carolina 2018-19 TRFNDS



Winning Opening Tip	2-3 6-3 3-3 9-1 0-5 0-6 0-6 0-6 0-6 0-6 0-6 0-6 0-0
Losing Opening Tip. VU Scores First	2-3 6-3 3-3 9-1 0-5 0-6 0-6 0-6 0-6 0-6 0-6 0-6 0-0
VU Scores First.         Opponent Scores First.         Leading at Halftime         Trailing at Halftime         Tied at Halftime         Leading with Five Minutes Remaining.         Trailing with Five Minutes Remaining.         Trailing with Five Minutes Remaining.         Trailing with Two Minutes Remaining         Leading with Two Minutes Remaining         Trailing with Two Minutes Remaining         Trailing with Two Minutes Remaining         Games Decided by Three Points or Less.         Games Decided by 4-10 Points.         Games Decided by 21-plus Points.         VU Shoots 50% or Better.	6-3 3-3 9-1 0-5 0-6 9-0 0-6 0-6 0-6 0-6 0-0
Opponent Scores First	3-3 9-1 0-5 0-0 9-0 0-6 0-0 9-0 0-0 0-0
Leading at Halftime Trailing at Halftime Tied at Halftime Leading with Five Minutes Remaining Trailing with Five Minutes Remaining Leading with Two Minutes Remaining Leading with Two Minutes Remaining Tied with Two Minutes Remaining Games Decided by Three Points or Less Games Decided by 4-10 Points Games Decided by 4-10 Points Games Decided by 21-plus Points VU Shoots 50% or Better	9-1 0-5 0-0 9-0 0-6 0-0 9-0 0-6 0-0 0-0
Trailing at Halftime         Tied at Halftime         Leading with Five Minutes Remaining         Trailing with Five Minutes Remaining         Tied with Five Minutes Remaining         Tied with Five Minutes Remaining         Trailing with Two Minutes Remaining         Overtime         Games Decided by Three Points or Less         Games Decided by 4-10 Points         Games Decided by 21-20 Points         Games Decided by 21-plus Points         VU Shoots 50% or Better	0-5 0-0 9-0 0-6 0-0 9-0 0-6 0-0
Tied at Halftime	0-0 9-0 0-6 0-0 9-0 0-6 0-0
Leading with Five Minutes Remaining Trailing with Five Minutes Remaining Ted with Five Minutes Remaining Leading with Two Minutes Remaining Trailing with Two Minutes Remaining Tied with Two Minutes Remaining Overtime Games Decided by Three Points or Less Games Decided by 4-10 Points Games Decided by 4-10 Points Games Decided by 21-plus Points VU Shoots 50% or Better	9-0 0-6 9-0 9-0 0-6 0-0
Trailing with Five Minutes Remaining.         Tied with Five Minutes Remaining         Leading with Two Minutes Remaining         Trailing with Two Minutes Remaining         Overtime         Games Decided by Three Points or Less.         Games Decided by 4-10 Points.         Games Decided by 21-20 Points.         Games Decided by 21-plus Points.         VU Shoots 50% or Better.	0-6 0-0 9-0 0-6 0-0
Tied with Five Minutes Remaining Leading with Two Minutes Remaining Trailing with Two Minutes Remaining Tied with Two Minutes Remaining Overtime Games Decided by Three Points or Less Games Decided by 4-10 Points Games Decided by 4-10 Points Games Decided by 21-plus Points VU Shoots 50% or Better	0-0 9-0 0-6 0-0
Leading with Two Minutes Remaining Trailing with Two Minutes Remaining Tied with Two Minutes Remaining Overtime Games Decided by Three Points or Less Games Decided by 4-10 Points Games Decided by 4-10 Points Games Decided by 21-plus Points VU Shoots 50% or Better	9-0 0-6 0-0 0-0
Trailing with Two Minutes Remaining Tied with Two Minutes Remaining Overtime Games Decided by Three Points or Less Games Decided by 4-10 Points Games Decided by 11-20 Points Games Decided by 21-plus Points VU Shoots 50% or Better	0-6 0-0 0-0
Tied with Two Minutes Remaining Overtime Games Decided by Three Points or Less Games Decided by 4-10 Points Games Decided by 11-20 Points Games Decided by 21-plus Points VU Shoots 50% or Better	0-0 0-0
Overtime Games Decided by Three Points or Less Games Decided by 4-10 Points Games Decided by 11-20 Points Games Decided by 21-plus Points VU Shoots 50% or Better	0-0
Games Decided by Three Points or Less Games Decided by 4-10 Points Games Decided by 11-20 Points Games Decided by 21-plus Points VU Shoots 50% or Better	
Games Decided by 4-10 Points Games Decided by 11-20 Points Games Decided by 21-plus Points VU Shoots 50% or Better	
Games Decided by 11-20 Points Games Decided by 21-plus Points VU Shoots 50% or Better	0-1
Games Decided by 21-plus Points VU Shoots 50% or Better	
VU Shoots 50% or Better	3-3
	4-0
I VU Shoots 40% or Better	
	4-2
VU Shoots Lower Than 40%	1-4
Opponent Shoots 50% or Better	
Opponent Shoots 40% or Better	3-4
Opponent Shoots Lower Than 40%	
VU Outshoots Opponent	8-2
VU Outshot by Opponent	1-4
Shoot Same Percentage	0-0
VU Scores 70 Points or More	6-2
VU Scores Less Than 70 Points	0-4
VU Scores 80 Points or More	
VU Scores 90 Points or More	4-0
Opponent Scores 70 Points or More	5-1
Opponent Scores Less Than 70 Points	4-2
Opponent Scores 80 Points or More	1-3
Opponent Scores 90 Points or More	0-0
Makes More 3-Pointers Than Opponent	6-2
Makes Fewer 3-Pointers Than Opponent	3-3
3-Pointers are Equal	0-1
Outrebounds Opponent	7-2
Outrebounded by Opponent	2-4
Rebounds are Equal	0-0
Playing on National TV	2-4
Playing on Regional TV	0-0
Online Only	7-2
Playing on Weekday	
Playing on Weekend	
Game Tips Before 6 p.m. CT (afternoons)	2-3
Game Tips After 6 p.m. CT (evenings)	7-3
In White Uniforms	
In Gold Uniforms	
In Black Uniforms	
In Grey Uniforms	
In November	
In December	3-2
In January	0-3
In February	0-0
In March.	0-0
Home	8-2
Neutral	0-1
Away	1-3
Conferences	
vs. Non-Conference	9-3
ACC	
ASUN	1-0
Big 12	
Big South	
C-USA	
Mid-American	
Mid-Eastern Athletic	
Ohio Valley	
Pac 12	
SWAC	
Vs. SEC	
	3
Lineups Garland, Lee, Ryan, Toye, Shittu	/ 1
Rown Lee Rvan Chitty Toyo	4-1
Brown, Lee, Ryan, Shittu, Toye	.1-1
Lee, Moyer, Ryan, Shittu, Toye Lee, Ryan, Shittu, Toye, Wetzell	.2-1
Ltt, nyall, Jilluu, luyt, Welzell	∠-I ► ∩
Lee, Nesmith, Ryan, Shittu, Wetzell	U-l
Lee, Nesmith, Ryan, Shittu, Toye	0-1

# 2018-19 Roster

No.	Name	Pos.	Ht.	Wt.	CIYr	Hometown (Previous School)
0	Saben Lee	G	6-2	183	So 2nd	Phoenix, Ariz. (Corona Del Sol)
1	Yanni Wetzell	F/C	6-10	240	R-Jr 4th	Auckland, N.Z. (St. Mary's (Texas)/Westlake Boys)
2	Joe Toye	G/F	6-7	210	Sr 4th	Chicago, III. (Whitney Young)
3	Maxwell Evans	G	6-2	192	So 2nd	Houston, Texas (Bellaire)
10	Darius Garland	G	6-2	175	Fr 1st	Nashville, Tenn. (Brentwood Academy)
11	Simisola Shittu	F/C	6-10	240	Fr 1st	Burlington, Ont. (Vermont Academy)
13	Matthew Moyer	F	6-8	217	R-So 3rd	Gahanna, Ohio (Syrcause/South Kent Prep/Lincoln)
14	Isaiah Rice	G	5-11	195	So 2nd	Indianapolis, Ind. (Park Tudor)
15	Clevon Brown	F	6-8	240	Jr3rd	San Antonio, Texas (Churchill)
24	Aaron Nesmith	F	6-6	213	Fr 1st	Charleston, S.C. (Porter Gaud)
30	Mac Hunt	G	6-6	182	Fr 1st	Chattanooga, Tenn. (McCallie)
32	Matt Ryan	F	6-8	215	R-Jr 4th	Cortlandt Manor, N.Y. (Notre Dame/Iona Prep)
50	Ejike Obinna	F/C	6-10	240	So 2nd	Enugu, Nigeria (Virginia Academy (Va.))

# **COACHING STAFF**

Head Coach	Bryce Drew (Valparaiso, 1998) - 3rd
Associate Head Coach	
Assistant Coach	Jake Diebler (Valparaiso, 2009) - 3rd
Assistant Coach	<b>Casey Shaw</b> (Toledo, 1998) - 3rd
Director of Scouting	<b>Luke Simons</b> (Purdue, 2005) - 3rd
Director of Operations	Matt Olinger (Liberty, 2007) - 3rd

# SUPPORT STAFF

Athletic Communications Dir. .... Andy Boggs (Florida State, 1998) Academic Support... Max Maurice Martin (South Carolina St., 1991) Athletic Trainer......Brandon Wells (UW-Stevens Point, 2007) Strength and Conditioning......Jeremy Anderson (Liberty, 2011)

# **PRONUNCIATION GUIDE**

Clevon Brown	CLEE-von
Jake Diebler	DEEB-ler
Aaron Nesmith	NEE-smith
Ejike Obinna	EH-Je-KAY Oh-Bean-a
Simisola Shittu	SIMI-sola Shi-TU
Јое Тоуе	ТОҮ

# **ROSTER BY CLASS**

Seniors (1)	
Joe Toye	Chicago, III.

# Juniors (3)

Clevon Brown	San Antonio, Texas
Matt Ryan	Cortlandt Manor, N.Y.
Yanni Wetzell	Auckland, N.Z.

# Sophomores (5)

Maxwell Evans	Houston, Texas
Saben Lee	Phoenix, Ariz.
Matthew Moyer	Gahanna, Ohio
Ejike Obinna	Enugu, Nigeria
Isaiah Rice	Indianapolis, Ind.

# Freshman (4)

Darius Garland	Nashville, Tenn.
Mac Hunt	Chattanooga, Tenn.
Aaron Nesmith	Charleston, S.C.
Simisola Shittu	Burlington, Ont.

# Memorial Magic - The Home To Vanderbilt Hoops Since 1952

# HISTORIC MEMORIAL GYMNASIUM IN 67TH SEASON

Storied Memorial Gymnasium is in its 67th season as the host venue of Vanderbilt basketball. The SEC's most historic hoops setting has played host to more than 950 men's contests as well as the 1984 and 1991 SEC Tournaments and 40 men's and women's NCAA Tournament contests (since the early 1980s).

As the oldest gymnasium in the SEC, Memorial Gymnasium is renown for its end zone benches, raised floor and unique atmosphere. It was dedicated in 1952 as a memorial to all Vanderbilt men and women who served in World War II. It was built by the late master architect Edwin Keeble, who was commissioned to build a combination gymnasium/concert hall.

.778	All-time winning percentage at Memorial Gym (802-229).
.887	Winning percentage against non-conference opponents since 1990 (220-28).
6	Undefeated seasons at home.

## Winningest Coaches at Memorial Gymnasium

Winningcot Oodonco di me	morial ayminable	
Coach	Yrs	Record
1. Kevin Stallings (2000-16)	17	226-65
2. Roy Skinner (1959, 1962-76)	16	181-41
3. Bob Polk (1948-58, 1960-61)	8	96-15
4. C.M. Newton (1982-89)	8	91-37
5. Jan van Breda Kolff (1994-99)	6	75-20
6. Eddie Fogler (1990-93)	4	54-12
Coach Drew at Memorial G	ymnasium	
	Yr	Record
Bryce Drew	2016-17	11-5

	ŤĽ	Record
Bryce Drew	2016-17	11-5
	2017-18	11-7
	2018-19	8-2
	Total	28-14

ANNU	AL /	ATTENDA	NCE F	GURES	}		
Year A	II Gam	es Attendance	Average	NCAA Rank	SEC Games	SEC Attendance	Average
2018-19	10	89,466	8,947	-	1	10,422	10,422
2017-18	18	165,131	9,174	46	9	89,065	9,896
2016-17	16	154,169	9,636	45	9	92,645	10,294
2015-16	16	178,167	11,135	36	9	107,318	11,924
2014-15	19	168,377	8,862	51	9	88,830	9,870
2013-14	16	152,539	9,534	45	9	92,455	10,273
2012-13	15	159,557	10,637	36	9	100,986	11,221
2011-12	18	246,561	13,698	18	8	112,368	14,046
2010-11	17	234,632 217.965	13,802	18	8	114,346	14,293
2009-10	16 17	217,905	13,623 13,276	21 25	8 8	113,539 112,833	14,192 14,104
2008-09 2007-08	19	254,954	13,418	23	8	112,033	14,104
2007-08	17	204,554	12,030	31	8	109,043	13,630
2005-06	16	195,159	12,000	24	8	108,258	13,532
2003-00	19	191,678	10,088	43	8	105,357	13,170
2003-04	17	192,301	11,312	33	8	106,990	13,374
2002-03	16	153,123	9,570	46	8	96,906	12,113
2001-02	17	150,325	8,843	50	8	93,873	11,734
2000-01	19	186,468	9,814	45	8	102,055	12,757
1999-00*	18	197,770	10,987	30	8	106,741	13,343
1998-99	16	192,538	12,034	26	8	106,128	13,266
1997-98	16	213,974	13,373	21	8	117,819	14,727
1996-97	16	207,771	12,986	25	8	120,214	15,027
1995-96	18	226,354	12,575	28	8	112,996	14,125
1994-95	13	183,042	14,080	17	8	118,932	14,867
1993-94	16	223,997	14,000	15	8	121,345	15,168
1992-93	14	212,156	15,154	11	8	122,536	15,317
1991-92	17	210,585	12,387	29	8	115,104	14,388
1990-91	16	214,638	13,415	19	9	133,482	14,831
1989-90	19	259,992	13,684	18	9	136,136	15,126
1988-89	15	224,657	14,977	13	9	137,212	15,246
1987-88	16	223,747	13,984	14	9	138,393	15,377
1986-87 1985-86	17 15	226,343	13,314	14 14	9	130,854	14,539
1985-80	16	200,806 194,390	13,387 12,149	14	9 9	128,059 122,514	14,229 13,613
1983-84	18	249,292	13,850	10	9	135,546	15,013
1982-83	17	237,584	13,976	9	9	135,418	15,046
1981-82	14	202,225	14,445	9	9	131,699	14,633
1980-81	15	227,478	15,165	9	9	136,436	15,160
1979-80	15	228,029	15,202	5	9	138,754	15,417
1978-79	14	215,330	15,380	5	9	139,930	15,547
1977-78	14	207,375	14,813	5	9	134,232	14,915
1976-77	15	211,966	14,131	4	9	149,108	16,568
1975-76	13	180,901	13,915	-	9	135,375	15,042
1974-75	12	178,527	14,877	-	9	134,304	14,923
1973-74	12	182,728	15,227	-	9	140,252	15,584
1972-73	12	173,567	14,464	-	9	131,193	14,577
1971-72	12	156,778	13,065	-	9	120,172	13,352
1970-71	12	170,634	14,220	-	9	130,260	14,473
1969-70	12	176,763	14,730	-	9	135,745	14,861
1968-69	12	126,896	10,575	-	9	95,300	10,589
1967-68	12	129,722	10,810	-	9	96,274	10,697
1966-67	12	105,492	8,791	-	9	79,173	8,797
1965-66 1964-65	12 12	106,022 98,821	8,835 8,235	-	9 9	62,368 65,712	8,910 8,214
1964-65 1963-64	12	96,621 84,827	8,235 7,069	-	9 6	35,684	8,214 5,947
1963-64 1962-63	12	75,261	6,272	_	6	46,183	6,598
1961-62	13	73,640	5,665	-	8	40,103	5,920
1960-61	13	74,187	5,707	-	7	45,549	6,507
1959-60	14	76,199	5,443	-	8	46,064	5,758
				316 * First ves		eased from 15 311 to	

^ First year capacity increased from 14,168 to 14,316; \* First year capacity decreased from 15,311 to 14,168

2018-19 Vanderbilt Basketball Notes

# VANDERBILT BASKETBALL QUICK HITTERS

• This is the 116th year of Vanderbilt basketball, with the first season taking place in 1900-01. There were no teams in 1904-05 and 1905-06.

• The Commodores have been named to 15 NCAA Tournaments and 12 NIT's. Vanderbilt advanced to the Elite 8 in 1965 (field of 23), and the Sweet 16 in 1988, 1993, 2004, and 2007. The Commodores captured the NIT Championship in 1990 and finished runner-up in 1994.

• The Commodores are a charter member of the SEC, with the 2018-19 season being the 86th year in the conference.

 Vanderbilt is the only private institution in the SEC with the lowest enrollment of any of the 14 schools (6,738).

 Vanderbilt's Perry Wallace became the first African-American scholarship basketball player in the SEC when he took the court in 1967.

 The Commodores have 48 career 1,000-point scorers, with Shan Foster (2004-08) the all-time leading scorer with 2,011 career points.

• Vanderbilt has had 12 All-Americans since 1950. They are: Billy Joe Adcock (1950), Clyde Lee (1965), Tom Hagan (1969), Jan van Breda Kolff (1974), Will Perdue (1988), Billy McCaffrey (1993), Dan Langhi (2000), Matt Freije (2004), Derrick Byars (2007), Shan Foster (2008), and John Jenkins (2011).

 Vanderbilt had two players selected in the 2016 NBA Draft - Wade Baldwin IV, Memphis, 17th pick and Damian Jones, Golden State 30th pick - one of only three schools with two or more players drafted in the first round. In all, 37 Vanderbilt players have been selected in the NBA Draft since 1950.

• The Commodores had three players drafted in the first 31 picks of the 2012 NBA Draft - John Jenkins, Atlanta, 23rd pick, Festus Ezeli, Golden State, 30th pick, Jeffery Taylor, Charlotte, 31st pick - the most by the Commodores in one draft.

• The Commodores ended a 61-year SEC Tournament drought in 2012 by claiming the tournament championship in New Orleans, the team's first SEC tournament championship since 1951.

• Kevin Stallings is the winningest coach in Vanderbilt history with 322 total victories (17 years, 322-220).

• All three of the university's top all-time scorers played for Kevin Stallings (Foster, Jeffery Taylor, Matt Freije). John Jenkins, who is 10th on the list, also played for him.

 Vanderbilt's intercollegiate athletics teams are nicknamed the Commodores, in honor of the nickname given to founder Cornelius Vanderbilt, who made his fortune in shipping. Vanderbilt donated \$1 million to begin "Central University" in 1875 - the campus was later renamed for Cornelius because of his generosity. Cornelius never stepped foot on the campus that bears his namesake.

# SEC STANDINGS AND STATS

	Confe	erence			Over	all				
	W-L	Pct.	н	Α	W-L	Pct.	н	Α	Ν	Strk
LSU	2-0	1.000	1-0	1-0	12-3	.800	9-0	1-1	2-2	W5
Ole Miss	3-0	1.000	1-0	2-0	13-2	.867	7-0	3-1	3-1	W10
South Carolina	3-0	1.000	2-0	1-0	8-7	.522	6-4	1-2	1-1	W4
Tennessee	3-0	1.000	1-0	2-0	14-1	.933	9-0	3-0	2-1	W10
Kentucky	2-1	.667	2-0	0-1	12-3	.800	10-0	1-1	1-2	W2
Auburn	1-1	.500	1-0	0-1	12-3	.800	9-0	1-2	2-1	W1
Alabama	1-2	.333	1-1	0-1	10-5	.667	7-2	1-2	2-1	L2
Arkansas	1-2	.333	0-2	1-0	10-5	.667	7-4	2-0	1-1	L2
Florida	1-2	.333	0-2	1-0	9-6	.600	5-3	1-1	3-2	L1
Georgia	1-2	.333	1-0	0-2	9-6	.600	7-1	1-3	1-2	L1
Texas A&M	1-2	.333	0-1	1-1	7-7	.500	5-3	2-2	0-2	W1
Mississippi State	0-2	.000	0-1	0-1	12-3	.800	8-1	1-1	3-1	L2
Missouri	0-2	.000	0-1	0-1	9-5	.643	6-2	0-2	3-1	L2
Vanderbilt	0-3	.000	0-1	0-2	9-6	.600	8-2	1-2	0-2	L3

Statistic	National Rank	Conference Rank	Value
3-pt Field Goal Attempts (351 ranked)	201	4	360
Assist Turnover Ratio (351 ranked)	153	7	1.04
Assists Per Game (351 ranked)	213	11	13.2
Blocked Shots Per Game (351 ranked)	34	11	4.8
Defensive Rebounds per Game (351 ranked)	45	3	27.87
Fewest Fouls (351 ranked)	34	3	257
Fewest Turnovers (351 ranked)	49	3	190
Field-Goal Percentage (351 ranked)	170	9	45.0
Field-Goal Percentage Defense (351 ranked)	79	7	41.2
Free Throw Attempts (351 ranked)	47	2	384
Free Throws Made (351 ranked)	49	2	272
Free-Throw Percentage (351 ranked)	150	8	70.8
Offensive Rebounds Per Game (351 ranked)	127	10	10.93
Personal Fouls Per Game (351 ranked)	89	3	17.1
Rebound Margin (351 ranked)	110	10	3.3
Scoring Defense (351 ranked)	166	8	70.8
Scoring Margin (351 ranked)	89	9	7.6
Scoring Offense (351 ranked)	76	8	78.4
Steals Per Game (351 ranked)	304	13	5.1
Three Pt FG Defense (351 ranked)	93	5	31.8
Three-Point Field Goals Per Game (351 ranked)	151	5	8.0
Three-Point Field-Goal Percentage (351 ranked)	219	10	33.3
Total 3-point FGM (351 ranked)	214	5	120
Total Assists (351 ranked)	276	10	198
Total Blocks (351 ranked)	66	11	72
Total Rebounds (351 ranked)	205	5	582
Total Rebounds Per Game (351 ranked)	63	6	38.80
Total Steals (351 ranked)	329	12	76
Turnover Margin (348 ranked)	212	11	-0.3
Turnovers Forced (351 ranked)	281	13	12.33
Turnovers Per Game (351 ranked)	108	3	12.7
Won-Lost Percentage (351 ranked)	133	10	60.0

Statistic	Player	National Rank	Conference Rank	Value
3-pt Field Goal Attempts (244 ranked)	Matt Ryan	213	5	96
Assist Turnover Ratio (250 ranked)	Saben Lee	224	10	1.59
Assists Per Game (249 ranked)	Saben Lee	229	9	3.6
Blocked Shots Per Game (227 ranked)	Clevon Brown	132	16	1.33
Defensive Rebounds per Game (250 ranked)	Simisola Shittu	74	4	6.07
Double Doubles (239 ranked)	Simisola Shittu	157	8	3
Field-Goal Percentage (250 ranked)	Simisola Shittu	133	7	50.0
Free Throw Attempts (245 ranked)	Saben Lee Simisola Shittu	74 156	3 6	99 84
Free Throws Made (244 ranked)	Saben Lee Simisola Shittu	89 205	2 10	72 56
Free-Throw Percentage (249 ranked)				
Minutes Per Game (250 ranked)				
Offensive Rebounds Per Game (248 ranked)				
Points Per Game (250 ranked)				
Rebounds Per Game (250 ranked)	Simisola Shittu	98	6	8.1
Steals Per Game (246 ranked)				
Three-Point Field Goals Per Game (245 ranked)	Matt Ryan	187	8	2.33
Three-Point Field-Goal Percentage (148 ranked)				
Total 3-point FGM (226 ranked)				
Total Assists (250 ranked)				
Total Blocks (243 ranked)	Clevon Brown	152	14	20
Total Field Goal Attempts (248 ranked)				
Total Field Goals Made (247 ranked)				
Total Minutes (250 ranked)				
Total Points (245 ranked)				
Total Rebounds (247 ranked)	Simisola Shittu	153	5	121

# **Vanderbilt Combined Overall Statistics**



# 2018-19 Vanderbilt Basketball Vanderbilt Combined Team Statistics (as of Jan 12, 2019) All games



Ŵ

RECORD:	OVERALL	HOME	AWAY	NEUTRAL
ALL GAMES	9-6	8-2	1-3	0-1
CONFERENCE	0-3	0-1	0-2	0-0
NON-CONFERENCE	9-3	8-1	1-1	0-1

					Total		3-Poir	nt	F-Thro	w		Rebou	inds									
##	Player	gp-gs	min	avg	fg-fga	fg%	3fg-fga	3fg%	ft-fta	ft%	off	def	tot	avg	pf	dq	а	to	blk	stl	pts	avg
10	GARLAND, Darius	5-5	139	27.8	29-54	.537	11-23	.478	12-16	.750	2	17	19	3.8	7	0	13	15	2	4	81	16.2
11	SHITTU, Simisola	15-15	430	28.7	78-156	.500	0-11	.000	56-84	.667	30	91	121	8.1	37	1	31	37	12	12	212	14.1
00	LEE, Saben	15-15	424	28.3	51-116	.440	6-26	.231	72-99	.727	6	42	48	3.2	28	0	54	34	1	15	180	12.0
02	TOYE, Joe	15-14	394	26.3	50-115	.435	23-67	.343	34-46	.739	13	42	55	3.7	30	0	12	13	7	9	157	10.5
32	RYAN, Matt	15-15	374	24.9	47-123	.382	35-96	.365	17-21	.810	7	36	43	2.9	27	0	19	14	2	3	146	9.7
24	NESMITH, Aaron	15-2	357	23.8	41-103	.398	19-63	.302	21-27	.778	17	70	87	5.8	47	2	23	16	10	11	122	8.1
03	EVANS, Maxwell	14-0	227	16.2	27-61	.443	10-28	.357	21-33	.636	11	21	32	2.3	14	0	22	15	1	5	85	6.1
01	WETZELL, Yanni	15-4	246	16.4	28-56	.500	5-16	.313	22-30	.733	12	33	45	3.0	24	0	5	20	9	9	83	5.5
13	MOYER, Matthew	13-3	197	15.2	20-48	.417	9-25	.360	13-17	.765	22	18	40	3.1	21	0	12	11	8	4	62	4.8
15	BROWN, Clevon	15-2	201	13.4	19-37	.514	1-4	.250	4-11	.364	20	18	38	2.5	21	0	6	8	20	4	43	2.9
30	HUNT, Mac	3-0	5	1.7	2-2	1.000	1-1	1.000	0-0	.000	0	0	0	0.0	0	0	1	0	0	0	5	1.7
14	RICE, Isaiah	3-0	5	1.7	0-0	.000	0-0	.000	0-0	.000	0	0	0	0.0	0	0	0	1	0	0	0	0.0
	Team										24	30	54		1			6				
	Total	15	2999		392-871	.450	120-360	.333	272-384	.708	164	418	582	38.8	257	3	198	190	72	76	1176	78.4
	Opponents	15	3000		382-928	.412	105-330	.318	193-285	.677	167	366	533	35.5	302	-	168	185	48	93	1062	70.8

VU	OPP	Date	Opponent		Score	Att.
1176	1062	11/06/18	WINTHROP	W	92-79	8387
78.4	70.8	11/11/18	at Southern California	W	82-78	3804
+7.6	-	11/16/18	ALCORN STATE	W	79-54	9193
392-871	382-928	11/19/18	LIBERTY	W	79-70	8493
.450	.412	11/23/18	KENT STATE	L	75-77	9061
120-360	105-330	11/27/18	SAVANNAH STATE	W	120-85	8271
.333	.318	+ 12/01/18	vs NC State	L	65-80	5749
8.0	7.0	12/05/18	MIDDLE TENNESSEE	W	79-51	8513
272-384	193-285	12/17/18	ARIZONA STATE	W	81-65	9271
.708	.677	12/22/18	at Kansas State	L	58-69	14062
18.1	12.9	12/29/18	TENNESSEE STATE	W	95-76	9505
582	533	12/31/18	UNC ASHEVILLE	W	90-59	8350
38.8	35.5	* 01/05/19	OLE MISS	L	71-81	10422
+3.3	-	* 01/09/19	at Georgia	L	63-82	9429
198	168	* 01/12/19	at Kentucky	L	47-56	22504
13.2	11.2		,			
190	185	+ = 2018 Air F	orce Reserve Hoophall Invitationa	I presented b	y Citi, Miami	, Fla.
12.7	12.3			•		
-0.3	-		0			
1.0	0.9					
76	93					
5.1	6.2					
72	48					
	$\begin{array}{c} 1176\\ 78.4\\ +7.6\\ 392-871\\ .450\\ 120-360\\ .333\\ 8.0\\ 272-384\\ .708\\ 18.1\\ 582\\ 38.8\\ +3.3\\ 198\\ 13.2\\ 190\\ 12.7\\ -0.3\\ 1.0\\ 76\\ 5.1\end{array}$	$\begin{array}{c ccccccccccccccccccccccccccccccccccc$	$\begin{array}{c ccccccccccccccccccccccccccccccccccc$	$\begin{array}{cccccccccccccccccccccccccccccccccccc$	1176       1062         78.4       70.8         +7.6       -         392-871       382-928         .450       .412         11/06/18       MINTHROP         .450       .412         11/16/18       ALCORN STATE         .450       .412         11/23/18       KENT STATE         120-360       105-330         .333       .318         + 12/01/18       VS NC State         8.0       7.0         272-384       193-285         .708       .677         .708       .677         .708       .677         .708       .677         .709       .6272/18         .708       .677         .709       .6272/18         .708       .677         .12/29/18       TENNESSEE STATE         .8.8       .35.5         .01/05/19       OLE MISS         .13.2       .11.2         .190       .185         .10       .0.9         .12.7       .12.3         .13.2       .12.4         .10       .11.2         .10       .11.2	$1176$ $1062$ $1106/18$ WINTHROPw $92.79$ $78.4$ $70.8$ $11/16/18$ $ALCORN$ $STATE$ w $92.78$ $392-871$ $382.928$ $11/16/18$ $ALCORN$ $STATE$ w $79.54$ $392-871$ $382.928$ $11/19/18$ $LIBERTY$ w $79.70$ $450$ $412$ $11/23/18$ KENT STATEL $75.77$ $120.360$ $105.330$ $11/27/18$ $SAVANNAH$ STATEw $120.85$ $.333$ $.318$ + $12/01/18$ vs NC StateL $65.80$ $8.0$ $7.0$ $12/05/18$ MIDDLE TENNESSEEw $79.51$ $272-384$ $193-285$ $12/17/18$ $ARIZONA$ $STATE$ w $81.65$ $.708$ $677$ $12/22/18$ at Kansas StateL $58.69$ $18.1$ $12.9$ $12/29/18$ TENNESSEE STATEw $95.76$ $582$ $533$ $12/31/18$ UNC ASHEVILLEw $90.59$ $38.8$ $35.5$ $\cdot$ $01/05/19$ $OLE$ MISSL $71.81$ $+3.3$ - $\cdot$ $01/09/19$ at GeorgiaL $63.82$ $190$ $185$ + $= 2018$ Air Force Reserve Hoophall Invitational presented by Citi, Miami $12.7$ $12.3$ + $= 2018$ Air Force Reserve Hoophall Invitational presented by Citi, Miami $12.7$ $16.2$ $5.1$ $6.2$ $5.1$ $6.2$

Blocks per game			4.8	3.2
ATTENDANCE			89466	55548
Home games-Avg/Ga	me		10-8947	4-12450
Neutral site-Avg/Gam	е		-	1-5749
Score by Periods	1st	2nd	Totals	
Vanderbilt	567	609	1176	
Vanuerbiit	207	009	11/0	

# Vanderbilt Combined SEC Overall Statistics



## 2018-19 Vanderbilt Basketball Vanderbilt Combined Team Statistics (as of Jan 12, 2019) Conference games only



RECORD:	OVERALL	HOME	AWAY	NEUTRAL
ALL GAMES	0-3	0-1	0-2	0-0
CONFERENCE	0-3	0-1	0-2	0-0
NON-CONFERENCE	0-0	0-0	0-0	0-0

					Tota		3-Poi	nt	F-Thre	w	I	Rebou	nds									
##	Player	gp-gs	min	avg	fg-fga	fg%	3fg-fga	3fg%	ft-fta	ft%	off	def	tot	avg	pf	dq	а	to	blk	stl	pts	avg
11	SHITTU, Simisola	3-3	93	31.0	15-34	.441	0-1	.000	9-18	.500	9	19	28	9.3	5	0	6	6	3	3	39	13.0
00	LEE, Saben	3-3	94	31.3	9-27	.333	2-5	.400	10-15	.667	0	8	8	2.7	6	0	9	4	0	4	30	10.0
24	NESMITH, Aaron	3-2	82	27.3	11-30	.367	4-17	.235	2-4	.500	8	8	16	5.3	12	1	2	4	2	3	28	9.3
02	TOYE, Joe	3-2	97	32.3	9-28	.321	3-16	.188	6-8	.750	4	9	13	4.3	5	0	3	0	1	0	27	9.0
01	WETZELL, Yanni	3-2	59	19.7	6-14	.429	1-3	.333	2-4	.500	4	4	8	2.7	5	0	0	4	2	2	15	5.0
32	RYAN, Matt	3-3	70	23.3	5-20	.250	5-17	.294	0-0	.000	0	2	2	0.7	8	0	2	1	1	2	15	5.0
13	MOYER, Matthew	3-0	39	13.0	4-10	.400	2-5	.400	3-5	.600	2	2	4	1.3	3	0	1	3	1	2	13	4.3
03	EVANS, Maxwell	3-0	49	16.3	3-9	.333	2-6	.333	2-2	1.000	0	5	5	1.7	5	0	4	5	0	3	10	3.3
15	BROWN, Clevon	3-0	17	5.7	2-5	.400	0-0	.000	0-0	.000	2	1	3	1.0	1	0	0	1	1	0	4	1.3
	Team										9	1	10		1			4				
	Total	3	600		64-177	.362	19-70	.271	34-56	.607	38	59	97	32.3	51	1	27	32	11	19	181	60.3
	Opponents	3	600		78-161	.484	19-60	.317	44-59	.746	32	85	117	39.0	49	-	38	39	23	15	219	73.0

TEAM STATISTICS	VU	OPP
SCORING	181	219
Points per game	60.3	73.0
Scoring margin	-12.7	-
FIELD ĞOALŠ-ATT	64-177	78-161
Field goal pct	.362	.484
3 POINT FG-ATT	19-70	19-60
3-point FG pct	.271	.317
3-pt FG made per game	6.3	6.3
FREE THROWS-ATT	34-56	44-59
Free throw pct	.607	.746
F-Throws made per game	11.3	14.7
REBOUNDS	97	117
Rebounds per game	32.3	39.0
Rebounding margin	-6.7	-
ASSISTS	27	38
Assists per game	9.0	12.7
TURNOVERS	32	39
Turnovers per game	10.7	13.0
Turnover margin	+2.3	-
Assist/turnover ratio	0.8	1.0
STEALS	19	15
Steals per game	6.3	5.0
BLOCKS	11	23
Blocks per game	3.7	7.7
ATTENDANCE	10422	31933
Home games-Avg/Game	1-10422	2-15966
Neutral site-Avg/Game	-	0-0
Score by Periods 1st	2nd Totals	
Vanderbilt 95	86 181	
Opponents 97	122 219	

	Date	Opponent		Score	Att.
*	01/05/19	OLE MISS	L	71-81	10422
*	01/09/19	at Georgia	L	63-82	9429
*	01/12/19	at Kentucky	L	47-56	22504

+ = 2018 Air Force Reserve Hoophall Invitational presented by Citi, Miami, Fla. \* = Conference game



2018-19 Vande	rdiit Basket		_	derbilt	Points-Re	bounds	-Assists	Game	6: South C	arolina 🗡
				00	01	02	03	10	11	13
Opponent	Date	Score		LEE,SABEN	WETZELL,YA	TOYE, JOE	EVANS,MAXW	GARLAND,DA	SHITTU,SIM	MOYER,MATT
WINTHROP	11/06/18	92-79	W	12-6-5	0-0-0	12-6-3	0-0-0	24-3-4	18-10-1	DNP
at Southern California	11/11/18	82-78	W	9-2-3	2-1-0	16-9-1	0-0-0	19-5-1	14-15-3	DNP
ALCORN STATE	11/16/18	79-54	W	10-2-6	2-1-0	14-4-0	4-1-0	3-7-4	20-6-0	5-8-2
LIBERTY	11/19/18	79-70	W	17-3-2	0-0-0	4-2-1	DNP	33-4-4	8-8-0	5-5-1
KENT STATE	11/23/18	75-77	L	13-5-5	2-2-0	15-6-1	8-4-1	2-0-0	20-8-3	2-3-1
SAVANNAH STATE	11/27/18	120-85	W	11-4-4	15-7-2	13-2-1	16-4-3	DNP	17-3-5	10-6-5
vs NC State	12/01/18	65-80	L	15-1-3	2-3-0	1-1-0	10-3-1	DNP	15-6-2	0-4-0
MIDDLE TENNESSEE	12/05/18	79-51	W	7-4-3	5-3-1	6-3-0	9-4-3	DNP	15-6-0	14-2-1
ARIZONA STATE	12/17/18	81-65	W	14-5-3	12-5-1	11-2-0	8-4-3	DNP	9-7-4	0-0-0
at Kansas State	12/22/18	58-69	L	8-2-4	8-9-0	11-2-2	5-2-2	DNP	10-7-2	0-1-0
TENNESSEE STATE	12/29/18	95-76	W	23-4-3	4-0-0	18-3-0	10-2-4	DNP	10-8-1	10-4-0
UNC ASHEVILLE	12/31/18	90-59	W	11-2-4	16-6-1	9-2-0	5-3-1	DNP	17-9-4	3-3-1
OLE MISS	01/05/19	71-81	L	9-5-5	7-3-0	12-7-1	0-0-1	DNP	21-9-3	1-2-1
at Georgia	01/09/19	63-82	L	12-2-2	8-5-0	6-0-1	10-4-1	DNP	10-14-3	5-1-0
at Kentucky	01/12/19	47-56	L	9-1-2	0-0-0	9-6-1	0-1-2	DNP	8-5-0	7-1-0

				14	15	24	30	32
Opponent	Date	Score		RICE,ISAIA	BROWN,CLEV	NESMITH,AA	HUNT,MAC	RYAN,MATT
WINTHROP	11/06/18	92-79	W	DNP	6-6-0	4-2-1	DNP	16-2-1
at Southern California	11/11/18	82-78	W	DNP	8-4-0	10-4-4	DNP	4-5-2
ALCORN STATE	11/16/18	79-54	W	DNP	2-4-1	7-7-1	DNP	12-2-4
LIBERTY	11/19/18	79-70	W	DNP	0-1-1	2-4-0	DNP	10-7-0
KENT STATE	11/23/18	75-77	L	DNP	0-3-0	5-6-2	DNP	8-5-2
SAVANNAH STATE	11/27/18	120-85	W	0-0-0	4-1-0	20-13-3	3-0-1	11-3-3
vs NC State	12/01/18	65-80	L	DNP	4-2-2	9-5-1	DNP	9-5-0
MIDDLE TENNESSEE	12/05/18	79-51	W	0-0-0	5-2-1	9-8-2	0-0-0	9-0-2
ARIZONA STATE	12/17/18	81-65	W	DNP	3-2-0	13-5-1	DNP	11-1-1
at Kansas State	12/22/18	58-69	L	DNP	2-1-0	0-5-1	DNP	14-4-0
TENNESSEE STATE	12/29/18	95-76	W	DNP	3-6-1	9-5-2	DNP	8-3-0
UNC ASHEVILLE	12/31/18	90-59	W	0-0-0	2-3-0	6-7-3	2-0-0	19-4-2
OLE MISS	01/05/19	71-81	L	DNP	4-2-0	8-3-1	DNP	9-0-1
at Georgia	01/09/19	63-82	L	DNP	0-1-0	9-8-0	DNP	3-1-1
at Kentucky	01/12/19	47-56	L	DNP	0-0-0	11-5-1	DNP	3-1-0

# **Vanderbilt Team Statistics**

				Total		3-Point	ers	Free thr	ows		Rebou	nds								
Opponent	Date	Score		fg-fga	pct	3fg-fga	pct	ft-fta	pct	off	def	tot	avg	pf	а	t/o	blk	stl	pts	avg
WINTHROP	11/06/18	92-79	W	34-63	.540	10-30	.333	14-20	.700	5	30	35	35.0	19	15	11	7	4	92	92.0
at Southern California	11/11/18	82-78	W	27-71	.380	9-26	.346	19-30	.633	19	30	49	42.0	20	14	14	1	7	82	87.0
ALCORN STATE	11/16/18	79-54	W	29-64	.453	8-26	.308	13-17	.765	9	34	43	42.3	11	18	11	7	4	79	84.3
LIBERTY	11/19/18	79-70	W	26-52	.500	9-18	.500	18-28	.643	10	29	39	41.5	16	9	15	4	6	79	83.0
KENT STATE	11/23/18	75-77	L	27-58	.466	5-18	.278	16-27	.593	15	29	44	42.0	18	15	15	2	2	75	81.4
SAVANNAH STATE	11/27/18	120-85	W	42-67	.627	15-30	.500	21-25	.840	12	37	49	43.2	12	27	20	10	9	120	87.8
vs NC State	12/01/18	65-80	L	22-56	.393	3-22	.136	18-30	.600	12	21	33	41.7	21	9	12	7	4	65	84.6
MIDDLE TENNESSEE	12/05/18	79-51	W	26-55	.473	9-21	.429	18-19	.947	10	28	38	41.2	16	13	13	5	7	79	83.9
ARIZONA STATE	12/17/18	81-65	W	24-55	.436	12-28	.429	21-29	.724	7	32	39	41.0	18	13	10	4	3	81	83.6
at Kansas State	12/22/18	58-69	L	15-47	.319	7-25	.280	21-27	.778	6	29	35	40.4	22	11	15	2	2	58	81.0
TENNESSEE STATE	12/29/18	95-76	W	29-58	.500	9-27	.333	28-36	.778	7	33	40	40.4	18	11	9	5	5	95	82.3
UNC ASHEVILLE	12/31/18	90-59	W	27-48	.563	5-19	.263	31-40	.775	14	27	41	40.4	15	16	13	7	4	90	82.9
OLE MISS	01/05/19	71-81	L	24-60	.400	6-20	.300	17-29	.586	13	22	35	40.0	16	13	10	5	7	71	82.0
at Georgia	01/09/19	63-82	L	23-70	.329	6-25	.240	11-15	.733	18	23	41	40.1	21	8	10	2	8	63	80.6
at Kentucky	01/12/19	47-56	L	17-47	.362	7-25	.280	6-12	.500	7	14	21	38.8	14	6	12	4	4	47	78.4
Vanderbilt		1176		392-871	.450	120-360	.333	272-384	.708	164	418	582	38.8	257	198	190	72	76	1176	78.4
Opponents		1062		382-928	.412	105-330	.318	193-285	.677	167	366	533	35.5	302	168	185	48	93	1062	70.8



# 2018-19 Vanderhilt Raskethall Notes

|--|



# Vanderbilt Team Highs

Game 1

Points Field Goals Made Field Goal Att.	33 24 23 21 20 20 20 20 20 20 9 9 9 9	_	It Individual Highs anderbilt - INDIVIDUAL GAME HIGHS GARLAND, Darius vs Liberty (11/19/18) GARLAND, Darius vs Winthrop (11/06/18) LEE, Saben vs Chemessee State (12/29/18) SHITTU, Simisola vs Cle Miss (01/06/19) NEGMITH, Acron vs Savanah State (11/29/18) SHITTU, Simisola vs Alcon State (11/29/18) SHITTU, Simisola vs Alcon State (11/6/18) GARLAND, Darius vs Liberty (11/19/18)
Field Goals Made	24 23 21 20 20 20 12 9 9 9	V	GARLAND, Darius vs Liberty (11/19/18) GARLAND, Darius vs Winthrop (11/06/18) LEE, Saben vs Tennessee State (12/29/18) SHITTU, Simisola vs Ole Miss (01/05/19) NESMITH, Acron vs Savarnah State (11/20/18) SHITTU, Simisola vs Kent State (11/20/18) SHITTU, Simisola vs Liberty (11/9/18) GARLAND, Darius S Liberty (11/9/18)
Field Goals Made	24 23 21 20 20 20 12 9 9 9		GARLAND, Darius vs Winthrop (11/06/18) LEE, Saben vs Tennessee State (12/29/18) SHITTU, Simisola vs Ole Miss (01/05/19) NESMITH, Aaron vs Savannah State (11/27/18) SHITTU, Simisola vs Kent State (11/23/18) SHITTU, Simisola vs Akorn State (11/16/18) GARLAND, Darius vs Liberty (11/19/18)
	23 21 20 20 12 9 9 18		LEE, Saben vs Tennessee State (12/29/18) SHITTU, Simisola vs Ole Miss (01/05/19) NESMITH, Acron vs Savannah State (11/27/18) SHITTU, Simisola vs Kent State (11/27/18) SHITTU, Simisola vs Alcorn State (11/6/18) GARLAND, Darivs Liberty (11/9/18)
	21 20 20 12 9 9 18		SHITTU, Simisola vs Ole Miss (01/05/19) NESMITH, Aaron vs Savannah State (11/27/18) SHITTU, Simisola vs Kent State (11/23/18) SHITTU, Simisola vs Alcons State (11/16/18) GARLAND, Darius vs Liberty (11/19/18)
	20 20 20 12 9 9 18		NESMITH, Aaron vs Savannah State (11/27/18) SHITTU, Simisola vs Kent State (11/2318) SHITTU, Simisola vs Alcorn State (11/16/18) GARLAND, Darius vs Liberty (11/19/18)
	20 20 12 9 9 18		SHITTU, Simisola vs Kent State (11/23/18) SHITTU, Simisola vs Alcorn State (11/16/18) GARLAND, Darius vs Liberty (11/19/18)
	20 12 9 9		SHITTU, Simisola vs Alcorn State (11/16/18) GARLAND, Darius vs Liberty (11/19/18)
	12 9 9 18		GARLAND, Darius vs Liberty (11/19/18)
	9 9 18		
Field Goal Att.	9 18		
Field Goal Att.	18		SHITTU, Simisola vs Alcorn State (11/16/18) GARLAND, Darius vs Winthrop (11/06/18)
The Courre			GARLAND, Darius vs Liberty (11/19/18)
	15		SHITTU, Simisola at Georgia (01/09/19)
	15		SHITTU, Simisola vs Kent State (11/23/18)
	15		GARLAND, Darius vs Winthrop (11/06/18)
FG Pct (min 5 made)	.889	(8-9)	LEE, Saben vs Tennessee State (12/29/18)
	.857	(6-7)	SHITTU, Simisola vs Savannah State (11/27/18)
3-Point FG Made	5		GARLAND, Darius vs Liberty (11/19/18)
	4		TOYE, Joe vs Tennessee State (12/29/18)
	4		RYAN, Matt at Kansas State (12/22/18)
	4		RYAN, Matt vs Alcorn State (11/16/18)
3-Point FG Att.	4		RYAN, Matt vs Winthrop (11/06/18) RYAN, Matt vs Winthrop (11/06/18)
3-FOILT FO ALL	9		RYAN, Matt vs Wintiliop (11/00/10) RYAN, Matt vs UNC Asheville (12/31/18)
	9		RYAN, Matt vs Arizona State (12/17/18)
3-Pt FG Pct (min 2 made)	1.000	(3-3)	TOYE, Joe vs Savannah State (11/27/18)
,	1.000	(2-2)	WETZELL, Yanni vs Savannah State (11/27/18)
Free Throws Made	9		SHITTU, Simisola vs Ole Miss (01/05/19)
	9		LEE, Saben vs Arizona State (12/17/18)
	9		LEE, Saben vs NC State (12/01/18)
	9		LEE, Saben vs Liberty (11/19/18)
Free Throw Att.	15		SHITTU, Simisola vs Ole Miss (01/05/19)
	14	(0.0)	LEE, Saben vs Liberty (11/19/18)
FT Pct (min 3 made)	1.000	(6-6) (5-5)	LEE, Saben at Kansas State (12/22/18)
	1.000	(3-5) (4-4)	WETZELL, Yanni vs Arizona State (12/17/18) SHITTU, Simisola at Kansas State (12/22/18)
	1.000	(4-4)	MOYER, Matthew vs Middle Tennessee (12/25/18)
	1.000	(4-4)	NESMITH, Aaron vs Savannah State (11/27/18)
	1.000	(4-4)	GARLAND, Darius at Southern California (11/11/18)
	1.000	(3-3)	LEE, Saben at Georgia (01/09/19)
	1.000	(3-3)	TOYE, Joe vs Ole Miss (01/05/19)
	1.000	(3-3)	LEE, Saben at Southern California (11/11/18)
Rebounds	15		SHITTU, Simisola at Southern California (11/11/18)
	14		SHITTU, Simisola at Georgia (01/09/19)
Assists	6		LEE, Saben vs Alcorn State (11/16/18)
	5		LEE, Saben vs Ole Miss (01/05/19)
	5 5		SHITTU, Simisola vs Savannah State (11/27/18)
	5		MOYER, Matthew vs Savannah State (11/27/18) LEE, Saben vs Kent State (11/23/18)
	5		LEE, Saben vs Winthrop (11/25/16)
Steals	3		WETZELL, Yanni vs Tennessee State (12/29/18)
	3		NESMITH, Aaron vs Savannah State (11/27/18)
	3		LEE, Saben vs Savannah State (11/27/18)
	3		SHITTU, Simisola at Southern California (11/11/18)

		Vand	lerbilt - TEAM GAME HIGHS
POINTS	120		SAVANNAH STATE (11/27/18)
	95		TENNESSEE STATE (12/29/18)
	92		WINTHROP (11/06/18)
	90		UNC ASHEVILLE (12/31/18)
	82		at Southern California (11/11/18)
FIELD GOALS MADE	42		SAVANNAH STATE (11/27/18)
	34		WINTHROP (11/06/18)
FIELD GOAL ATTEMPTS	71		at Southern California (11/11/18)
	70		at Georgia (01/09/19)
FIELD GOAL PERCENTAGE	.627	(42-67)	SAVANNAH STATE (11/27/18)
	.563	(27-48)	UNC ASHEVILLE (12/31/18)
3 PT FIELD GOALS MADE	15		SAVANNAH STATE (11/27/18)
	12		ARIZONA STATE (12/17/18)
3 PT FG ATTEMPTS	30		SAVANNAH STATE (11/27/18)
	30		WINTHROP (11/06/18)
3 PT FG PERCENTAGE	.500	(15-30)	SAVANNAH STATE (11/27/18)
	.500	(9-18)	LIBERTY (11/19/18)
FREE THROWS MADE	31		UNC ASHEVILLE (12/31/18)
	28		TENNESSEE STATE (12/29/18)
FREE THROW ATTEMPTS	40		UNC ASHEVILLE (12/31/18)
	36		TENNESSEE STATE (12/29/18)
FREE THROW PERCENTAGE	.947	(18-19)	MIDDLE TENNESSEE (12/05/18)
	.840	(21-25)	SAVANNAH STATE (11/27/18)
REBOUNDS	49		SAVANNAH STATE (11/27/18)
	49		at Southern California (11/11/18)
ASSISTS	27		SAVANNAH STATE (11/27/18)
	18		ALCORN STATE (11/16/18)
STEALS	9		SAVANNAH STATE (11/27/18)
	8		at Georgia (01/09/19)
BLOCKED SHOTS	10		SAVANNAH STATE (11/27/18)
	7		UNC ASHEVILLE (12/31/18)
	7		vs NC State (12/01/18)
	7		ALCORN STATE (11/16/18)
	7		WINTHROP (11/06/18)
TURNOVERS	20		SAVANNAH STATE (11/27/18)
	15		at Kansas State (12/22/18)
	15		KENT STATE (11/23/18)
	15		LIBERTY (11/19/18)
FOULS	22		at Kansas State (12/22/18)
	21		at Georgia (01/09/19)
	21		vs NC State (12/01/18)

# **Opponent Individual Highs**

#### OPPONENT INDIVIDUAL GAME HIGHS

		c	OPPONENT INDIVIDUAL GAME HIGHS
Points	31		Tyree,Breein vs Ole Miss (01/05/19)
	22		WALKER, Jaylin vs Kent State (11/23/18)
	21		JOSEPH, Collins vs Savannah State (11/27/18)
	21		SMITH, Nych vs Winthrop (11/06/18)
	19		HAMMONDS, RAYSHAUN at Georgia (01/09/19)
	19		JOHNSON, Markell vs NC State (12/01/18)
	19		Nick Rakocevic at Southern California (11/11/18)
Field Goals Made	11		Tyree,Breein vs Ole Miss (01/05/19)
	8		JOSEPH, Collins vs Savannah State (11/27/18)
	8		WALKER, Jaylin vs Kent State (11/23/18)
	8		Nick Rakocevic at Southern California (11/11/18)
Field Goal Att.	18		WALKER, Jaylin vs Kent State (11/23/18)
	17		Derryck Thornton at Southern California (11/11/18)
	17		SMITH, Nych vs Winthrop (11/06/18)
FG Pct (min 5 made)	.800	(8-10)	JOSEPH,Collins vs Savannah State (11/27/18)
(	.778	(7-9)	Hagans, Ashton at Kentucky (01/12/19)
	.778	(7-9)	OGBEIDE, DEREK at Georgia (01/09/19)
3-Point FG Made	5	(	DOTSON,Jaquan vs Savannah State (11/27/18)
o romero mado	4		CHANEY, Armani vs Tennessee State (12/29/18)
	4		WALKER, Jaylin vs Kent State (11/23/18)
	4		AVERY, Jalen vs Kent State (11/23/18)
3-Point FG Att.	9		DOTSON,Jaquan vs Savannah State (11/27/18)
o romerora.	9		CABBIL, Lovell vs Liberty (11/19/18)
3-Pt FG Pct (min 2 made)	1.000	(4-4)	CHANEY, Armani vs Tennessee State (12/29/18)
	1.000	(2-2)	JACKSON II, WILLIAM at Georgia (01/09/19)
Free Throws Made	8	(2 2)	STOKES, Kamau at Kansas State (12/22/18)
	7		Shuler, Devontae vs Ole Miss (01/05/19)
	7		FITPATRICK-DORSEY vs Tennessee State (12/29/18)
Free Throw Att.	12		STOKES, Kamau at Kansas State (12/22/18)
	10		SMITH, Nych vs Winthrop (11/06/18)
FT Pct (min 3 made)	1.000	(6-6)	Tyree,Breein vs Ole Miss (01/05/19)
(	1.000	(5-5)	HAMMONDS, RAYSHAUN at Georgia (01/09/19)
	1.000	(5-5)	FERGUSON, Josh vs Winthrop (11/06/18)
	1.000	(4-4)	Hinson,Blake vs Ole Miss (01/05/19)
	1.000	(4-4)	THORPE, LJ vs UNC Asheville (12/31/18)
	1.000	(4-4)	Edwards,Rob vs Arizona State (12/17/18)
	1.000	(4-4)	GREEN, Antonio vs Middle Tennessee (12/05/18)
	1.000	(4-4)	WILLIAMS, Antonio vs Kent State (11/23/18)
	1.000	(3-3)	WORTHY, Cress vs UNC Asheville (12/31/18)
Rebounds	18	(0 0)	Nick Rakocevic at Southern California (11/11/18)
Toboando	14		Cheatham,Zylan vs Arizona State (12/17/18)
Assists	7		JOHNSON, Markell vs NC State (12/01/18)
100000	6		Shuler, Devontae vs Ole Miss (01/05/19)
Steals	5		HARPER, Tyrell vs Savannah State (11/27/18)
otodio	4		WILLIAMSON, CJ vs Kent State (11/23/18)
	4		DULING, BJ vs Kent State (11/23/18)
Blocked Shots	5		CLAXTON, NICOLAS at Georgia (01/09/19)
	2		Travis, Reid at Kentucky (01/12/19)
	2		WILRIDGE, ETORRION at Georgia (01/09/19)
	2		
	2		HAMMONDS, RAYSHAUN at Georgia (01/09/19)
	2		Olejniczak, Dominik vs Ole Miss (01/05/19) Buffen, KJ vs Ole Miss (01/05/19)
	2		MOORE, Damarri vs Tennessee State (12/29/18)
	2		WOUNE, Daman vs rennessee State (12/29/10)

# **Opponent Game** Highs

Орр	00	n	ie	en	t	•	0	3	A	N	٨I	E	H	IIGI	IS		

POINTS	85		SAVANNAH STATE (11/27/18)
	82		at Georgia (01/09/19)
	81		OLE MISS (01/05/19)
	80		vs NC State (12/01/18)
	79		WINTHROP (11/06/18)
FIELD GOALS MADE	32		at Southern California (11/11/18)
	30		vs NC State (12/01/18)
	30		SAVANNAH STATE (11/27/18)
FIELD GOAL ATTEMPTS	81		at Southern California (11/11/18)
	75		SAVANNAH STATE (11/27/18)
FIELD GOAL PERCENTAGE	.500	(22-44)	at Kentucky (01/12/19)
	.491	(28-57)	OLE MISS (01/05/19)
3 PT FIELD GOALS MADE	16		SAVANNAH STATE (11/27/18)
	12		KENT STATE (11/23/18)
3 PT FG ATTEMPTS	43		SAVANNAH STATE (11/27/18)
	26		at Georgia (01/09/19)
	26		LIBERTY (11/19/18)
3 PT FG PERCENTAGE	.500	(12-24)	KENT STATE (11/23/18)
	.435	(10-23)	TENNESSEE STATE (12/29/18)
FREE THROWS MADE	19		OLE MISS (01/05/19)
	18		TENNESSEE STATE (12/29/18)
FREE THROW ATTEMPTS	27		at Kansas State (12/22/18)
	26		TENNESSEE STATE (12/29/18)
FREE THROW PERCENTAGE	.909	(10-11)	UNC ASHEVILLE (12/31/18)
	.864	(19-22)	OLE MISS (01/05/19)
REBOUNDS	47		at Southern California (11/11/18)
	46		vs NC State (12/01/18)
ASSISTS	16		vs NC State (12/01/18)
	15		OLE MISS (01/05/19)
	15		SAVANNAH STATE (11/27/18)
	15		KENT STATE (11/23/18)
STEALS	13		KENT STATE (11/23/18)
	12		SAVANNAH STATE (11/27/18)
BLOCKED SHOTS	12		at Georgia (01/09/19)
	6		OLE MISS (01/05/19)
TURNOVERS	19		SAVANNAH STATE (11/27/18)
	16		UNC ASHEVILLE (12/31/18)
FOULS	27		UNC ASHEVILLE (12/31/18)
	26		at Southern California (11/11/18)

#### VANDERBILT Individuals

Scoring:

Scored 25 points – Riley LaChance (26), at LSU, 2/20/2018 Scored 30 points –Darius Garland (33), vs. Liberty, 11/19/2018 Scored 35 points – Billy McCaffrey (35), vs. Georgia, 2/24/1993 Scored 40 points – Shan Foster (42) vs. Mississippi State, 3/5/2008

#### Two Players Had 20 Points -

Riley LaChance (26), Jeff Roberson (20) at LSU, 2/20/2018 Three Players Had 20 Points – Derrick Byars (28), Shan Foster (21) and Ross

#### Scored 20 Points in Two Straight Games –

Neltner (20) vs. Toledo, 12/2/2006

Jeff Roberson (26), Riley LaChance (21) vs. Florida (2/17/2018); Riley LaChance (26), Jeff Roberson (20) at LSU (2/20/2018)

#### Scored 20 Points in Three Straight Games -

Jeff Roberson (22) vs. Miss. St., 2/14/18; Jeff Roberson (26) vs. Florida, 2/17/18; Jeff Roberson (20) at LSU, 2/20/18: Riley LaChance (21) vs. Florida, 2/17/18; Riley LaChance (26) at LSU, 2/20/18; Riley LaChance (23) vs. Texas A&M, 2/24/18

#### **Scored 20 Points in Four Straight Games**

– Jeff Roberson (22), vs. Miss. St., 2/14/18; Jeff Roberson (26) vs. Florida, 2/17/18; Jeff Roberson (20) at LSU, 2/20/18; Jeff Roberson (21) vs. Texas A&M, 2/24/18

#### Scored 20 Points in Five Straight Games – Jeff Roberson (21) at Tennessee, 1/23/2018; vs. LSU (20), 1/20/2018; vs. TCU (20), 1/27/2018; at Kentucky (23), 1/30/2018; at Auburn (30), 2/3/2018

Scored 20 Points in Six Straight Games – Shan Foster vs. Georgia (29), 2/23/2008; vs. Tennessee (32), 2/26/2008; at Arkansas (22), 3/1/2008; vs. Mississippi State (42), 3/5/2008; at Alabama (21), 3/8/2008; vs. Auburn (26), 3/13/2008

#### Five Players Scored in Double Figures – Saben Lee (23), Joe Toye (18), Maxwell Evans (10), Matt Moyer (10), Simi Shittu (10) vs. Tennessee State, 12/19/2018

Seven Players Scored in Double Figures – Damian Jones (10), Wade Baldwin IV (20), Riley LaChance (10), Nolan Cressler (14), Joe Toye (10), Matthew Fisher-Davis (12), Josh Henderson (11), vs. Detroit (12/2/15)

Eight Players Scored in Double Figures – Aaron Nesmith (20), Simisola Shittu (17), Maxwell Evans (16), Yanni Wetzell (15), Joe Toye (13), Saben Lee (11), Matt Ryan (11), Matthew Moyer (10), vs. Savannah St., 11/27/2018

Four Players with 15 or more points – Jeff Roberson (19), Matthew Fisher-Davis (19), Riley LaChance (19), Luke Kornet (16) vs. Kentucky, 1/10/2017

#### **Double-Doubles:**

Double-Double – Simi Shittu (10 points, 14 rebounds) at Georgia, 01/09/2019 20-10 game – Aaron Nesmith (20 points, 13 rebounds) vs. Savannah St., 11/27/2018 30-10 game – Jeff Roberson (30 points, 10 rebounds) at Auburn, 2/3/2018 Back-to-back 20-10 games – Matt Freije vs. South Carolina (26 points, 11 rebounds) 1/28/04; vs. Kentucky (20 points, 11 rebounds) 1/31/04 Double-Double in Points and Rebounds – Simi Shittu (10 points, 14 rebounds) at Georgia, 01/09/2019 Double-Double in Points and Assists –

Wade Baldwin IV (15 points, 10 assists – Wastern Michigan, 12/30/2015 Double-Double in Points and Blocks – Luke Kornet (11 points, 10 blocks) vs. Auburn (1/12/2016)

**Double-Double in Points and Steals** – Never

#### Double-Double in Two Consecutive games

 Simisola Shittu (18 points, 10 rebounds)
 vs. Wiinthrop, 11/6/18; (14 points, 15 rebounds) at USC
 Double-Double in three consecutive games – Jeff Roberson vs. Austin Peay (13 points, 10 rebounds) 11/10/2017; at Belmont

points, 10 rebounds) 11/10/2017; at Belmont (13 points, 12 rebounds) 11/10/2017; vs. UNC Asheville (17 points, 12 rebounds) 11/10/2017

#### Two players record double-double –

Damian Jones (24 points, 12 rebounds), Luke Kornet (10 points, 10 rebounds) vs. Trevecca, 11/16/2014

#### Triple-Doubles:

Triple-Double – Luke Kornet (11 points, 11 rebounds, 10 blocks) vs. Auburn, 1/12/16; Brad Tinsley (11 points, 10 rebounds, 10 assists) vs. Presbyterian, 11/12/2010

#### Field Goals:

Made 10 FG in a game - Jeff Roberson (10) at Auburn, 2/3/2018 Made 11 FG in a game - Matthew Fisher-Davis (11) vs. Auburn, 1/4/2017 Made 12 FG in a game – Darius Garland (12) vs. Liberty, 11/19/2018 Made 16 FG in a game - Shan Foster (16) vs. Mississippi State, 3/5/2008 Attempted 15 FG in a game - Darius Garland (15) vs. Winthrop, 11/6/2018 Attempted 16 FG in a game - Riley La-Chance (16) vs. Missouri, 2/27/2018 Attempted 17 FG in a game - Jeff Roberson (17) at Auburn, 2/3/2018 Attempted 18 FG in a game -Darius Garland (18) vs. Liberty, 11/19/2018 Attempted 19 FG in a game -Rod Odom (19) vs. Missouri, 1/16/14 Attempted 20 FG in a game -Jeff Roberson (20), vs. Texas A&M, 2/24/18

#### Three-Pointers:

THE LAST TIME....

Made 5 3-pointers in a game – Darius Garland (5) vs. Liberty, 11/19/2018 Made 6 3-pointers in a game – Riley LaChance (6) vs. Texas A&M, 2/24/18 Made 7 3-pointers in a game – Matthew Fisher-Davis (7) vs. Auburn, 1/4/2017 Made 8 3-pointers in a game – Shan Foster (8) vs. UMass, 1/5/2008 Made 9 3-pointers in a game – Shan Foster (9) vs. Mississippi State, 3/5/2008 Attempted 10 3-pointers in a game – Riley LaChance (10) vs. Missouri, 2/27/2018 Attempted 15 3-pointers in a game – John Jenkins (16) vs. Oregon, 11/11/2011

#### Free Throws:

Made 10 FT in a game – Jeff Roberson (10), at Kentucky, 1/30/2018 Made 12 FT in a game – Jeff Roberson (12) vs. Florida, 2/17/2018 Made 13 FT in a game – A.J. Ogilvy (13) vs. DePaul, 12/5/2009 Made 18 FT in a game – Matt Freije (18) vs. Indiana, 11/24/2003 Attempted 12 FT in a game – Saben Lee (12) vs. Arizona St., 12/17/2018 Attempted 14 FT in a game – Saben Lee (14) vs. Liberty, 11/19/2018 Attempted 15 FT in a game – Saben Lee(16) vs. Kansas St., 12/3/2017

#### **Rebounds:**

10 Rebounds in a game – Simisola Shittu (14), at Georgia 01/09/2019 15 Rebounds in a game – Simisola Shittu

#### (15), at USC, 11/11/2018 10+ Rebounds in Three Consecutive

Games – Jeff Roberson vs. Austin Peay (10) 11/10/2017; at Belmont (12) 11/10/2017; vs. UNC Asheville (12) 11/10/2017

#### Assists:

8 Assists - Riley LaChance (8) vs. Miss. St. (2/14/18)9 Assists - Saben Lee (9) vs. Texas A&M, 2/24/18 10 Assists - Wade Baldwin IV (10) vs. Auburn, 1/12/16 11 Assists - Mario Moore (13) vs. Arkansas, 2/19/2005 12 Assists - Mario Moore (13) vs. Arkansas, 2/19/2005 13 Assists - Mario Moore (13) vs. Arkansas, 2/19/2005 14 Assists - Billy McCaffrey (14) vs. Kentucky, 1/13/1993 5+ Assists in Four Consecutive Games -Wade Baldwin IV (8) vs. Texas A&M, 2/4/16; (9) at Ole Miss, 2/6/16; (7) vs. Missouri, 2/10/16; (7) at Auburn, 2/13/16; (9) at Miss. St., 2/16/16; (7) vs. Georgia, 2/20/16 8+ Assists in Two Consecutive Games-Atiba Prater (9) at Georgia, 2/2/2000; (9) vs. Boston College, 2/6/2000 Blocks: 4 Blocked Shots -- Clevon Brown (4) vs.

Savannah St., 11/27/2018 5 Blocked Shots – Luke Kornet (5) vs. Texas A&M, 2/16/2017 6 Blocked Shots – Luke Kornet (6) at Texas A&M, 3/5/2016 7 Blocked Shots – Clevon Brown (8) at Ole Miss, 3/3/2018 10 Blocked Shots – Luke Kornet (10) vs. Auburn, 1/12/16

#### Steals:

4 Steals – Jeff Roberson (4) vs. Missouri, 2/27/2018 5 Steals – Riley LaChance (5) vs. Penn, 12/22/2014 6 Steals – Dan Cage (6) vs. Furman, 11/28/2006 7 Steals - James Strong (8) vs. Morehead State, 11/24/1998 8 Steals – James Strong (8) vs. Morehead State, 11/24/1998

#### Minutes:

Played every minute – Jeff Roberson at Ole Miss, 3/3/2018 Played over 40 minutes – Jeff Roberson

(43), at Kentucky, 1/30/2018 All 5 starters played 40 minutes –Steve Tchiengang (40), Brad Tinsley (40), Lance Goulbourne (41), Jeffery Taylor (41), and John Jenkins (41), at Louisville, 12/2/2011

#### Fouls:

Technical Foul – Matt Ryan, Simisola Shittu, vs. Liberty, 11/19/2018 Fouled Out –Aaron Nesmith, at Kansas St., 12/22/2018 Two Players Fouled Out – Riley LaChance, Djery Baptiste, vs. Kansas St., 12/3/2017 Three Players Fouled Out – Saben Lee, Clevon Brown, Djery Baptiste vs. Tennessee, 1/9/2018

#### TEAM

Started the game with Opponent Technical Foul - Furman bench, 12/22/2008 Scored 95 or more points - 95 vs. Tennesse State 12/29/2018 (W, 95-76) Scored 100 or more points - 120 vs. Savannah St., 11/27/2018 (W, 120-85) Scored 100 or more points (SEC game) -102 at Ole Miss, 2/16/2012 (W, 102-76) Scored 110 or more points - 120 vs. Savannah St., 11/27/2018 (W, 120-85) Scored 110 or more points (SEC game) -111 vs. Alabama 2/21/1972 (W, 111-91) Scored 120 or more points - 120 vs. Savannah St., 11/27/2018 (W, 120-85) Scored 120 or more points (SEC game) -130 vs. Ole Miss 12/22/1970 (W, 130-112) Scored 130 or more points - 130 vs. Ole Miss 12/22/1970 (W. 130-112) Scored Less than 50 points - 47 at Kentucky, 1/12/2019 (L, 47-56) Scored Less than 40 points - 38 at Tennessee (L, 76-38), 3/1/2014 Scored 20 or less points in half - 17 (2nd half), at Kentucky 1/12/2019 (L, 47-56) Scored 90+ points in three consecutive games - 95 vs. Bradley, 11/24/2007 (W, 95-86); 91 vs. South Alabama, 11/29/2007 (W, 91-88); vs. Georgia Tech, 12/1/2007 (W, 92-79) Allowed 90 or more points - 91, at Auburn, 2/3/2018 (L, 93-81) Allowed 100 or more points - 106, Kentucky, 3/5/2003 (L, 44-106)

Allowed Less than 50 points -48,



# The Last Time...

Attempted 25 FG in a game - Malik Monk

Made 5 3-pointers in a game – Jaquan

Dotson (5), vs. Savannah St., 11/27/2018

Jamal Murray, vs. Kentucky (6), 2/27/16

Made 7 3-pointers in a game - Chandler

Made 8 3-pointers in a game-Brian Sul-

Attempted 10 3-pointers in a game - Jor-

dan McLaughlin (11), vs. USC, 11/19/2017

Made 10 FT in a game - Grant Williams (12)

Made 16 FT in a game – Ben Simmons (16),

Made 17 FT in a game - Morris Almond (17)

Attempted 10 FT in a game - Kamau Stokes

Attempted 14 FT in a game - Grant Williams,

Attempted 15 FT in a game – Grant Williams

10 Rebounds in a game – Reid Travis (12) at

15 Rebounds in a game - Sebastian Saiz

18 Rebounds in a game - Nick Rakocevic

19 Rebounds in a game - Omar Samhan

Attempted 13 FT in a game - lan Dubose

(13) vs. Houston Baptist, 12/20/2017

(25) at Kentucky, 2/28/2017

Made 6 3-pointers in a game

Parsons (7) vs. Florida, 1/25/2009

livan (8) vs. Miami (OH), 1/2/2012

**Three-Pointers:** 

Free Throws:

LSU, 1/2/2016

**Rebounds:** 

Kentucky, 1/12/2019

(16), vs. Ole Miss, 2/4/2017

(18) at USC, 11/11/2018

at Rice, 1/3/2007

at Tennessee, 1/23/2018

(12) vs. Kansas St., 12/22/2018

(14) at Tennessee, 1/23/2018

(15) vs. Tennessee, 1/9/2018

Game 16: South Carolina 🛛 🕱

6 Steals - Jajuan Johnson (6) vs. Marquette, 11/11/2016 7 Steals - Aaron Lucas (7) at South Carolina, 1/19/2002 8 Steals - Steve Wojoechowski (8) at Duke, 11/22/1996 Two players with 3 steals - Tyrell Harper (5), Romani Hansen (3) vs. Savannah St., 11/27/2018

#### Minutes:

Played every minute - Jordan Barnett vs. Missouri, 2/27/2018 Played over 40 minutes - Kevin Knox (40), at Kentucky, 1/30/2018

#### Fouls:

Technical Foul - Luguentz Dort, vs. Arizona State, 12/17/2018 Fouled Out - Barry Brown at Kansas St. 12/22/2018 Three Players Fouled Out - Jordan Usher, Derryck Thornton, Kevin Porter, Jr. at USC, 11/11/2018

#### **Opponent - Team**

Scored 90 or more points at Memorial Gym - 92 vs. Tennessee, 1/9/2018 (L, 84-92) Scored 100 or more points - 106 at Kentucky 3/5/2003 (L, 44-106) Scored 110 or more points - 120 vs. Kentucky 2/7/1996 (L, 81-120) Scored 120 or more points - 120 vs. Kentucky 2/7/1996 (L, 81-120) Scored 130 or more points - Never Scored Less than 50 points - 41 vs. Texas A&M, 3/9/17 (W, 66-41) Scored Less than 40 points - 31 at Mississippi State, 2/23/2013 (W, 72-31) Shot 50% or Better - .500 at Kentucky, 1/12/2019 (Kentucky, 56-47) Shot 60% or Better - .625 at LSU (LSU 88, VU 78), 2/20/2018 Shot 60% or Better from 3PT - .654 (17-26), at Auburn, 2/3/2018 Shot less than 30% FG- .250 (4-16), at Kentucky, 1/12/2019 (L, 47-56) Shot less than 15% from 3PT-.143 (2-14), vs. M. Tennessee, 12/5/2018 (W, 79-51) Held Opponent Without a 3-Pointer - vs. Nebraska, 11/18/10 (W, 59-49) Shot 90% or Better from Free Throw Line -90.0, at Florida, 12/30/2017 (27-30) Shot less than 50% from Free Throw Line -.467, vs. Minnesota, 12/3/2016 (L, 52-56) Attempted 30 FT -32, vs. Texas A&M, 2/24/18 Attempted 40 FT - 42 at Mississippi State, 2/12/2007 Attempted 45 or More FT - 49 at South Carolina, 1/28/2009 Attempted Zero FT - vs. TCU, 1/27/2018 Attempted five or less FT - 1 vs. Miami (OH), 1/2/2012 Made 30 FT – 32, at South Carolina, 1/28/2009 Made 0 FT - vs. TCU, 1/27/2018 Made 12 3PT - 12, vs. Missouri, 2/27/2018 Made 15 3PT - 16, vs. Savannah St., 11/27/2018 Attempted 30 or more 3PT - 43 vs. Savannah St., 11/27/2018 Had 20 Turnovers - 20 vs. MTSU, 12/21/2012

vs. Houston Baptist, 12/20/2017 (W, 81-48) Allowed 40 or Less points - 31, at Mississippi State, 2/23/2013 (W, 72-31) Shot 60% or better - .627 vs. Savannah St., 11/27/18 (W, 120-85) Shot 60% or better from three - .643 vs. Purdue, 12/13/14 (W, 81-71) Shot over 67% FG - .679 vs. TSU, 12/19/2009 (W, 84-71) Shot lower than 30% - .250 at Arkansas 2/10/18 (L, 54-72) Allowed 60% shooting - .625 at LSU, 2/20/2018 (L, 78-88) Scored 100 points in two consecutive games - 111 vs. North Alabama 12/20/1980 (W, 111-79) and 111 vs. Memphis 12/23/1980 (W, 111-96) Scored 100 points in three consecutive games - Never Scored 100 points in Consecutive SEC games - 104 vs. LSU 2/19/1972 (W, 104-83) and 111 vs. Alabama 2/21/1972 (W, 111-91) Won game by 70 points or more – 71 vs. Union (Tenn.) (W, 95-24), 1911-12 Won game by 60 points or more - 71 vs. Union (Tenn.) (W, 95-24), 1911-12 Won game by 50 points or more - 50 vs. Detroit (W, 102-52) 12/2/2015 Lost by 25 or More Points - vs. Virginia, 11/23/17 (L. 68-42) Game decided by one point - vs. Miss. St. (2/14/18) (W, 81-80) Two consecutive games decided by one point - at South Carolina (L, 70-71) 1/7/1998 and Tennessee (W, 80-79) 1/10/1998 Three consecutive games decided by one point - Never Shot 90% or Better from Free Throw Line (min. 10 att.) - 94.7% vs. M. Tennessee, 12/5/2018 (18-19) Shot less than 50% from Free Throw Line – 46.9% vs. Morgan State (15-32) 11/23/13 Shot less than 20% from 3PT - .156 (3-22) vs. N.C. State 12/1/2018 (L, 80-65) Attempted 30 FT - 30 (18-30) vs. N.C. State 12/1/2018 Attempted 35 FT - 36 (28-36) vs Tennessee State, 12/29/2018 Attempted 40 FT - 40 (90-59) vs. UNC Asheville, 12/31/2018 Attempted five or less FT - 3 at Texas A&M, 1/31/2017 Made 30 FT - 30, vs. UNC Asheville, 12/31/18 Made 15 3FG - 17 vs. Alcorn St., 12/22/2017 Won an Overtime Game -vs. Florida 3/10/2017 (W, 72-62) Lost an Overtime Game - at Kentucky, 1/30/2018 (L. 81-83) Played Two Overtimes -vs. Yale 1/3/15 (W, 79-74) Played Three Overtimes - at Ole Miss 2/17/1982 (L, 51-48) Played Four Overtimes - at Ole Miss 2/17/1982 (L, 51-48) Played consecutive games that went to overtime - vs. Xavier 11/28/2011 (L. 82-70) and at Louisville, 12/2/2011 (L, 62-60) Had 20 Turnovers - 20, vs. Savannah St., 11/27/2018 Had 10 Blocks - 10, vs. Savannah St., 11/27/2018

#### **Opponent - Individuals** Scoring:

Scored 25 points - Tremont Waters (28) at LSU, 2/20/2018

Scored 30 points - Breein Tyree (31) vs Ole Miss, 1/05/2019 Scored 35 points - Grant Williams (37), vs.

Tennessee, 1/9/2018 Scored 40 points - Morris Almond (44),

Rice, 1/3/2007 Two Players Had 20 Points -- Grant Williams

(37), Admiral Schofield (22), vs. Tennessee, 1/9/2018 **Five Players Scored in Double Figures** 

Deandre Burnett (17), Terence Davis (17), Breein Tyree (11), Justas Furmanavicius (11), Sebastian Saiz (10), vs. Ole Miss, 2/4/2017

Six Players Scored in Double Figures -Bam Doyne (22), Dwayne Curtis (12), Todd Abernethy (11), Clarence Sanders (11), Polynice (10) and Williams (10), vs. Ole Miss. 1/27/2007 Four Players with 15 or more points - Erik

Daniels (20), Marquis Estill (17), Kelenna Azubuike (16) and Gerald Fitch (15) vs. Kentucky, 3/5/2003

#### **Double-Doubles:**

**Double-Double** – Nick Rakocevic (19 points, 18 rebounds) at USC, 11/11/2018 Triple-Double - Sam Muldrow (16 points, 14 rebounds and 10 blocks) at South Carolina, 1/8/2010

20-10 game - Dylan Windler (24 points, 11 rebounds), at Belmont, 11/13/2017 30-10 game – Ben Simmons (36 points, 14 rebounds), LSU, 1/2/2016

#### **Double-Double in Points and Rebounds**

- Nick Rakocevic (19 points, 18 rebounds) at USC, 11/11/2018 Double-Double in Points and Assists -Nick Calathes (15 points, 10 assists) at Florida, 1/27/2008 Two players record double-doubles -

Prince Ibeh (13 points, 11 rebounds), Kerwin Roach, Jr. (15 points, 11 rebounds), at Texas, 1/30/2016

#### Field Goals:

Made 10 FG in a game - Tremont Waters (10) at LSU, 2/20/2018 Made 11 FG in a game - Breein Tyree (11), vs. Ole Miss 1/05/2019 Made 12 FG in a game - Shai Gilgeous-Alexander (12) at Kentucky, 1/30/2018 Made 13 FG in a game - Duop Reath (13) vs. LSU, 1/20/2018 Attempted 15 FG in a game - Chris Silva (15) at South Carolina, 1/6/2018 Attempted 16 FG in a game - Antonio Green, vs. M. Tennessee, 12/5/2018 Attempted 17 FG in a game - Derryck Thornton (17), at USC, 11/11/2018 Attempted 18 FG in a game - Jaylin Walker (18) vs. Kent State, 11/23/2018 Attempted 19 FG in a game - Shai Gilgeous-Alexander (19) at Kentucky, 1/30/2018 Attempted 20 FG in a game - Duop Reath (20) vs. LSU, 1/20/2018

(19) at St. Mary's, 11/20/2009 20 Rebounds in a game - Roy Rogers (20) at Alabama, 1/3/1996 Assists 8 Assists - Lamar Peters (8) vs. Miss. St. (2/14/18)9 Assists - Tremont Waters (9) at LSU, 2/20/2018 10 Assists - Alex Caruso (10) at Texas A&M. 1/31/2015 11 Assists – Dee Bost (11) vs. Mississippi State, 3/11/2011 12 Assists – Jared Harper (14) at Auburn, 2/3/2018 Blocks: 4 Blocked Shots - Kevarrius Hayes (4), at Florida, 12/30/2017 5 Blocked Shots -- Nicolas Claxton (5), at

Georgia, 1/09/19 6 Blocked Shots - Reggie Lynch, (6), vs. Minnesota, 12/3/16 7 Blocked Shots - Daniel Gafford, (7), at Arkansas, 2/10/18 8 Blocked Shots - Jarvis Varnado (9) vs. Mississippi State, 2/3/2010 10 Blocked Shots - Sam Muldrow (10) at South Carolina, 1/8/2011

#### Steals:

5 Steals - Tyrell Harper (5) vs. Savannah St., 11/27/2018



2018-19 Vanderbilt Basketball Notes



# **CLEVON BROWN**

Junior, Forward 6'8" 240 lbs. San Antonio, Texas Churchill HS

# SEASON HIGHS

# **CAREER HIGHS**

Points: 13, vs. Austin Peay (11/10/17) FG Made: 6, vs. Austin Peay (11/10/17) FG Atts: 11, vs. Austin Peay (11/10/17) 3FG Made: 2, 2x, last at Missouri (2/11/17) 3FG Atts: 3, 2x, at Missouri (2/11/17) FT Made: 2, 4x, last vs. Savannah St. (11/27/18) FT Atts: 4, vs. Texas A&M (2/16/17) Rebounds: 7, at Kentucky (1/30/18) Assists: 2, vs. N.C. State (12/1/18) Turnovers: 4, at Auburn (2/3/18) Blocks: 8, at Ole Miss (3/3/18) Steals: 2, vs. Austin Peay (11/10/17) Minutes: 31, at Kentucky (1/30/18)

# BROWN NOTEBOOK

- Leads team in blocks (1.4 per game).
- O Made two starts this season (Savannah State, N.C. State).
- Tallied eight points and four rebounds in win at USC; had three blocks vs. Liberty.
- Played in 32 games and made four starts in 2017-18. Averaged 3.9 points and 3.1 rebounds per game.
  - Tallied a career-high eight blocks at Ole Miss. Also added six points and four rebounds. Most blocks for a Commodore since Luke Kornet had 10 vs. Auburn on 1/12/16
  - O Played career-high in minutes against TCU (26) and Kentucky (31). Had career-high 7 rebounds at UK.
  - Scored a career-high 13 points in win over Austin Peay. Also set new career bests in field goals made and steals, and tied a career high in rebounds and blocks.
  - O Played in 34 games and averaged 1.6 points and 1.5 rebounds per game as a freshman in 2016-17.
  - Signed with the Commodores in November of 2015.
  - Made career debut vs. Marquette, scored five points against Golden Eagles; scored career-high six points vs. Norfolk State.
  - Was ranked as the 9th-best player in the state of Texas by Texas Hoops, and the 126th-ranked player nationally by Rivals.com.
  - Ranked as the 26th-ranked power forward in the country by Scout.com, he also received offers from Texas, Illinois, Notre Dame, and Auburn.

# BROWN GAME-BY-GAME (JUNIOR)

	Opponent	М	FG-A	3P-A	FT-A	Reb	PF	Α	Т	В	S	PTS
	N6 Winthrop	19	3-5	0-1	0-0	6	3	0	2	2	0	6
	N11 @USC	18	4-8	0-2	0-3	4	2	0	0	1	1	8
	N16 Alcorn State	19	1-4	0-0	0-0	4	2	1	0	1	0	2
	N19 Liberty	11	0-1	0-0	0-0	1	1	1	1	3	1	0
	N23 Kent State	6	0-2	0-0	0-0	3	1	0	0	0	0	0
	N27 Savannah State*	20	1-2	0-0	2-2	1	0	0	0	4	1	4
	D1 vs. N.C. State*	16	2-2	0-0	0-2	2	3	2	1	1	1	4
	D5 Middle Tennessee	21	2-4	1-1	0-0	2	3	1	1	1	0	5
	D17 Arizona State	12	1-1	0-0	1-2	2	2	0	1	1	0	3
	D22 @Kansas State	13	1-1	0-0	0-0	1	0	0	0	0	0	2
	D29 Tennessee State	13	1-1	0-0	1-2	6	3	1	0	2	0	3
	D31 UNC Asheville	16	1-1	0-0	0-0	3	0	0	1	3	0	2
	J5 Ole Miss	8	2-4	0-0	0-0	2	0	0	0	1	0	4
	J9 @Georgia	5	0-1	0-0	0-0	1	1	0	1	0	0	0
	J12 @Kentucky	4	0-0	0-0	0-0	0	0	0	0	0	0	0
	J16 South Carolina											
	J19 Mississippi State											
	J23 Tennessee											
	J26 @Oklahoma											
	J29 Kentucky											
	F2 @Missouri											
	F5 @Arkansas											
·	F9 Alabama											
	F13 @Florida											
	F16 Auburn											
	F19 @Tennessee											
	F23 @Alabama											
	F27 Florida											
	M2 @Texas A&M											
	M6 Arkansas											
	M9 @LSU											

Brown's	s Over	all S	Statis	tics a	t Va	nder	bilt																		
Year	GP	GS	Min	Avg	FG	FGA	Pct	3FG 3	BFGA	Pct	FT	FTA	Pct	Off	Def	Tot	Avg	PF	FO	Ast	<b>TO</b>	Blk	Stl	Pts	Avg
2016-17	34	0	258	7.6	20	51	.392	8	27	.296	7	12	.583	16	34	50	1.5	35	0	3	16	14	1	55	1.6
2017-18	32	4	543	17.0	51	112	.455	11	46	.239	12	26	.462	42	56	98	3.1	67	3	7	27	43	9	125	3.9
2018-19	15	2	201	13.4	19	37	.514	1	4	.250	4	11	.364	20	18	38	2.5	21	0	6	8	20	4	43	2.9
TOTAL	81	6	1002	12.4	90	200	.450	20	77	.260	23	49	.469	78	108	186	2.3	123	3	16	51	77	14	223	2.8
Brown's	SEC	Stat	tistics	s at V	and	erbilt																			
Brown's <u>Year</u>	SEC	Stat <u>GS</u>	tistics Min	s at V <b>Avg</b>	and FG		Pct	3FG :	BFGA	Pct	FT	FTA	Pct	Off	Def	Tot	Avg	PF	FO	Ast	то	Blk	Stl	Pts	Avg
				-			_	<b>3FG :</b> 3	<b>BFGA</b> 12	<b>Pct</b> .250	<b>FT</b> 3	<b>FTA</b> 7	<b>Pct</b> .429	<b>0ff</b> 8	<b>Def</b> 15	<b>Tot</b> 23	<b>Avg</b>	<b>PF</b> 17	<b>FO</b>	<b>Ast</b> 2	<b>TO</b> 7	<b>Bik</b> 9	<b>Stl</b> 0	<b>Pts</b> 26	<b>Avg</b> 1.5
Year			Min	Avg	FG	FGA	Pct		<b>BFGA</b> 12 25			<b>FTA</b> 7 15				<b>Tot</b> 23 66	4 4	<b>PF</b> 17 42	<b>FO</b> 0 2	<b>Ast</b> 2 5	<b>T0</b> 7 20				-
<b>Year</b> 2016-17	<b>GP</b> 17		<b>Min</b> 118	<b>Avg</b> 6.9	<b>FG</b> 10	<b>FGA</b> 24	<b>Pct</b> .417	3	12	.250		7	.429	8	15	23	1.4	17	<b>FO</b> 0 2 0	2	7	9	0		1.5





# MAXWELL EVANS



# <u>SEASON HIGHS</u>

Points: 16, vs. Savannah St. (11/27/18) FG Made: 6, vs. Savannah St. (11/27/18) FG Atts: 9, vs. Savannah St. (11/27/18) 3FG Made: 2, 3x, last at Georgia (1/9/19) 3FG Atts: 5, at Georgia (1/9/19) FT Made: 5, 2x, last vs. Tennessee State (12/29/18) FT Atts: 9, at Kansas St. (12/22/18) Rebounds: 4, 5x, last at Georgia (1/9/19) Assists: 4, vs. Tennessee State (12/29/18) Turnovers: 4, at Kentucky (1/12/19) Blocks: 1, vs. Savannah St. (11/27/18) Steals: 2. at Georgia (1/9/19) Minutes: 26, vs. Savannah St. (11/27/18)

# <u>CAREER HIGHS</u>

Points: 16, vs. Savannah St. (11/27/18) FG Made: 6, 2x, vs. Savannah St. (11/27/18) FG Atts: 10, vs. Houston Baptist (12/20/17) 3FG Made: 3, vs. Texas A&M (2/24/18) 3FG Atts: 6, vs. Alabama (1/2/18) FT Made: 8, at Arkansas (2/10/18) FT Atts: 9, at Arkansas (2/10/18) Rebounds: 9, at Arkansas (2/10/18) Assists: 4, vs. Tennessee State (12/29/18) Turnovers: 4, 2x, last at Kentucky (1/12/19) Blocks: 1, vs. Savannah St. (11/27/18) Steals: 2, at Georgia (1/9/19) Minutes: 29, at Auburn (2/3/18)

M9 @LSU

# EVANS NOTEBOOK

Scored a career-high 16 points in season-best 26 minutes against Savannah State; scored 10 points at Georgia. O Played season-high 21 minutes against Kent State and scored eight points.

- Played in 29 games and made 15 starts as a true freshman...Averaged 3.9 points and 1.9 rebounds per game.
- Tied a career high with 14 points at Ole Miss all of which came in first half.
- Scored eight points on 8-9 shooting from the FT line against Razorbacks; also had career-high nine rebounds.
- C Tallied 13 points at Auburn in a career-best 29 minutes.
- Scored career-high 14 points, all in the second half, against Houston Baptist.
- 6'2 guard from Bellaire High School in Houston, Texas, was the number 16-ranked prospect in the state of Texas and 247sports.com ranked him as the 11th-ranked combo guard nationally at the end of his junior season. Chose the Commodores over Purdue, Northwestern, and Kansas State.
- Four-year starter and captain who averaged 32.7 points, 7.1 rebounds, 6.5 assists, 3.2 steals, and 2.0 blocks as a senior at Bellaire, where he played for coach Bruce Glover.

Son of Carlis and Sharon...Is a triplet with sisters Megan and Maya, who each play volleyball at Alabama A&M... Also has an older brother Denzel, who is a running back at the University of Kansas...Advice to young people: "Always work hard on what you want to achieve."

# EVANS GAME-BY-GAME (SOPHOMORE)

LVANO GANE											
Opponent	Μ	FG-A	3P-A	FT-A	Reb	PF	Α	т	В	S	PTS
N6 Winthrop	3	0-0	0-0	0-0	0	0	0	0	0	0	0
N11 @USC	2	0-1	0-1	0-1	0	0	0	0	0	0	0
N16 Alcorn State	7	2-3	0-1	0-0	1	1	0	0	0	1	4
N19 Liberty	DNP										
N23 Kent State	21	3-7	1-1	1-4	4	0	1	0	0	0	8
N27 Savannah State	26	6-9	2-4	2-2	4	1	3	3	1	0	16
D1 vs. N.C. State	20	4-7	1-3	1-2	3	3	1	2	0	0	10
D5 Middle Tennessee	22	3-8	1-3	2-2	4	2	3	1	0	0	9
D17 Arizona State	17	3-5	2-3	0-0	4	0	3	1	0	0	8
D22 @Kansas State	24	0-3	0-1	5-9	2	0	2	2	0	0	5
D29 Tennessee State	19	2-5	1-3	5-6	2	1	4	0	0	1	10
D31 UNC Asheville	16	1-4	02	3-5	3	0	1	1	0	0	5
J5 Ole Miss	9	0-1	0-1	0-0	0	0	1	0	0	0	0
J9 @Georgia	25	3-7	2-5	2-2	4	3	1	1	0	2	10
J12 @Kentucky	15	0-1	0-0	0-0	1	2	2	4	0	1	0
J16 South Carolina											
J19 Mississippi State											
J23 Tennessee											
J26 @Oklahoma											
J29 Kentucky											
F2 @Missouri											
F5 @Arkansas											
F9 Alabama											
F13 @Florida											
F16 Auburn											
F19 @Tennessee											
F23 @Alabama											
F27 Florida											
M2 @Texas A&M											
M6 Arkansas											
F19 @Tennessee F23 @Alabama F27 Florida M2 @Texas A&M											

Evans'	Overal	ll Sta	atistio	cs at	Van	derbi	lt																		
Year	GP	GS	Min	Avg	FG	FGA	Pct	3FG	3FGA	Pct	FT	FTA	Pct	Off	Def	Tot	Avg	PF	FO	Ast	<b>TO</b>	Blk	Stl	Pts	Avg
2017-18	29	15	378	13.0	34	95	.358	18	54	.333	28	33	.848	15	41	56	1.9	33	0	14	25	0	9	114	3.9
2018-19	14	0	227	16.2	27	61	.443	10	28	.357	21	33	.636	11	21	32	2.3	14	0	22	15	1	5	85	6.1
TOTAL	43	15	605	14.1	61	156	.391	28	82	.341	49	66	.742	26	62	88	2.0	47	0	36	40	1	14	199	4.6
Evans'	SEC S	tatis	stics	at Va	nder	bilt																			
Evans' <u>Year</u>		tatis <b>GS</b>	stics a Min	at Va <u>Avg</u>		bilt FGA	Pct	3FG	3FGA	Pct	FT	FTA	Pct	Off	Def	Tot	Avg	PF	FO	Ast	то	Blk	Stl	Pts	Avg
				-			Pct .346	<b>3FG</b>	<b>3FGA</b> 32	<b>Pct</b> .375	<b>FT</b> 26	<b>FTA</b> 30	<b>Pct</b> .867	<b>Off</b> 13	<b>Def</b> 28	<b>Tot</b> 41	<b>Avg</b> 2.4	<b>PF</b> 24	<b>FO</b>	<b>Ast</b> 7	<b>TO</b> 19	Bik 0	<b>Stl</b> 6	<b>Pts</b> 74	<b>Avg</b> 4.4
Year			Min	Avg	FG	FGA						30							<b>FO</b> 0 0	<b>Ast</b> 7 4		<b>Bik</b> 0 0			





2018-19 Vanderbilt Basketball Notes



# DARIUS GARLAND

Freshman, Guard 6'2" 175 lbs. Nashville, Tenn. Brentwood Academy

# SEASON HIGHS

Points: 33, vs. Liberty (11/19/18) FG Made: 12, vs. Liberty (11/19/18) FG Atts: 18, vs. Liberty (11/19/18) 3FG Made: 5, vs. Liberty (11/19/18) 3FG Atts: 8, vs. Liberty (11/19/18) FT Made: 4, 2x, last vs. Liberty (11/19/18) FT Atts: 5, 2x, last vs. Liberty (11/19/18) Rebounds: 7, vs. Alcorn St. (11/16/18) Assists: 4, 3x, last vs. Liberty (11/19/18) Turnovers: 6, at USC (11/11/18) Blocks: 2, vs. Winthrop (11/6/18) Steals: 2, vs. Winthrop (11/6/18) Minutes: 37, vs. Liberty (11/19/18)

# CAREER HIGHS

Points: 33, vs. Liberty (11/19/18) FG Made: 12, vs. Liberty (11/19/18) FG Atts: 18, vs. Liberty (11/19/18) 3FG Made: 5, vs. Liberty (11/19/18) 3FG Atts: 8, vs. Liberty (11/19/18) FT Made: 4, 2x, last vs. Liberty (11/19/18) FT Atts: 5, 2x, last vs. Liberty (11/19/18) Rebounds: 7, vs. Alcorn St. (11/16/18) Assists: 4, 3x, last vs. Liberty (11/19/18) Turnovers: 6, at USC (11/11/18) Blocks: 2, vs. Winthrop (11/6/18) Steals: 2, vs. Winthrop (11/6/18) Minutes: 37, vs. Liberty (11/19/18)

# GARLAND NOTEBOOK

D5 Middle Tennessee

D17 Arizona State

D22 @Kansas State

D29 Tennessee State

D31 UNC Asheville

J5 Ole Miss

J9 @Georgia

J12 @Kentuckv

J23 Tennessee J26 @Oklahoma

J29 Kentucky

F2 @Missouri

F5 @Arkansas

F9 Alabama

F13 @Florida

F16 Auburn

F27 Florida

M6 Arkansas

M9 @LSU

F19 @Tennessee

F23 @Alabama

M2 @Texas A&M

J16 South Carolina

J19 Mississippi State

- O Injured meniscus in left knee vs. Kent State and will miss the remainder of the season.
- Scored 33 points vs. Liberty, the second-most ever by a Commodore freshman and the second-most by a Vanderbilt player since 1996-97.
- Named the SEC Freshman of the Week after averaging 21.5 points, 4.0 rebounds, 2.5 assists, 1.0 block, and 1.5 steals in two Commodore victories
- Tallied 24 points, four assists, three rebounds, two steals, and two blocks in his collegiate debut vs. Winthrop.
- Garland, from Nashville, Tenn. and the Brentwood Academy, signed his National Letter of Intent with the Commodores in November in 2017. A consensus five-star recruit by most recruiting services, Garland enters the Vanderbilt program as one of the nation's best incoming point guards.
- Attended Brentwood Academy and won a TSSAA-record-tying four state championships with the Eagles and became only the second player in state history to claim three consecutive Mr. Basketball awards (Brentwood Academy's Brandan Wright - 2004 to 2006).
- Averaged 28.6 points per game as a senior and shot 59.7 percent from the field.
- Named a 2018 McDonald's All-American and a Naismith National Player of the Year semifinalist, becoming only the second Commodore to be named a McDonald's All-American (class of 2018 signee Simi Shittu) and the first named as a Naismith semifinalist. Also a Jordan Brand nominee.
- Named the Gatorade Tennessee Player of the Year in 2018.

DNP

DNP

DNP

DNP

DNP

DNP

DNP

DNP

Darius Kinnard Garland...January 26, 2000...Son of Winston and Felicia Garland...Has one brother, Desmond Nun nery...Plans to major in Communications and Broadcasting...Advice to young people: "Never be satisfied."

# GARLAND GAME-BY-GAME (FRESHMAN)

GARLAND GA		-GAIVI		JHIVI/							
Opponent	М	FG-A	3P-A	FT-A	Reb	PF	Α	Т	В	S	PTS
N6 Winthrop*	36	9-15	3-7	3-5	3	1	4	2	2	2	24
N11 @USC*	36	6-14	3-5	4-4	5	4	1	6	0	1	19
N16 Alcorn State*	28	1-6	0-3	1-2	7	0	4	3	0	0	3
N19 Liberty*	37	12-18	5-8	4-5	4	2	4	4	0	1	33
N23 Kent State*	2	1-1	0-0	0-0	0	0	0	0	0	0	2
N27 Savannah State	DNP										
D1 vs. N.C. State	DNP										

Garland's	s Ove	erall	Stati	stics	at V	ande	erbilt																		
Year	GP	GS	Min	Avg	FG	FGA	Pct	3FG 3	BFGA	Pct	FT	FTA	Pct	Off	Def	Tot	Avg	PF	F0	Ast	<b>TO</b>	Blk	Stl	Pts	Avg
2018-19	5	5	139	27.8	29	54	.537	11	23	.478	12	16	.750	2	17	19	3.8	7	0	13	15	2	4	81	16.2
TOTAL	5	5	139	27.8	29	54	.537	11	23	.478	12	16	.750	2	17	19	3.8	7	0	13	15	2	4	81	16.2





# **SABEN LEE**

0

Sophomore, Guard 6'2" 183 lbs. Phoenix, Ariz. Corona Del Sol HS

# SEASON HIGHS

Points: 23, vs. Tennessee State (12/29/18) FG Made: 8, vs. Tennessee State (12/29/18) FG Atts: 13, at USC (11/11/18) 3FG Made: 1, 6x, last at Kentucky (1/12/19) 3FG Atts: 4, 2x, last vs. Kent St. (11/23/18) FT Made: 9, 3x, last vs. Arizona St. (12/17/18) FT Atts: 14, vs. Liberty (11/19/18) Rebounds: 6, vs. Winthrop (11/6/18) Assists: 6, vs. Alcorn St. (11/16/18) Iurnovers: 6, vs. Kent St. (11/23/18) Blocks: 1, 2x, last at Kansas St. (12/22/18) Steals: 3, vs. Savannah St. (11/27/18) Minutes: 35, vs. Ole Miss (1/5/19)

# CAREER HIGHS

Points: 24, vs. Arizona State (12/17/17) FG Made: 9, vs. Arizona State (12/17/17) FG Atts: 14, 3x, last at Ole Miss (3/3/18) 3FG Made: 3, 3x, last at LSU (2/20/18) 3FG Atts: 6, vs. Austin Peay (11/10/17) FT Made: 12, vs. Kansas St. (12/3/17) FT Atts: 17, vs. Kansas St. (12/3/17) FT Atts: 17, vs. Kansas St. (12/3/17) Rebounds: 9, vs. Texas A&M (2/24/18) Assists: 9, vs. Texas A&M (2/24/18) Turnovers: 6, vs. Kent St. (11/23/18) Blocks: 2, vs. Austin Peay (11/10/17) Steals: 4, vs. Arizona State (12/17/17) Minutes: 38, vs. Arizona State (12/17/17)

# LEE NOTEBOOK

- Scored in double figures in all but four games this season; led team with season-high 23 points vs. Tenn. State.
   Ranked in the top 10 in the SEC in assists per game (9th, 3.6), free throw attempts (3rd, 99), free throws made
- (2nd, 72), and assist-to turnover ratio (10th, 1.59).
   Tallied season-high 17 points vs. Liberty. Also attempted 14 free throws, the most by a Commodore since Wade Baldwin IV attempted 14 vs. Florida on 1/26/2016
- Scored 12 points, grabbed six rebounds, and dished out five assists in 2018-19 opener vs. Winthrop; scored 10 points and had six assists in win against Alcorn State
- O Played in all 32 games as a freshman and started in 29 games. Tallied double figures in 17 games.
- First Commodore with nine assists vs. Texas A&M since Wade Baldwin IV at Miss. State, 2/16/2016. His 96 as sists was a freshman is 6th on Vanderbilt's all-time single-season freshman assist list.
- Averaged 11.7 points per game in SEC play; 10th in steals (1.2) in SEC games only.
- Scored career-high 24 points at Arizona State.
- Tied then-career high with 19 points vs. Kansas State finished 12-17 from free-throw line. Last Commodore to make 12 free throws in a game was Luke Kornet vs. Belmont on 11/15/2016.
- 6'2 guard from Tempe, Ariz., who attended Corona Del Sol High School. Lee chose the Commodores over Louis ville, Stanford, Florida State, and Nebraska.
- Averaged 22 points, five rebonds, four assists, three blocks, and three steals in his senior season at Corona Del Sol...First-team All-State selection as a junior and senior...Was a four-star prospect and the number 92-ranked player by Scout.com and the number 17 point guard by 247sports.com.
- Saben Anthonia Lee...June 23, 1999 ... Son of Anthonia "Amp" Lee and Natalie Williams...Has one brother Aubry...Plans to major in Mechanical Engineering...Advice to young people: "Have fun because at the next level it's all business."

# LEE GAME-BY-GAME (FRESHMAN)

	UAITI										
Opponent	M	FG-A	3P-A	FT-A	Reb	PF	Α	т	В	S	PTS
N6 Winthrop*	30	6-8	0-1	0-0	6	4	5	2	0	0	12
N11 @USC*	31	3-13	0-4	3-3	2	3	3	2	1	1	9
N16 Alcorn State*	26	3-7	1-2	3-4	2	0	6	3	0	0	10
N19 Liberty*	30	4-9	0-0	9-14	3	1	2	5	0	2	17
N23 Kent State*	29	4-10	1-4	4-8	5	3	5	6	0	1	13
N27 Savannah State*	20	4-6	0-1	3-5	4	1	4	0	0	3	11
D1 vs. N.C. State*	32	3-7	0-0	9-13	1	3	3	2	0	0	15
D5 Middle Tennessee*	28	2-9	1-3	2-2	4	1	3	0	0	2	7
D17 Arizona State*	29	2-3	1-2	9-12	5	2	3	4	0	0	14
D22 @Kansas State*	22	1-5	0-3	6-6	2	1	4	3	1	0	8
D29 Tennessee State*	27	8-9	0-1	7-9	4	0	3	2	0	1	23
D31 UNC Asheville*	27	2-3	0-0	7-8	2	3	4	1	0	1	11
J5 Ole Miss*	35	3-12	0-2	3-6	5	2	5	2	0	1	9
J9 @Georgia*	28	4-9	1-1	3-3	2	2	2	2	0	2	12
J12 @Kentucky*	31	2-6	1-2	4-6	1	2	2	0	0	1	9
J16 South Carolina											
J19 Mississippi State											
J23 Tennessee											
J26 @Oklahoma											
J29 Kentucky											
F2 @Missouri											
F5 @Arkansas											
F9 Alabama											
F13 @Florida											
F16 Auburn											
F19 @Tennessee											
F23 @Alabama											
F27 Florida											
M2 @Texas A&M											
M6 Arkansas											
M9 @LSU											
INID GLOU											

Lee's Ov	verall	Stat	tistics	s at V	/ande	erbilt																			
Year	GP	GS	Min	Avg	FG	FGA	Pct	3FG (	3FGA	Pct	FT	FTA	Pct	Off	Def	Tot	Avg	PF	FO	Ast	<b>TO</b>	Blk	Stl	Pts	Avg
2017-18	32	29	857	26.8	115	249	.462	23	75	.307	85	117	.726	22	73	95	3.0	78	2	99	71	5	39	338	10.6
2018-19	15	15	424	28.3	51	116	.440	6	26	.231	72	99	.727	6	42	48	3.2	28	0	54	34	1	15	180	12.0
TOTAL	47	44	1281	27.3	166	365	.455	29	101	.287	157	216	.727	28	115	143	3.0	100	2	450	405	~	<b>E A</b>	F40	44.0
IUIAL	47	44	1201	27.5	100	202	.433	23	101	.207	137	216	.121	20	115	145	3.0	106	2	153	105	6	54	518	11.0
total Lee's SE							.433	23	101	.207	137	210	.121	20	115	143	3.0	100	Z	153	105	6	54	518	11.0
		atist	ics a	t Van	derb	ilt							Pct				3.0 Avg		2 F0	Ast	105 TO	-			Avg
Lee's SE <u>Year</u>	EC Sta	atist	ics a	t Van	derb	ilt														_		-			Avg
Lee's SE	EC Sta	atist <u>GS</u>	ics a <u>Min</u> 520	t Van Avg	derb FG	ilt FGA	Pct	3FG	3FGA	<b>Pct</b> .391	FT	FTA	Pct		Def	Tot	Avg	PF		Ast	TO	-	Stl	<b>Pts</b> 210	Avg





MATTHEW MOYER



# 6'8" 217 lbs. Gahanna, Ohio Syracuse/Kent Prep

# **SEASON HIGHS**

Points: 14, vs. Middle Tennessee (12/5/18) FG Made: 4, 2x, last vs. Middle Tennessee (12/5/18) FG Atts: 9, vs. Savannah St. (11/27/18) 3FG Made: 2, 3x, last at Kentucky (1/12/19) 3FG Atts: 5, vs. Savannah St. (11/27/18) FT Made: 4, vs. Middle Tennessee (12/5/18) FT Atts: 4, 2x, last vs. Tennessee State (12/29/18) Rebounds: 8, vs. Alcorn St. (11/16/18) Assists: 5, vs. Savannah St. (11/27/18) Turnovers: 3, vs. Alcorn St. (11/16/18) Blocks: 1, 6x, last vs. UNC Asheville (12/31/18) Steals: 1, 3x, last at Georgia (1/9/19) Minutes: 24, vs. Savannah St. (11/27/18)

# CAREER HIGHS

Points: 18, vs. UConn (12/5/17) FG Made: 7, vs. UConn (12/5/17) FG Atts: 12, vs. Buffalo (12/19/17) 3FG Made: 2, 3x, last at Kentucky (1/12/19) 3FG Atts: 5, vs. Savannah St. (11/27/18) FT Made: 4, 2x, last vs. Middle Tennessee (12/5/18) FT Atts: 6, vs. N.C. State (2/14/18) Rebounds: 10, at Florida State (1/13/18) Assists: 5, vs. Savannah St. (11/27/18) Turnovers: 3, vs. Alcorn St. (11/16/18) Blocks: 2, 2x, last vs. Mich. St. (3/18/18) Steals: 3, at Florida State (1/13/18) Minutes: 36, vs. UConn (12/5/17)

# MOYER NOTEBOOK

F2 @Missouri

F5 @Arkansas

F9 Alabama

F13 @Florida

F16 Auburn

F27 Florida M2 @Texas A&M

M6 Arkansas

M9 @LSU

F19 @Tennessee

F23 @Alabama

- Scored a Commodore-best 14 points against Middle Tennessee; scored 10 points against Tenn. State.
- One Moyer, a transfer from Syracuse who arrived at Vanderbilt in the summer of 2018, was ruled immediately eligible by the NCAA on November 15. He will have three years of eligibility remaining with the Commodores.

**Game 16: South Carolina** 

- O Has a total of 13 rebounds in two games as a Commodore.
- C Redshirted first season at Syracuse, then averaged 3.1 points and 3.2 rebounds in 37 games with the Orange.
- O Totaled a career-high 18 points and added eight rebounds versus Connecticut.
- O Posted a career-high 10 rebounds and three steals at Florida State.

Matthew Anthony Moyer...June 30, 1997...Son of Fred and Annette Moyer...Has one brother, Desmond Nunnery... Plans to major in Communications...Advice to young people: "Take advantage of your opportunities."

MOYER GAME	-BY-G	AME (	SOPH	OMOR	E)						
Opponent	М	FG-A	3P-A	FT-A	Reb	PF	Α	т	В	S	PTS
N6 Winthrop	DNP										
N11 @USC	DNP										
N16 Alcorn State	15	2-5	1-2	0-0	8	2	2	3	0	1	5
N19 Liberty	19	2-5	1-2	0-0	5	3	1	0	1	0	5
N23 Kent State	14	0-1	0-1	2-2	3	3	1	0	1	0	2
N27 Savannah State	24	4-9	2-5	0-0	6	0	5	2	1	0	10
D1 vs. N.C. State	14	0-2	0-1	0-0	4	1	0	0	1	0	0
D5 Middle Tennessee*	20	4-6	2-3	4-4	2	2	1	1	1	0	14
D17 Arizona State*	10	0-2	0-2	0-0	0	1	0	1	0	0	0
D22 @Kansas State*	9	0-2	0-2	0-0	1	3	0	0	1	1	0
D29 Tennessee State	23	3-4	1-2	3-4	4	3	0	1	0	0	10
D31 UNC Asheville	10	1-2	0-0	1-2	3	0	1	0	1	0	3
J5 Ole Miss	8	0-0	0-0	1-2	2	0	1	1	0	0	1
J9 @Georgia	17	2-6	0-1	1-1	1	2	0	1	0	1	5
J12 @Kentucky	14	2-4	2-4	1-2	1	1	0	1	1	1	7
J16 South Carolina											
J19 Mississippi State											
J23 Tennessee											
J26 @Oklahoma											
J29 Kentucky											

Over	all S	tatis	tics																					
GP	GS	Min	Avg	FG	FGA	Pct	3FG 3	FGA	Pct	FT	FTA	Pct	Off	Def	Tot	Avg	PF	FO	Ast	<b>T0</b>	Blk	Stl	Pts	Avg
37	20	587	15.9	45	85	.529	1	9	.111	22	41	.537	38	82	120	3.2	52	1	16	25	11	13	113	3.1
13	3	197	15.2	20	48	.417	9	25	.360	13	17	.765	22	18	40	3.1	21	0	12	11	8	4	62	4.8
50	23	784	15.7	65	133	.489	10	34	.294	35	58	.603	60	100	160	3.2	73	1	28	36	19	17	175	3.5
SEC	Stat	istics	s at V	/ande	erbilt																			
GP	GS	Min	Avg	FG	FGA	Pct	3FG 3	FGA	Pct	FT	FTA	Pct	Off	Def	Tot	Avg	PF	FO	Ast	<b>TO</b>	Blk	Stl	Pts	Avg
3	0	39	13.0	4	10	.400	2	5	.400	3	5	.600	2	2	4	1.3	3	0	1	3	1	2	13	4.3
	0		40.0		40		2	5	.400	3	-		-	-	-		-			-		-	13	4.3
	GP 37 13 50 SEC	GP         GS           37         20           13         3           50         23           SEC         Stat           GP         GS           3         0	GP         GS         Min           37         20         587           13         3         197           50         23         784           SEC         Statistics           GP         GS         Min           3         0         39	37         20         587         15.9           13         3         197         15.2           50         23         784         15.7           SEC         Statistics at V         0         0           3         0         39         13.0	GP         GS         Min         Avg         FG           37         20         587         15.9         45           13         3         197         15.2         20           50         23         784         15.7         65           SEC         Statistics         statistics         statistics           GP         GS         Min         Avg         FG           3         0         39         13.0         4	GP         GS         Min         Avg         FG         FGA           37         20         587         15.9         45         85           13         3         197         15.2         20         48           50         23         784         15.7         65         133           SEC         Statistics         statistics         statistics         statistics         statistics           GP         GS         Min         Avg         FG         FGA           3         0         39         13.0         4         10	GP         GS         Min         Avg         FG         FGA         Pct           37         20         587         15.9         45         85         529           13         3         197         15.2         20         48         417           50         23         784         15.7         65         133         489           SEC         Statistics         statistics         statistics         statistics         statistics         134         499           GP         GS         Min         Avg         FG         FGA         Pct           3         0         39         13.0         4         10         .400	GP         GS         Min         Avg         FG         FGA         Pct         376 3           37         20         587         15.9         45         85         5.29         1           13         3         197         15.2         20         48         4.17         9           50         23         784         15.7         65         133         .489         10           SEC         Statistics         at var         bt var	GP         GS         Min         Avg         FG         FGA         Pct         3FG 3FGA           37         20         587         15.9         45         85         529         1         9           13         3         197         15.2         20         48         .417         9         25           50         23         784         15.7         65         133         .489         10         .34           SEC         Statististististististististististististist	GP         GS         Min         Avg         FG         FGA         Pct         FGA         Pct           37         20         587         15.9         45         85         529         1         9         .111           13         3         197         15.2         20         48         .417         9         .25         .360           50         23         784         15.7         65         133         .489         10         .34         .294           SEC         Statistics statistics         statistics         statistics         .656         FGA         Pct         .676         .489         .10         .34         .294           GP         GS         Min         Avg         FG         FGA         Pct         .676         .784         .10         .400         .2         .76         .400           3         0         39         13.0         4         10         .400         2         .5         .400	GP         GS         Min         Avg         FG         FG         Pct         3FG 3FGA         Pct         FT           37         20         587         15.9         45         85         529         1         9         111         22           13         3         197         15.2         20         48         417         9         25         360         13           50         23         784         15.7         65         133         .489         10         34         .294         35           SEC         Statistics         Statis         Statis         Statistics <td>GP         GS         Min         Avg         FG         FGA         Pct         3FG 3FGA         Pct         FTA           37         20         587         15.9         45         85         529         1         9         111         22         41           13         3         197         15.2         20         48         417         9         25         360         13         17           50         23         784         15.7         65         133         489         10         34         294         35         58           SEC         Statististististististististististististist</td> <td>GP         GS         Min         Avg         FG         FGA         Pct         3FG 3FGA         Pct         FTA         Pct           37         20         587         15.9         45         85         529         1         9         111         22         41         .537           13         3         197         15.2         20         48         .417         9         25         .360         13         17         .765           50         23         784         15.7         65         133         .489         10         34         .294         35         .603           SEC         Statististististististististististististist</td> <td>GP         GS         Min         Avg         FG         FGA         Pct         SFG         FCH         FTA         Pct         Off           37         20         587         15.9         45         85         529         1         9         1.11         22         41         537         38           13         3         197         15.2         20         48         417         9         25         360         13         17         7.65         22           50         23         784         15.7         65         133         489         10         34         294         35         568         600         600           SEC         Statististististististististististististist</td> <td>GP         GS         Min         Avg         FG         FGA         Pct         SFG         Pct         FT         Pct         Pct         Off         Def           37         20         587         15.9         45         85         529         1         9         .111         22         41         .537         38         82           13         3         197         15.2         20         48         .417         9         .25         .360         13         17         .765         .22         18           50         23         784         15.7         65         133         .489         10         .34         .294         .35         .603         .60         10           SEC         Statistic         statistic         statistic         .417         .9         .25         .360         .35         .603         .60         .00           SEC         Statistic         statistic         .413         .489         .10         .40         .24         .24         .41         .410         .400         .2         .5         .400         .5         .600         .2         .2           SEC         Statis</td> <td>GP         GS         Min         Avg         FG         FGA         Pct         3FG 3FGA         Pct         FT         FA         Pct         Off         Def         Tot           37         20         587         15.9         45         85         .529         1         9         111         22         41         .537         38         82         120           13         3         197         15.2         20         48         .417         9         25         .600         13         17         .765         22         18         40           50         23         784         15.7         65         133         .489         10         34         .294         .35         .563         .600         100         160           50         737         736         15.7         65         133         .489         10         34         .294         .35         .560         .600         100         160           50         SCE/         SCH         SCH         A         .60         FG         PC         PC         FG         FA         .60         .60         .60         .60         .60         <td< td=""><td>GP         GS         Min         Avg         FG         FGA         Pct         FGA         FC         FGA         Pct         FT         Pct         Pct         Off         Def         Def         Def         Def         Mode           37         20         587         15.9         45         85         529         1         9         111         22         41         537         38         82         120         32           13         3         197         15.2         20         48         417         9         25         360         13         17         7.65         22         18         40         31           50         23         784         15.7         65         133         489         10         34         294         35         58         .603         60         100         160         32           50         784         784         65         133         489         10         34         294         25         360         13         160         100         100         34         30           50         50         60         34         66         764         76</td><td>GP         GS         Min         Avg         FG         FGA         Pct         3FG 3FGA         Pct         FT         Pct         Off         Def         Tot         Avg         PF           37         20         587         15.9         45         85         529         1         9         111         22         41         537         38         82         120         3.2         52           13         3         197         15.2         20         48         .417         9         25         .600         13         17         .765         22         18         40         .3.1         21           50         23         784         15.7         65         133         .489         10         34         .294         .35         560         60         100         1.0         .21           50         23         784         15.7         65         133         .489         10         34         .294         .35         560         500         100         160         3.2         .73           50         SAT         Attriation of the triation of the triation of the triation of the triatinga and the triatinga and the triation of the triation o</td><td>GP         GS         Min         Avg         FG         FGA         Pct         SFG 3FGA         Pct         FTA         Pct         Off         Def         Tot         Avg         PF         FO           37         20         587         15.9         45         85         529         1         9         .11         22         41         .537         38         82         120         3.2         52         1           13         3         197         15.2         20         48         .417         9         25         .360         13         17         .765         22         18         40         .21         .20           50         23         784         15.7         65         133         .489         .10         .34         .294         .35         .603         .60         100         .10         .21         .0           50         737         738         737         15.3         .489         .10         .34         .294         .35         .603         .60         100         .10         .21         .73         .10           50         55         Min         Avg         FG         &lt;</td><td>GP         GS         Min         Avg         FG         FGA         Pct         3FG 3FGA         Pct         FTA         Pct         Off         Def         Tot         Avg         PF         FO         Ast           37         20         587         15.9         45         85         529         1         9         11         22         41         537         38         82         120         3.2         52         1         16           13         3         197         15.2         20         48         417         9         25         360         13         17         7.65         22         18         40         3.1         21         12           50         23         784         15.7         65         133         489         10         34         294         35         560         60         100         160         3.1         12           50         737         749         15.0         480         10         34         294         25         560         60         100         160         3.2         73         1         28           50         50         50         5</td><td>GP         GS         Min         Avg         FG         FGA         Pct         3FG         FCA         Pct         FT         Pct         Off         Def         Tot         Avg         PF         FO         Ast         TO           37         20         587         15.9         45         85         529         1         9         .111         22         41         .537         38         82         120         3.2         52         1         16         25           13         3         197         15.2         20         48         .417         9         .25         .360         13         17         .765         .22         18         40         .31         21         0         .12         .11           50         737         749         15.7         65         133         .489         .201         .340         .21</td><td>GP         GS         Min         Avg         FG         FGA         Pct         3FG         FCA         Pct         FT         Pct         Off         Def         Def         Avg         PF         FO         Ast         TO         Blk           37         20         587         15.9         45         85         529         1         9         .11         22         41         .537         38         82         120         3.2         52         1         16         25         11           13         3         197         15.2         20         48         .417         9         25         .360         13         17         .765         22         18         40         .31         21         0         12         11         8           50         737         784         750         750         750         750         750         760</td><td>GP         GS         Min         Avg         FG         FGA         Pct         3FG 3FGA         Pct         FTA         Pct         Off         De         To         Avg         PF         GO         Ast         TO         Blk         St1           37         20         587         15.9         45         85         529         1         9         11         22         41         537         38         82         120         3.2         52         1         13         13           13         3         197         15.2         20         48         417         9         25         360         13         17         765         22         18         40         3.1         21         0         12         11         8         4           50         737         749         15.7         65         133         489         10         34         294         35         560         160         160         31         11         84           50         747         749         745         745         740         740         740         740         740         740         740         740         7</td><td>GP         GS         Min         Avg         FG         FGA         Pct         3FG 3FGA         Pct         FTA         Pct         Off         Def         Avg         PF         FO         Ast         TO         Blk         St1         Pts           37         20         587         1.59         45         85         529         1         9         .11         22         41         .537         38         82         120         3.2         52         1         10         13         13           13         3         197         15.2         20         48         .417         9         25         .360         13         17         .765         22         18         40         3.1         21         0         12         11         48         42         .25           50         737         738         738         738         730         160         31         17         .765         22         18         40         31         13         13           50         748         749         749         745         745         745         740         740         740         740         740</td></td<></td>	GP         GS         Min         Avg         FG         FGA         Pct         3FG 3FGA         Pct         FTA           37         20         587         15.9         45         85         529         1         9         111         22         41           13         3         197         15.2         20         48         417         9         25         360         13         17           50         23         784         15.7         65         133         489         10         34         294         35         58           SEC         Statististististististististististististist	GP         GS         Min         Avg         FG         FGA         Pct         3FG 3FGA         Pct         FTA         Pct           37         20         587         15.9         45         85         529         1         9         111         22         41         .537           13         3         197         15.2         20         48         .417         9         25         .360         13         17         .765           50         23         784         15.7         65         133         .489         10         34         .294         35         .603           SEC         Statististististististististististististist	GP         GS         Min         Avg         FG         FGA         Pct         SFG         FCH         FTA         Pct         Off           37         20         587         15.9         45         85         529         1         9         1.11         22         41         537         38           13         3         197         15.2         20         48         417         9         25         360         13         17         7.65         22           50         23         784         15.7         65         133         489         10         34         294         35         568         600         600           SEC         Statististististististististististististist	GP         GS         Min         Avg         FG         FGA         Pct         SFG         Pct         FT         Pct         Pct         Off         Def           37         20         587         15.9         45         85         529         1         9         .111         22         41         .537         38         82           13         3         197         15.2         20         48         .417         9         .25         .360         13         17         .765         .22         18           50         23         784         15.7         65         133         .489         10         .34         .294         .35         .603         .60         10           SEC         Statistic         statistic         statistic         .417         .9         .25         .360         .35         .603         .60         .00           SEC         Statistic         statistic         .413         .489         .10         .40         .24         .24         .41         .410         .400         .2         .5         .400         .5         .600         .2         .2           SEC         Statis	GP         GS         Min         Avg         FG         FGA         Pct         3FG 3FGA         Pct         FT         FA         Pct         Off         Def         Tot           37         20         587         15.9         45         85         .529         1         9         111         22         41         .537         38         82         120           13         3         197         15.2         20         48         .417         9         25         .600         13         17         .765         22         18         40           50         23         784         15.7         65         133         .489         10         34         .294         .35         .563         .600         100         160           50         737         736         15.7         65         133         .489         10         34         .294         .35         .560         .600         100         160           50         SCE/         SCH         SCH         A         .60         FG         PC         PC         FG         FA         .60         .60         .60         .60         .60 <td< td=""><td>GP         GS         Min         Avg         FG         FGA         Pct         FGA         FC         FGA         Pct         FT         Pct         Pct         Off         Def         Def         Def         Def         Mode           37         20         587         15.9         45         85         529         1         9         111         22         41         537         38         82         120         32           13         3         197         15.2         20         48         417         9         25         360         13         17         7.65         22         18         40         31           50         23         784         15.7         65         133         489         10         34         294         35         58         .603         60         100         160         32           50         784         784         65         133         489         10         34         294         25         360         13         160         100         100         34         30           50         50         60         34         66         764         76</td><td>GP         GS         Min         Avg         FG         FGA         Pct         3FG 3FGA         Pct         FT         Pct         Off         Def         Tot         Avg         PF           37         20         587         15.9         45         85         529         1         9         111         22         41         537         38         82         120         3.2         52           13         3         197         15.2         20         48         .417         9         25         .600         13         17         .765         22         18         40         .3.1         21           50         23         784         15.7         65         133         .489         10         34         .294         .35         560         60         100         1.0         .21           50         23         784         15.7         65         133         .489         10         34         .294         .35         560         500         100         160         3.2         .73           50         SAT         Attriation of the triation of the triation of the triation of the triatinga and the triatinga and the triation of the triation o</td><td>GP         GS         Min         Avg         FG         FGA         Pct         SFG 3FGA         Pct         FTA         Pct         Off         Def         Tot         Avg         PF         FO           37         20         587         15.9         45         85         529         1         9         .11         22         41         .537         38         82         120         3.2         52         1           13         3         197         15.2         20         48         .417         9         25         .360         13         17         .765         22         18         40         .21         .20           50         23         784         15.7         65         133         .489         .10         .34         .294         .35         .603         .60         100         .10         .21         .0           50         737         738         737         15.3         .489         .10         .34         .294         .35         .603         .60         100         .10         .21         .73         .10           50         55         Min         Avg         FG         &lt;</td><td>GP         GS         Min         Avg         FG         FGA         Pct         3FG 3FGA         Pct         FTA         Pct         Off         Def         Tot         Avg         PF         FO         Ast           37         20         587         15.9         45         85         529         1         9         11         22         41         537         38         82         120         3.2         52         1         16           13         3         197         15.2         20         48         417         9         25         360         13         17         7.65         22         18         40         3.1         21         12           50         23         784         15.7         65         133         489         10         34         294         35         560         60         100         160         3.1         12           50         737         749         15.0         480         10         34         294         25         560         60         100         160         3.2         73         1         28           50         50         50         5</td><td>GP         GS         Min         Avg         FG         FGA         Pct         3FG         FCA         Pct         FT         Pct         Off         Def         Tot         Avg         PF         FO         Ast         TO           37         20         587         15.9         45         85         529         1         9         .111         22         41         .537         38         82         120         3.2         52         1         16         25           13         3         197         15.2         20         48         .417         9         .25         .360         13         17         .765         .22         18         40         .31         21         0         .12         .11           50         737         749         15.7         65         133         .489         .201         .340         .21</td><td>GP         GS         Min         Avg         FG         FGA         Pct         3FG         FCA         Pct         FT         Pct         Off         Def         Def         Avg         PF         FO         Ast         TO         Blk           37         20         587         15.9         45         85         529         1         9         .11         22         41         .537         38         82         120         3.2         52         1         16         25         11           13         3         197         15.2         20         48         .417         9         25         .360         13         17         .765         22         18         40         .31         21         0         12         11         8           50         737         784         750         750         750         750         750         760</td><td>GP         GS         Min         Avg         FG         FGA         Pct         3FG 3FGA         Pct         FTA         Pct         Off         De         To         Avg         PF         GO         Ast         TO         Blk         St1           37         20         587         15.9         45         85         529         1         9         11         22         41         537         38         82         120         3.2         52         1         13         13           13         3         197         15.2         20         48         417         9         25         360         13         17         765         22         18         40         3.1         21         0         12         11         8         4           50         737         749         15.7         65         133         489         10         34         294         35         560         160         160         31         11         84           50         747         749         745         745         740         740         740         740         740         740         740         740         7</td><td>GP         GS         Min         Avg         FG         FGA         Pct         3FG 3FGA         Pct         FTA         Pct         Off         Def         Avg         PF         FO         Ast         TO         Blk         St1         Pts           37         20         587         1.59         45         85         529         1         9         .11         22         41         .537         38         82         120         3.2         52         1         10         13         13           13         3         197         15.2         20         48         .417         9         25         .360         13         17         .765         22         18         40         3.1         21         0         12         11         48         42         .25           50         737         738         738         738         730         160         31         17         .765         22         18         40         31         13         13           50         748         749         749         745         745         745         740         740         740         740         740</td></td<>	GP         GS         Min         Avg         FG         FGA         Pct         FGA         FC         FGA         Pct         FT         Pct         Pct         Off         Def         Def         Def         Def         Mode           37         20         587         15.9         45         85         529         1         9         111         22         41         537         38         82         120         32           13         3         197         15.2         20         48         417         9         25         360         13         17         7.65         22         18         40         31           50         23         784         15.7         65         133         489         10         34         294         35         58         .603         60         100         160         32           50         784         784         65         133         489         10         34         294         25         360         13         160         100         100         34         30           50         50         60         34         66         764         76	GP         GS         Min         Avg         FG         FGA         Pct         3FG 3FGA         Pct         FT         Pct         Off         Def         Tot         Avg         PF           37         20         587         15.9         45         85         529         1         9         111         22         41         537         38         82         120         3.2         52           13         3         197         15.2         20         48         .417         9         25         .600         13         17         .765         22         18         40         .3.1         21           50         23         784         15.7         65         133         .489         10         34         .294         .35         560         60         100         1.0         .21           50         23         784         15.7         65         133         .489         10         34         .294         .35         560         500         100         160         3.2         .73           50         SAT         Attriation of the triation of the triation of the triation of the triatinga and the triatinga and the triation of the triation o	GP         GS         Min         Avg         FG         FGA         Pct         SFG 3FGA         Pct         FTA         Pct         Off         Def         Tot         Avg         PF         FO           37         20         587         15.9         45         85         529         1         9         .11         22         41         .537         38         82         120         3.2         52         1           13         3         197         15.2         20         48         .417         9         25         .360         13         17         .765         22         18         40         .21         .20           50         23         784         15.7         65         133         .489         .10         .34         .294         .35         .603         .60         100         .10         .21         .0           50         737         738         737         15.3         .489         .10         .34         .294         .35         .603         .60         100         .10         .21         .73         .10           50         55         Min         Avg         FG         <	GP         GS         Min         Avg         FG         FGA         Pct         3FG 3FGA         Pct         FTA         Pct         Off         Def         Tot         Avg         PF         FO         Ast           37         20         587         15.9         45         85         529         1         9         11         22         41         537         38         82         120         3.2         52         1         16           13         3         197         15.2         20         48         417         9         25         360         13         17         7.65         22         18         40         3.1         21         12           50         23         784         15.7         65         133         489         10         34         294         35         560         60         100         160         3.1         12           50         737         749         15.0         480         10         34         294         25         560         60         100         160         3.2         73         1         28           50         50         50         5	GP         GS         Min         Avg         FG         FGA         Pct         3FG         FCA         Pct         FT         Pct         Off         Def         Tot         Avg         PF         FO         Ast         TO           37         20         587         15.9         45         85         529         1         9         .111         22         41         .537         38         82         120         3.2         52         1         16         25           13         3         197         15.2         20         48         .417         9         .25         .360         13         17         .765         .22         18         40         .31         21         0         .12         .11           50         737         749         15.7         65         133         .489         .201         .340         .21	GP         GS         Min         Avg         FG         FGA         Pct         3FG         FCA         Pct         FT         Pct         Off         Def         Def         Avg         PF         FO         Ast         TO         Blk           37         20         587         15.9         45         85         529         1         9         .11         22         41         .537         38         82         120         3.2         52         1         16         25         11           13         3         197         15.2         20         48         .417         9         25         .360         13         17         .765         22         18         40         .31         21         0         12         11         8           50         737         784         750         750         750         750         750         760	GP         GS         Min         Avg         FG         FGA         Pct         3FG 3FGA         Pct         FTA         Pct         Off         De         To         Avg         PF         GO         Ast         TO         Blk         St1           37         20         587         15.9         45         85         529         1         9         11         22         41         537         38         82         120         3.2         52         1         13         13           13         3         197         15.2         20         48         417         9         25         360         13         17         765         22         18         40         3.1         21         0         12         11         8         4           50         737         749         15.7         65         133         489         10         34         294         35         560         160         160         31         11         84           50         747         749         745         745         740         740         740         740         740         740         740         740         7	GP         GS         Min         Avg         FG         FGA         Pct         3FG 3FGA         Pct         FTA         Pct         Off         Def         Avg         PF         FO         Ast         TO         Blk         St1         Pts           37         20         587         1.59         45         85         529         1         9         .11         22         41         .537         38         82         120         3.2         52         1         10         13         13           13         3         197         15.2         20         48         .417         9         25         .360         13         17         .765         22         18         40         3.1         21         0         12         11         48         42         .25           50         737         738         738         738         730         160         31         17         .765         22         18         40         31         13         13           50         748         749         749         745         745         745         740         740         740         740         740



C 2018-19 Vanderbilt Basketball Notes



# AARON NESMITH

24



6'6" 213 lbs. Charleston, S.C. Porter Gaud

Freshman, Guard/Forward

# **SEASON HIGHS**

Points: 20, vs. Savannah St. (11/27/18) FG Made: 7, vs. Savannah St. (11/27/18) FG Atts: 12, vs. Savannah St. (11/27/18) 3FG Made: 3, vs. Arizona St. (12/17/18) 3FG Atts: 6, 2x, last at Kentucky (1/12/19) FT Made: 4, vs. Savannah St. (11/27/18) FT Atts: 4, 2x last at Georgia (1/9/19) Rebounds: 13, vs. Savannah St. (11/27/18) Assists: 4, at USC (11/11/18) Turnovers: 3, vs. Savannah St. (11/27/18) Blocks: 2, 2x, last vs. Middle Tennessee (12/5/18) Steals: 3, vs. Savannah St. (11/27/18) Minutes: 35, at Kentucky (1/12/19)

# **CAREER HIGHS**

Points: 20, vs. Savannah St. (11/27/18) FG Made: 7, vs. Savannah St. (11/27/18) FG Atts: 12, vs. Savannah St. (11/27/18) 3FG Made: 3, vs. Arizona St. (12/17/18) 3FG Made: 4, vs. Savannah St. (12/17/18) FT Atts: 4, 2x last at Kentucky (1/12/19) FT Atts: 4, 2x last at Georgia (1/9/19) Rebounds: 13, vs. Savannah St. (11/27/18) Assists: 4, at USC (11/11/18) Turnovers: 3, vs. Savannah St. (11/27/18) Blocks: 2, 2x, last vs. Middle Tennessee (12/5/18) Steals: 3, vs. Savannah St. (11/27/18)

# NESMITH NOTEBOOK

Scored team-high 11 points in a career-best 35 minutes at Kentucky.

- Made first start of his career at Georgia.
- Scored 13 points in win over Arizona State.
- O Posted career highs in points (20) and rebounds (13) in win over Savannah State.
- Scored 10 points, four rebounds, and four assists in win at USC.
- Nesmith posted a stellar career at Porter Gaud High School in Charleston, S.C., where he was named the state's Gatorade Player of the Year as a senior while leading his Porter Gaud teams to three straight South Carolina state titles and scoring 2,000 career points.
- One of the class of 2018's top shooters.
- Averaged 21 points, 4.5 rebounds and 1.8 assists per game as a senior...Scored 2,067 career points and was named Most Outstanding Player at both the Chick-fil-A Classic, where he made nine three pointers, and the Rotary Roundball holiday tournament.
- Three-time South Carolina Independent School Association 3A Player of the Year...Three-time honoree as All-Lowcountry player of the year by the Charleston Post and Courier.
- Aaron Joshua Nesmith...October 16, 1999...Son of Benard and Erine Nesmith...Has one brother, Eddie...Undecid ed in major...Advice to young people: "Always work hard and give that little extra effort when your peers are not."

#### NESMITH GAME-BY-GAME (FRESHMAN)

		GATT									
Opponent	M	FG-A	3P-A	FT-A	Reb	PF	Α	т	В	S	PTS
N6 Winthrop	17	1-4	1-4	1-1	2	2	1	2	0	0	4
N11 @USC	21	3-6	2-5	2-2	4	2	4	0	0	0	10
N16 Alcorn State	24	2-8	1-5	2-2	7	3	1	0	1	1	7
N19 Liberty	12	0-0	0-0	2-2	4	1	0	1	0	0	2
N23 Kent State	23	1-5	1-3	2-3	6	4	2	1	0	1	5
N27 Savannah State	29	7-12	2-5	4-4	13	4	3	3	2	3	20
D1 vs. N.C. State	25	3-6	1-4	2-2	5	4	1	1	1	1	9
D5 Middle Tennessee	26	3-4	1-2	2-2	8	1	2	0	2	1	9
D17 Arizona State	27	5-10	3-5	0-2	5	3	1	0	1	0	13
D22 @Kansas State	23	0-6	0-4	0-0	5	5	1	2	0	1	0
D29 Tennessee State	21	3-7	1-4	2-2	5	4	2	0	1	0	9
D31 UNC Asheville	27	2-5	2-5	0-1	7	2	3	2	0	0	6
J5 Ole Miss	18	3-9	2-5	0-0	3	5	1	1	1	1	8
J9 @Georgia*	29	3-10	1-6	2-4	8	4	0	2	1	2	9
J12 @Kentucky*	35	5-11	1-6	0-0	5	3	1	1	0	0	11
J16 South Carolina											
J19 Mississippi State											
J23 Tennessee											
J26 @Oklahoma											
J29 Kentucky											
F2 @Missouri											
F5 @Arkansas											
F9 Alabama											
F13 @Florida											
F16 Auburn											
F19 @Tennessee											
F23 @Alabama											
F27 Florida											
M2 @Texas A&M											
M6 Arkansas											
M9 @LSU											

Nesmith	's Ov	erall	Stat	istics	at ۱	/ande	erbilt																		
Year	GP	GS	Min	Avg	FG	FGA	Pct	3FG 3	BFGA	Pct	FT	FTA	Pct	Off	Def	Tot	Avg	PF	F0	Ast	<b>TO</b>	Blk	Stl	Pts	Avg
2018-19	15	2	357	23.8	41	103	.398	19	63	.302	21	27	.778	17	70	87	5.8	47	2	23	16	10	11	122	8.1
TOTAL	15	2	357	23.8	41	103	.398	19	63	.302	21	27	.778	17	70	87	5.8	47	2	23	16	10	11	122	8.1
Nesmith	's SE	C St	tatist	ics at	Var	nderb	ilt																		
Ma an	GP	GS	Min	Avg	FG	FGA	Pct	3FG 3	BFGA	Pct	FT	FTA	Pct	Off	Def	Tot	Avg	PF	FO	Ast	<b>TO</b>	Blk	Stl	Pts	Avg
rear																									-
<u>Year</u> 2018-19	3	2	82	27.3	11	30	.367	4	17	.235	2	4	.500	8	8	16	5.3	12	1	2	4	2	3	28	9.3





# MATT RYAN



# Cortlandt Manor, N.Y. Notre Dame/Iona Prep

J19 Mississippi State

J23 Tennessee

J29 Kentucky F2 @Missouri

F5 @Arkansas F9 Alabama F13 @Florida

F16 Auburn

F27 Florida

M6 Arkansas

M9 @LSU

F19 @Tennessee

M2 @Texas A&M

F23 @Alabama

J26 @Oklahoma

# **SEASON HIGHS**

Points: 19, vs. UNC Asheville (12/31/18) FG Made: 7, vs. UNC Asheville (12/31/18) FG Atts: 14, vs. UNC Asheville (12/31/18) 3FG Made: 4, 3x, last at Kansas St. (12/22/18) 3FG Atts: 11, vs. Winthrop (11/6/18) FT Made: 5, vs. Arizona St. (12/17/18) FT Atts: 6, vs. Arizona St. (12/17/18) Rebounds: 7, vs. Liberty (11/19/18) Assists: 4, vs. Alcorn St. (11/16/18) Turnovers: 3, 2x, last vs. N.C State (12/1/18) Blocks: 1, 2x, last at Kentucky (1/12/19) Steals: 2, vs. Ole Miss (1/9/18) Minutes: 31, vs. Kent St. (11/23/18)

# **CAREER HIGHS**

Points: 23, vs. Chicago State (11/26/16) FG Made: 8, vs. Chicago State (11/26/16) FG Atts: 15, vs. Chicago State (11/26/16) 3FG Made: 7, vs. Chicago State (11/26/16) 3FG Atts: 14, vs. Chicago State (11/26/16) FT Made: 5, vs. Arizona St. (12/17/18) FT Atts: 6, vs. Arizona St. (12/17/18) Rebounds: 7, vs. Liberty (11/19/18) Assists: 4, vs. Alcorn St. (11/16/18) Turnovers: 3, vs. Savannah St. (11/27/18) Blocks: 3, vs. Indiana (12/19/15) Steals: 2, at Duke (1/16/16) Minutes: 31, vs. Kent St. (11/23/18)

# RYAN NOTEBOOK

- C Ranked in the top 10 in the SEC in 3FG attempts (5th, 96) and 3FG per game (8th, 2.3)
- Made four threes in a game for the third time at Kansas State, where he led the team with 14 ponts.
- Sat out the 2017-18 season after transferring from Notre Dame, where he played in 72 games and participated in two NCAA tournaments, including an Elite Eight as a freshman in 2015-16.
- C Has shot 39.8% from three in his two-year college career.
- O Played in all 36 games as a sophomore at Notre Dame and averaged 3.6 points per game.
- Came off the bench in the ACC semifinal victory over Florida State to score 11 points on 3-of-4 shooting from three point range.
- Scored 17 points on 5-of-7 shooting from three-point range, while collecting a season-high five rebounds, in a victory over North Carolina A&T.
- Hit first five 3FG attempts and eventually finished 7-14 from three-point range with a career-high 23 points vs. Chicago State
- Born in White Plains, New York...Son of Richard and Laurie Ryan, along with older sister, Mikela and younger brother, Michael...Was a member of National Honor Society, National Latin Honor Society and National Italian Honor Society in high school...Majoring in Economics.

# **RYAN GAME-BY-GAME (JUNIOR)**

HIAN UANL-L	<u> JI-UA</u>										
Opponent	Μ	FG-A	3P-A	FT-A	Reb	PF	Α	т	В	S	PTS
N6 Winthrop*	30	5-12	4-11	2-3	2	2	1	0	1	0	16
N11 @USC*	26	1-6	1-4	1-2	5	2	2	1	0	0	4
N16 Alcorn State*	21	4-8	4-7	0-0	2	2	4	1	0	0	12
N19 Liberty*	28	4-9	2-5	0-0	7	3	0	1	0	0	10
N23 Kent State*	31	3-5	2-4	0-0	5	0	2	0	0	0	8
N27 Savannah State*	20	3-8	3-8	2-2	3	0	3	3	0	0	11
D1 vs. N.C. State*	21	3-9	1-5	2-2	5	0	0	3	0	1	9
D5 Middle Tennessee*	21	3-5	2-4	1-1	0	0	2	1	0	0	9
D17 Arizona State*	24	2-11	2-9	5-6	1	1	1	0	0	0	11
D22 @Kansas State*	29	4-8	4-7	2-3	4	4	0	2	0	0	14
D29 Tennessee State*	22	3-8	2-6	0-0	3	2	0	0	0	0	8
D31 UNC Asheville*	30	7-14	3-9	2-2	4	3	2	2	0	0	19
J5 Ole Miss*	28	3-7	3-5	0-0	0	2	1	1	0	2	9
J9 @Georgia*	18	1-6	1-6	0-0	1	3	1	0	0	0	3
J12 @Kentucky*	24	1-7	1-6	0-0	1	3	0	0	1	0	3
J16 South Carolina											

#### Ryan's Overall Statistics Year GP GS Min Avg Pct 3FG 3FGA Pct FT FTA Pct Off Def PF FO TO Blk Stl Pts FG FGA Tot Avg Ast Avg 2015-16 36 4 521 14.5 60 144 .417 46 123 .374 19 24 .792 4 56 60 1.7 55 0 18 6 3 9 185 5.1 2016-17\* 36 Λ 286 79 43 99 .434 36 83 .434 9 10 .900 6 26 32 0.9 29 Π 14 13 1 6 131 3.6 2018-19 15 15 374 24.9 47 123 .382 35 96 .365 17 21 .810 36 43 2.9 27 19 14 2 3 146 9.7 7 0 TOTAL 87 19 1181 13.6 150 .410 117 302 .387 45 55 .818 17 118 135 111 0 51 33 18 462 5.3 366 1.6 6 Ryan's SEC Statistics at Vanderbilt 0ff Year GP GS Min Avg FG FGA Pct 3FG 3FGA Pct FT FTA Pct Def Tot Avg PF FO Ast TO Blk Stl Pts Avg 2018-19 3 3 70 23.3 5 20 .250 5 17 .294 0 0 .000 0 2 2 0.7 8 0 2 2 15 5.0 1 1 TOTAL 3 3 70 23.3 20 .250 17 .294 0 0 .000 0 2 2 0.7 8 0 2 1 2 15 5.0 5 5 1





# SIMISOLA SHITTU

Freshman, Forward 6'10" 240 lbs. Burlington, Ontario Vermont Academy

# **SEASON HIGHS**

Points: 21, vs. Ole Miss (1/8/19) FG Made: 9, vs. Alcorn St. (11/16/18) FG Atts: 15, 2x, last at Georgia (1/9/19) 3FG Made: 3FG Atts: 3, vs. Middle Tennessee (12/5/18) FT Made: 9, vs. Ole Miss (1/5/19) FT Atts: 15, vs. Ole Miss (1/5/19) Rebounds: 15, at USC (11/11/18) Assists: 5, vs. Savannah St. (11/27/18) Turnovers: 5, 2x, last vs. N.C. State (12/1/18) Steals: 3, at USC (11/11/18) Minutes: 37, vs. Arizona St. (12/17/18)

## CAREER HIGHS

Points: 21, vs. Ole Miss (1/8/19) FG Made: 9, vs. Alcorn St. (11/16/18) FG Atts: 15, 2x, last at Georgia (1/9/18) 3FG Made: 3FG Atts: 3, vs. Middle Tennessee (12/5/18) FT Made: 9, vs. Ole Miss (1/5/19) FT Atts: 15, vs. Ole Miss (1/5/19) Rebounds: 15, at USC (11/11/18) Assists: 5, vs. Savannah St. (11/27/18) Turnovers: 5, 2x, last vs. Savannah St. (11/23/18) Blocks: 3, 2x, last vs. N.C. State (12/1/18) Steals: 3, at USC (11/11/18) Minutes: 37, vs. Arizona St. (12/17/18)

# SHITTU NOTEBOOK

#### Tallied third double-double at Georgia (10 points, 14 rebounds).

- Scored career-high 21 points against Ole Miss; named the conference's Freshman of the Week after averaging 19 points, nine rebounds and 3.5 assists against UNC Asheville and Ole Miss.
- C Third-leading freshmen scorer in the SEC and leading freshmen rebounder.
- Ranked in top 10 in SEC in defensive rebounds per game (4th, 6.1), double doubles (8th, 3), free throw attempts (3rd, 99), free throws made (10th, 56), rebounds per game (6th, 8.1), and total rebounds (5th, 121). Tallied double-doubles in first two games as a collegiate, including a 14-point, 15-rebound effort at USC.
- Shittu, from Burlington, Ont. and the Vermont Academy, signed his National Letter of Intent with the Commo dores in November in 2017. A consensus five-star forward/center Shittu is considered one of the best frontcourt prospects to enter college basketball this season.
- Averaged 20 points, 10 rebounds and 3 assists per game on the spring and summer AAU circuit for CIA Bounce.
- Was named a McDonald's All-American in 2018, Vanderbilt's second honoree in the class of 2018 (point guard Darius Garland).
- O Also a Jordan Brand honoree.
- O Averaged 19.9 points and 12.7 rebounds per game for Vermont Academy in 2016-17.
- © Ranked seventh-best prospect in the class of 2018 and the number-one ranked power forward by Rivals.com.
- Oluwasimisola Shittu...November 7, 1999...Son of Adesoji and Omena Shittu...Has one brother, Tayo...Undecided in major...Advice to young people: "If you put in the work, everything will take care of itself."

## <u>SHITTU GAME-BY-GAME (FRESHMAN)</u>

SHITTU GAME	-BY-G	AME (I	FRESH	IMAN	]]						
Opponent	М	FG-A	3P-A	FT-A	Reb	PF	Α	т	В	S	PTS
N6 Winthrop*	32	6-12	0-1	6-9	10	3	1	1	2	2	18
N11 @USC*	26	5-12	0-0	4-7	15	5	3	3	1	3	14
N16 Alcorn State*	25	9-11	0-0	2-3	6	0	0	0	3	0	20
N19 Liberty*	28	3-5	0-0	2-5	8	4	0	2	0	0	8
<ul> <li>N23 Kent State*</li> </ul>	32	8-15	0-1	4-5	8	3	3	5	0	0	20
N27 Savannah State*	19	6-7	0-1	5-6	3	2	5	5	0	0	17
D1 vs. N.C. State*	33	6-12	0-2	3-5	6	3	2	3	3	1	15
D5 Middle Tennessee*	21	6-13	0-3	3-4	6	3	0	2	0	1	15
D17 Arizona State*	37	4-10	0-1	1-2	7	3	4	2	0	1	9
D22 @Kansas State*	27	3-9	0-0	4-4	7	3	2	1	0	0	10
D29 Tennessee State*	27	2-9	0-1	6-7	8	2	1	3	0	0	10
D31 UNC Asheville*	30	5-7	0-0	7-9	9	1	4	4	1	1	17
J5 Ole Miss*	33	6-9	0-0	9-15	9	2	3	1	1	1	21
J9 @Georgia*	28	5-15	0-0	0-2	14	1	3	2	1	1	10
J12 @Kentucky*	32	4-10	0-1	0-1	5	2	0	3	1	1	8
J16 South Carolina											
J19 Mississippi State											
J23 Tennessee											
J26 @Oklahoma											
<ul> <li>J29 Kentucky</li> </ul>											
F2 @Missouri											
F5 @Arkansas											
F9 Alabama											
F13 @Florida											
F16 Auburn											
F19 @Tennessee											
F23 @Alabama											
F27 Florida											
M2 @Texas A&M											
M6 Arkansas											
M9 @LSU											

Shittu's	Overa	all S	tatist	ics at	t Vai	nderk	oilt																		
Year	GP	GS	Min	Avg	FG	FGA	Pct	3FG 3	FGA	Pct	FT	FTA	Pct	Off	Def	Tot	Avg	PF	FO	Ast	<b>T0</b>	Blk	Stl	Pts	Avg
2018-19	15	15	430	28.7	78	156	.500	0	11	.000	56	84	.667	30	91	121	8.1	37	1	31	37	12	12	212	14.1
TOTAL	15	15	430	28.7	78	156	.500	0	11	.000	56	84	.667	30	91	121	8.1	37	1	31	37	12	12	212	14.1
	SEC			at Va	ande																				
Year	GP	GS	Min	Avg	FG	FGA	Pct	3FG 3	FGA	Pct	FT	FTA	Pct	Off	Def	Tot	Avg	PF	F0	Ast	<b>TO</b>	Blk	Stl	Pts	Avg
2018-19	3	3	93	31.0	15	34	.441	0	1	.000	9	18	.500	9	19	28	9.3	5	0	6	6	3	3	39	13.0
TOTAL	3	3	93	31.0	15	34	441	0	1	000	9	18	.500	9	19	28	93	5	0	6	6	3	3	39	13.0





# JOE TOYE

2

Senior, Guard 6'7" 210 lbs. Chicago, III. Whitney Young HS

# **SEASON HIGHS**

Points: 18, vs. Tennessee State (12/29/18)
FG Made: 6, 2x, last vs. Tennessee State (12/29/18)
FG Atts: 12, vs. Ole Miss (1/5/19)
3FG Made: 4, vs. Tennessee State (12/29/18)
3FG Atts: 8, vs. Tennessee State (12/29/18)
FT Made: 5, 3x, last vs. UNC Asheville (12/31/18)
FT Atts: 6, 3x, last vs. UNC Asheville (12/31/18)
Rebounds: 9, at USC (11/11/18)
Assists: 3, vs. Winthrop (11/6/18)
Turnovers: 3, 2x, last at Kansas St. (12/22/18)
Blocks: 3, at USC (11/11/18)
Steals: 2, 2x, last vs. UNC Asheville (12/31/18)
Minutes: 33, vs. Ole Miss (1/5/19)

# **CAREER HIGHS**

Points: 18, 2x, last vs. Tennessee State (12/29/18)
FG Made: 7, at Kentucky (1/30/18)
FG Atts: 18, vs. Arizona State (12/17/17)
3FG Made: 5, vs. Texas A&M (3/9/17)
3FG Atts: 8, 2x, last vs. Tennessee State (12/29/18)
FT Made: 6, 6, 2x, last at Kentucky (2/28/17)
FT Atts: 7, vs. Texas A&M (2/16/17)
Rebounds: 9, at USC (11/11/18)
Assists: 4, 3x, last vs. Miss. State (2/14/18)
Turnovers: 4, vs. Florida (3/10/17)
Blocks: 3, at USC (11/11/18)
Steals: 2, 5x, last vs. UNC Asheville (12/31/18)
Minutes: 38, vs. Florida (3/10/17)

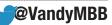
# TOYE NOTEBOOK

- Scored in double figures in nine games this year, including a career-high tying 18 points against Tenn. State.
- Scored career-high 18 points in win over Tennessee State.
- Played in all 32 games and made nine starts as a junior in 2017-18.
- Tallied a season-high 16 points on two occasions this season (at Kentucky, vs. Miss. State); tied career-highs with six rebounds and four assists against Miss. State.
- O His dunk against Mississippi State on Feb. 14 was named #1 play on SportsCenter's Top 10.
- Scored 13 points, including two game-clinching free throws, vs. Florida (2/17).
- O Played in all 35 games and started 13 in 2016-17. Averaged 6.4 points and 2.6 rebounds in 2016-17.
- Tallied career high 18 points in win over Texas A&M at SEC Tournament.
- O Scored a then career-high 15 points at Kentucky.
- Played in 30 games in 2015-16 and averaged 3.6 points and 1.2 rebounds per game. Scored in double figures in three games.
- Tied a career high with 10 points against Tennessee at SEC Tournament. Made a career-high three three's in a career-best 23 minutes of action. Also scored 10 points in First Four game vs. Wichita State.
- Was ranked as the sixth-best player in the state of Illinois and a four-star prospect by ESPN, and was also ranked as the 113th-best prospect in the nation by Rivals.com.
- O Toye and his twin sister Elizabeth are both Division I basketball players Elizabeth plays for Florida International.
- O Attended Whitney Young High School in Chicago, where he was named as a First-Team All-City selection.
- Averaged 18.0 points, 7.0 rebounds, 2.0 assists, 2.0 steals, and 1.5 blocks as a senior.
- O Chose the Commodores over Iowa, Memphis, Creighton, Bradley, UIC, and Missouri.
- Recipient of the Edie and David Johnson Family Basketball Scholarship.
- Advice to youngsters: "Don't let negative influences in your life."

# TOYE GAME-BY-GAME (SENIOR)

TOTL GAIVIL-D	1-UAI										
Opponent	Μ	FG-A	3P-A	FT-A	Reb	PF	Α	т	В	S	PTS
N6 Winthrop*	29	4-7	2-5	2-2	6	3	3	0	0	0	12
N11 @USC*	31	4-10	3-5	5-6	9	0	1	1	3	1	16
N16 Alcorn State*	25	4-9	1-6	5-6	4	1	0	1	2	1	14
N19 Liberty*	31	1-4	1-3	1-2	2	1	1	0	0	1	4
N23 Kent State*	31	6-11	0-4	3-5	6	2	1	2	1	0	15
N27 Savannah State*	13	5-6	3-3	0-0	2	3	1	0	1	1	13
D1 vs. N.C. State*	26	0-6	0-4	1-2	1	2	0	0	1	0	1
D5 Middle Tennessee*	22	2-3	0-0	2-2	3	3	0	3	0	1	6
D17 Arizona State*	23	4-8	3-4	0-0	2	3	0	0	0	2	11
D22 @Kansas State*	24	3-7	3-6	2-3	2	3	2	3	0	0	11
D29 Tennessee State*	23	6-11	4-8	2-4	3	0	0	1	1	0	18
D31 UNC Asheville*	19	2-5	0-3	5-6	2	4	0	2	0	2	9
J5 Ole Miss*	33	4-12	1-6	3-3	7	2	1	0	1	0	12
J9 @Georgia	28	2-9	0-4	2-2	0	3	1	0	0	0	6
J12 @Kentucky*	36	3-7	2-6	1-3	6	0	1	0	0	0	9
J16 South Carolina											
J19 Mississippi State											
J23 Tennessee											
J26 @Oklahoma											
J29 Kentucky											
F2 @Missouri											
F5 @Arkansas											
F9 Alabama											
F13 @Florida											
F16 Auburn											
F19 @Tennessee											
F23 @Alabama											
F27 Florida											
M2 @Texas A&M											
M6 Arkansas											
M9 @LSU											

loye's	Overal	l Sta	atistic	s at	Vand	derbi	lt																		
Year	GP	GS	Min	Avg	FG	FGA	Pct	3FG	3FGA	Pct	FT	FTA	Pct	0ff	Def	Tot	Avg	PF	F0	Ast	Т0	Blk	Stl	Pts	Avg
2015-16	30	0	257	8.6	37	74	.500	9	21	.429	25	39	.641	7	30	37	1.2	28	0	10	13	2	6	108	3.6
2016-17	35	13	739	21.1	70	175	.400	31	78	.397	53	78	.679	21	71	92	2.6	70	2	38	44	5	14	224	6.4
2017-18	32	9	602	18.8	68	170	.400	20	76	.263	27	44	.614	17	48	65	2.0	66	3	26	42	9	9	183	5.7
2018-19	15	14	394	26.3	50	115	.435	23	67	.343	34	46	.739	13	42	55	3.7	30	0	12	13	7	9	157	10.5
TOTAL	112	36	1992	17.8	225	534	.421	83	242	.343	139	207	.671	58	191	249	2.2	194	5	86	112	23	38	672	6.0
T																									
Toye's	SEC S	tatis	stics a	at Va	nder	bilt																			
l OYE'S - <u>Year</u>	SEC S <u>gp</u>	tatis <u>GS</u>	tics a <u>Min</u>	at Va Avg	nder FG	bilt FGA	Pct	3FG	3FGA	Pct	FT	FTA	Pct	0ff	Def	Tot	Avg	PF	FO	Ast	то	Blk	Stl	Pts	Avg
-				-			<b>Pct</b> .407	<b>3FG</b> 2	<b>3FGA</b> 9	Pct .222	<b>FT</b> 9	<b>FTA</b> 13	<b>Pct</b> .692	<b>Off</b> 2	<b>Def</b> 11	<b>Tot</b> 13	<b>Avg</b> 0.8	<b>PF</b> 9	<b>FO</b>	<b>Ast</b> 3	<b>TO</b> 8	<b>Blk</b>	<b>Stl</b> 3	<b>Pts</b> 33	<b>Avg</b> 1.9
Year			Min	Avg				<b>3FG</b> 2 19	<b>3FGA</b> 9 46		<b>FT</b> 9 29			<b>Off</b> 2 10	<b>Def</b> 11 41	<b>Tot</b> 13 51			<b>FO</b> 0 2	<b>Ast</b> 3 22	<b>TO</b> 8 25	<b>Bik</b> 1 2	<b>Sti</b> 3 8		
<u>Year</u> 2015-16	<b>GP</b> 17	<b>GS</b> 0	<b>Min</b> 100	<b>Avg</b> 5.9	<b>FG</b> 11	<b>FGA</b> 27	.407	2	9	.222	9	13	.692	2	11	13	0.8	9	<b>FO</b> 0 2 2	3	8	<b>Bik</b> 1 2 1	<b>Sti</b> 3 8 4	33	1.9
Year 2015-16 2016-17	<b>GP</b> 17 18	<b>GS</b> 0	<b>Min</b> 100 422	<b>Avg</b> 5.9 23.4	<b>FG</b> 11 42	<b>FGA</b> 27 102	.407 .412	2 19	9 46	.222 .413	9 29	13	.692 .644	2 10	11 41	13 51	0.8 2.8	9 45	<b>FO</b> 0 2 2 0	3	8	<b>Bik</b> 1 2 1 1	<b>Sti</b> 3 8 4 0	33 132	1.9 7.3





# YANNI WETZELL

Junior, Forward/Center 6'10″240 lbs. Auckland, N.Z. St. Mary's (Texas)

# SEASON HIGHS

Points: 15, vs. Savannah St. (11/27/18) FG Made: 5, vs. Savannah St. (11/27/18) FG Atts: 7, 2x, last at Georgia (1/9/19) 3FG Made: 2, vs. Savannah St. (11/27/18) 3FG Atts: 3, vs. N.C. State (12/1/18) FT Made: 6, vs. UNC Asheville (12/31/18) FT Atts: 7, vs. UNC Asheville (12/31/18) FT Atts: 7, vs. UNC Asheville (12/31/18) Rebounds: 9, at Kansas St. (12/22/18) Assists: 2, vs. Savannah St. (11/27/18) Turnovers: 4, vs. Middle Tennessee (12/5/18) Blocks: 2, vs. Arizona St. (12/17/18) Steals: 3, vs. Tennessee State (12/29/18) Minutes: 28, vs. Ole Miss (1/5/19)

# CAREER HIGHS

Points: 29, 2x, last vs. Newman (2/23/17) FG Made: 11, 3x, last vs. Panhandle St. (2/25/17) FG Atts: 19, vs. Panhandle St. (2/25/17) 3FG Made: 4, vs. Midwestern St. (11/19/16) 3FG Atts: 4, vs. Midwestern St. (11/19/16) FT Made: 12, vs. Okla. Christian (2/9/17) FT Atts: 13, vs. Okla. Christian (2/9/17) Rebounds: 13, vs. UA-Fort Smith (1/7/16) Assists: 5, vs. Okla. Christian (2/9/17) Turnovers: 9, vs. Rogers St. (1/28/17) Blocks: 3, 2x, last vs. Tex. A&M Int'l (1/14/17) Steals: 3, 3x, last vs. Tennessee State (12/29/18) Minutes: 42, vs. Rogers St. (12/17/16)

# WETZELL NOTEBOOK

J23 Tennessee

J29 Kentucky

F2 @Missouri

F5 @Arkansas F9 Alabama F13 @Florida

F16 Auburn

F27 Florida

M6 Arkansas

M9 @I SU

F19 @Tennessee

M2 @Texas A&M

F23 @Alabama

J26 @Oklahoma

- O Made first start as a Commodore against Tennessee State.
- Tallied season-high 16 points in win over UNC Asheville.
- Grabbed a season-best nine rebounds at Kansas State.
- Scored 12 points and had five rebounds in win over Arizona State.
- Sat out the 2017-18 season after transferring from St. Mary's (Texas), where he played in 59 games.
- Named to the All-Heartland Conference Second Team as a sophomore after averaging 15.5 points and 6.8 rebounds per game. Shot 40.9% from three for the season and 42% from three in his two-year career.
- O Played and started in all 30 games for St. Mary's University as a sophomore.
- Scored a season-high 29-point effort against Newman and a 28-point effort against Panhandle State...Scored 20 or more points in six games as a sophomore and posted six double-doubles.
- O Named Heartland Conference Freshman of the Year in 2015-16.
- Was a tennis player in high school, and did not begin playing basketball until he was 17.
- Starred under head coach Carl Stent at Westlake High School in New Zealand, earning the Most Improved Player as a senior. Helped his team to a No. 2 national rank. Also played for the U19 New Zealand National Team, finishing ranked No. 2.

# WETZELL GAME-BY-GAME (JUNIOR)

Opponent	Μ	FG-A	3P-A	FT-A	Reb	PF	Α	т	В	S	PTS		
N6 Winthrop	4	0-0	0-0	0-0	0	0	0	2	0	0	0		
N11 @USC	7	1-1	0-0	0-2	1	2	0	1	1	1	2		
N16 Alcorn State	10	1-3	0-0	0-0	1	0	0	0	0	0	2		
N19 Liberty	4	0-1	0-0	0-0	0	0	0	1	0	1	0		
N23 Kent State	11	1-1	0-0	0-0	2	2	0	1	0	0	2		
N27 Savannah State	23	5-7	2-2	3-4	7	1	2	2	1	1	15		
D1 vs. N.C. State	13	1-5	0-3	0-2	3	2	0	0	0	0	2		
D5 Middle Tennessee	17	1-3	1-2	2-2	3	1	1	4	1	2	5		
D17 Arizona State	21	3-5	1-2	5-5	5	3	1	1	2	0	12		
D22 @Kansas State	29	3-6	0-2	2-2	9	3	0	2	0	0	8		
D29 Tennessee State*	25	1-4	0-2	2-2	0	3	0	1	1	3	4		
D31 UNC Asheville*	23	5-6	0-0	6-7	6	2	1	1	2	0	16		
J5 Ole Miss*	28	3-6	0-1	1-3	3	3	0	2	1	2	7		
J9 @Georgia*	22	3-7	1-2	1-1	5	1	0	1	0	0	8		
J12 @Kentucky	9	0-1	0-0	0-0	0	1	0	1	1	0	0		
J16 South Carolina													
J19 Mississippi State													

Wetzell's	s Ove	rall	Statis	stics																					
Year	GP	GS	Min	Avg	FG	FGA	Pct	3FG 3	FGA	Pct	FT	FTA	Pct	Off	Def	Tot	Avg	PF	FO	Ast	<b>TO</b>	Blk	Stl	Pts	Avg
2015-16*	29	29	728	25.1	140	264	.530	3	6	.500	55	87	.632	65	97	162	5.6	99	5	25	84	8	10	338	11.7
2016-17*	30	30	939	31.3	170	339	.501	18	44	.409	106	159	.667	67	137	204	6.8	82	3	45	95	18	24	464	15.5
2018-19	15	4	246	16.4	28	56	.500	5	16	.313	22	30	.733	12	33	45	3.0	24	0	5	20	9	9	83	5.5
TOTAL	74	63	1913	25.9	338	659	.513	26	66	.394	183	276	.663	144	267	411	5.6	205	8	75	199	35	43	885	12.0
Wetzell's	Wetzell's SEC Statistics at Vanderbilt																								
Year	GP	GS	Min	Avg	FG	FGA	Pct	3FG 3	FGA	Pct	FT	FTA	Pct	Off	Def	Tot	Avg	PF	FO	Ast	<b>TO</b>	Blk	Stl	Pts	Avg
2018-19	3	2	59	19.7	6	14	.429	1	3	.333	2	4	.500	4	4	8	2.7	5	0	0	4	2	2	15	5.0
TOTAL	3	2	59	19.7	6	14	.429	1	3	.333	2	4	.500	4	4	8	2.7	5	0	0	4	2	2	15	5.0

