2010-11 GAMENOTES

Vanderbilt Athletic Communications 2601 Jess Neely Drive Nashville, TN 37212 Basketball SID: Andy Boggs Phone: (615) 343-1847 Email: Andy.Boggs@Vanderbilt.edu Website: VUCommodores.com

2010-11 BASKETBALL SCHEDULE

			ULL		
<u>Date</u>	Opponent	Site	Time		
	- Nov	/ember -			
3	Alabama-Huntsville#	Memorial Gym	W, 69-53		
8	Southern Indiana#	Memorial Gym	W, 77-40		
12	Presbyterian	Memorial Gym	W, 88-47		
2010 Pu	erto Rico Tip Off				
18	Nebraska (ESPNU)	San Juan, P.R.	12:30 p.m.		
19	WVU/Davidson	San Juan, P.R.	TBA		
21	TBA (ESPNU/2)	San Juan, P.R.	TBA		
24	Grambling State	Memorial Gym	7 p.m.		
27	Appalachian State	Memorial Gym	7 p.m.		
	- Dec	ember -	·		
1	Western Kentucky (CSS)	Memorial Gym	8 p.m.		
4	Belmont (CSS)	Memorial Gym	1 p.m.		
8	Missouri (ESPNU)	Columbia, Mo.	8 p.m.		
18	SE Louisiana	Memorial Gym	6 p.m.		
21	MTSU (CSS)	Murfreesboro, Tenn.	8 p.m.		
29	Marquette (ESPN2)	Memorial Gym	8 p.m.		
	- Ja	nuary -	·		
2	Davidson	Memorial Gym	4 p.m.		
8	South Carolina* (ESPN2)	Columbia, S.C.	4 p.m.		
12	Georgia* (SEC Network)	Memorial Gym	7 p.m.		
15	Tennessee* (ESPN)	Knoxville, Tenn.	11 a.m.		
19	Ole Miss* (CSS)	Memorial Gym	8 p.m.		
22	Saint Mary's	Memorial Gym	1 p.m.		
27	Miss. State* (ESPN/ESPN2)	Starkville, Miss.	6 p.m.		
29	Arkansas* (FSN)	Memorial Gym	5 p.m.		
- February -					
1	Florida* (ESPN)	Gainesville, Fla.	8 p.m.		
5	South Carolina* (SEC Network)		12:30 p.m.		
10	Alabama* (ESPN/ESPN2)	Memorial Gym	8 p.m.		
12	Kentucky* (CBS)	Memorial Gym	12 p.m.		
16	Georgia* (ESPNU)	Athens, Ga.	6 p.m.		
19	Auburn* (SEC Network)	Auburn, Ala.	3 p.m.		
22	Tennessee* (ESPN)	Memorial Gym	8 p.m.		
26	LSU* (SEC Network)	Baton Rouge, La.	12:30 p.m.		
-		larch -			
1	Kentucky* (ESPN)	Lexington, Ky.	8 p.m.		
5	Florida* (ESPN)	Memorial Gym	5 p.m.		
10-13	SEC Tournament	Atlanta, Ga.	ТВА		
Notes: (#) Exhibition; CSS - Comcast/ Charter Sports Southeast; FSN - Fox Sports					
	tes and times are subject to cha				



GAME AT A GLANCE

Vanderbilt (1-0) vs. Nebraska (2-0) Thursday * November 18, 2010 * 12:30 p.m. CT Coliseo de Puerto Rico (18,500) - San Juan, P.R. ESPNU

Series Info: Vanderbilt leads the all-time series, 4-2. The Commodores are
2-1 against Nebraska in Nashville, 1-1 in Lincoln, and 1-0 at neutral sites.
Last Meeting: Vanderbilt defeated Nebraska, 80-68, on December 30, 1997, at
the Rainbow Classic in Honolulu, Hawaii.Head Coaches: Kevin Stallings is in his 12th year at Vanderbilt (214-137) and
his 18th overall (337-200). Doc Sadler is in his 8th year overall (119-76) and fifth
year at Nebraska (71-58).Radio: Vanderbilt Sports Network from IMG College (WRQQ - 97.1 FM);
vucommodores.comPlay-by-Play: David Shumate
TV: ESPNUPlay-by-Play: Jon Sciambi
Sideline: Andy Katz

Vanderbilt Heads To Honda Puerto Rico Tipoff

After a history-making Friday night opening win against Prebysterian at Memorial Gym, the Commodores head to San Juan, Puerto Rico, for the 2010 Honda Puerto Rico Tipoff for an opening round game against Nebraska on Thursday afternoon. The game tips off at 12:30 p.m. CT and can be heard on the Vanderbilt Sports Network from IMG College and vucommodores.com, and will be televised on ESPNU.

Tinsley Makes History Against Presbyterian

Junior guard Brad Tinsley tallied Vanderbilt's first-ever triple-double against Presbyterian when he posted 11 points, 10 rebounds, and 10 assists. Tinsley, from Oregon City, Oregon, assumed the point guard role from the graduated Jermaine Beal, who was an all-SEC first-team selection in 2009-10. Tinsley garnered his first ever SEC Player of the Week honor on Monday afternoon.

Taylor Has Career-Best Night

Lost in the exhuberance of Tinsley's triple double was junior forward Jeffery Taylor's career-high 27-point effort. Taylor was 11-for-12 from the floor against the Blue Hose, which tied Mike Rhodes' for the second-best field goal percentage in a single game with 10 or more attempts from the floor. Rhodes went 11-for-12 (.917) against Alabama on January 21, 1978. A.J. Ogilvy has the all-time record for a single-game field goal percentage (12-for-13, Auburn, 3/13/08).

Van	IDERBILT								Today's Probable Starters
#	Name	Pos.	Ht.	Wt.	CI.	PPG	RPG	A/B/S	Hometown
1	Brad Tinsley	G	6'3	210	Jr.	11.0	10.0	10.0a	Oregon City, Ore.
Tinsley	y notched the first triple-double i	n Vanderbilt basketb	all history (vs. Presbyteri	an - 11 pts, 1	0 rebs, 10 ass	sists; named S	SEC Player of	the Week for his efforts.
3	Festus Ezeli	C	6'11	255	R-Jr.	14.0	6.0	3.0b	Benin City, Nigeria
Junior	Junior center scored a career-high 14 points against Presbyterian; also had three blocks, the seventh game of his career with three blocks or more.								
23	John Jenkins	G	6′4	215	So.	10.0	0.0	1.0s	Hendersonville, Tenn.
VU's al	VU's all-time freshman leader in 3's made after making 72 last season; named to the SEC All-Freshman team and named the SEC's Sixth Man of the Year in 2009-10; scored 10 pts vs. Presbyterian.								
44	Jeffery Taylor	G	6'7	225	Jr.	27.0	1.0	2.0s	Norrkoping, Sweden
Team's leading returning scorer; first-team All-SEC preseason selection by media and coaches; scored a career-high 27 points vs. Presbyterian on 11-of-12 shooting.									
54	Andre Walker	F	6'7	220	R-Jr.	2.0	7.0	4.0a	Flossmoor, III.
Played	Played in 32 games in 2009-10, and started 31 at the power forward position; had four assists and seven rebounds in win over Presbyterian.								

Team Notes

Quick Hits From Presbyterian Game

• Vanderbilt now advances to 10-1 against Big South schools.

• Head Coach Kevin Stallings moves to 11-1 in season openers with the lone loss coming against Georgetown on November 15, 2006.

• Vanderbilt is now 52-7 in home openers at Memorial Gym.

• Vanderbilt has now made a three-pointer in 763 consecutive games, a streak that began in 1986, the first year of the three-point line.

• After a Presbyterian layup with 3:36 remaining in the first half, the Commodores went on a 20-0 run into the second half to take a 52-22 lead with 16:31 remaining.

• Vanderbilt had four players score in doublefigures. Jeffery Taylor had 27, Brad Tinsley recorded 11, Festus Ezeli had 14 and John Jenkins topped it off with 10 points.

• Ten Vanderbilt players scored, while 13 saw game action.

• Vanderbilt's 41 point win was the largest margin of victory since a 93-52 win over Kentucky on February 12, 2008.

• The last time Vanderbilt held a team to less than 50 points was November 24, 2009 when Chaminade put up 41.

• The Commodores 22 assists were the most since they had 22 against Mercer on December 21, 2009.

Commodores In Preseason Tournaments

Vanderbilt has been successful in recent Thanksgiving tournaments, finishing runner-up at the 2006 San Juan Shootout, claiming the 2007 South Padre Island Invitational and the 2008 Cancun Challenge, and finishing 2-1 at the Maui Invitational in 2009.

About Nebraska

Nebraska is 2-0 after defeating Arkansas-Pine Bluff, 83-40, on November 15. Christian Standhardinger paced the Cornhusker effort with a 20-point, 11-rebound night against Pine Bluff. Standhardinger leads Nebraska in scoring after two games with a 15.0 points per game average. Junior college transfer Andre Almeida is next at 12.5 ppg.

In 2009-10, Nebraska finished the season 15-18 overall and 2-14 in Big 12 play.

Stallings Versus Nebraska

Vanderbilt head coach Kevin Stallings has never faced Nebraska in his career.

Stallings In Non-Conference Play

Entering his 12th season at the helm of the Commodores, Kevin Stallings is 130-45 in nonconfernce games and an astounding 96-8 in home non-conference games.

Vanderbilt Vs. The Big 12

Vanderbilt is 38-20 all-time against the Big 12. Nebraska is one of two Big 12 teams on the Commodore schedule in 2010-11 - Vanderbilt takes on Missouri on December 8 in Columbia.

Comparing The Teams

oomparing me rea						
2010-11 Statistics	Vanderbilt	Nebraska				
Record	1-0	2-0				
Scoring Offense	88.0	79.5				
Scoring Defense	47.0	54.0				
Scoring Margin	+41.0	+25.5				
FG%	.607	.519				
FG% Defense	.327	.333				
3FG%	.409	.294				
3FG% Defense	.286	.245				
Free Throw %	.833	.771				
Rebounding	40.0	40.0				
Rebounding Margin	+19.0	-1.0				
Turnovers/game	10.0	14.0				
Opponent Turnovers	12.0	13.0				
Steals	6.0	3.5				
Blocks	7.0	3.0				

3-Point Streak Continues Through 21st Season; VU One Of Three Teams To Hit A Trey In Every Game Since 1986-87 Season

Vanderbilt has made a 3-pointer in 763 consecutive games, a streak which began at the inception of the 3-point line in 1986-87. The Commodores rank second only to UNLV (771) for the longest streak in Division I basketball. Vanderbilt, UNLV and Princeton (650) are the only three schools in college basketball to have made at least one 3-pointer in every game played since the 3-point line was implemented.

Exhibition Games

Vanderbilt knocked off Southern Indiana, 77-40, in

their final exhibition game Monday night at Memorial Gym behind John Jenkins' 20-point effort. Jenkins was 5-for-12 from the floor, 4-for-8 from three, and 6-for-6 from the charity stripe in 26 minutes of action. Jeffery Taylor added 13 and Brad Tinsley chipped in 10 points in the winning effort, while Andre Walker led the team on the boards with eight rebounds.

It took the Commodores some time to get their offense going, but Vanderbilt's defense was stellar throughout the night. A 23-0 run at the end of the first half and the beginning of the second was enough to pull away from the Screaming Eagles, but VU's defense held Southern Indiana to 25.4% from the field for the game and only 1-for-17 from beyond-the-arc.

Vanderbilt Vs. Alabama-Huntsville

The Commodores defeated the Chargers, 69-53, behind a 19-point effort from sophomore guard John Jenkins, who was 8-for-16 from the field, had four rebounds, and blocked three shots in the win. Junior center Festus Ezeli added 12 points and seven rebounds, and junior forward Jeffery Taylor added 11 points and six rebounds.

Vanderbilt led 31-19 at the half and was up 42-34 with less than 12 minutes to go in regulation when the Commodores went on a 13-0 run to push the lead to 21 at 55-34. Vanderbilt shot 46.8% from the field and held the Chargers to 33.9% from the floor. The Commodores also blocked nine shots, and outrebounded Huntsville, 36-29.

Exhibition Stat Leaders

Sophomore guard John Jenkins led the team in scoring in the two exhibition games, averaging 19.5 points per game and making 6-of-15 from beyond-

RADIO NETWORK AFFILIATES

Fisher, Thompson Courtside to Call Action on Vanderbilt Radio Network From IMG College

Joe Fisher and Tim Thompson are back courtside this season, describing the action of every Commodore game to Vanderbilt followers throughout the Southeast.

Fisher, the Voice of the Commodores, will anchor Vanderbilt play-by-play for the 13th consecutive year.

A Nashville native, Fisher also handles the play-by-play broadcasting duties for Commodore football and a selected number of baseball games. He also serves as the Director of Broadcasting for Vanderbilt Student Athletics.

Prior to working for Vanderbilt, Fisher served as a television sports anchor in the Nashville market (1987-1996), with stints at WSMV-4 and WKRN-2. He also worked in the public relations field for two years.

Thompson, who is in his 10th year providing color commentary, played for Vanderbilt from 1975-79, receiving the Outstanding Leader and Civitan Sportsmanship Awards. He currently works with Nike College Sports Marketing.

Broadcast Engineer Bob Horner is in his 29th year courtside producing broadcasts of Commodore basketball. During his tenure, Horner has worked more than 750 games for Vanderbilt.

The broadcasts are produced by IMG College, the exclusive multi-media rightsholder for Vanderbilt. Jeff Miller is the general manager.

Radio Affiliates	
WRQQ 97.1 FM	Nashville*
WSLV 1110-AM	Ardomore, Ala.
WQSV 7900-AM	Ashland City
WD0D 1310-AM	Chattanooga
WKFN 540-AM	Clarksville
WEKR 1240-AM	Fayetteville
WJJM 1490-AM	Lewisburg
WMSR 1320-AM	Manchester
KWAM 990-AM	Memphis
WCDT 1340-AM	Winchester
* Commodore Flagship Station	

the-arc (40.0%). Jeffery Taylor also averaged double figures at 12.0 points per game.

The Commodores shot 41.4% from the floor in the two games, and limited opponents to 29.6%.

Honda Puerto Rico Tip-Off

Vanderbilt Versus Tip-Off Teams

Nebraska (4-2)		
1955-56	W	66-48	Α
1956-57	W	78-54	Н
1973-74	W	82-58	Н
1974-75	L	66-81	А
1975-76	L	57-68	Н
1997-98	W	80-69	Ν
West Virgi	nia (never met	t)	
Davidson (2	2-1)		
1967-68	W	81-79	Н
1968-69	L	84-101	А
1985-86	W	78-69	Н
Hofstra (1-			
1999-00	W	74-46	Н
Minnoooto	(0.4)		
Minnesota	(U-4) L	60.60	۸
1956-57	—	60-63	A
1957-58	L	85-89	H
1958-59	L	76-77	A
1959-60	L	59-72	Н
North Caro	lina (3-6)		
1923-24	L	20-37	Ν
1930-31	L	21-23	A
1964-65	L	78-84	A
1965-66	Ŵ	81-72	H
1967-68	Ŵ	89-76	H
1968-69	L	78-100	A
	Ŵ	78-76	H
1987-88	L		
1988-89	L	77-89	A N
1995-96	L	63-71	IN
Western Ky	y. (13-11)		
1925-26	Ľ	29-34	А
1926-27	W	40-20	А
	L	25-26	Н
1929-30	W	32-18	А
1936-37	L	27-40	A
	Ĺ	15-35	H
1937-38	L	25-39	H
1007 00	L	18-38	A
1938-39	L	31-51	A
1000 00	Ŵ	53-49	Ĥ
1939-40	L	25-36	H
1945-46	L	32-45	H
1070-70	L	29-42	A
1962-63	Ŵ	71-69	H
1963-64	Ŵ	82-60	A
1903-04	W	94-79	H
1964-65	W	94-79 72-69	н
	W		
1966-67	VV	76-70	А

Western Ky. (13-11)

-			
1972-73	W	103-88	Н
1980-81	W	78-76	Ν
1999-00	W	101-77	Н
2000-01	W	70-66	А
2001-02	W	80-75	Н
2009-10	L	69-76	Ν

Notes

• The Commodores have never met West Virginia.

• Davidson and Western Kentucky both visit Memorial Gym later in the year.

• Western Kentucky defeated Vanderbilt in 2009-10 in the Sun Belt Challenge at Bridgestone Arena.

Tip-Off Schedule

Thursday, November 18

Game No. 1: Davidson vs. West Virginia, ESPNU, 11:30 a.m Game No. 2: Nebraska vs. Vanderbilt, ESPNU, 1:30 p.m Game No. 3: Hofstra vs. North Carolina, ESPN2, 5 p.m Game No. 4: Western Kentucky vs. Minnesota, ESPN3.com, 7:30 p.m

Friday, November 19

Game No. 5 - Games 1 & 2 winners, ESPNU, 12:30 p.m. Game No. 6 - Games 1 & 2 losers, ESPN3.com, 3 p.m Game No. 7 - Games 3 & 4 losers, ESPN3.com, 6 p.m Game No. 8 - Games 3 & 4 winners, ESPNU, 8:30 p.m

Sunday, November 21

Game No. 9 - Games 6 & 7 losers, ESPNU, 10:30 a.m Game No. 10 - Games 6 & 7 winners, ESPNU, 12:30 p.m Game No. 11 - Games 5 & 8 losers, ESPN2, 5:30 p.m Game No. 12 - Games 5 & 8 winners, ESPN2, 7:30 .p.m. (championship)



Preseason Team Notes

Commodores Return Nine Scholarship Players From 2009-10

Vanderbilt returns nine scholarship players from 2009-10 and three walk-ons to the fold for the 2010-11 campaign. The Commodores' roster will sport three seniors (Joe Duffy, Darshawn McClellan, Chris Meriwether), seven juniors (Jeffery Taylor, Brad Tinsley, Andre Walker, Festus Ezeli, Steve Tchiengang, Lance Goulbourne, and Aaron Noll), two sophomores (John Jenkins, Jordan Smart), and four freshmen (Kyle Fuller, Josh Henderson, Rod Odom, James Siakam).

2009-10 Postseason Player Accolades

Senior guard Jermaine Beal became the 51st Vanderbilt player to make the All-SEC First Team since voting began in the 1948 campaign. The Commodores have had a player on the first team in four out of the last five years, and six in the last nine. Vanderbilt's last first-team selection was Shan Foster in 2008 - Foster also claimed the league's Player of the Year honor.

Jeffery Taylor's selection is his first to the All-SEC second team. He made the All-SEC freshman team in 2009. A.J. Ogilvy's selection to the second team is his third in three years. He was named to the All-Freshman team in 2008, and named to the second team in 2008, 2009, and now 2010.

John Jenkins is the 10th Vanderbilt player to be named to the All-Freshman team, and only the second to claim the league's Sixth Man of the Year award. Scott Hundley was the only other Commodore to be awarded with the honor, when he won it in 2004.

Stallings Wins SEC Coach of the Year in 2010

Vanderbilt head coach won his second SEC Coach of the Year award in 2010 in a vote by SEC Coaches. He was also awarded with the honor in 2007 by the league's coaches. Stallings was also named the District 21 Coach of the Year by the National Association of Basketball Coaches, and a finalist for the Skip Prosser Man of the Year Award.

Quick 2009-10 Recap

- Vanderbilt made its 11th appearance in the NCAA Tournament, and its fourth since 2004. The Commodores lost a heartbreaking, 66-65, decision to Murray State in San Jose, Calif.

- With the win over Ole Miss on February 18, 2010, Kevin Stallings clinched his fifth 20-win season as head coach of the Commodores, and his ninth as a head coach. Stallings is one 20-win season away from tying legendary VU head coach Roy Skinner (1959, 1962-76), who had six.

- The Commodores went 12-4 in SEC play in 2009-10, the most conference wins since the 1992-93 season when the Commodores won the SEC regular season title with a 14-2 record. The 12 wins is a new league high under head coach Kevin Stallings.

- Vanderbilt finished SEC play with a 6-2 road record - the six wins is a new Stallings-era record for road league victories in a season, and ties for the most since divisional play began in the SEC in the 1991-92 season. The 1992-93 team also had six road wins in league play.

- The Commodores had a regular season sweep of Florida, the first since 2000-01, and Tennessee, the first time since the 2004-05 campaign. The last time Vanderbilt was unbeaten against Tennessee and Florida in the same season - 1966.

- The Commodores finished the season 14-2 in home games at Memorial Gym, the sixth time in the Stallings' era that Vanderbilt has finished with 14 or more wins at home.

- For the year, VU had 167 blocks, a new record for blocks in a season for a Vanderbilt team. The previous best was 137 blocked shots, which happened in 2008-09.

- Vanderbilt finished the regular season with 23 wins, which tied for third most in school history with the 1965 and 1974 teams ... Only the 1993 and 2008 teams had more regular season victories (25).

- Vanderbilt made 616 free throws in 2009-10, which is the second most in school history and most since making 742 during the 1989-90 season ... VU surpassed its total of 594 from the 1971-72 season.

- Vanderbilt was ranked in the Top 25 10 times in 2009-10 and for eight straight weeks. The number 13 ranking in the AP poll was Vanderbilt's best since January 7, 2008, when the Commodores also came in at the 13 spot in the Associated Press poll.

Getting to the Line

In 16 SEC games, Vanderbilt went to the free throw line an SEC-best 471 times, an average of 29.4 times per game. In fact, the Commodores made 355 in SEC play, which is more than nine teams in the SEC attempted in league play. VU was first in the league in free throw percentage in all games (72.1, 616-854) and in SEC games only at 75.4% (355-471).

Beal and Ogilvy Depart

Two Vanderbilt All-SEC players from 2009-10, Jermaine Beal and A.J. Ogilvy, have departed the Commodore roster for the 2010-11 campaign. Beal, who graduated in May, and Ogilvy, who left school early to pursue professional basketball opportunities, combined to score 36.4% of the team's points a year ago. Both also left as 1,000-point scorers.

International Flavor

The Commodores sport a very wordly roster, with players from four different countries. , Festus Ezeli is from Nigeria, Jeffery Taylor is from Sweden, and Steve Tchiengang and James Siakam are from Cameroon.

Commodores Add Four Freshmen In 2010-11

The Commodores have added four freshmen to the roster in 2010-11. Freshman point guard Kyle Fuller (6'1, 180), center Josh Henderson (6'11, 220), forward Rod Odom (6'9, 207), and James Siakam (6'7, 210) have joined the Vanderbilt roster.

Vanderbilt And National Rankings

The Commodores ended the season ranked 26th in the nation in blocks (5.2 bpg), 29th in scoring offense (76.9), and 34th in field goal percentage (47.0).

McClellan Redshirting

Vanderbilt head coach Kevin Stallings announced after the Alabama Huntsville game that senior forward Darshawn McClellan will redshirt the 2010-11 season. He is on track to graduate in May with a degree in Human and Organizational Development and will have one year of eligibility remaining.

★ Vanderbilt Basketball 2010-11 ★

2010-11 Roster

No.	Name	Pos.	Ht.	Wt.	CIYr	Hometown (Previous School)
1	Brad Tinsley	G	6-3	210	Jr3rd	Oregon City, Ore. (Oregon City)
3	Festus Ezeli	С	6-11	255	R.Jr4th	Benin City, Nigeria (Igbindedion Education Center/Jesuit (Calif.))
5	Lance Goulbourne	F	6-8	225	Jr3rd	Brooklyn, N.Y. (The Hun School (N.J.))
10	Chris Meriwether	G	6-0	180	Sr3rd	Nashville, Tenn. (Father Ryan)
11	Kyle Fuller	G	6-1	220	Fr1st	Moreno Valley, Calif. (Rancho Verde)
12	Jordan Smart	G/F	6-6	200	R-So3rd	Lexington, Ky. (Lexington Catholic)
14	Aaron Noll	F	6-7	220	Jr3rd	Fort Mitchell, Ky. (Covington Catholic)
21	Darshawn McClellan	F	6-7	229	Sr4th	Fresno, Calif. (Edison)
23	John Jenkins	G	6-4	215	So2nd	Hendersonville, Tenn. (Station Camp)
33	Steve Tchiengang	F	6-9	240	Jr3rd	Douala, Cameroon (Montverde Acad. (Fla.)/Cypress Comm. School (Texas))
35	James Siakam	F	6-7	210	Fr1st	Douala, Cameroon (Brehm Prep (III.))
40	Josh Henderson	С	6-11	220	Fr1st	Roanoke, Va. (Cave Spring)
44	Jeffery Taylor	F	6-7	225	Jr3rd	Norrkoping, Sweden (Hobbs (N.M.))
45	Rod Odom	F	6-9	207	Fr 1st	Central Islip, N.Y. (Middlesex School (Mass.))
50	Joe Duffy	F	6-8	225	Sr4th	Charlotte, N.C. (Phillips Exeter Acad. (N.H.)/Charlotte Catholic)
54	Andre Walker	F	6-7	220	R-Jr4th	Flossmoor, III. (Brewster Acad. (N.H.)/Homewood-Flossmoor)

COACHING STAFF

Head Coach	Kevin Stallings (Purdue, 1982) - 12th
Basketball Staff	Brad Frederick (North Carolina, 1999) - 12th
Basketball Staff	Dan Muller (Illinois State, 1998) - 11th
Basketball Staff	King Rice (North Carolina, 1992) - 5th
Basketball Staff	. Tom Richardson (St. Xavier (III.), 1977) - 8th

SUPPORT STAFF

Athletic Communications Dir	Andy Boggs (Florida State, 1998)
Asst. Director of Basketball Ops.	Dan Cage (Vanderbilt, 2007)
Academic Support	Neal Clark (Kentucky, 1992)
Director of Video Operations	Sam Ferry (Vanderbilt, 2010)
Athletic TrainerShan	non Gordon (Indiana State, 1992)
Administrative Asst Meredit	th Schakel (North Carolina, 2003)
Strength and Conditioning	Curtis Turner (Clemson, 2002)

PRONUNCIATION GUIDE

Festus Ezeli	e-ZEE-lee
Lance Goulbourne	GOAL-burn
Steve Tchiengang	CHEEN-gang
James Siakam	See-OK-em

ROSTER BY CLASS

Seniors (3)

Joe Duffy	Charlotte, N.C.
Darshawn McClellan	
Chris Meriwether	Nashville, Tenn.

Juniors (7)

Festus Ezeli	Benin City, Nigeria
Lance Goulbourne	Brooklyn, N.Y.
Aaron Noll	Fort Mitchell, Ky.
Jeffery Taylor	Norrkoping, Sweden
Steve Tchiengang	Douala, Cameroon
Brad Tinsley	Oregon City, Ore.
Andre Walker	Flossmoor, III.

Sophomores (2)

John Jenkins	Hendersonville, Tenn.
Jordan Smart	Lexington, Ky.

Freshmen (4)

Kyle Fuller	Moreno Valley, Calif.
Josh Henderson	Roanoke, Va.
Rod Odom	Central Islip, N.Y.
James Siakam	Douala, Cameroon

Individual Notes

#44 Jeffery Taylor

• Scored a career-high 27 points in season opener against Presbyterian on 11-of-12 shooting.

• A preseason All-SEC selction by the media and the league's coaches, put on 25 pounds of muscle this offseason and is ready for a breakout season in 2010-11. Taylor has scored in double-digits in 45 career games, and has started every game of his Vanderbilt career.

• Averaged 13.3 points, 5.2 rebounds, 1.7 assists, and 1.1 steals per game and started in every contest for the Commodores as a sophomore...Scored in double figures in 24 of Vanderbilt's 33 games, including a career-high 26-point effort against Tennessee in Memorial Gym (2/9).

• Was named to the All-SEC second team and the All-Defensive team by the league's coaches in 2009-10.

• Named SEC Player of the Week for the week of February 8-15, 2010 after he averaged 20.5 points, 6.0 rebounds and 2.5 assists in wins over No. 12 Tennessee and LSU.

#23 John Jenkins

• Led the team in two exhibition games with 19.5 ppg; scored 10 points in season opener against Presbyterian.

• Named as a second-team, All-SEC preseason selection by the league's coaches prior to the 2010-11 season.

• Named to the SEC All-Freshman team and was named the Sixth Man of the Year by the league's coaches in 2009-10...Averaged 11.0 points per game, and shot 48.3% (72-149) from three in his freshman season.

• Played in 31 games and made seven starts, and averaged 11.0 points per game...One of the nation's best high school shooters entering college, he did not disappoint in his freshman season...his 48.3% from three ranks as the third-best single-season three-point percentage in the program's history, and ranks as the 11th-best single season in SEC history.

• Made 72 threes in 2009-10, a new Vanderbilt single-season freshman record.

• Scored 340 points in his freshman season, the seventh-best single-season total in Vanderbilt history.

• Tied for 10th for best single-season scoring average.

• Tallied double figures in 20 of 31 games played.

• Jenkins won three SEC Freshman of the Week honors in 2009-10 .

#1 Brad Tinsley

• Notched the school's first-ever triple-double with 11 points, 10 rebounds, and 10 assists against Presbyterian. The 10 rebounds and 10 assists were both career highs. It was also his first career double-double.

• Combo guard who played both guard positions as a freshman and sophomore.

• Played in all 33 games and made 27 starts as a sophomore...Averaged 6.9 points, 2.5 rebounds, and 2.8 assists per game...Scored in double figures in eight games, including a season-best 18-point performance at Georgia (2/25).

• Played in all 31 games and started 28 in his true freshman campaign...Averaged 11.0 points, 2.5 rebounds, and 2.8 assists per game in 31.0 minutes of action per game... Made 69 threes in his freshman season, which tied Shan Foster (2004-05) for the school's then-single season three-point field goals made record by a freshman.

#54 Andre Walker

• Owns great range from the perimeter with solid ball handling skills...Returned to the floor in 2009-10 after missing most of the 2008-09 season with a knee injury...Changed his number from 24 to 54 for his junior season.

• Played in 32 games and started 31...Averaged 6.1 points, 5.4 rebounds, and 2.5 assists per game.

• Scored a career-high 17 points in a careerhigh 38 minutes in an overtime win against Georgia at Memorial Gym (2/25).

#33 Steve Tchiengang

• 6'9 forward/center who is a physical presence around the basket who can step out and hit a perimeter jumpshot to keep defenses honest.

 Also saw time as a sophomore at the center position, and will see time there as well in his junior campaign.

• Played in all 33 games and started in one... Averaged 11.6 minutes per game...Averaged 3.4 points and 2.5 rebounds per game.

#3 Festus Ezeli

- Scored a career-high 14 points in win over Presbyterian. Also added three blocks.
- Expected to fill in for the departed A.J. Ogilvy in the starting role at center.
- Played in 32 games, made five starts, and averaged 12.7 minutes per game.
- Averaged 3.8 points, 3.2 rebounds, and 1.3 blocks per game.
- His 43 blocks in 2009-10 is the sixth-best single season total in the history of the program...Had three or more blocks seven times, including a career-best four block performance against Manhattan on 12/30

#5 Lance Goulbourne

• Very skilled wing player with great athletic ability and explosiveness...also very versatile player, and could see time at three different positions (2, 3, and 4).

• Played in 31 games as a sophomore...Averaged 3.3 points and 2.1 rebounds...Scored a career-high 18 points off of the bench against LSU (2/13)...Also added a career-high nine rebounds against the Tigers in a career-high 26 minutes

#21 Darshawn McClellan

• Redshirting the 2010-11 season.

#50 Joe Duffy

• Made first three of his career against Presbyterian.

• Joined the team at the start of the 2007-08 season as a walk-on... Has been on scholarship for the last two seasons and is on scholarship this year...Made the 2009 and 2010 SEC Honor Roll for his work in the classroom.

• Organized a charity outing for the "Nothing But Nets" organization in the spring of 2010, a non-profit which buys mosquito nets to protect people in Africa from Malaria.

• Blogging for the New York Times this basketball season.

Individual Notes

#10 Chris Meriwether

• Nashville native who made the team as a walk-on during tryouts in October of 2008. He graduated with an undergraduate degree in political science in May, but has one year of eligibility remaining...Currently enrolled in Vanderbilt's Owen School of Business.

• Named to SEC Academic Honor Roll in 2009-10.

#14 Aaron Noll

• Made the team as a walk on during tryouts in October of 2008...named to SEC Academic Honor Roll in 2009-10.

• Saw action in eight games...Scored two points against Manhattan (12/30) and two at Arkansas (2/27)...Grabbed two rebounds against Mercer (12/21)...Was four-for-four on the year from the charity stripe.

#12 Jordan Smart

• Has added 20 pounds to his frame heading into the 2010-11 season...Redshirted his freshman season.

• Played in 10 games as a redshirt freshman... Tallied career-high two rebounds in games against Chaminade (11/24) and Manhattan (12/30)...Had career-best two assists against Southern Miss (1/2)...Named to the SEC Academic Honor Roll.

<u>Newcomers</u> #11 Kyle Fuller

• Scored six points, had two assists, a block and a steal in 17 minutes of action vs. Presbyterian.

• Freshman point guard who will back up Brad Tinsley at the point guard position...Third player from California on Vanderbilt roster (Darshawn McClellan, Festus Ezeli).

• Averaged 27.6 points, eight assists, six rebounds, and four steals per game as a point guard at Rancho Verde High School...Winningest player in Rancho Verde history, was a four-year captain, and a three-year starter.

#40 Josh Henderson

• Signed in the spring of 2010 with the Commodores...6'11 center chose Vanderbilt over Virginia, Wake Forest, Davidson, Cincinnati, Maryland, and Penn State.

• Averaged 20 points, 11 rebounds, four blocks, and four steals per game in his senior season at Cave Spring...His Knights' team won two district titles, two region titles, and two state titles, and captured the Holiday Hoopla tournament in 2010.

#45 Rod Odom

• Scored five points in collegiate debut vs. Presbyterian; made his first three-point basket on Brad Tinsley's 10th assist.

• Signed with the Commodores in the early period in November of 2009.

• Four-year varsity letterwinner in basketball at Middlesex, and a one-year letterman in crew...Was a three-year starter in basketball, and averaged 25.6 points, 14.0 rebounds, 6.0 assists, and 3.1 blocks in his senior season

#35 James Siakam

• Signed in the late period with the Commodores.

• Averaged 18 points, 10 rebounds, and five blocks per game for his Brehm (III.) Prep team.

SEC Preseason Poll

Vanderbilt was picked to finish fifth in the SEC East by a select group of 30 media members in a poll released by the league prior to the SEC Basketball Media Days in Birmingham.

The Commodores received 52 points in the poll to finish behind Florida (110), Kentucky (95), Georgia (72), and Tennessee (71). South Carolina was chosen sixth (20).

Mississippi State was chosen to win the SEC West with 118 votes, 34 votes better than Ole Miss (84).

Florida received eight votes from the league's media to win the SEC Championship.

2009-10 Results					
Team	Poll	SEC	Overall		
Eastern Division					
Florida (13)*	110	9-7	21-13		
Kentucky (3)	95	14-2	35-3		
Georgia (2)	72	5-11	14-17		
Tennessee (2)	71	11-5	28-9		
Vanderbilt	52	12-4	24-9		
South Carolina	20	6-10	14-17		
Western Division	1				
Miss. State (18)	118	9-7	13-4		
Ole Miss (2)	84	9-7	24-11		
Alabama	82	6-10	17-15		
Arkansas	72	7-9	14-18		
LSU	41	2-14	11-20		
Auburn	23	6-10	15-17		
*Picked as SEC C	hampion				
F ¹ A A					

First place votes in parenthesis

Media First Team

Brandon Knight, Kentucky Travis Leslie, Georgia Jeffery Taylor, Vanderbilt Trey Thompkins, Georgia* Chris Warren, Ole Miss * Preseason Player of the Year

Media Second Team

Kenny Boynton, Florida JaMychal Green, Alabama Scotty Hopson, Tennessee Chandler Parsons, Florida Marshawn Powell, Arkansas

Coaches First Team

Dee Bost, Mississippi State JaMychal Green, Alabama Scotty Hopson, Tennessee Travis Leslie, Georgia Chandler Parsons, Florida Marshawn Powell, Arkansas Jeffery Taylor, Vanderbilt Trey Thompkins, Georgia Chris Warren, Ole Miss

Coaches Second Team

Kenny Boynton, Florida Rotnei Clarke, Arkansas John Jenkins, Vanderbilt Ravern Johnson, Mississippi State Brandon Knight, Kentucky Darius Miller, Kentucky Alex Tyus, Florida Erving Walker, Florida

CAREER HIGHS

NO. 1 - BRAD TINSLEY Career Highs

Points: 20, vs. Alabama (3/12/09); FG Made: 7, 2x, last at Georgia (2/6/10); FG Atts: 15, at Kentucky (1/10/09); 3FG Made: 5, 2x, last vs. Alabama (3/12/09); 3FG Atts: 10, 2x, last vs. Alabama (3/12/09); FT Made: 8, 2x, last at Arkansas (2/27/10); FT Atts: 8, 3x, last at Arkansas (2/27/10); Rebounds: 10 vs. Presbyterian (11/12/10); Assists: 11, vs. Presbyterian (11/12/10); Turnovers: 6, 2x, last vs. Tenn. St. (12/19/09); Blocks: 1, 4x, last vs. Miss. St. (2/3/10); Steals: 3, 3x, last vs. Presbyterian (11/12/10); Minutes: 37, 2x, last vs. Alabama (2/5/09).

NO. 3 - FESTUS EZELI Career Highs

Points: 11, vs. C. Arkansas (11/26/08); FG Made: 7, vs. Presbyterian (11/12/10); FG Atts: 8, vs. MTSU (1/4/10); 3FG Made: 0; 3FG Atts: 0; FT Made: 4, vs. Arkansas (3/8/09); FT Atts: 7, vs. Arkansas (3/8/09); Rebounds: 7, vs. Miss. St. (2/3/10); Assists: 0; Turnovers: 4, 2x, last vs. Florida (1/25/09); Blocks: 3, 7x, last vs. Presbyterian (11/12/10); Steals: 1, 4x, last vs. Miss. St. (2/3/10); Minutes: 24, at Kentucky (1/10/09).

NO. 5 - LANCE GOULBOURNE Career Highs

Points: 18, vs. LSU (2/13/10); FG Made: 5, vs. LSU (2/13/10); FG Atts: 9, vs. LSU (2/13/10); 3FG Atts: 5, vs. LSU (2/13/10); 3FG Atts: 5, vs. Kentucky (2/17/09); FT Made: 7, 2x, last vs. LSU (2/13/10); FT Atts: 10, vs. Manhattan (12/30/09); Rebounds: 9, vs. LSU (2/13/10); Assists: 3, vs. Arkansas (3/8/09); Turnovers: 3, 5x, last vs. Miss. St. (2/3/10); Blocks: 2, 4x, last at Arkansas (2/27/10); Steals: 2, 3x, last at Tenn. (2/14/09); Minutes: 26, vs. LSU (2/13/10).

NO. 10 - CHRIS MERIWETHER Career Highs

Points: 2, 2x, last vs. Mercer (12/21/09); FG Made: 2, vs. Manhattan (12/30/09); FG Atts: 2, vs. Manhattan (12/30/09); 3FG Made: 0; 3FG Atts: 0; FT Made: 0; FT Atts: 0; Rebounds: 1, 2x, last vs. Manhattan (12/30/09); Assists: 2, vs. Manhattan (12/30/09); Turnovers: 2, vs. Manhattan (12/30/09); Blocks: 0; Steals: 0; Minutes: 8, vs. Manhattan (12/30/09).

NO. 14 - AARON NOLL Career Highs

Career ringns Points: 2, 3x, last at Arkansas (2/27/10); FG Made: 1, vs. St. Francis (12/31/08); FG Atts: 1, vs. St. Francis (12/31/08); 3FG Made: 0; 3FG Atts: 0; FT Made: 2, 2x, last at Arkansas (2/27/10); FT Atts: 2, 2x, last at Arkansas (2/27/10); Rebounds: 2, vs. Mercer (12/21/09); Assists: 0; Turnovers: 0; Blocks: 0; Steals: 0; Minutes: 3, vs. Manhattan (12/30/09).

NO. 21 - DARSHAWN MCCLELLAN Career Highs

Points: 11, at Arkansas (2/27/10); FG Made: 5, at Arkansas (2/27/10); FG Atts: 10, at Kentucky (1/10/09); 3FG Made: 2, 2x, last at UMass (1/3/09); FT Made: 4, 3x, last at UMass (1/3/09); FT Made: 4, 3x, last at Kentucky (1/12/08); FT Atts: 8, 2x, last at Auburn (1/31/09); Rebounds: 9, vs. UMass (1/5/08); Assists: 4, 2x, last vs. Georgia (1/14/09); Blocks: 3, vs. UMass (1/5/08); Steals: 2, 4x, last vs. Mercer (12/21/09); Minutes: 29, vs. VCU (11/30/08).

NO. 23 - JOHN JENKINS Career Highs

Points: 25, vs. Georgia (3/12/10); FG Made: 7, vs. Georgia (3/12/10); FG Atts: 11, at Illinois (12/8/09); 3FG Made: 6, 2x, last at Florida (3/2/10); 3FG Atts: 9; at Florida (3/2/10); FT Made: 6, vs. Georgia (3/12/10); FT Atts: 7, vs. Mercer (12/21/09); Rebounds: 6, vs. Manhattan (12/30/09); Assists: 3, 2x, last vs. S. Miss (1/2/10); Turnovers: 3, 2x, last at S.C. (1/16/10); Blocks: 2, at S.C. (1/16/10); Steals: 2, 3x, last at Florida (3/2/10); Minutes: 32, vs. Georgia (3/12/10).

NO. 33 - STEVE TCHIENGANG Career Highs

Points: 9, 3x, last vs. Georgia (3/12/10); FG Made: 3, 6x, last vs. Georgia (3/12/10); FG Atts: 6, vs. Georgia (3/12/10); 3FG Made: 2, 2x, last at vs. Tennessee (1/20/09); 3FG Atts: 4, vs. Alabama (2/5/09); FT Made: 5, at Georgia (2/25/09); FT Atts: 6, vs. Ga. Tech (12/6/08); Rebounds: 8, vs. Kentucky (2/20/10); Assists: 2, 2x, last at Ole Miss (2/18/10); Turnovers: 4, vs. S. Carolina (3/6/10); Blocks: 2, 2x, last vs. Arkansas (3/8/09); Steals: 2, 2x, last vs. Miss. State (3/13/10); Minutes: 26, at S.C. (1/28/09).

NO. 44 - JEFFERY TAYLOR Career Highs

Points: 27, vs. Presbyterian (11/12/10); FG Made: 11, vs. Presbyterian (11/12/10); FG Atts: 14, 2x, last vs. DePaul (12/5/09); 3FG Made: 3, vs. Presbyterian (11/12/10); 3FG Atts: 4, vs. Presbyterian (11/12/10); FT Made: 12, vs. Tennessee (2/9/10); FT Atts: 14, at S.C. (1/28/09); Rebounds: 11, 2x, last vs. Missouri (12/2/09); Assists: 6, vs. Arkansas (3/8/09); Turnovers: 5, 3x, last vs. Tenn. St. (12/19/09); Blocks: 2, 2x, last at S.C. (1/16/10); Steals: 4, 2x, last at Georgia (2/6/10); Minutes: 35, 5x, last vs. Miss. State (3/13/10).

NO. 50 - JOE DUFFY Career Highs

Points: 4, 2x, last vs. Drake (11/29/08); FG Made: 2, 2x, last vs. Drake (11/29/08); FG Atts: 5, vs. Drake (11/29/08); 3FG Made: 1, vs. Presbyterian (11/12/10); 3FG Atts: 1, 3x, last vs. Presbyterian (11/12/10); FT Made: 2, 3x, last vs. Mercer (12/21/09); FT Atts: 2, 3x, last vs. Mercer (12/21/09); Rebounds: 5, vs. Drake (11/29/08); Assists: 2, 2x, last vs. St. Francis (12/31/08); Blocks: 1, at Tenn. (2/14/09); Steals: 1, 4x, last vs. MTSU (1/4/10); Minutes: 22, vs. St. Francis (12/31/08).

NO. 54 - ANDRE WALKER Career Highs

Points: 17, vs. Georgia (2/25/10); FG Made: 6, at St. Mary's (11/20/09); FG Atts: 9, at Alabama (3/8/08); 3FG Made: 1, 3x, last at Florida (3/2/10); 3FG Atts: 2, at Florida (3/2/10); FT Made: 6, vs. Georgia (2/25/10); FT Atts: 8, vs. Kentucky (2/12/08); Rebounds: 12, vs. Missouri (12/2/09); Assists: 7, vs. Florida (1/9/10); Turnovers: 4, 2x, last vs. MTSU (11/24/08); Blocks: 4, vs. S. Miss (1/2/10); Steals: 3, 2x, last vs. Florida (1/9/10); Minutes: 38, vs. Georgia (2/25/10).

Head Coach Kevin Stallings



THE STALLINGS FILE Born: October 1, 1960 High School: Collinsville (III.) '78 College: Bachelor's Degree in Business Management and Marketing, Purdue, '82, Master's Degree in Counseling, Purdue, '85 Family: Wife, Lisa, three children, Jacob (20), Alexa (16), Jordyn (10)

STALLINGS' SUCCESSES IN COLLEGE BASKETBALL (AS A PLAYER, ASSISTANT AND HEAD COACH)

• In 32 seasons as a player and coach, his teams have made 25 tournament appearances, including 17 NCAA berths and three Final Fours.

- \bullet He has posted 20-win seasons $\ensuremath{\textbf{22}}$ times and has won
- 12 conference championships.

• Stallings has posted just one losing season in **32 seasons** as a player and coach.

• Stallings is the second winningest coach in Vanderbilt history with 213 victories.

• Stallings is the **first Vanderbilt coach to lead two**

Commodore squads to the NCAA Tournament Sweet 16 since the field expanded to as many as 64 teams in 1985.
Stallings is only the second coach in Vanderbilt history to register five 20-win seasons (Roy Skinner - six).

• All 29 of his seniors at Vanderbilt have earned their degree

or are working towards it.

• One of only three Vanderbilt coaches with 150 or more wins.

• Led 2007-08 team to a **perfect 19-0 record at home, the most single-season home wins in the history of the program**.

STALLINGS THROUGH THE YEARS

WINNINGEST COACHES AT VANDERBILT

Coach	Yrs	Record	Pct
1. Roy Skinner (1959, 1962-76)	16	278-135	.673
2. Kevin Stallings (1999-)	12	214-137	.610
3. Bob Polk (1948-58, 1960-61)	13	197-106	.650
4. C.M. Newton (1982-89)	8	129-115	.529
5. Jan van Breda Kolff (1994-99)	6	104-81	.562
6. Josh Cody (1924-27, 1932-36)	9	98-100	.495
7. Eddie Fogler (1990-93)	4	81-48	.628

WINNINGEST COACHES AT MEMORIAL GYM

Coach	Yrs	Record
1. Roy Skinner (1959, 1962-76)	16	181-41
2. Kevin Stallings (2000-)	12	152-39
3. Bob Polk (1948-58, 1960-61)	8	96-15
4. C.M. Newton (1982-89)	8	91-37
5. Jan van Breda Kolff (1994-99)	6	75-20
6. Eddie Fogler (1990-93)	4	54-12

			STALLINGS THROUGH THE YE		
<u>Year</u>	School	Position	W-L	Conf.	Postseason
2011	Vanderbilt	Head Coach	1-0	-	-
2010	Vanderbilt	Head Coach	24-9	12-4	NCAA First Round
2009	Vanderbilt	Head Coach	19-11	8-8	-
2008	Vanderbilt	Head Coach	26-8	10-6	NCAA First Round
2007	Vanderbilt	Head Coach	22-12	10-6	NCAA Regional Semifinals
2006	Vanderbilt	Head Coach	17-13	7-9	NIT First Round
2005	Vanderbilt	Head Coach	20-14	8-8	NIT Quarterfinals
2004	Vanderbilt	Head Coach	23-10	8-8	NCAA Regional Semifinals
2003	Vanderbilt	Head Coach	11-18	3-13	_
2002	Vanderbilt	Head Coach	17-15	6-10	NIT First Round^
2001	Vanderbilt	Head Coach	15-15	4-12	_
2000	Vanderbilt	Head Coach	19-11	8-8	NIT First Round
1999	Illinois State	Head Coach	16-15	7-11	_
1998	Illinois State	Head Coach	25-6	16-2•#	NCAA Second Round
1997	Illinois State	Head Coach	24-6	14-4•#	NCAA First Round
1996	Illinois State	Head Coach	22-12	13-5	NIT Quarterfinals
1995	Illinois State	Head Coach	20-13	13-5	NIT Second Round
1994	Illinois State	Head Coach	16-11	12-6	_
1993	Kansas	Assistant	29-7	11-3•	NCAA Final Four
1992	Kansas	Assistant	27-5	11-3•#	NCAA Second Round
1991	Kansas	Assistant	27-8	10-4•	NCAA Final Four*
1990	Kansas	Assistant	30-5	11-3	NCAA Second Round
1989	Kansas	Assistant	19-12	6-8	_
1988	Purdue	Assistant	29-4	16-2•	NCAA Sweet 16
1987	Purdue	Assistant	25-5	15-3•	NCAA Second Round
1986	Purdue	Assistant	22-10	11-7	NCAA First Round
1985	Purdue	Assistant	20-9	12-6	NCAA First Round
1984	Purdue	Assistant	22-7	15-3•	NCAA First Round
1983	Purdue	Assistant	21-9	11-7	NCAA Second Round
1982	Purdue	Player	18-14	11-7	NIT Final Four
1981	Purdue	Player	21-11	10-8	NIT Final Four
1980	Purdue	Player	27-8	11-7#	NCAA Final Four*
1979	Belleville J.C.	Player	28-9		NJCAA Tournament
	s at Vanderbilt (Head (213-137	84-92	
	at Illinois State (Head			123-63	75-33
	Coach Totals		336-200	159-124	
	at Kansas (Assistant	Coach)	132-37	49-21	
	s at Purdue (Assistant		139-44		
	at Purdue (playing)		66-33		
		e champions: # Conference to		in National Championshin	namo:

• Regular season conference champions; # Conference tournament champions; * Lost in National Championship game;

^ Included an Opening Round play-in game that Vanderbilt won over Houston.

HISTORIC MEMORIAL GYMNASIUM IN 59TH SEASON

Storied Memorial Gymnasium is in its 59th season as the host venue of Vanderbilt basketball. The SEC's most historic hoops setting has played host to more than 850 men's contests as well as the 1984 and 1991 SEC Tournaments and 40 men's and women's NCAA Tournament contests (since the early 1980s).

As the oldest gymnasium in the SEC, Memorial Gymnasium is renown for its end zone benches, raised floor and unique atmosphere. It was dedicated in 1952 as a memorial to all Vanderbilt men and women who served in World War II. It was built by the late master architect Edwin Keeble, who was commissioned to build a combination gymnasium/concert hall.

"Memorial Magic" has claimed many victims over the years, most notably the nation's No. 1 ranked teams. Vanderbilt has won its last four home games against the top team in the country, most recently, a 72-69 victory over in-state rival Tennessee on February 26, 2008.

• The Commodores have posted a 696-188 (.787) all-time record at Memorial Gymnasium.

• VU concluded the 2007-08 season 19-0 at Memorial Gym. It marks the most games won at Memorial Gym in one season, and the sixth time a Vanderbilt team has gone undefeated at home.

• Vanderbilt has won 116 of its last 123 home games against non-conference opponents.

• Since the 1990 season, Vanderbilt owns a 163-15 non-conference record at home (.915 win percentage).

• The Commodores are 96-8 against non-conference opponents at home during the Kevin Stallings era.

• The Commodores have posted six undefeated seasons at home.

Winningest Coaches at Memorial Gymnasium

2002-03

2001-02

2000-01

1999-00

Coach	Yrs	Record
1. Roy Skinner (1959, 1962-76)	16	181-41
2. Kevin Stallings (2000-Present)	12	152-39
3. Bob Polk (1948-58, 1960-61)	8	96-15
4. C.M. Newton (1982-89)	8	91-37
5. Jan van Breda Kolff (1994-99)	6	75-20
6. Eddie Fogler (1990-93)	4	54-12
Stallings' Year-By-Year Record At	t Memorial Gym	
Year	Won	Lost
2010-11	1	0
2009-10	14	2
2008-09	13	4
2007-08	19	0
2006-07	14	3
2005-06	10	6
2004-05	17	2
2003-04	15	2

10

13

12

14

6

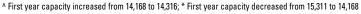
4

7

3

					LU		
<u>Year</u>		Attendance		<u>NCAA Rank</u>	<u>SEC Games</u>	SEC Attendance	<u>Average</u>
2010-11	1	13,481	13,481	-	-	-	-
2009-10	16	217,965	13,623	21	8	113,539	14,192
2008-09	17	225,686	13,276	25	8	112,833	14,104
2007-08	19	254,954	13,418	22	8	113,713	14,214
2006-07	17	204,511	12,030	31	8	109,043	13,630
2005-06	16	195,159	12,197	24	8	108,258	13,532
2004-05^	19	191,678	10,088	43	8	105,357	13,170
2003-04	17	192,301	11,312	33	8	106,990	13,374
2002-03	16	153,123	9,570	46	8	96,906	12,113
2001-02	17	150,325	8,843	50	8	93,873	11,734
2000-01	19	186,468	9,814	45	8	102,055	12,757
1999-00*	18	197,770	10,987	30	8	106,741	13,343
1998-99	16	192,538	12,034	26	8	106,128	13,266
1997-98	16	213,974	13,373	21	8	117,819	14,727
1996-97	16	207,771	12,986	25	8	120,214	15,027
1995-96	18	226,354	12,575	28	8	112,996	14,125
1994-95	13	183,042	14,080	17	8	118,932	14,867
1993-94	16	223,997	14,000	15	8	121,345	15,168
1992-93	14	212,156	15,154	11	8	122,536	15,317
1991-92	17	210,585	12,387	29	8	115,104	14,388
1990-91	16	214,638	13,415	19	9	133,482	14,831
1989-90	19	259,992	13,684	18	9	136,136	15,126
1988-89	15	224,657	14,977	13	9	137,212	15,246
1987-88	16	224,037 223,747	13,984	13	9	137,212	15,240
1986-87	10	226,343	13,304	14	9	130,854	14,539
1985-86	17	220,343	13,314	14	9	128,059	14,559
	15			14	9		
1984-85		194,390	12,149			122,514	13,613
1983-84	18	249,292	13,850	10	9	135,546	15,050
1982-83	17	237,584	13,976	9	9	135,418	15,046
1981-82	14	202,225	14,445	9	9	131,699	14,633
1980-81	15	227,478	15,165	9	9	136,436	15,160
1979-80	15	228,029	15,202	5	9	138,754	15,417
1978-79	14	215,330	15,380	5	9	139,930	15,547
1977-78	14	207,375	14,813	5	9	134,232	14,915
1976-77	15	211,966	14,131	4	9	149,108	16,568
1975-76	13	180,901	13,915	-	9	135,375	15,042
1974-75	12	178,527	14,877	-	9	134,304	14,923
1973-74	12	182,728	15,227	-	9	140,252	15,584
1972-73	12	173,567	14,464	-	9	131,193	14,577
1971-72	12	156,778	13,065	-	9	120,172	13,352
1970-71	12	170,634	14,220	•	9	130,260	14,473
1969-70	12	176,763	14,730	-	9	135,745	14,861
1968-69	12	126,896	10,575	-	9	95,300	10,589
1967-68	12	129,722	10,810	-	9	96,274	10,697
1966-67	12	105,492	8,791		9	79,173	8,797
1965-66	12	106,022	8,835		9	62,368	8,910
1964-65	12	98,821	8,235	-	9	65,712	8,214
1963-64	12	84,827	7,069	-	6	35,684	5,947
1962-63	12	75,261	6,272	-	6	46,183	6,598
1961-62	13	73,640	5,665		8	47,357	5,920
1960-61	13	74,187	5,707		7	45,549	6,507
1959-60	14	76,199	5,443	-	8	46,064	5,758
A Eirot vo			m 1/ 169 t	o 1/1 216· * Eiro			5 211 to 1/ 1

ANNUAL ATTENDANCE FIGURES





THE SEC

2010-1 1	I SEC	STAN	DINGS	(11/15)	
	EAST	ERN D	IVISION		
	SEC	Pct.	All	Pct.	
Vanderbilt	0-0	.000	1-0	1.000	
Florida	0-0	.000	1-0	1.000	
Georgia	0-0	.000	1-0	1.000	
Kentucky	0-0	.000	1-0	1.000	
South Carolina	0-0	.000	1-0	1.000	
Tennessee	0-0	.000	1-0	1.000	
WESTERN DIVISION					
	SEC	Pct.	All	Pct.	

SEL	PCI.	All	PCL
0-0	.000	1-0	1.000
0-0	.000	1-0	1.000
0-0	.000	1-0	1.000
0-0	.000	1-0	1.000
0-0	.000	1-0	1.000
0-0	.000	1-0	1.000
	0-0 0-0 0-0 0-0 0-0 0-0	0-0 .000 0-0 .000 0-0 .000 0-0 .000 0-0 .000 0-0 .000	0-0 .000 1-0 0-0 .000 1-0 0-0 .000 1-0 0-0 .000 1-0 0-0 .000 1-0 0-0 .000 1-0 0-0 .000 1-0

VU TEAM SEC RANKINGS (11/15)

Category	SEC	All
Scoring	NA	T-2nd (88.0)
Scoring Defense		
Scoring Margin	NA	1st (+41.0)
FT%	NA	1st (.833)
FG%	NA	1st (.607)
FG% Defense	NA	T-2nd (327)
3FG%	NA	5th (.409)
3FG% Defense	NA	5th (.286)
3FG Made	NA	T-3rd (9.0)
Rebound Margin		
Blocks	NA	T-3rd (5.2)
Assists	NA	2nd (22.0)
Steals		
Turnover Margin	NA	T-4th (+2.0)
Assist/TO Ratio	NA	1st (2.2)

VU INDIVIDUAL SEC RANKINGS (11/15)

VU INDIVIDUAL		
Joe Duffy	SEC	Total
FG %	NA	T-1st (1.00)
Festus Ezeli	SEC	Total
Scoring		
FG %		
Blocks		
Kyle Fuller		
Blocks		
Lance Goulbourne	SEC	Total
Rebounding	NA	T-16th (7.0)
John Jenkins	SEC	Total
FT %		
Jordan Smart		
A/TO Ratio		
Jeffery Taylor		
Scoring		
FG %		
FT %		
3FG %		
3FG Made		
Steve Tchiengang		
Blocks		
Brad Tinsley		
Rebounding	NA	T-6th (10.0)
FG%	NA	T-12th (.667)
Assists	NA	1st (10.0)
Steals	NA	T-5th (3.0)
3FG %	NA	13th (.667)
3FG Made	NA	T-11th (2.0)
Blocks	NA	T-15th (1.0)
A/TO Ratio	NA	T-6th (5.0)
Andre Walker	SEC	Total
Rebounding		
Assists	NA	T-10th (4.0)
Blocks	NA	T-15th (1.0)
A/TO Ratio	NA	T-8th (4.0)

2010-11 TRENDS

Winning Opening Tip	1-0
Losing Opening Tip	0-0
VU Scores First	
Opponent Scores First	
Leading at Halftime	
Trailing at Halftime	1-0
	0-0
Tied at Halftime	0-0
Leading with Five Minutes Remaining	
Trailing with Five Minutes Remaining	
Tied with Five Minutes Remaining	
Leading with Two Minutes Remaining	1-0
Trailing with Two Minutes Remaining	0-0
Tied with Two Minutes Remaining	
Overtime	
Games Decided by Three Points or Less	0-0
Cames Decided by 11100 Fulls of Less	0-0
Games Decided by 4-10 Points	0-0
Games Decided by 11-20 Points	0-0
Games Decided by 21-plus Points	1-0
VU Shoots 50% or Better	1-0
VU Shoots 40% or Better	
VU Shoots Lower Than 40%	0-0
Opponent Shoots 50% or Better	0-0
Opponent Shoots 40% or Better	0_0
Opponent Shoots Lower Than 40%	1 0
	1-0
VU Scores 70 Points or More	
VU Scores Less Than 70 Points	
VU Scores 80 Points or More	
VU Scores 90 Points or More	
Opponent Scores 70 Points or More	0-0
Opponent Scores Less Than 70 Points	1-0
Opponent Scores 80 Points or More	0-0
Opponent Scores 90 Points or More	0-0
Makes More 3-Pointers Than Opponent	1 0
Makes Fewer 3-Pointers Than Opponent	1-0
3-Pointers are Equal	0-0
Outrebounds Opponent	1-0
Outrebounded by Opponent	0-0
Rebounds are Equal	0-0
Playing on National TV	0-0
Playing on Regional TV	0-0
Playing on Weekday	1-0
Playing on Weekend	
Game Tips Before 6 p.m. CT (afternoons)	0_0
Game Tips After 6 p.m. CT (evenings)	1 0
In November	1-0
In December	
In January	
In February	
In March	0-0
Home	1-0
Neutral	0-0
Away	
Conferences	
vs. Non-Conference	1 0
VS. IVUII-GUIIIEIEIICE	1-0
Big South	1-0
Southeastern — Eastern Division Southeastern — Western Division	0-0
Southeastern — Western Division	0-0

Lineups

Tinsley, Jenkins, Taylor, Walker, Ezeli.....1-0

		OLLS	
AP	Top 25 - November 1	5, 2010	
1	Duke (58)	1-0	1,617
2	Michigan State (7)	1-0	1,558
3	Kansas State	1-0	1,422
4	Ohio State	1-0	1,379
5	Pittsburgh	3-0	1,325
6	Villanova	1-0	1,197
7	Kansas	1-0	1,178
8	North Carolina	1-0	1,021
9	Florida	1-0	1,017
10	Syracuse	2-0	967
11	Gonzaga	2-0	911
12	Kentucky	1-0	887
13	Illinois	3-0	834
14	Purdue	1-0	772
15	Missouri	0-0	685
16	Butler	1-0	626
17	Baylor	1-0	587
17	Washington	1-0	587
19	Memphis	1-0	540
20	Georgetown	1-0	333
21	Temple	2-0	289
22	Virginia Tech	1-0	271

23Brigham Young1-024Tennessee1-025San Diego State1-0

Others Receiving Votes

Texas 130, Wisconsin 113, West Virginia 43, Georgia 42, Minnesota 41, Florida State 37, UNLV 21, Wichita State 20, Richmond 18, **Vanderbilt 16**, North Carolina State 9, Connecticut 8, Colorado 7, Arizona 6, Mississippi State 6, Murray State 6, UCLA 4, Xavier 4, Utah State 3, Ohio 3, Maryland 3, Portland 1, New Mexico 1, Appalachian State 1

228

194

162

ESPN/USA Today Poll - November 15, 2010

EOL	'N/USA TUUAY FUIT-T	NOVEIIIDEL 13, ZULU	
1	Duke (29)	1-0	773
2	Michigan State (2)	1-0	743
3	Kansas State	1-0	676
4	Pittsburgh	3-0	656
5	Ohio State	1-0	648
6	Kansas	1-0	568
7	Villanova	1-0	557
8	North Carolina	1-0	476
9	Purdue	1-0	475
10	Florida	1-0	456
11	Syracuse	2-0	441
12	Gonzaga	2-0	434
13	Kentucky	1-0	433
14	Missouri	0-0	362
15	Washington	1-0	348
16	Illinois	3-0	335
17	Baylor	1-0	308
18	Butler	1-0	267
19	Memphis	1-0	209
20	Temple	2-0	136
21	Georgetown	1-0	128
22	Texas	2-0	110
23	Tennessee	1-0	92
24	Virginia Tech	1-0	82
25	Wisconsin	1-0	78
Oth	ers Receiving Votes		

Others Receiving Votes

San Diego State 72, Brigham Young 62, Minnesota 30, Florida State 17, UCLA 15, UNLV 14, West Virginia 14, Wichita State 9, Xavier 8, **Vanderbilt** 8, Mississippi State 8, Texas A&M 7, Richmond 6, New Mexico 4, Utah State 4, Georgia 4, Marquette 2, Saint Mary's 2, North Carolina State 1, Northwestern 1, Maryland 1, Murray State 1, Dayton 1, Arizona 1

COMMODORE SUPERLATIVES AND STARTING LINEUPS

Top 20)10-1	1 PERFORMANCES
Points	16	TAYLOR, Jeffery vs Presbyterian (11/12/10)
	11	TINSLEY, Brad vs Presbyterian (11/12/10)
	8	EZELI, Festus vs Presbyterian (11/12/10)
	4	JENKINS, John vs Presbyterian (11/12/10)
		JLBOURNE, Lance vs Presbyterian (11/12/10)
FG Made	7	TAYLOR, Jeffery vs Presbyterian (11/12/10)
	4	TINSLEY, Brad vs Presbyterian (11/12/10)
	4	EZELI, Festus vs Presbyterian (11/12/10)
Field Goal Att.	8	TAYLOR, Jeffery vs Presbyterian (11/12/10)
	6	JENKINS, John vs Presbyterian (11/12/10)
FG Pct (min 5)	.875 (7-8)	TAYLOR, Jeffery vs Presbyterian (11/12/10)
3-Point FG	2	TAYLOR, Jeffery vs Presbyterian (11/12/10)
	2	TINSLEY, Brad vs Presbyterian (11/12/10)
3-Point FG Att.	3	TAYLOR, Jeffery vs Presbyterian (11/12/10)
	3	JENKINS, John vs Presbyterian (11/12/10)
3-Pt Pct (min 2)	1.000 (2-2)	TINSLEY, Brad vs Presbyterian (11/12/10)
	.667 (2-3)	TAYLOR, Jeffery vs Presbyterian (11/12/10)
FT Made	1	TINSLEY, Brad vs Presbyterian (11/12/10)
Free Throw Att.	2	TINSLEY, Brad vs Presbyterian (11/12/10)
Rebounds	7	TINSLEY, Brad vs Presbyterian (11/12/10)
	3 GOI	JLBOURNE, Lance vs Presbyterian (11/12/10)
	3	WALKER, Andre vs Presbyterian (11/12/10)
Assists	5	TINSLEY, Brad vs Presbyterian (11/12/10)
	3	WALKER, Andre vs Presbyterian (11/12/10)
Steals	2	TINSLEY, Brad vs Presbyterian (11/12/10)
Blocked Shots	1	EZELI, Festus vs Presbyterian (11/12/10)
	1	WALKER, Andre vs Presbyterian (11/12/10)
	1	TINSLEY, Brad vs Presbyterian (11/12/10)
Turnovers	3	TAYLOR, Jeffery vs Presbyterian (11/12/10)
	1	WALKER, Andre vs Presbyterian (11/12/10)
	1	TINSLEY, Brad vs Presbyterian (11/12/10)
	1	EZELI, Festus vs Presbyterian (11/12/10)
Fouls	2	WALKER, Andre vs Presbyterian (11/12/10)
	1	EZELI, Festus vs Presbyterian (11/12/10)
	1 TC	HIENGANG, Steve vs Presbyterian (11/12/10)

Double Digit Scoring Games			5 + Assist Games		
	2010-11	Career		2010-11	Career
Jeffery Taylor	1	47	Brad Tinsley	1	11
Brad Tinsley	1	28	Andre Walker	1	8
John Jenkins	1	20			
Lance Goulbourne	0	6	3+ 3-Point Gield Goals		
Andre Walker	0	5		2010-11	Career
Festus Ezeli	1	4	John Jenkins	0	13
			Brad Tinsley	0	12
20-Point Scoring Games			Lance Goulbourne	0	2
	2010-11	Career	Jeffery Taylor	1	1
Jeffery Taylor	1	5			
John Jenkins	0	2	Career Starts		
				2010-11	Career
Double Digit Rebounding Gan	nes		Jeffery Taylor	1	64
	2010-11	Career	Brad Tinsley	1	56
Jeffery Taylor	0	5	Andre Walker	1	32
Andre Walker	0	4	Steve Tchiengang	0	16
Brad Tinsley	1	1	Festus Ezeli	1	12
			John Jenkins	1	7
Double-Doubles					
	2010-11	Career			
Jeffery Taylor	0	5			
Brad Tinsley	1	1			
Triple-Doubles					
•	2010-11	Career			
Brad Tinsley	1	1			
,					
Starting Lineups					

Jenkins

Starting Lineups N12 Presbyterian

ian Tinsley

Walker

Taylor

Ezeli

The Last Time...

Scoring:

Scored 25 points – Jeffery Taylor (27), vs. Presbyterian, 11/12/2010 Scored 30 points – A.J. Ogilvy (33), at LSU, 3/4/2009 Scored 35 points – Billy McCaffrey (35), vs. Georgia, 2/24/1993 Scored 40 points – Shan Foster (42) vs. Mississippi State, 3/5/2008

Two Players Had 20 Points -

Jeffery Taylor (26) and Jermaine Beal (20) vs. Tennessee, 2/9/2010 **Three Players Had 20 Points** – Derrick Byars (28), Shan Foster (21) and Ross Neltner (20) vs. Toledo, 12/2/2006

Scored 20 Points in Two Straight Games –

Jermaine Beal at Georgia (21), 2/6/2010; vs. Tennessee (20), 2/9/2010

Scored 20 Points in Three Straight Games – A.J. Ogilvy vs. South Florida (20), 12/16/2008; vs. Tennessee Tech (20), 12/20/2008; vs. Furman (22), 12/22/2008

Scored 20 Points in Four Straight Games – Shan Foster vs. Georgia (29), 2/23/2008; vs. Tennessee (32), 2/26/2008; at Arkansas (22), 3/1/2008; vs. Mississippi State (42), 3/5/2008

Scored 20 Points in Five Straight Games -

Shan Foster vs. Georgia (29), 2/23/2008; vs. Tennessee (32), 2/26/2008; at Arkansas (22), 3/1/2008; vs. Mississippi State (42), 3/5/2008; at Alabama (21), 3/8/2008

Scored 20 Points in Six Straight Games – Shan Foster vs. Georgia (29), 2/23/2008; vs. Tennessee (32), 2/26/2008; at Arkansas (22), 3/1/2008; vs. Mississippi State (42), 3/5/2008; at Alabama (21), 3/8/2008; vs. Auburn (26),

Five Players Scored in Double Figures – Jeffery Taylor (18), A.J. Ogilvy (14), John Jenkins (13), Brad Tinsley (13), Darshawn

McClellan (11), at. Arkansas, 2/27/2010 Six Players Scored in Double Figures –

Jeffery Taylor (16), George Drake (14), Jermaine Beal (12), Festus Ezeli (11), Brad Tinsley (11), and A.J. Ogilvy (10) vs. Central Arkansas, 11/26/2008

Four Players with 15 or more points –

Julian Terrell (17), Shan Foster (16), Derrick Byars (15) and DeMarre Carroll (15) vs. UNC Greensboro, 11/22/2005

Double-Doubles:

3/13/2008

Double-Double – Brad Tinsley (11 points, 10 rebounds) vs.Presbyterian, 11/12/2010 20-10 game – A.J. Ogilvy (20 points, 12 rebounds) vs. Alabama, 2/5/2009 30-10 game – A.J. Ogilvy (33 points, 10 rebounds) at LSU, 3/4/2009 Back-to-back 20-10 games – Matt Freije vs. South Carolina (26 points, 11 rebounds) 1/28/04; vs. Kentucky (20 points, 11 rebounds) 1/31/04

Double-Double in Points and Rebounds

Brad Tinsley (11 points, 10 rebounds) vs.
 Presbyterian, 11/12/2010
 Double-Double in Points and Assists
 Brad Tinsley (11 points, 10 assits) vs.

Presbyterian, 11/12/2010 Double-Double in Points and Blocks – Never

Double-Double in Points and Steals – Never

Double-Double in Two Consecutive games

Jeffery Taylor vs. Arizona (13 points, 10 rebounds) 11/25/2009, vs. Missouri (18 points, 11 rebounds) 12/2/2009 **Double-Double in three consecutive games**Dan Langhi vs. Notre Dame (33 points, 10 rebounds) 11/21/1998; vs. Morehead State (18 points, 10 rebounds) 11/24/1998; vs. Ohio State (14 points, 17 rebounds) 11/28/1998

${\bf Two\ players\ record\ double-double-}$

A.J. Ògilvy (12 points, 10 rebounds), Jeffrey Taylor (16 points, 10 rebounds) vs. Arknsas, 3/8/2009

Triple-Doubles:

Triple-Double – Brad Tinsley (11 points, 10 rebounds, 10 assists) vs. Presbyterian, 11/12/2010

Field Goals:

Made 10 FG in a game – Jeffery Taylor (11) vs. Presbyterian, 11/12/2010 Made 11 FG in a game – Jeffery Taylor (11) vs. Presbyterian, 11/12/2010 Made 12 FG in a game – A.J. Ogilvy (12) at LSU, 3/4/2009 Made 16 FG in a game - Shan Foster (16) vs. Mississippi State, 3/5/2008

Attempted 15 FG in a game -

A.J. Ogilvy (15) vs. Arizona, 11/25/2009 Attempted 16 FG in a game – Jermaine Beal (16) at Georgia, 2/6/2010 Attempted 17 FG in a game – A.J. Ogilvy (17) at LSU, 3/4/2009 Attempted 18 FG in a game – Shan Foster (18) vs. Georgia, 2/23/2008 Attempted 19 FG in a game – Jermaine Beal (19) vs. Georgia, 2/25/2010 Attempted 20 FG in a game – Shan Foster (25) vs. Mississippi State, 3/5/2008

Three-Pointers:

Made 5 3-pointers in a game – John Jenkins (5) vs. Georgia, 3/12/2010 Made 6 3-pointers in a game – John Jenkins (6) at Florida, 3/2/2010 Made 7 3-pointers in a game – Jermaine Beal (7) at Auburn, 1/31/2009 Made 8 3-pointers in a game – Shan Foster (8) vs. UMass, 1/5/2008 Made 9 3-pointers in a game – Shan Foster (9) vs. Mississippi State, 3/5/2008 Attempted 10 3-pointers in a game – Jermaine Beal (10) at Illinois, 12/8/2009 Attempted 15 3-pointers in a game – Shan Foster (15) vs. Mississippi State, 3/5/2008

Free Throws:

Made 8 FT in a game – Jermaine Beal (8) vs. South Carolina, 3/6/2010 Made 9 FT in a game – Jeffery Taylor (9) vs. Kentucky, 2/20/2010 Made 10 FT in a game – A.J. Ogilvy (11) vs. Georgia, 2/25/2010 Made 12 FT in a game – Jeffery Taylor (12) vs. Tennessee, 2/9/2010 Made 13 FT in a game – A.J. Ogilvy (13) vs. DePaul, 12/5/2009 Made 18 FT in a game – Matt Freije (18) vs. Indiana, 11/24/2003

Attempted 12 FT in a game – Jeffery Taylor (12) vs. Kentucky, 2/20/2010 Attempted 14 FT in a game – A.J. Ogilvy (14) vs. Georgia, 2/25/2010 Attempted 15 FT in a game – A.J. Ogilvy (15) vs. DePaul, 12/5/09

Rebounds:

10 Rebounds in a game – Brad Tinsley (10), vs. Presbyterian, 11/12/2010 15 Rebounds in a game – Dawid Przybyszewski (16) vs. Toledo, 11/19/2004 10+ Rebounds in Three Consecutive Games – Dan Langhi (10) vs. Notre Dame, 11/21/1998; (10) vs. Morehead State, 11/24/1998; (17) vs. Ohio State, 11/28/1998

Assists:

8 Assists - Brad Tinsley (10) vs. Presbyterian, 11/12/2010 9 Assists - Brad Tinsley (10) vs. Presbyterian, 11/12/2010 10 Assists - Brad Tinsley (10), vs. Presbyterian, 11/12/2010 11 Assists - Mario Moore (13) vs. Arkansas, 2/19/2005 12 Assists - Mario Moore (13) vs. Arkansas, 2/19/2005 13 Assists - Mario Moore (13) vs. Arkansas, 2/19/2005 14 Assists - Billy McCaffrey (14) vs. Kentucky, 1/13/1993 5+ Assists in Four Consecutive Games - Jermaine Beal (6) vs. South Carolina. 1/9/2008; at Kentucky (5), 1/12/2008; at Tennessee (5), 1/17/2008; vs. LSU (9), 1/19/2008 8+ Assists in Two Consecutive Games-Atiba Prater (9) at Georgia, 2/2/2000; (9) vs. Boston College, 2/6/2000

Blocks:

4 Blocked Shots – Andre Walker (4), vs. Southern Miss, 1/2/2010 5 Blocked Shots – A.J. Ogilvy (5) vs. Auburn, 1/23/2010 6 Blocked Shots – Julian Terrell (6) vs. Appalachian State, 12/22/2003 7 Blocked Shots – Will Perdue (7) vs. East Carolina, 12/28/1987

Steals:

4 Steals – A.J. Ogilvy (4) at Florida, 3/2/2010 5 Steals – Derrick Byars (5) vs. Florida, 2/17/2007 6 Steals – Dan Cage (6) vs. Furman, 11/28/2006 7 Steals - James Strong (8) vs. Morehead State, 11/24/1998 8 Steals – James Strong (8) vs. Morehead State, 11/24/1998

Minutes:

Played every minute – Jermaine Beal (40), vs. Alabama (2/5/2009)

Played over 40 minutes – Shan Foster (43) and Alex Gordon (43) vs. Mississippi State, 3/5/2008

Fouls:

Technical Foul – Vanderbilt bench, vs. Georgia, 3/12/2010 Fouled Out – Andre Walker vs. Mississippi State, 3/13/2010 Two Players Fouled Out – Steve Tchiengang and Festus Ezeli vs. Kentucky, 2/20/2010 Three Players Fouled Out – Jeffery Taylor,

Festus Ezeli, A.J. Ogilvy, at South Carolina, 1/28/2009

Теам

Started the game with Opponent Technical Foul - Furman bench, 12/22/2008 Scored 95 or more points - 96 vs. Georgia, 2/25/2010 Scored 100 or more points - 102 vs. UPR-Mayaguez 12/19/2006 (W, 102-59) Scored 100 or more points (SEC game) -101 vs. Georgia 3/1/2000 (W, 101-89) Scored 110 or more points - 113 vs. Alabama A&M 12/30/1998 (W, 113-71) Scored 110 or more points (SEC game) -111 vs. Alabama 2/21/1972 (W, 111-91) Scored 120 or more points - 130 vs. Ole Miss 12/22/1970 (W, 130-112) Scored 120 or more points (SEC game) -130 vs. Ole Miss 12/22/1970 (W, 130-112) Scored 130 or more points - 130 vs. Ole Miss 12/22/1970 (W, 130-112) Scored Less than 50 points - 44 vs. Kentucky, 3/5/2003 (L, 44-106) Scored 20 or less points in half - 18 at Tennessee, 2/14/2009 Scored 90+ points in three consecutive games - 95 vs. Bradley, 11/24/2007 (W, 95-86); 91 vs. South Alabama, 11/29/2007 (W, 91-88); vs. Georgia Tech, 12/1/2007 (W, 92-79) Allowed 90 or more points - 94, Florida, 1/25/2009 (L, 69-94) Allowed 100 or more points - 106, Kentucky, 3/5/2003 (L, 44-106) Allowed Less than 50 points - 47, Presbyterian, 11/12/2010 (W, 88-47) Allowed 40 or Less points - 40, Georgia, 1/14/2009 (W, 50-40) Shot 60% or better - .611 at South Carolina, 1/16/2010 (W, 89-79) Shot over 67% FG - .679 vs. TSU, 12/19/2009 (W, 84-71) Shot 50% or better - .533 at Arkansas, 2/27/2010 (W. 89-72) Shot lower than 30% - .275 vs. Cincinnati 11/23/2009 (L. 67-58) Allowed 60% shooting - .612 at Florida,

THE LAST TIME...

2/21/2009 (L, 68-82)

Scored 100 points in two

consecutive games - 111 vs. North Alabama 12/20/1980 (W, 111-79) and 111 vs. Memphis 12/23/1980 (W, 111-96) Scored 100 points in three consecutive games - Never Scored 100 points in Consecutive SEC games - 104 vs. LSU 2/19/1972 (W, 104-83) and 111 vs. Alabama 2/21/1972 (W. 111-91) Won game by 70 points or more - 71 vs. Union (Tenn.) (W, 95-24), 1911-12 Won game by 60 points or more - 71 vs. Union (Tenn.) (W, 95-24), 1911-12 Won game by 50 points or more - 51 vs. Army (W, 92-41) 11/14/1998 Game decided by one point - vs. Mississippi State, 3/5/2008 (W, 86-85) Two consecutive games decided by one point - at South Carolina (L, 70-71) 1/7/1998 and Tennessee (W, 80-79) 1/10/1998 Three consecutive games decided by one point - Never Shot 90% or Better from Free Throw Line -1.000 vs. Mississippi State (11-11) 3/5/2008 Shot less than 50% from Free Throw Line -.333 vs. Chaminade (1-of-3) 11/24/2009 Shot less than 20% from 3PT - .100 (2-of-20) vs. Kentucky, 2/20/2010 Attempted 30 FT - 30 (25-of-30) vs. South Carolina, 3/6/2010 Attempted 40 FT - 43 vs. LSU, 2/13/2010 Attempted five or less FT - 3 vs. Chaminade, 11/24/2009 Made 20 FT - 20 at Arkansas, 2/27/2010 Made 30 FT - 35 vs. Georgia, 2/25/2010 Won an Overtime Game - vs. Georgia, 2/25/2010 (W, 96-94) Lost by 25 or More Points - vs. Florida, 1/25/2009 (L, 69-94) Lost an Overtime Game - at Alabama, 3/8/2008 (L, 78-73) Played Two Overtimes - at Kentucky, 1/12/2008 (L, 79-73) Played Three Overtimes - at Ole Miss 2/17/1982 (L, 51-48) Played Four Overtimes - at Ole Miss 2/17/1982 (L. 51-48) Played consecutive games that went to overtime - vs. Mississippi State 3/5/2008 (W, 86-85) and at Alabama, 3/8/2008 (L, 78-73) Had 20 Turnovers - 20 at South Carolina, 1/16/2010 Had fewer than 10 Turnovers in two straight games - vs. Florida (7) 1/9/2010, at Alabama (8) 1/13/2010 **Opponent - Individuals**

Scoring:

Scored 25 points – Devan Downey (26) vs. South Carolina, 3/6/2010 Scored 30 points – Travis Leslie (34) vs. Georgia, 3/12/2010 Scored 35 points – Devan Downey, (35) 1/16/2010 Scored 40 points – Morris Almond (44), Rice, 1/3/2007 Two Players Had 20 Points – Devan

Downey (26) and Sam Muldrow (20) vs. South Carolina, 3/6/2010

Five Players Scored in Double Figures Travis Leslie (22), Trey Thompins (21), Dustin Ware (16), Ricky McPhee (14), Jeremy Price (12) vs. Georgia, 2/25/2010

Six Players Scored in Double Figures – Bam Doyne (22), Dwayne Curtis (12), Todd Abernethy (11), Clarence Sanders (11), Polynice (10) and Williams (10), vs. Ole Miss, 1/27/2007 Four Players with 15 or more points – Erik

Daniels (20), Marquis Estill (17), Kelenna Azubuike (16) and Gerald Fitch (15) vs. Kentucky, 3/5/2003

Double-Doubles:

Double-Double – Mike Washington (11 points, 13 rebounds) 2/27/2010 Triple-Double – Jamont Gordon (15 points, 12 rebounds and 10 assists) vs. Mississippi State, 2/21/2007 20-10 game – Travis Leslie (22 points, 10 rebounds), vs. Georgia, 2/25/2010 30-10 game – Morris Almond (44 points, 12 rebounds) at Rice, 1/3/2007

Double-Double in Points and Rebounds

 Mike Washington (11 points, 13 rebounds) 2/27/2010

Double-Double in Points and Assists – Nick Calathes (15 points, 10 assists) at Florida, 1/27/2008 Two players record double-doubles –

Yancy Gates (16 points, 10 rebounds), Dion Dixon (12 points, 10 rebounds) vs. Cincinnati, 11/23/2009

Field Goals:

Made 10 FG in a game – Devan Downey (10) vs. South Carolina, 3/6/2010 Made 11 FG in a game – Omar Samhan (11) at St. Mary's, 11/20/2009 Made 12 FG in a game – Travis Leslie, (12) vs. Georgia, 3/12/2010 Made 13 FG in a game - Lester Hudson (13) vs. Tennessee-Martin, 12/29/2007

Attempted 15 FG in a game – Al'Lonzo Coleman (15) vs. Presbyterian, 11/12/2010 Attempted 16 FG in a game – Travis Leslie (16) vs. Georgia, 2/25/2010 Attempted 17 FG in a game – Vernon Walker (17) at Florida, 3/2/2010 Attempted 18 FG in a game – David Huertas (18) vs. Ole Miss, 2/7/2009 Attempted 19 FG in a game – Marcus Thornton (19) at LSU, 3/4/2009 Attempted 20 FG in a game – Travis Leslie (23) vs. Georgia, 3/12/2010 Attempted 25 FG in a game - Courtney Fortson (27) vs. Arkansas, 3/8/2009

Three-Pointers:

Made 5 3-pointers in a game – Chris Warren (5) at Ole Miss (2/18/2010) Made 6 3-pointers in a game – Kenny Boynton (6) vs. Florida, 1/9/2010 Made 7 3-pointers in a game – Chandler Parsons (7) vs. Florida, 1/25/2009 Made 8 3-pointers in a game– Josh Mayo (8) vs. Illinois-Chicago, 12/3/2008

Attempted 10 3-pointers in a game – Rotnei Clarke (12) at Arkansas, 2/27/2010

Free Throws:

Made 8 FT in a game – Lucas Hargrove (8) vs. Auburn, 1/23/2010 Made 9 FT in a game – Travis Leslie (9), vs. Georgia, 3/12/2010 Made 10 FT in a game – Tasmin Mitchell (10) at LSU, 3/4/2009 Made 11 FT in a game – Iman Shumpert (11) at Georgia Tech, 12/6/2008 Made 17 FT in a game – Morris Almond (17) at Rice, 1/3/2007

Attempted 10 FT in a game – Jarvis Varnado (10) vs. Mississippi St., 3/13/2010 Attempted 13 FT in a game - DeMarcus Cousins (13) at Kentucky, 1/30/2010 Attempted 14 FT in a game - Brandon Moore (14) vs. Mercer, 12/21/2009 Attempted 15 FT in a game – Morris Almond (19) at Rice, 1/3/2007

Rebounds:

10 Rebounds in a game – Mike Washington (13) at Arkansas, 2/27/2010 15 Rebounds in a game – Wayne Chism (16) at Tennessee, 1/27/2010 18 Rebounds in a game – Daniel Northern (18) vs. Tennessee Tech, 12/20/2008 19 Rebounds in a game – Omar Samhan (19) at St. Mary's, 11/20/2009 20 Rebounds in a game – Roy Rogers (20) at Alabama, 1/3/1996

Assists

8 Assists – Mike Washington (8) at Arkansas, 2/27/2010
9 Assists – John Wall (9) at Kentucky, 1/30/2010
10 Assists – Nick Calathes (10) at Florida, 1/27/2008
11 Assists – Taliek Brown (11) at Connecticut, 1/19/2001
12 Assists – G.G. Smith (12) vs. Georgia, 2/3/1999
Blocks:
4 Blocked Shots – Jeremy Evans (4), vs. Western Kentucky 12/11/2009
5 Blocked Shots – Wayne Chism (5) at Ten-

nessee, 1/27/2010 6 Blocked Shots – Jarvis Varnado (6) vs. Mississippi State, 3/13/2010 8 Blocked Shots – Jarvis Varnado (9) vs. Mississippi State, 2/3/2010

Steals:

4 Steals – Travis Leslie (4) vs.Georgia, 3/12/2010 5 Steals – Zaire Taylor (5) vs. Missouri, 12/2/2009 6 Steals – Devan Downey (6) at South Carolina, 1/16/2010 7 Steals – Aaron Lucas (7) at South Carolina, 1/19/2002

8 Steals – Steve Wojoechowski (8) at Duke, 11/22/1996

Two players with 3 steals – Devan Downey (6), Lakeem Jackson (4), at USC, 1/16/2010 Minutes:

Played every minute – Jodie Meeks (40) vs. Kentucky, 2/17/2009 Played over 40 minutes – Ricky McPhee

(41) vs. Georgia, 2/25/2010

Fouls:

Technical Foul – Lakeem Jackson vs. South Carolina, 3/6/2010 Fouled Out - Jeremy Price vs. Georgia 2/15/2010 Three Players Fouled Out – Garrett Green, Storm Warren, Dennis Harris vs. LSU, 2/13/2010

OPPONENT - **T**EAM

Scored 90 or more points at Memorial Gym - 94 vs. Georgia, 2/25/2010 (VU 96, UGA 94 (OT) Scored 100 or more points - 106 at Kentucky 3/5/2003 (L, 44-106) Scored 110 or more points - 120 vs. Kentucky 2/7/1996 (L, 81-120) Scored 120 or more points - 120 vs. Kentucky 2/7/1996 (L, 81-120) Scored 130 or more points - Never Scored Less than 50 points - 47 vs. Presbyterian, 11/12/2010 (W, 88-47) Scored Less than 40 points - 40 vs. Georgia 1/14/2009 (W, 50-40) Shot 50% or Better - .532 at Georgia. 2/6/2010, (VU 58, UGA 72) Shot 60% or Better - .612 at Florida (UF 82, VU 68), 2/21/2009 Shot 60% or Better from 3PT - .600 (15-25) vs. Florida, 1/25/2009 (L, 69-94) Shot less than 30% FG-.188 (3-of-16), vs. Kentucky, 2/20/2010 (L, 58-56) Shot less than 15% from 3PT-.154 (2-13), at Florida, 3/2/2010 (VU 64, UF 60) Held Opponent Without a 3-Pointer - vs. Tulane 12/7/2002 (W, 66-46) Shot 90% or Better from Free Throw Line -1.000 vs Presbyterian (7-7), 11/12/2010 Shot less than 50% from Free Throw Line -.450 at Arkansas, 2/27/2010 Attempted 30 FT - 30 vs. Kentucky, 2/20/2010 Attempted 40 FT - 42 at Mississippi State, 2/12/2007 Attempted 45 or More FT - 49 at South Carolina, 1/28/2009 Attempted five or less FT - 2 vs. Georgia, 1/14/2009 Made 20 FT – 25 at Kentucky, 1/30/2010 Made 30 FT - 32 at South Carolina, 1/28/2009 Made 0 FT - Georgia, 1/14/2009 Made 12 3PT - 12 at Kentucky, 1/30/2010 Made 15 3PT - 15 vs. Florida, 1/25/2009 Attempted 30 or more 3PT - 34 vs. Mississippi State, 2/3/2010 Had 20 Turnovers - 21 at Georgia, 2/6/2010

PLAYER INFORMATION



JOE DUFFY

Senior, Forward 6' 8" 225 lbs. Charlotte, N.C. Charlotte Catholic, Philips Exeter (N.H.)

GENERAL \star Joined the team at the start of the 2007-08 season as a walkon... Has been on scholarship for the last two seasons and is on scholarship this year...Made the 2009 and 2010 SEC Honor Roll for his work in the classroom.

2010-11 (SENIOR) *

HIGH SCHOOL ★ Attended the Exeter, N.H., school in 2006-07 and averaged 15 points and nine rebounds per game...Averaged 21 points and ten rebounds per game for Charlotte Catholic High School in 2006 and was named the 2006 Queen City Conference Player of the Year...Was also a first-team all-conference selection in 2005.

PERSONAL ★ Joseph Patrick Duffy...Born March 4, 1988...Son of Thomas and Anne Duffy...His father played basketball at the University of Dayton...His cousin Roger Duffy played center for the New York Jets and Pittsburgh Steelers...Majoring in Economics...Advice to youngsters: "Never throw away your dreams. If you work hard enough, you can achieve anything."

JOE DUFFY 2010-11 GBG

201	0-11 (Senior)								
Date	Opponent	М	FG-A	3P-A	FT-A	Reb	PF	Α	Т
N12	Presbyterian	2	1-1	1-1	0-0	1	0	0	0
N18	Nebraska								
N19	West Virginia/Davidson								
N21	TBA								
N24	Grambling State								
N27	Appalachian State								
D1	Western Kentucky								
D4	Belmont								
D8	Missouri								
D18	SE Louisiana								
D21	MTSU								
D29	Marquette								
J2	Davidson								
J8	South Carolina								
J12	Georgia								
J15	Tennessee								
J19	Ole Miss								
J22	Saint Mary's								
J27	Mississippi State								
J29	Arkansas								
F1	Florida								
F5	South Carolina								
F10	Alabama								
F12	Kentucky								
F16	Georgia								
F19	Auburn								
F22	Tennessee								
F26	LSU								
M1	Kentucky								
M5	Florida								

<u>S PTS</u>

Duffy's	Overa	all St	atisti	cs at	Van	derb	oilt																		
Year	GP	GS	Min	Avg	FG	FGA	Pct	FG	FGA	Pct	FT	FTA	Pct	Off	Def	Tot	Avg	PF	FO	Ast	TO	Blk	Stl	Pts	Avg
2007-08	11	0	19	1.7	4	6	.667	0	1	.000	2	2	1.000	1	1	2	0.2	2	0	0	0	0	1	10	0.9
2008-09	19	0	126	6.6	8	20	.400	0	0	.000	3	4	.750	8	14	22	1.2	18	0	7	8	1	1	19	1.0
2009-10	8	0	21	2.6	0	6	.000	0	1	.000	2	2	1.000	0	3	3	0.4	1	0	1	1	0	2	2	0.3
2010-11	1	0	2	2.0	1	1	1.000	1	1	1.000	0	0	.000	1	0	1	1.0	0	0	0	0	0	0	3	3.0
TOTAL	39	0	168	4.3	13	33	.394	1	3	.333	7	8	.875	10	18	28	0.7	21	0	8	9	1	4	34	0.9
Duffy's	SEC S	Stati	stics	at Va	ande	rbilt																			
Year	GP	GS	Min	Avg	FG	FGA	Pct.	3pt	3ptA	Pct	FT	FTA	Pct	Off	Def	Tot	Avg	PF	FO	Ast	TO	Blk	Stl	Pts	Avg
2007-08	3	0	3	1.0	1	2	.500	0	1	.000	0	0	.000	0	0	0	0.0	0	0	0	0	0	0	2	0.7
2008-09	6	0	18	3.0	1	3	.333	0	0	.000	0	0	.000	1	2	3	0.5	4	0	1	1	1	0	2	0.3
2009-10	2	0	2	1.0	0	1	.000	0	0	.000	0	0	.000	0	0	0	0.0	0	0	0	0	0	0	0	0.0
TOTAL	11	0	23	2.1	2	6	.333	0	1	.000	0	0	.000	1	2	3	0.3	4	0	1	1	1	0	4	0.4

YER INFORMAT Δ



FESTUS EZELI

RS-Junior, Center 6'11" 255 lbs. Benin City, Nigeria Igbinedion Educ. Center/ Jesuit HS (Calif.)

GENERAL ★ Nigeria native who was a late signee for Vanderbilt in the summer of 2007... Redshirted in 2007-08... Added bulk to his frame during his redshirt season and dramatically improved his feel for the game during practice... Named Most Improved Player by Vanderbilt players at the endof-the-year banquet in 2008... Changed his number from one to three for his redshirt freshman season...Expected to fill in for the departed A.J. Ogilvy in the starting role at center.

2010-11 (RS JUNIOR) * Scored 14 points on 7-for-8 shooting in the season opener against Presbyterian (11/12/10).

PERSONAL * Ifeanyi Festus Ezeli-Ndelue... Born October 21, 1989...Son of Festus, Sr., and Patricia... Has three brothers, Ik, Chucky, and Kenny, and one sister, Oby... Majoring in Biology... Graduated from Igbinedion Secondary School in Nigeria at the age of 14...Moved to the United States in 2004... Advice to youngsters: "Enjoy being young"... Chose Vanderbilt over Florida, Connecticut, West Virginia, Minnesota, Pacific, UC-Santa Barbara, Nevada, Reno, Creighton, South Florida, and UNLV.

FESTUS EZELI 2010-11 GBG

<u>M FG-A 3P-A FT-A Reb PF</u> 21 7-8 0-0 0-0 6 3

<u>S</u> PTS

2010-11 (Redshirt Junior)

- Date
 Opponent

 N12
 Presbyterian

 N18
 Nebraska

 N19
 West Virginia/Davidson

 N21
 TBA

 N24
 Campbilan Chate
- Grambling State Appalachian State Western Kentucky
- Belmont
- N21 N24 N27 D1 D4 D8 D18 D21 D29 Missouri SE Louisiana MTSU
- Marquette Davidson South Carolina
- Georgia
- Tennessee Ole Miss Saint Mary's Mississippi State
- Arkansas Florida South Carolina
- Alabama
- Kentucky Georgia
- J2 J8 J12 J15 J19 J22 J27 J29 F1 F5 F10 F12 F16 F19 F22 F26 M1 M5 Auburn
- Tennessee LSU Kentucky Florida

Ezeli's O	veral	l Sta	tistic	s at '	Vano	derbi	lt																		
Year	GP	GS	Min	Avg	FG	FGA	Pct	FG	FGA	Pct	FT	FTA	Pct	Off	Def	Tot	Avg	PF	FO	Ast	TO	Blk	Stl	Pts	Avg
2008-09	29	6	360	12.4	41	75	.547	0	0	.000	28	55	.509	28	46	74	2.6	58	1	1	43	22	4	110	3.8
2009-10	32	5	406	12.7	49	90	.544	0	0	.000	22	59	.373	30	72	102	3.2	70	3	3	34	43	6	120	3.8
2010-11	1	1	21	21.0	7	8	.875	0	0	.000	0	0	.000	2	4	6	6.0	3	0	0	1	3	0	14	14.0
TOTAL	62	12	787	12.7	97	173	.561	0	0	.000	50	114	.439	60	122	182	2.9	131	4	4	78	68	10	244	3.9
Ezeli's S	EC S	tatis	tics a	at Vai	nder	bilt																			
Year	GP	GS	Min	Avg	FG	FGA	Pct.	3pt	3ptA	Pct	FT	FTA	Pct	Off	Def	Tot	Avg	PF	FO	Ast	TO	Blk	Stl	Pts	Avg
2008-09	16	3	194	12.1	20	32	.625	0	0	.000	12	29	.414	15	23	38	2.4	31	1	0	22	7	3	52	3.3
2009-10	16	0	186	11.6	15	29	.517	0	0	.000	11	25	.440	13	32	45	2.8	38	2	1	11	16	4	41	2.6
TOTAL	32	3	380	11.9	35	61	.574	0	0	.000	23	54	.426	28	55	83	2.6	69	3	1	33	23	7	93	2.9

AYER INFORMAT



KYLE FULLER

Freshman, Guard 6'1" 220 lbs. Moreno Valley, Calif. Rancho Verde HS

GENERAL ★ Freshman point guard who will back up Brad Tinsley at the point quard position...Third player from California on Vanderbilt roster (Darshawn McClellan, Festus Ezeli).

2010-11 (FRESHMAN) ★ Scored six points in season opener against Presbyterian (11/12/10).

HIGH SCHOOL *Averaged 27.6 points, eight assists, six rebounds, and four steals per game as a point guard at Rancho Verde High School...Winningest player in Rancho Verde history, was a four-year captain, and a three-year starter...Third all-time leading scorer at Rancho Verde...Won Inland Valley Conference title four times...Named first team All-C.I.F. Division IAA selection and the MVP of the Inland Valley Conference in 2010...Posted a 3.4 GPA at Rancho Verde...Played alongside Michael Snaer, who plays basketball at Florida State.

PERSONAL * Kyle Alejandro Fuller, Jr.... Born Jan. 27, 1992... Son of Kyle Sr. and Olga Coronado Fuller... Has a brother, Khalil (14)... Plans to major in Psychology... Nickname is Boo-Bop... Chose the Commodores over UCLA, USC, Cal, and Marquette...Advice to youngsters: "It doesn't matter how high you're ranked if you practice every day and ball out."

KYLE FULLER 2010-11 GBG

2010-11 (Freshman)

 Date
 Opponent

 N12
 Presbyterian

 N18
 Nebraska

 N19
 West Virginia/Davidson
 FG-A 3P-A FT-A Reb PF 3-6 0-1 0-0 2 0 PTS <u>S</u>

TBA

Grambling State Appalachian State Western Kentucky

Belmont

N18 N19 N21 N24 N27 D1 D4 D8 D18 D21 D29 Missouri SE Louisiana MTSU

Marquette Davidson South Carolina

Georgia

J2 J8 J12 J15 J19 J22 J27 J29 F1 F5 F10 Tennessee Ole Miss Saint Mary's Mississippi State

Arkansas Florida South Carolina


Alabama

Kentucky Georgia Auburn

F12 F16 F19 F22 F26 M1 M5 Tennessee LSU Kentucky Florida

Fuller's	Overa	all St	atisti	cs at	: Var	nderb	ilt																		
Year	GP	GS	Min	Avg	FG	FGA	Pct	FG	FGA	Pct	FT	FTA	Pct	Off	Def	Tot	Avg	PF	FO	Ast	TO	Blk	Stl	Pts	Avg
2010-11	1	0	17	17.0	3	6	.500	0	1	.000	0	0	.000	0	2	2	2.0	0	0	2	2	1	1	6	6.0
TOTAL	1	0	17	17.0	3	6	.500	0	1	.000	0	0	.000	0	2	2	2.0	0	0	2	2	1	1	6	6.0
Fuller's	SEC S	Stati	stics	at Va	ande	rbilt																			
Year	GP	GS	Min	Avg	FG	FGA	Pct.	3pt	3ptA	Pct	FT	FTA	Pct	Off	Def	Tot	Avg	PF	FO	Ast	TO	Blk	Stl	Pts	Avg
2010-11																									
TOTAL																									

AYER INFORMAT P



LANCE GOULBOURNE

Junior, Forward 6' 8" 225 lbs. Brooklyn, N.Y. The Hun School (N.J)

 $\textbf{GENERAL} \bigstar \textbf{Very}$ skilled wing player with great athletic ability and explosiveness... Was a consensus Top 100 recruit in 2008... Also was a standout tennis player in high school, with a serve that topped out at 130 mph.

2010-11 (JUNIOR) *

....

PERSONAL * Lance Avery Goulbourne... Born April 6, 1989 in New York, N.Y. ... Son of Laverne and Mary Goulbourne... Has a brother, Laverne, Jr. (28)... Majoring in Human and Organizational Development... Brother played basketball at the University of Bridgeport... Nickname is LG... Chose Vanderbilt over Rutgers, Notre Dame, Marquette, and Virginia... Advice to youngsters: "Hard work beats talent when talent fails to work hard."

LANCE GOULBOURNE 2010-11 GBG

 M
 FG-A
 3P-A
 FT-A
 Reb
 PF

 18
 2-4
 1-2
 0-0
 7
 2

<u>A</u> T S PTS

2010-11 (Junior)
 Date
 Opponent

 N12
 Presbyterian

 N18
 Nebraska

 N19
 West Virginia
 West Virginia/Davidson TBA Grambling State N21 N24 Appalachian State Appalachian State Western Kentucky Belmont Missouri SE Louisiana MTSU Marquette Davidson N27 D1 D4 D8 D18 D21 D29 J2 J2 J2 J12 J15 J19

- Davidson
- South Carolina
- Georgia Tennessee Ole Miss
- Ule Miss Saint Mary's Mississippi State Arkansas Florida South Carolina Alabama Kentucky Caorria
- J22 J27 J29 F1

- F5 F10 F12 F16 F19 F22 F26 M1 M5 Georgia Auburn Tennessee LSU
- Kentucky Florida

Goulbou	rne's	Ove	erall S	Statis	tics	at Va	ander	bilt																	
Year	GP	GS	Min	Avg	FG	FGA	Pct	FG	FGA	Pct	FT	FTA	Pct	Off	Def	Tot	Avg	PF	FO	Ast	TO	Blk	Stl	Pts	Avg
2008-09	23	0	325	14.1	42	89	.472	11	31	.355	22	31	.710	21	54	75	3.3	25	0	7	25	12	10	117	5.1
2009-10	31	0	398	12.8	29	74	.392	10	36	.278	34	50	.680	17	47	64	2.1	46	0	16	29	17	5	102	3.3
2010-11	1	0	18	18.0	2	4	.500	1	2	.500	0	0	.000	2	5	7	7.0	2	0	0	0	0	0	5	5.0
TOTAL	55	0	741	13.5	73	167	.437	22	69	.319	56	81	.691	40	106	146	2.7	73	0	23	54	29	15	224	4.1
Goulbou	rne's	SEC	<u>.</u> Sta	tistic	s at '	Vand	lerhilt	ŀ																	
Year	GP	GS	Min	Avg		FGA	Pct.		3ptA	Pct	FT	FTA	Pct	Off	Def	Tot	Avg	PF	FO	Ast	то	Blk	Stl	Pts	Avq
2008-09	16	0	221	13.8	27	60	.450	8	23	.348	11	18	.611	13	27	40	2.5	23	0	6	17	8	6	73	4.6
2009-10	14	0	192	13.7	16	45	.356	6	24	.250	15	21	.714	10	16	26	1.9	23	0	4	9	8	2	53	3.8

. . /

.

AYER INFORMAT



JOSH HENDERSON

Freshman, Center 6'11" 220 lbs. Roanoke, Va. Cave Spring HS

GENERAL ★ Signed in the spring of 2010 with the Commodores...6'11 center chose Vanderbilt over Virginia, Wake Forest, Davidson, Cincinnati, Maryland, and Penn State.

2010-11 (FRESHMAN) 🖈

HIGH SCHOOL * Averaged 20 points, 11 rebounds, four blocks, and four steals per game in his senior season at Cave Spring...His Knights' team won two district titles, two region titles, and two state titles, and captured the Holiday Hoopla tournament in 2010...Named the team's MVP for three years, and was the district, region, and state player of the year for two consecutive years..Was the Timesland Player of the Year...Named All-Roanoke Metro in 2009, and was the 2010 Associated Press Player of the Year...Set school record in career rebounds and blocks, and is second all-time in scoring... Member of the A-B Honor Roll.

PERSONAL 🖈 Joshua Henderson... Jan. 28, 1992... Son of David and Carol Henderson... Has one brother, Matthew (24), and one sister, Rebecca (22)... Undecided on major... Advice to youngsters: "Find something you're good at and work your hardest to be the best you can, but have fun along the way."

JOSH HENDERSON 2010-11 GBG

2010-11 (Freshman)

M FG-A 3P-A FT-A Reb PF A Did not play B S PTS Т

- Date
 Opponent

 N12
 Presbyterian

 N18
 Nebraska

 N19
 West Virginia/Davidson
 N18 N19 N21 N27 D1 D4 D29 J2 J15 J19 J22 J27 J29 J22 J27 J29 F1 F5 F10 F12 F16 F19 F22 F26 M1 TBA Grambling State Appalachian State Western Kentucky Belmont Missouri SE Louisiana MTSU Marquette Davidson South Carolina Georgia Tennessee Ole Miss Saint Mary's Mississippi State Arkansas Florida South Carolina
 - Alabama
- Kentucky Georgia
- Auburn
- Tennessee LSU Kentucky Florida

Henderson's Overall Statistics at Vanderbilt GP GS Min Avg FG FGA Pct. 3pt 3ptA Pct FT FTA Pct Off Def Tot Avg PF FO Ast TO Blk Stl Pts Avg Year 2010-11 TOTAL Henderson's SEC Statistics at Vanderbilt GP GS Min Avg FG FGA Pct. 3pt 3ptA Pct FT FTA Pct Off Def Tot Avg PF FO Ast TO Blk Stl Pts Avg Year 2010-11 TOTAL

AYER INFORMAT ON



JOHN JENKINS

Sophomore, Guard 6'4" 215 lbs. Hendersonville, Tenn. Station Camp HS

GENERAL ★ Named to the SEC All-Freshman team and was named the Sixth Man of the Year by the league's coaches in 2009-10...Averaged 11.0 points per game, and shot 48.3% (72-149) from three in his freshman season...Expected to start at the two guard position in 2010-11.

2010-11 (SOPHOMORE) *

 $\textbf{PERSONAL} \star John Logan Jenkins III... Born March 6, 1991... Son of John$ Jenkins Jr. and Melodye Jenkins... Has a sister, Adrianne (13)... Undecided in major... Nickname is Johnny J... Advice to youngsters: "Stay humble, holy, and hungry."

JOHN JENKINS 2010-11 GBG

2010-11 (Sophomore)

- 2010-11 (Sophomet

 Date
 Opponent

 N12
 Presbyterian

 N18
 Nebraska

 N19
 West Virginia/Davidson

 N24
 Grambling State

 N24
 Grambling State

 N24
 Grambling State

 N24
 Grambling State

 N24
 Belmont

 D1
 Western Kentucky

 D4
 Belmont

 D8
 St Louisiana

 D29
 Marquette

 J2
 Davidson

 J8
 South Carolina

 J15
 Tennessee

 J19
 Ole Miss

 J22
 Saint Mary's

 J23
 Arkansas

 F1
 Florida

 F5
 South Carolina

 F10
 Alabama

 F11
 Alabama

 F12
 Kentucky

 F13
 Auburn

 F14
 Georgia

 F15
 South Carolina

 F14
 Kentucky


 F15
 Florida

 F14
 Florida

 F15
 Florida
 < M FG-A 3P-A FT-A Reb PF 25 4-14 0-6 2-2 0 0 PTS 10 <u>Α</u> <u>Τ</u> **B** 0 <u>S</u>

Jenkins'	Over	rall S	Statis	tics a	at Va	Inder	bilt																		
Year	GP	GS	Min	Avg	FG	FGA	Pct	FG	FGA	Pct	FT	FTA	Pct	Off	Def	Tot	Avg	PF	FO	Ast	TO	Blk	Stl	Pts	Avg
2009-10	31	7	716	23.1	110	234	.470	72	149	.483	48	60	.800	8	61	69	2.2	36	0	30	23	5	14	340	11.0
2010-11	1	1	25	25.0	4	14	.286	0	6	.000	2	2	1.000	0	0	0	0.0	0	0	0	0	0	1	10	10.0
TOTAL	32	8	741	23.2	114	248	.460	72	155	.465	50	62	.806	8	61	69	2.2	36	0	30	23	5	15	350	10.9
Jenkins'	SEC	Sta	tistic	s at \	Vand	lerbil [:]	t																		
Year	GP	GS	Min	Avg	FG	FGA	Pct.	3pt	3ptA	Pct	FT	FTA	Pct	Off	Def	Tot	Avg	PF	FO	Ast	TO	Blk	Stl	Pts	Avg
2009-10	14	3	332	23.7	47	103	.456	30	66	.455	19	25	.760	1	25	26	1.9	12	0	9	7	5	9	143	10.2
TOTAL	14	3	332	23.7	47	103	.456	30	66	.455	19	25	.760	1	25	26	1.9	12	0	9	7	5	9	143	10.2

ER INFORMATION AΥ



CHRIS MERIWETHER

Senior, Guard 6'0" 180 lbs. Nashville, Tenn. Father Ryan HS

GENERAL ★ Nashville native who made the team as a walk-on during tryouts in October of 2008. He graduated with an undergraduate degree in political science in May, but has one year of eligibility remaining...Currently enrolled in Vanderbilt's Owen School of Business.

2010-11 (SENIOR) *

PERSONAL * Christopher Julius Meriwether... Born Aug. 2, 1988... Son of Chuck and Curline Meriwether... Has a brother, Jeremy (22)... Earned a degree in political science in May of 2010... Nickname Bullet or Flash... Advice to youngsters: "With hard work and a positive attitude, anything is possible."

CHRIS MERIWETHER 2010-11 GBG

2010-11 (Senior)

. .

Date Opponent N12 Presbyterian FG-A 3P-A FT-A Reb 0-1 0-1 0-0 0 PTS



AARON NOLL

Junior, Forward 6'7" 220 lbs. Fort Mitchell, Ky.. **Covington Catholic HS**

GENERAL \star Made the team as a walk on during tryouts in October of 2008. 2010-11 (JUNIOR) *

PERSONAL 🖈 Aaron Robert Noll... Born Oct. 30, 1989... Son of Bob and Rhonda Noll... Has two brothers, Andrew (22) and Danny (20), and one sister, Krista (17)... Majoring in biology (Pre-Med)... Advice to youngsters: "Never let anyone tell you that you can't do something if you put your mind to it."

AARON NOLL 2010-11 GBG




<u>3P-A FT-A Reb PF</u> <u>B S PTS</u> <u>T</u>

Meriweth	ner's	Ove	erall S	statist	tics a	at Va	ander	bilt																	
Year	GP	GS	Min	Avg	FG	FGA	Pct	FG	FGA	Pct	FT	FTA	Pct	Off	Def	Tot	Avg	PF	FO	Ast	TO	Blk	Stl	Pts	Avg
2008-09	5	0	9	1.8	1	1	1.000	0	0	.000	0	0	.000	0	0	0	0.0	2	0	0	1	0	0	2	0.4
2009-10	8	0	20	2.5	1	5	.200	0	4	.000	0	0	.000	0	2	2	0.3	0	0	2	2	0	0	2	0.3
2010-11	1	0	2	2.0	0	1	.000	0	1	.000	0	0	.000	0	0	0	0.0	0	0	1	0	0	0	0	0.0
TOTAL	14	0	31	2.2	2	7	.286	0	5	.000	0	0	.000	0	2	2	0.1	2	0	3	3	0	0	4	0.3
Meriweth				-			_			_			_			_	_			_				_	
<u>Year</u>	GP	GS	Min	Avg	FG	FGA	Pct.	<u>3pt</u>	<u>3ptA</u>	Pct	<u> </u>	FTA	Pct	Off	Def	Tot	Avg	PF	<u>F0</u>	Ast	<u>T0</u>	Blk	Stl	Pts	Avg
2008-09	1	0	1	1.0	0	0	.000	0	0	.000	0	0	.000	0	0	0	0.0	0	0	0	0	0	0	0	0.0
2009-10	2	0	2	1.0	0	1	.000	0	1	.000	0	0	.000	0	0	0	0.0	0	0	0	0	0	0	0	0.0
TOTAL	3	0	3	1.0	0	1	.000	0	1	.000	0	0	.000	0	0	0	0.0	0	0	0	0	0	0	0	0.0
	oll's Overall Statistics at Vanderbilt																								

	vorun	olu	liouou	Juli	unu		-																		
Year	GP	GS	Min	Avg	FG	FGA	Pct	FG	FGA	Pct	FT	FTA	Pct	Off	Def	Tot	Avg	PF	FO	Ast	TO	Blk	Stl	Pts	Avg
2008-09	3	0	4	1.3	1	1	1.000	0	0	.000	0	1	.000	0	1	1	0.3	0	0	0	0	0	0	2	0.7
2009-10	8	0	12	1.5	0	0	.000	0	0	.000	4	4	1.000	2	3	5	0.6	2	0	0	0	0	0	4	0.5
2010-11	1	0	2	2.0	0	0	.000	0	0	.000	0	0	.000	0	0	0	0.0	0	0	0	0	0	0	0	0.0
TOTAL	12	0	18	1.5	1	1	1.000	0	0	.000	4	5	.800	2	4	6	0.5	2	0	0	0	0	0	6	0.5
Noll's SE	=C Sta	atist	ics a	t Van	dert	oilt																			
Year	GP	GS	Min	Avg	FG	FGA	Pct.	3pt	3ptA	Pct	FT	FTA	Pct	Off	Def	Tot	Avg	PF	FO	Ast	TO	Blk	Stl	Pts	Avg
2009-10	2	0	2	1.0	0	0	.000	0	0	.000	2	2	1.000	0	1	1	0.5	1	0	0	0	0	0	2	1.0
TOTAL	2	0	2	1.0	0	0	.000	0	0	.000	2	2	1.000	0	1	1	0.5	1	0	0	0	0	0	2	1.0

PLAYER INFORMATION



ROD ODOM

Freshman, Forward 6'9" 220 lbs. Central Islip, N.Y. Middlesex School (Mass.)

GENERAL \star Power forward who is expecting to compete for time at the four spot...Signed with the Commodores in the early period in November of 2009.

2010-11 (FRESHMAN) *

HIGH SCHOOL ★ Four-year varsity letterwinner in basketball at Middlesex, and a one-year letterman in crew...Was a three-year starter in basketball, and averaged 25.6 points, 14.0 rebounds, 6.0 assists, and 3.1 blocks in his senior season...His Middlesex team made the New England Preparatory School Athletic Council (NEPSAC) semifinals twice...First-team All-Independent School League (ISL) player in his sophomore, junior, and senior seasons...2009 Preseason All-New England Defensive Player of the Year...2010 Gatorade Player of the Year finalist, McDonald's All-American nominee, and Academic All-American.

PERSONAL ★ Roderick Odom... Born Sept., 23, 1991... Son of Roderick Odom and Valerie Dickens... Has a brother, Brandon (14), and a sister, Ariona (12)... Undecided on major at Vanderbilt... Nickname is 0... Chose the Commodores over Harvard, West Virginia, Arizona, UConn, Louisville, Boston College, Michigan, and Oklahoma State...Advice to youngsters: "Work hard and don't let other people put artificial limits on you."

ROD ODOM 2010-11 GBG

Date	Opponent	M		3P-A				<u>A</u>	<u>T</u>	B
N12 N18	Presbyterian Nebraska	14	2-3	1-2	0-0	0	1	0	0	0
V18 V19	West Virginia/Davidson									
N21	TBA									
N24	Grambling State									
N27	Appalachian State									
D1	Western Kentucky									
D4	Belmont									
D8	Missouri									
D18	SE Louisiana									
D21	MTSU									
D29	Marquette									
J2	Davidson									
J8	South Carolina									
J12	Georgia									
J15	Tennessee									
J19	Ole Miss									
J22	Saint Mary's									
J27 J29	Mississippi State Arkansas									
J29 F1	Florida									
F5	South Carolina									
F10	Alabama									
F12	Kentucky									
F16	Georgia									
F19	Auburn									
F22	Tennessee									
F26	LSU									
M1	Kentucky									
M5	Florida									

S PTS

Odom's (Overa	all S	tatist	ics a	t Va	nderl	oilt																		
Year	GP	GS	Min	Avg	FG	FGA	Pct	FG	FGA	Pct	FT	FTA	Pct	Off	Def	Tot	Avg	PF	FO	Ast	т0	Blk	Stl	Pts	Avg
2010-11	1	0	14	14.0	2	3	.667	1	2	.500	0	0	.000	0	0	0	0.0	1	0	0	0	0	0	5	5.0
TOTAL	1	0	14	14.0	2	3	.667	1	2	.500	0	0	.000	0	0	0	0.0	1	0	0	0	0	0	5	5.0
Odom's S	SEC	Stat	istics	s at V	/and	erbilt																			
Year	GP	GS	Min	Avg	FG	FGA	Pct.	3pt	3ptA	Pct	FT	FTA	Pct	Off	Def	Tot	Avg	PF	FO	Ast	TO	Blk	Stl	Pts	Avg
2010-11																									
TOTAL																									

PLAYER INFORMATION



JAMES SIAKAM

Freshman, Forward 6'7" 210 lbs. Douala, Cameroon Brehm Prep (III.)

GENERAL \star Signed in the late period with the Commodores.

2010-11 (FRESHMAN) *

2009-10

TOTAL

3 0

3 0

7 2.3

7

2.3

0 2 .000

0

2 .000

0

0

2 .000

2 .000

0 0 .000

0 0.000

0

0

1 1

1

1 0.3

0.3


0 0

0 0 0 0 0

PERSONAL ★ James Bamba Siakam...Born May 23, 1992... Son of Tchamo and Victoire Siakam... Has three brothers, Boris, Christian, and Pascal and two sisters, Raissa and Vanessa... Undecided on major at Vanderbilt... Chose the Commodores over Southern Illinois, Marquette, Illinois, Florida, Virginia, and UCLA...Advice to youngsters: "Work hard for whatever you want because nothing is free. Stay humble, and above all, put God first in any of your endeavors."

JAMES SIAKAM 2010-11 GBG

ate	10-11 (RS Sophomore) <u>opponent M FG-A 3P-A FT-A Reb PF A T B S</u>	PTS
112	Presbyterian Did not play	
118	Nebraska	
V19	West Virginia/Davidson	
V21	TBA	
V24	Grambling State	
V27	Appalachian State	
D1	Western Kentucky	
D4	Belmont	
D8	Missouri	
D18	SE Louisiana	
D21	MTSU	
D29	Marquette	
J2	Davidson	
J8	South Carolina	
J12	Georgia	
J15	Tennessee	
J19	Ole Miss	
J22	Saint Mary's	
J27	Mississippi State	
J29	Arkansas	
F1	Florida	
-5	South Carolina	
-10	Alabama	
-12	Kentucky	
-16	Georgia	
-19	Auburn	
-22	Tennessee	
-26	LSU	
M1	Kentucky	
M5	Florida	
Л5	Florida	



|--|



RS Sophomore, Guard 6' 6" 200 lbs. Lexington, Ky. Lexington Catholic HS

GENERAL \star Has added 20 pounds to his frame heading into the 2010-11 season...Redshirted his freshman season.

2010-11 (RS SOPHOMORE) \star Handed out three assists in just four minutes in season opener against Presbyterian (11/12/10).

PERSONAL ★ Jordan David Smart... Born Aug. 30, 1989 in Richmond, Va. ... Son of David and Jennifer Smart... Majoring in English... Nickname is Smeez or Smarty... Chose Vanderbilt over Princeton, Harvard and Centenary...

JORDAN SMART 2010-11 GBG

Date	0-11 (RS Sophor Opponent	М	FG-A	3P-A	FT-A	Reb	PF	A	T	B	S	P
V12	Presbyterian	4	0-0	0-0	0-0	0	0	3	0	0	0	
118	Nebraska											
119	West Virginia/Davidson											
121	TBA											
124	Grambling State											
V27	Appalachian State											
)1)4	Western Kentucky Belmont											
)4)8	Missouri											
)8)18	SE Louisiana											
)21	MTSU											
)29	Marquette											
J29 J2	Davidson											
12 18	South Carolina											
Jo J12	Georgia											
J15	Tennessee											
J19	Ole Miss											
122	Saint Mary's											
127	Mississippi State											
129	Arkansas											
1	Florida											
5	South Carolina											
10	Alabama											
12	Kentucky											
16	Georgia											
19	Auburn											
22	Tennessee											
26	LSU											
M 1	Kentucky											
<i>V</i> 15	Florida											
t	Off Def Tot Av	a	PF	FO	Ast	т) В	lk	Stl	Pts	Avg	
-		-										

1

0 0.0

0 0.0

0 0

Ο

AYER INFORMATION



JEFFERY TAYLOR

Junior, Forward 6'7" 225 lbs. Norrkoping, Sweden Hobbs HS (N.M.)

GENERAL ***** Multifaceted, high scoring wing player who has added 25 pounds to his frame heading into the 2010-11 season...Named a second-team All-SEC player in 2009-10 after being named to the All-SEC Freshman team in 2008-09...Started in every game of his Vanderbilt career...Scored 438 points as a sophomore, which ranks eighth all-time on the Vanderbilt sophomore single-season list.

2010-11 (JUNIOR) * Scored a career-high 27 points on 11-for-12 shooting in season opener against Presbyterian (11/12/10).

PERSONAL * Jeffery Matthew Taylor... Born May 23, 1989 in Norrkoping, Sweden... Parents are Jeff and Pia Taylor... Taylor's father, Jeff, played at Hobbs High School and Texas Tech University before playing in the NBA for the Houston Rockets and Detroit Pistons... Majoring in Sociology... His father eventually played professionally in Sweden and still lives there today... Has two brothers, Margues (14) and Vincent (10), and three sisters, Michaela (22), Melanie (18), and Vanessa (8)... Chose Vanderbilt over UCLA, Texas, Arizona, Kentucky and Gonzaga... Advice to youngsters: "Work hard and you can achieve anything."

JEFFERY TAYLOR 2010-11 GBG

M FG-A 3P-A FT-A Reb PF A T B S PTS 26 11-12 3-4 2-2 1 1 2 3 0 0 27

2010-11 (Junior) Date Opponent N12 Presbyterian

- Nebraska West Virginia/Davidson TBA N18 N19
- N21 N24 Grambling State Appalachian State Western Kentucky
- N27 D1 D4 Belmont D8
- Missouri SE Louisiana MTSU D18 D21
- D29
- Marquette Davidson South Carolina
- J2 J8 J12 J15 Georgia Tennessee
- Ole Miss Saint Mary's Mississippi State
- J19 J22 J27 J29 F1 F5 F10 Arkansas
- Florida South Carolina
- Alabama
- F12 F16 F19 F22 Kentucky Georgia Auburn
- Tennessee LSU
- F26 M1 Kentucky M5 Florida

Taylor's	Overa	all S	tatist	ics a	t Var	nderk	oilt																		
Year	GP	GS	Min	Avg	FG	FGA	Pct	FG	FGA	Pct	FT	FTA	Pct	Off	Def	Tot	Avg	PF	FO	Ast	то	Blk	Stl	Pts	Avg
2008-09	31	31	805	26.0	136	271	.502	9	41	.220	96	139	.691	82	110	192	6.2	76	5	53	69	12	29	377	12.2
2009-10	33	33	883	26.8	148	300	.493	1	11	.091	141	189	.746	64	108	172	5.2	87	2	57	74	13	36	438	13.3
2010-11	1	1	26	26.0	11	12	.917	3	4	.750	2	2	1.000	0	1	1	1.0	1	0	2	3	0	0	27	27.0
TOTAL	65	65	1714	26.4	295	583	.506	13	56	.232	239	330	.724	146	219	365	5.6	164	7	112	146	25	65	842	13.0
Taylor's	SEC	Stat	istics	at V	ande	erbilt																			
Year	GP	GS	Min	Avg	FG	FGA	Pct.	3pt	3ptA	Pct	FT	FTA	Pct	Off	Def	Tot	Avg	PF	FO	Ast	TO	Blk	Stl	Pts	Avg
2008-09	16	16	425	26.6	64	131	.489	4	12	.333	53	76	.697	47	53	100	6.3	38	3	30	43	5	12	185	11.6
2009-10	16	16	444	27.8	68	137	.496	0	3	.000	83	108	.769	25	46	71	4.4	46	2	29	40	7	20	219	13.7
TOTAL	32	32	869	27.2	132	268	.493	4	15	.267	136	184	.739	72	99	171	5.3	84	5	59	83	12	32	404	12.6

AYER INFORMAT ION



STEVE TCHIENGANG

Junior, Forward 6'9" 240 lbs. Douala, Cameroon Montverde Acad. (Fla.)/Cypress Comm. Christian (Texas)

GENERAL \pm 6'9 forward who is a physical presence around the basket who can step out and hit a perimeter jumpshot to keep defenses honest... Also saw time as a sophomore at the center position.

2010-11 (JUNIOR) *

PERSONAL * Steve Leandre Noubissie Tchiengang... Born Dec. 29, 1988 in Douala, Cameroon... Birth parents are Noubissie Emmanuel and Noubissie Veronique in Cameroon; American parents are David and Kathy Ambrose... Has three brothers, Daniel Ambrose (20), Kyle Ambrose (17), and Michael Ambrose (15), and one sister, Amy Ambrose (19)... Majoring in Economics ... Nickname is "The Proof" ... Chose Vanderbilt over Baylor, Georgia Tech, Notre Dame and Oklahoma... Advice to youngsters: "Always hold on to your dreams, work hard at it, and never give up no matter what."

STEVE TCHIENGANG 2010-11 GBG

M FG-A 3P-A FT-A Reb PF A 16 2-4 1-2 0-0 4 1 0

T

S PTS

2010-11 (Junior)
 Date
 Opponent

 N12
 Presbyterian

 N18
 Nebraska

 N19
 West Virginia/Davidson
 N21 N24 N27 D1 D4 D8 D18 TRΔ IBA Grambling State Appalachian State Western Kentucky Belmont Missouri SE Louisiana MTSU D21 D29 J2 J2 J15 J19 J22 J27 J29 F1 F5 F10 F12 F16 F19 F22 F26 M1 M5 Marquette Davidson South Carolina South Carolina Georgia Tennessee Ole Miss Saint Mary's Mississippi State Arkansas Florida South Carolina Alabama Kentucky Genrnia

- Georgia Auburn Tennessee LSU
- Kentucky Florida

Tchienga	ang's	Ove	erall S	Statis	tics	at Va	ander	bilt																	
Year	GP	GS	Min	Avg	FG	FGA	Pct	FG	FGA	Pct	FT	FTA	Pct	Off	Def	Tot	Avg	PF	FO	Ast	то	Blk	Stl	Pts	Avg
2008-09	25	16	432	17.3	28	85	.329	12	39	.308	23	32	.719	23	56	79	3.2	71	2	12	30	11	9	91	3.6
2009-10	33	1	382	11.6	38	75	.507	5	13	.385	31	51	.608	31	52	83	2.5	74	2	7	37	5	7	112	3.4
2010-11	1	0	16	16.0	2	4	.500	1	2	.500	0	0	.000	0	4	4	4.0	1	0	0	0	1	1	5	5.0
TOTAL	59	17	830	14.1	68	164	.415	18	54	.333	54	83	.651	54	112	166	2.8	146	4	19	67	17	17	208	3.5
Tchienga	ang's	SE(C Sta	tistic	s at	Vano	derbilt	t																	
Year	GP	GS	Min	Avg	FG	FGA	Pct.	3pt	3ptA	Pct	FT	FTA	Pct	Off	Def	Tot	Avg	PF	FO	Ast	TO	Blk	Stl	Pts	Avg
2008-09	16	10	279	17.4	20	55	.364	9	26	.346	18	23	.783	13	37	50	3.1	48	2	7	20	8	7	67	4.2
2009-10	16	1	207	12.9	18	36	.500	3	6	.500	18	30	.600	16	30	46	2.9	42	2	3	20	2	2	57	3.6
TOTAL	32	11	486	15.2	38	91	.418	12	32	.375	36	53	.679	29	67	96	3.0	90	4	10	40	10	9	124	3.9

er informat Y



BRAD TINSLEY

Junior, Guard 6' 3" 210 lbs. Oregon City, Ore. Oregon City HS

GENERAL \star Combo guard who played both guard positions as a freshman and sophomore...Slated to open the season as the starting point guard, but will also play the two guard spot.

2010-11 (JUNIOR) * Named SEC Player of the Week (11/15) after becamoming the first player in Commodore history to post a triple-double with 11 points, 10 rebounds and 10 assists in win over Presbyterian (11/12/10).

PERSONAL * Bradley Glen Tinsley... Born May 10, 1989 in Oregon City, Ore. ... Son of Carl and Kathy Tinsley... Has one sister Cassie (24) and one brother David (21)... Majoring in Sociology.. Nickname is Tins... Chose Vanderbilt over Utah, Oregon, Wake Forest, Butler, Colorado and North Carolina... Advice to youngsters: "Enjoy your childhood because it goes by fast."

BRAD TINSLEY 2010-11 GBG

2010-11 (Junior)
 Date
 Opponent

 N12
 Presbyterian

 N18
 Nebraska

 N19
 West Virginia/Davidson

 N21
 TBA

 M
 FG-A
 3P-A
 FT-A
 Reb
 PF
 A
 T
 B
 S
 PTS

 29
 4-6
 2-3
 1-2
 10
 0
 10
 2
 1
 3
 11
 N21 N24 N27 D1 D4 D8 IBA Grambling State Appalachian State Western Kentucky Belmont Missouri SE Louisiana MTSU D18 D21 D29 Marquette Davidson South Carolina J2 J8 J12 J15 Georgia Tennessee Ole Miss Saint Mary's Mississippi State J19 J22 J27 J29 F1 F5 F10 F12 F16 F19 F22 F26 M1 M5

- Arkansas Florida South Carolina
- Alabama
- Kentucky Georgia Auburn

- Tennessee LSU Kentucky Florida

Tinsley's	Ove	rall S	Statis	stics	at Va	ander	rbilt																		
Year	2008-09 31 28 960 31.0 108 258 .419 69 168 .411 56 68 .824 7 72 79 2.5 36 0 86 64 5 20 341 11.0																								
2008-09 31 28 960 31.0 108 258 .419 69 168 .411 56 68 .824 7 72 79 2.5 36 0 86 64 5 20 341 11.0 2009-10 33 27 858 26.0 77 190 .405 31 105 .295 44 51 .863 5 78 83 2.5 38 0 94 60 5 15 229 6.9																									
2009-10	2008-09 31 28 960 31.0 108 258 .419 69 168 .411 56 68 .824 7 72 79 2.5 36 0 86 64 5 20 341 11.0 2009-10 33 27 858 26.0 77 190 .405 31 105 .295 44 51 .863 5 78 83 2.5 38 0 94 60 5 15 229 6.9 2010-11 1 1 29 29.0 4 6 .667 2 3 .667 1 2 .500 0 10 10.0 0 0 10 2 1 3 11 11.0																								
2010-11	1	1	29	29.0	4	6	.667	2	3	.667	1	2	.500	0	10	10	10.0	0	0	10	2	1	3	11	11.0
TOTAL	65	56	1847	28.4	189	454	.416	102	276	.370	101	121	.835	12	160	172	2.6	74	0	190	126	11	38	581	8.9
Tinsley's	SEC	Sta	tistic	s at '	Vanc	lerbil	t																		
Year	GP	GS	Min	Avg	FG	FGA	Pct.	3pt	3ptA	Pct	FT	FTA	Pct	Off	Def	Tot	Avg	PF	FO	Ast	TO	Blk	Stl	Pts	Avg
2008-09	16	15	508	31.8	56	135	.415	32	83	.386	31	36	.861	5	38	43	2.7	20	0	47	35	3	9	175	10.9
2009-10	16	13	420	26.3	38	98	.388	11	46	.239	31	33	.939	4	42	46	2.9	20	0	45	23	2	7	118	7.4
TOTAL	32	28	928	29.0	94	233	.403	43	129	.333	62	69	.899	9	80	89	2.8	40	0	92	58	5	16	293	9.2

PLAYER INFORMATION



ANDRE WALKER

RS Junior, Forward 6' 7" 220 lbs. Flossmoor, III. Brewster Acad. (N.H.)/ Homewood-Flossmoor HS

GENERAL \star Owns great range from the perimeter with solid ball handling skills...Returned to the floor in 2009-10 after missing most of the 2008-09 season with a knee injury...Changed his number from 24 to 54 for his junior season.

2010-11 (JUNIOR) *

PERSONAL ★ Andre Medart Walker, Jr. ...Born March 9, 1988 in Hayward, Calif. ... Son of Jane (deceased) and Andre Sr. ... Majoring in Human and Organizational Development... Chose Vanderbilt over Illinois, Creighton and Southern Illinois.

ANDRE WALKER 2010-11 GBG

Date	0-11 (RS Junior) Opponent	М	FG-A	3P-A	FT-A	Reb	PF	A	Т	B	S	PTS 2
N12	Presbyterian	24	1-2	0-0	0-0	7	2	4	1	1	0	2
8	Nebraska											
19	West Virginia/Davidson											
21	TBA											
24	Grambling State											
7	Appalachian State											
1	Western Kentucky											
4	Belmont											
8	Missouri											
)18)21	SE Louisiana											
	MTSU											
29	Marquette											
	Davidson											
B	South Carolina											
12	Georgia											
115	Tennessee											
119	Ole Miss											
22	Saint Mary's											
27	Mississippi State											
J29 F1	Arkansas											
	Florida											
5 10	South Carolina											
10	Alabama											
	Kentucky											
16 19	Georgia Auburn											
22	Tennessee											
F22 F26	LSU											
20	LOU											

M1 Kentucky M5 Florida

Walker's	Ove	rall S	Statis	stics	at Va	ande	rbilt																		
Year	GP	GS	Min	Avg	FG	FGA	Pct	FG	FGA	Pct	FT	FTA	Pct	Off	Def	Tot	Avg	PF	FO	Ast	то	Blk	Stl	Pts	Avg
2007-08	34	0	381	11.2	30	78	.385	2	10	.200	19	35	.543	28	40	68	2.0	57	1	36	26	11	9	81	2.4
2008-09	3	1	71	23.7	5	8	.625	0	0	.000	4	5	.800	5	9	14	4.7	6	0	4	6	4	2	14	4.7
2009-10	32	31	799	25.0	82	152	.539	2	4	.500	29	42	.690	61	111	172	5.4	91	3	81	52	29	30	195	6.1
2010-11	1	1	24	24.0	1	2	.500	0	0	.000	0	0	.000	3	4	7	7.0	2	0	4	1	1	0	2	2.0
TOTAL	70	33	1275	18.2	118	240	.492	4	14	.286	52	82	.634	97	164	261	3.7	156	4	125	85	45	41	292	4.2
Walker's	SEC	Sta	atistic	s at	Vand	derbi	lt																		
Year	GP	GS	Min	Avg	FG	FGA	Pct.	3pt	3ptA	Pct	FT	FTA	Pct	Off	Def	Tot	Avg	PF	FO	Ast	TO	Blk	Stl	Pts	Avg
2007-08	16	0	158	9.9	18	38	.474	1	5	.200	8	13	.615	13	20	33	2.1	23	0	15	6	6	3	45	2.8
2009-10	15	15	398	26.5	35	65	.538	2	4	.500	14	19	.737	30	59	89	5.9	47	2	43	31	11	12	86	5.7
TOTAL	31	15	556	17.9	53	103	.515	3	9	.333	22	32	.688	43	79	122	3.9	70	2	58	37	17	15	131	4.2

Official Basketball Box Score -- Game Totals -- Final Statistics Presbyterian vs Vanderbilt 11/12/10 7 p.m. at Nashville, Tenn. (Memorial Gym)

Presbyterian 47 • 0-1

			Total	3-Ptr		Re	boun	ds							
##	Player		FG-FGA	FG-FGA	FT-FTA	Off	Def	Tot	PF	TP	А	то	Blk	Stl	Min
30	TROYLI, Jake	f	1-9	0-1	2-2	0	0	0	1	4	0	0	1	0	24
34	COLEMAN, Al'Lonzo	С	8-15	1-3	0-0	1	5	6	4	17	2	4	0	3	29
03	MILLER, Pierre	g	3-9	1-3	1-1	2	2	4	1	8	2	3	0	1	36
22	JOHNSON, Josh	g	3-7	1-3	4-4	0	2	2	1	11	0	1	1	1	26
24	MUTAKABBIR, Khalid	g	0-5	0-0	0-0	0	1	1	1	0	1	2	0	0	36
01	CLYBURN, Joshua		1-3	0-0	0-0	0	1	1	0	2	0	0	0	0	9
02	DEIHL, Tyler		0-0	0-0	0-0	0	0	0	0	0	1	1	0	0	1
21	ALLEN, Walt		1-5	1-4	0-0	0	3	3	0	3	0	0	0	1	19
44	REYNOLDS, Jay		1-2	0-0	0-0	0	1	1	1	2	0	1	1	0	20
	Team					3	0	3							
	Totals		18-55	4-14	7-7	6	15	21	9	47	6	12	3	6	200
3	FG % 1st Half: 10-29 34.5% FG % 1st Half: 2-7 28.6% FT % 1st Half: 0-0 0.0%	2r	d half: 2	-26 30.8 2-7 28.6 7-7 100.0	6% Gar	me:	18-55 4-14 7-7	2	2.7% 8.6% 0.0%						Deadball Sebounds 0

Vanderbilt 88 • 1-0

			Total	3-Ptr		Re	boun	ds							
##	Player		FG-FGA	FG-FGA	FT-FTA	Off	Def	Tot	PF	TP	Α	то	Blk	Stl	Min
44	TAYLOR, Jeffery	f	11-12	3-4	2-2	0	1	1	1	27	2	3	0	0	26
54	WALKER, Andre	1-2	0-0	0-0	3	4	7	2	2	4	1	1	0	24	
03	EZELI, Festus	С	7-8	0-0	0-0	2	4	6	3	14	0	1	3	0	21
01	TINSLEY, Brad	g	4-6	2-3	1-2	0	10	10	0	11	10	2	1	3	29
23	JENKINS, John	g	4-14	0-6	2-2	0	0	0	0	10	0	0	0	1	25
05	GOULBOURNE, Lance		2-4	1-2	0-0	2	5	7	2	5	0	0	0	0	18
10	MERIWETHER, Chris		0-1	0-1	0-0	0	0	0	0	0	1	0	0	0	2
11	FULLER, Kyle	3-6	0-1	0-0	0	2	2	0	6	2	2	1	1	17	
12	SMART, Jordan	0-0	0-0	0-0	0	0	0	0	0	3	0	0	0	4	
14	NOLL, Aaron		0-0	0-0	0-0	0	0	0	0	0	0	0	0	0	2
33	TCHIENGANG, Steve		2-4	1-2	0-0	0	4	4	1	5	0	0	1	1	16
45	ODOM, Rod		2-3	1-2	0-0	0	0	0	1	5	0	0	0	0	14
50	DUFFY, Joe		1-1	1-1	0-0	1	0	1	0	3	0	0	0	0	2
	Team					1	1	2				1			
	Totals		37-61	9-22	5-6	9	31	40	10	88	22	10	7	6	200
FG % 1st Half: 18-27 66.7% 2nd half: 19-34 55.9% Game: 37-61 60.7% Deadball 3FG % 1st Half: 5-10 50.0% 2nd half: 4-12 33.3% Game: 9-22 40.9% Rebounds FT % 1st Half: 1-2 50.0% 2nd half: 4-4 100.0% Game: 5-6 83.3% 1															

Officials: Anthony Jordan, James Barker, Geln Tuitt Technical fouls: Presbyterian-Team. Vanderbilt-None. Attendance: 13481

Score by periods	1st	2nd	Total		In	Off	2nd	Fast	
Presbyterian	22	25	47	Points	Paint	T/O	Chance	Break	Bench
Vanderbilt	42	46	88	PC VU	26 42	4 12	2	0 16	7 24

Last FG - PC 2nd-01:00, VU 2nd-00:32. Largest lead - PC None, VU by 42 2nd-01:51. Score tied - 0 times. Lead changed - 0 times.

2010-11 Vanderbilt Basketball Vanderbilt Combined Team Statistics (as of Nov 16, 2010) All games

RECORD:				0	VERAL	.L	н	ОМЕ		A	WAY			NEUTRAL								
	ALL GA	MES				1-0			1-0			0-0			0-	-0		-				
	CONFE	-			0-0			0-0			0-0				0-0							
	NON-C	ONFEF	RENC	E		1-0			1-0			0-0			0-	-0						
					Tata				E Thu			Deb										
					Tota		3-Poi		F-Thr		-	Rebou										
##	Player	gp-gs	min	avg	fg-fga	fg%	3fg-fga	3fg%	ft-fta	ft%	off	def	tot	avg	pf		а		blk		pts	avg
44	TAYLOR, Jeffery	1-1	26	26.0	11-12	.917	3-4	.750	2-2	1.000	0	1	1	1.0	1	0	2	3	0	0	27	27.0
03	EZELI, Festus	1-1	21	21.0	7-8	.875	0-0	.000	0-0	.000	2	4	6	6.0	3	0	0	1	3	0	14	14.0
01	TINSLEY, Brad	1-1	29	29.0	4-6	.667	2-3	.667	1-2	.500	0	10	10	10.0	0	0	10	2	1	3	11	11.0
23	JENKINS, John	1-1	25	25.0	4-14	.286	0-6	.000	2-2	1.000	0	0	0	0.0	0	0	0	0	0	1	10	10.0
11	FULLER, Kyle	1-0	17	17.0	3-6	.500	0-1	.000	0-0	.000	0	2	2	2.0	0	0	2	2	1	1	6	6.0
45	ODOM, Rod	1-0	14	14.0	2-3	.667	1-2	.500	0-0	.000	0	0	0	0.0	1	0	0	0	0	0	5	5.0
33	TCHIENGANG, Steve	1-0	16	16.0	2-4	.500	1-2	.500	0-0	.000	0	4	4	4.0	1	0	0	0	1	1	5	5.0
05	GOULBOURNE, Lance	1-0	18	18.0	2-4	.500	1-2	.500	0-0	.000	2	5	7	7.0	2	0	0	0	0	0	5	5.0
50	DUFFY, Joe	1-0	2	2.0	1-1	1.000	1-1	1.000	0-0	.000	1	0	1	1.0	0	0	0	0	0	0	3	3.0
54	WALKER, Andre	1-1	24	24.0	1-2	.500	0-0	.000	0-0	.000	3	4	7	7.0	2	0	4	1	1	0	2	2.0
12	SMART, Jordan	1-0	4	4.0	0-0	.000	0-0	.000	0-0	.000	0	0	0	0.0	0	0	3	0	0	0	0	0.0
14	NOLL, Aaron	1-0	2	2.0	0-0	.000	0-0	.000	0-0	.000	0	0	0	0.0	0	0	0	0	0	0	0	0.0
10	MERIWETHER, Chris	1-0	2	2.0	0-1	.000	0-1	.000	0-0	.000	0	0	0	0.0	0	0	1	0	0	0	0	0.0
	Team										1	1	2					1				
	Total	1	200		37-61	.607	9-22	.409	5-6	.833	9	31	40	40.0	10	0	22	10	7	6	88	88.0
	Opponents	1	200		18-55	.327	4-14	.286	7-7	1.000	6	15	21	21.0	9	-	6	12	3	6	47	47.0

TEAM STATISTICS	VU	OPP
SCORING	88	47
Points per game	88.0	47.0
Scoring margin	+41.0	-
FIELD GOALS-ATT	37-61	18-55
Field goal pct	.607	.327
3 POINT FG-ATT	9-22	4-14
3-point FG pct	.409	.286
3-pt FG made per game	9.0	4.0
FREE THROWS-ATT	5-6	7-7
Free throw pct	.833	1.000
F-Throws made per game	5.0	7.0
REBOUNDS	40	21
Rebounds per game	40.0	21.0
Rebounding margin	+19.0	-
ASSISTS	22	6
Assists per game	22.0	6.0
TURNOVERŠ	10	12
Turnovers per game	10.0	12.0
Turnover margin	+2.0	-
Assist/turnover ratio	2.2	0.5
STEALS	6	6
Steals per game	6.0	6.0
BLOCKS	7	3
Blocks per game	7.0	3.0
ATTENDANCE	13481	0
Home games-Avg/Game	1-13481	0-0
Neutral site-Avg/Game	-	0-0
Score by Periods 1st	2nd Totals	
Vanderbilt 42	46 88	
Opponents 22	25 47	

Date	Opponent		Score	Att.
11/12/10	PRESBYTERIAN	W	88-47	13481

* - Conference game

2010-11 Vanderbilt Basketball Vanderbilt Team Game-by-Game (as of Nov 16, 2010) All games

TEAM STATISTICS

				Total		3-Point	ers	Free throws Rebounds												
Opponent	Date	Score		fg-fga	pct	3fg-fga	pct	ft-fta	pct	off	def	tot	avg	pf	а	t/o	blk	stl	pts	avg
PRESBYTERIAN	11/12/10	88-47	W	37-61	.607	9-22	.409	5-6	.833	9	31	40	40.0	10	22	10	7	6	88	88.0
Vanderbilt		88		37-61	.607	9-22	.409	5-6	.833	9	31	40	40.0	10	22	10	7	6	88	88.0
Opponents		47		18-55	.327	4-14	.286	7-7	1.000	6	15	21	21.0	9	6	12	3	6	47	47.0

Games played: 1 Points/game: 88.0 FG Pct: 60.7 3FG Pct: 40.9 FT Pct: 83.3 Rebounds/game: 40.0 Assists/game: 22.0 Turnovers/game: 10.0 Assist/turnover ratio: 2.2 Steals/game: 6.0 Blocks/game: 7.0

2010-11 Vanderbilt Basketball Vanderbilt Opponent Game-by-Game (as of Nov 16, 2010) All games

OPPONENT STATISTICS

				Total		3-Point	ers	Free throws Rebounds												
Opponent	Date	Score		fg-fga	pct	3fg-fga	pct	ft-fta	pct	off	def	tot	avg	pf	а	t/o	blk	stl	pts	avg
PRESBYTERIAN	11/12/10	88-47	W	18-55	.327	4-14	.286	7-7	1.000	6	15	21	21.0	9	6	12	3	6	47	47.0
Opponents		47		18-55	.327	4-14	.286	7-7	1.000	6	15	21	21.0	9	6	12	3	6	47	47.0
Vanderbilt		88		37-61	.607	9-22	.409	5-6	.833	9	31	40	40.0	10	22	10	7	6	88	88.0

Games played: 1 Points/game: 47.0 FG Pct: 32.7 3FG Pct: 28.6 FT Pct: 100.0 Rebounds/game: 21.0 Assists/game: 6.0 Turnovers/game: 12.0 Assist/turnover ratio: 0.5 Steals/game: 6.0 Blocks/game: 3.0

2010-11 Vanderbilt Basketball Vanderbilt Points-Rebounds-Assists (as of Nov 16, 2010) All games

				01	03	05	10	11	12	14
Opponent	Date	Score		TINSLEY, BR	EZELI,FEST	GOULBOURNE	MERIWETHER	FULLER,KYL	SMART, JORD	NOLL, AARON
PRESBYTERIAN	11/12/10	88-47	W	11-10-10	14-6-0	5-7-0	0-0-1	6-2-2	0-0-3	0-0-0
				23	33	44	45	50	54	
Opponent	Date	Score		JENKINS, JO	TCHIENGANG	TAYLOR, JEF	ODOM,ROD	DUFFY, JOE	WALKER, AND	
PRESBYTERIAN	11/12/10	88-47	W	10-0-0	5-4-0	27-1-2	5-0-0	3-1-0	2-7-4	